SIX MONTHLY COMPLIANCE REPORT OF ENVIRONMENTAL CLEARANCE

JITPUR OPEN CAST COAL PROJECT (2.5 MTPA)

At

VILLAGE JITPUR, TAHSIL SUNDERPAHARI, DISTRICT GODDA JHARKHAND

Submitted to:

Regional Office, East Central Zone Ministry of Environment & Forests, Central Pollution Control Board, New Delhi & Jharkhand State Pollution Control Board, Ranchi

adani

Submitted By: Corporate Environment Group Adani Power Limited Adani House, Shantigram S G Highway, Ahmedabad Gujarat

PERIOD: October'2019 – March'2020



<u>CONTENTS</u>

SI. No.	Title	
	Compliance Status report on Environmental Clearar	nce (EC).
1	Environmental Monitoring Reports:	
	(October'2019 – March'2020)	Annexure- I
	Ambient Air Quality Monitoring	
	Water Quality	
	Soil Monitoring	
	 Noise Level Monitoring 	

Compliance status on Environmental Clearance (Jitpur Open Cast Coal Mine of 2.5 MTPA)

EC Letter No.- J/11015/148/2008-IA (IIM) Dated- 18.05.2009 and Subsequent Environnent Clearance Transfer to APL on dated 06/07/2015

SI. No.	Conditions	Compliance Status
A. Spe	cific Conditions	
(i)	Mining shall not be carried out in forestland until forestry clearance is obtained.	Noted. Stage II Forest approval has been received on 03.05.2018. Mining will be carried out after final diversion in favour of APL.
(ii)	The plan for diversion and realignment of the nala and modification of the natural surface drainage and design of the diversion canal shall be done in consultation and approval of the concerned State Flood and irrigation Department. Dimension and depth of the nala should be finalized based on the peak flow of the water.	Compliance assured. The proposal has been prepared by M/s WAPCOS & submitted for approval to WRD, Govt. of Jharkhand.
(iii)	Top soil shall be stacked properly with proper slope at earmarked site(s) and shall not be kept active and shall be used for reclamation and development of green belt.	Noted, Compliance assured.
(iv)	OB shall be stacked at earmarked external OB dumpsite within ML area and shall be a maximum height of 40m only each. The ultimate slope of the dump shall not exceed 28° A minimum 100m distance shall be maintained between the OB dump and Kewari Nala and between the dump and Jitpur village. Monitoring and management of existing reclaimed dump sites shall continue until the vegetation becomes self-sustaining. Compliance status shall be submitted to the Ministry of Environment & Forests and its Regional office located at Bhubaneshwar on yearly basis.	Compliance assured. Mining will be carried out as per the approved Mining Plan & suggested action will be taken during operation of mine.
(v)	Catch drains and siltation ponds of appropriate size shall be constructed to arrest silt and sediment flows from soil, OB and mineral dumps. The water so collected shall be utilized for watering the mine area, roads, green belt development, etc. The drains shall be regularly desilted and maintained properly. Garland drains (size, gradient and length) and sump capacity shall be designed keeping 50% safety margin over and above the peak sudden rainfall and maximum discharge in the area adjoining the mine site. Sump capacity shall also provide adequate retention period to allow proper settling of silt material.	Noted, Compliance assured, once the project take off.

()		
(vi)	Dimension of the retaining wall at the toe of the dumps and OB benches within the mine to check run-off and siltation shall be based on the rainfall data.	Based on historical Rain fall data action shall be taken. Mining will be carried out as per the approved Mining Plan.
(vii)	Crushers at the CHP shall be operated with high efficiency bag filters, water sprinkling system shall be provided to check fugitive emissions from crushing operations, conveyor system, haulage roads, transfer points, etc.	Noted & Compliance assured. Crusher will be installed with dust extraction/suppression system within mining leas area.
(viii)	Drills shall be wet operated.	Compliance assured.
(ix)	Controlled blasting shall be practiced only during daytime with use of delay detonators. The mitigative measures for control of ground vibrations and to arrest the fly rocks and boulders shall be implemented.	Noted, Compliance assured, once the project take off.
(x)	Mineral transportation to linked TPP shall be by conveyors only.	Noted, Change in transportation system, if any, will be intimated to MoEFCC for amendment.
(xi)	Area brought under afforestation shall not be less than 326.58 ha which includes reclaimed external OB dump (100 ha), backfilled area (153.47 ha), along ML boundary, along roads, green belt, in undisturbed areas and in colony by planting native species in consultation with the local DFO/Agriculture Department. The density of the trees shall be around 2500 plants per ha.	Noted, Compliance assured, once the project take off.
(xii)	A Progressive Mine Closure Plan shall be implemented for reclamation of quarry area of which 153.47 ha shall be backfilled and afforested by planting native plant species in consultation with the local DFO/Agriculture Department. The density of the trees shall be around 2500 plants per ha. The balance 141.34 ha of decoaled area being converted into a water reservoir shall gently sloped along the upper benches and stabilized and reclaimed with plantation.	Noted, Compliance assured. Mine closure plan has been approved.
(xiii)	A Conservation Plan for endangered species found in and around the project area shall be formulated and for the medicinal plants (in-situ and ex-situ) shall be prepared and implemented in consultation with the State Forest and Wildlife Departments. Separate funds shall be earmarked for implementation of the various activities there under and the status thereof shall be regularly reported to this Ministry and the MOEF Regional Office, Bhubaneshwar.	Wildlife Conservation plan prepared by Dr. D. S Srivastava Principal Investigator and Team of Nature Conservation Society. The Conservation plan submitting to PCCF for valuable suggestions & implementation. Copy of Wildlife Conservation plan had submitted with six monthly compliance report during the period of Oct'15 to March'2016. The Wildlife Conservation Plan has been approved by PCCF, Ranchi. Jharkhand.

	No acoundwater shall be used for mining	Noted 8 accord
(xiv)	No groundwater shall be used for mining operations. Additional water required, if any,	Noted & agreed
	shall be met by recycling/reuse of the water	
	from the existing activities and from rainwater	
	harvesting measures.	
(xv)	Regular monitoring of groundwater level	Being Complied.
、 ,	and quality shall be carried out by	Monitoring of ground water quality is
	establishing a network of existing wells and	being carried out by third party on
	construction of new peizometers, The	monthly basis from existing wells and
	monitoring for quantity shall be done four	water level shall be carried out during
	times a year in pre-monsoon (May). monsoon	operation phase. Monitoring report
	(August), post-monsoon (November) and winter	enclosed as Annexure –I.
	(January) seasons and for quality in May, Data	Deine sectoria analla shall ha sabablishad
	thus collected shall be submitted to the	Peizometric wells shall be established,
	Ministry of Environment & Forests and to the	once the project takes off.
	Central Pollution Control Board quarterly within	
	one month of monitoring.	
(xvi)	The Company shall put up artificial	-
	groundwater recharge measures for	Compliance assured, once the project
	augmentation of groundwater resource in case monitoring indicated decline in water table.	take off.
	The project authorities shall meet water	
	requirement of nearby village(s) in case the	
	village wells go dry due to dewatering of mine.	
(xvii)	ETP shall also be provided for workshop, and	Noted,
()	CHP. Effluents shall be treated to conform to	Compliance assured, once the project
	prescribed standards, particularly for pH and	take off.
	TSS in case of discharge into any water course	
	outside the lease.	
(xviii)	An STP shall be provided for the	
	township/colony to treat the domestic effluents	Compliance assured.
	to prescribed standards and for their reuse in	
	project activities.	
(xix)	R&R shall be based on norms laid	Noted,
	down/approval by the State Government and	Compliance assured.
	shall not be inferior to that in the National R&R Policy and shall be completed within a specified	R&R will be carried out under the Land Acquisition, Resettlement &
	time-frame. R&R shall provide for a minimum	Rehabilitation Act' 2013. The final R&R
	outlay of Rs. 10 crores and Rs 2 crores as	package will be decided and awarded
	revenue expenditure and shall include specific	by the Government of Jharkhand.
	income generation schemes.	
(xx)	For monitoring land use pattern and for post	Noted,
	mining land use, a time series of land use	Compliance assured, once the project
	maps, based on satellite imagery (on a scale of	take off.
	1: 50000) of the core zone and buffer zone,	
	from the start of the project until end of mine	
	life shall be prepared once in 3 years (for any	
	one particular season which is consistent in the	
	time series), and the report submitted to MoEF	
	and its Regional office at Bhubaneshwar.	
(xxi)	A Final Mine Closure Plan along with details of	Noted,
	Corpus Fund shall be submitted to the Ministry	Compliance assured.
	of Environment & Forests for approval 5 years in advance of final mine closure for approval.	

B. Ger	neral Conditions	
(i)	No change in mining technology and scope of working shall be made without prior approval of the Ministry of Environment and Forests.	Noted, Compliance assured.
(ii)	No change in the calendar plan including excavation, quantum of mineral coal and waste shall be made.	Noted, Compliance assured.
(iii)	Four ambient air quality monitoring stations shall be established in the core zone as well as in the buffer zone for monitoring SPM, RPM, SO ₂ , NOx and heavy metals such as Hg, Pb, Cr, As, etc. Location of the stations shall be decided based on the meteorological data, topographical features and environmentally and ecologically sensitive targets in consultation with the State Pollution Control Board.	Being Complied Regular monitoring of PM10, PM2.5, SO2 & NOx are being carried out as per frequency & monitoring results are well within the norm. Monitoring results are being submitted to MoEFCC, CPCB & JSPCB along with compliance report. Ambient Air Quality monitoring stations established in consultation with Regional Officer, JSPCB. Environmental monitoring report enclosed as Annexure-I.
(iv)	Fugitive dust emissions (SPM and RSPM and heavy metals such as Hg, Pb, Cr., As, etc) from all the sources shall be controlled regularly monitored and data recorded properly. Water spraying arrangement on haul roads, wagon loading, dump trucks (loading and unloading) points shall be provided and properly maintained.	Noted, Compliance assured, once the project take off.
(v)	Data on ambient air quality (SPM, RSPM, SO ₂ , NOx and heavy metals such as Hg, Pb, Cr, As, etc)) shall be regularly submitted to the Ministry including its Regional Office at Bhubaneshwar and to the State Pollution Control Board and the Central Pollution Control Board once in six months.	Being complied. Six monthly compliance report accordance to the Environmental clearance granted by MoEF is being submitted on regular basis to MoEFCC, CPCB & JSPCB. Last compliance reports for the period of April'2019 to September'2019 had been submitted vide our letter no. APL/Mine/ EMD/EC/MoEF/177/11/19 dated- 26/11/2019
(vi)	Adequate measures shall be taken for control of noise levels below 85 dB(A) in the work environment. Workers engaged in blasting and drilling operations, operation of HEMM, etc shall be provided with ear plugs/muffs.	Noted, Compliance assured. Noise level monitoring is being carried out regularly and reports submitted to the Board. Please refer Annexure –I.
(vii)	Industrial wastewater (workshop and wastewater from the mine) shall be properly collected, treated so as to conform to the standards prescribed under GSR 422 (E) dated 19th May 1993 and 31st December 1993 or as amended from time to time before discharge. Oil and grease trap shall be installed before discharge of workshop effluents.	Noted, Compliance assured, once the project take off.
(viii)	Vehicular emissions shall be kept under control and regularly monitored. Vehicles used for transporting the mineral shall be	Noted, Compliance assured, once the project take off.

	covered with tarpaulins and optimally loaded.	
(ix)	Environmental laboratory shall be established with adequate number and type of pollution monitoring and analysis equipment in consultation with the State Pollution Control Board.	Noted, Compliance assured, once the projects take off.
(x)	Personnel working in dusty areas shall wear protective respiratory devices and they shall also be provided with adequate training and information on safety and health aspects. Occupational health surveillance programme of the workers shall be undertaken periodically to observe any contractions due to exposure to dust and to take corrective measures, if needed.	Noted, Compliance assured, during operation phase.
(xi)	A separate environmental management cell with suitable qualified personnel shall be set up under the control of a Senior Executive, who will report directly to the Head of the company.	We have established Environment Management Cell with Senior Management at Corporate level. Site Environment Cell will be created once project is operational.
(xii)	The funds earmarked for environmental protection measures shall be kept in separate account and shall not be diverted for other purpose. Year-wise expenditure shall be reported to this Ministry and its Regional Office at Bhubaneshwar.	Noted, Compliance assured.
(xiii)	The Regional Office of this Ministry located at Bhubaneshwar shall monitor compliance of the stipulated conditions. The Project authorities shall extend full cooperation to the office(s) of the Regional Office by furnishing the requisite data/ information/ monitoring reports.	Noted We always extend full cooperation to the Scientists/Officers from Regional Office of the Ministry, MoEFC, CPCB & SPCB etc.
(xiv)	A copy of this will be marked to concerned Panchayat/ local NGO, if any, from whom any suggestion/ representation has been received while processing the proposal.	Complied
(xv)	State Pollution Control Board shall display a copy of the clearance letter at the Regional Office, District Industry Centre and Collector's Office/ Tehsildar's Office for 30 days.	Complied
(xvi)	The Project authorities shall advertise at least in two local newspapers widely circulated around the project, one of which shall be in the vernacular language of the locality concerned within seven days of the clearance letter informing that the project has been accorded environmental clearance and a copy of the clearance letter is available with the State Pollution control Board and may also be seen at the website of the ministry of Environment & Forests at <u>http://envfor.nic.in</u> The compliance status shall also be uploaded by the project authorities in their website and	Complied Advertised in two local newspapers. The EC is transferred from JSPL to APL Application has been made online to transfer project from Adani Power Limited to its subsidiary company Adani Power (Mundra) Limited vide proposal no. IA/JH/CMIN/129973/2019 dated 19.02.2020

regularly updated at least once in six months so as to bring the same in the public domain. The data shall also be displayed at the entrance of the project premises and mines office and in corporate office.	Compliance Company's we	status ebsite.	updated	on
--	----------------------------	-------------------	---------	----



Test Report

:	M/s Adani Power Ltd. Jitpur Open Cast Coal Mine (2.5 MTPA) Tehsil-Sunderpahari, District-Godda Jharkhand.
:	VEL/APL/M/01
:	VEL/A/ 1910-1912/01-23
:	03/01/2020
:	As per CPCB/SPCB/MoEF & CC/IS-5182
:	BATHI TOLA (Core Zone)
	: : :

Sampling dates	PM 2.5	PM10	SO ₂	NO ₂	CO
sampning dates	(µg/m³)	(µg/m³)	(µg/m³)	(µg/m³)	(mg/m ³)
01-10-2019	30.8	63.8	5.9	11.8	0.56
02-10-2019	36.7	62.7	<5.0	10.4	0.58
08-10-2019	31.8	54.8	<5.0	12.7	0.53
09-10-2019	35.9	61.8	5.3	8.9	0.55
15-10-2019	31.5	60.2	<5.0	12.1	0.63
16-10-2019	24.2	48.9	5.1	12.7	0.60
17-10-2019	31.2	65.1	6.8	10.7	0.64
18-10-2019	29.8	46.2	5.5	11.9	0.55
05-11-2019	33.6	62.4	6.0	14.9	0.59
06-11-2019	38.1	60.2	6.9	11.2	0.66
12-11-2019	32.8	59.1	5.5	14.6	0.67
13-11-2019	33.0	47.1	6.8	11.3	0.58
18-11-2019	35.4	49.0	5.2	12.7	0.59
20-11-2019	33.7	62.1	5.7	10.9	0.57
21-11-2019	36.9	59.7	5.9	9.7	0.63
04-12-2019	36.7	51.0	6.2	8.7	0.58
05-12-2019	42.7	64.2	<5.0	12.9	0.59
11-12-2019	26.9	42.7	5.3	9.9	0.66
12-12-2019	29.4	48.7	<5.0	12.6	0.59
18-12-2019	29.7	49.6	6.0	11.9	0.60
19-12-2019	26.7	44.9	5.4	12.1	0.58
20-12-2019	29.2	43.8	5.9	10.0	0.56
27-12-2019	27.4	44.2	6.6	9.5	0.62
Max.	42.7	65.1	6.9	14.9	0.67
Min.	24.2	42.7	5.1	8.7	0.53
Avg.	32.44	54.40	5.90	11.51	0.60

usy shik 9





Annexure I

NOTE: a)The results listed refer only to the tested samples & applicable parameters

b) Total liabilities of our lab will be restricted to the involce amount only c) The sample will be destroyed after retention time unless otherwise specified

d) This report is not to be reproduced wholly or in part and cannot be used as evidence in the court of law

www.vardan.co.in

R

Laboratory: Plot No. 82A, Sector - 5, IMT Manesar, Gurugram - 122052, Haryana Branch Off: Plot No. 24 & 25, Narayan Vihar, B-Block, Jaipur - 302035, Rajasthan NABL Accredited | MoEF&CC Recognized | ISO 9001|ISO 14001|ISO 45001

Test Report

Project Name Sample No. Report No. Reporting Date Testing Protocol/Method Name of Monitoring Locatio) T : V : V : 0 : A	1/s Adani Power Ltd itpur Open Cast Coal Yehsil-Sunderpahari, YEL/APL/M/02 YEL/A/ 1910-1912/2 V3/01/2020 As per CPCB/SPCB/M YILLAGE – JITPUR	Mine (2.5 MTPA) District-Godda Jha 4-46	rkhand.	
	PM 2.5	PM10	SO ₂	NO ₂	СО
Sampling dates	(µg/m³)	(µg/m ³)	(µg/m ³)	(µg/m³)	(n1g/m3)
01-10-2019	31.7	52.8	7.5	11.5	0.57
02-10-2019	33.8	63.9	6.6	9.9	0.66
08-10-2019	34.9	62.0	5.8	8.7	0.50
09-10-2019	30.7	59.1	7.5	7.6	0.56
15-10-2019	36.2	62.5	8.1	12.8	0.61
16-10-2019	36.2	58.3	6.7	12.3	0.68
17-10-2019	35.7	63.8	<5.0	10.9	0.62
18-10-2019	29.0	61.0	8.9	9.6	0.51
05-11-2019	33.7	59.4	6.7	11.4	0.53
06-11-2019	48.7	64.3	7.2	13.0	0.58
12-11-2019	39.1	59.5	6.0	8.8	0.62
13-11-2019	29.8	52.7	8.2	7.9	0.56
18-11-2019	28.6	61.4	7.9	12.8	0.53
20-11-2019	37.7	55.8	<5.0	10.7	0.55
21-11-2019	36.6	56.7	6.7	13.0	0.66
04-12-2019	32.6	58.2	6.9	12.5	0.54
05-12-2019	31.7	63.7	6.1	11.6	0.62
11-12-2019	36.9	54.6	<5.0	12.5	0.61
12-12-2019	35.4	62.7	5.0	12.8	0.54
18-12-2019	35.9	63.9	6.7	8.6	0.56
19-12-2019	37.3	54.2	5.2	6.4	0.59
20-12-2019	32.1	63.8	<5.0	9.1	0.62
27-12-2019	31.4	60.6	6.8	7.5	0.53
Max.	48.7	64.3	8.9	13	0.68
Min.	28.6	52.7	5	6.4	0.5
Avg.	34.92	59.68	6.88	10.45	0.58

Mechelley st

Bv

Approved-By ed SV

NOTE: a)The results listed refer only to the tested samples & applicable parameters

b) Total liabilities of our lab will be restricted to the invoice amount only

c) The sample will be destroyed after retention time unless otherwise specified

d) This report is not to be reproduced wholly or in part and cannot be used as evidence in the court of law

Laboratory: Plot No. 82A, Sector - 5, IMT Manesar, Gurugram - 122052, Haryana Branch Off: Plot No. 24 & 25, Narayan Vihar, B-Block, Jaipur - 302035, Rajasthan NABL Accredited | MoEF&CC Recognized | ISO 9001|ISO 14001|ISO 45001

:

:

:

:

:

Test Report

Project Name

Sample No.

Report No.

Reporting Date

Testing Protocol/Method

Name of Monitoring Location

M/s Adani Power Ltd. Jitpur Open Cast Coal Mine (2.5 MTPA) Tehsil-Sunderpahari, District-Godda Jharkhand. VEL/APL/M/03 VEL/A/ 1910-1912/47-69 03/01/2020 As per CPCB/SPCB/MoEF&CC/IS-5182 VILLAGE – PAHARPUR

Comulius datas	PM 2.5	PM10	SO ₂	NO ₂	СО
Sampling dates	(µg/m³)	(µg/m³)	(µg/m³)	(µg/m³)	(mg/m ³)
03-10-2019	27.4	39.5	6.9	12.7	0.50
04-10-2019	31.6	48.8	6.5	10.8	0.55
10-10-2019	38.1	52.1	5.7	13.2	0.62
11-10-2019	39.2	51.4	6.6	11.7	0.57
19-10-2019	32.4	58.3	6.9	9.8	0.56
21-10-2019	23.7	46.1	<0.5	8.9	0.53
25-10-2019	28.4	48.9	6.8	12.4	0.58
30-10-2019	29.8	43.2	6.8	11.8	0.59
07-11-2019	35.6	49.7	5.9	10.7	0.61
08-11-2019	38.2	52.2	6.9	7.9	0.53
14-11-2019	36.7	63.8	<0.5	8.5	0.53
15-11-2019	28.1	36.4	5.7	9.2	<0.5
22-11-2019	37.6	43.7	5.8	13.0	0.51
23-11-2019	32.1	44.3	6.2	9.9	0.59
26-11-2019	22.6	40.1	5.9	12.4	0.60
28-11-2019	20.6	39.5	6.9	10.7	0.58
06-12-2019	24.9	36.7	7.8	9.7	<0.5
07-12-2019	20.7	39.4	5.7	13.0	0.55
14-12-2019	34.2	34.7	<0.5	7.9	0.57
17-12-2019	23.4	43.7	5.7	8.6	<0.5
23-12-2019	22.7	46.8	6.2	8.9	0.57
26-12-2019	34.6	63.4	6.9	13.0	0.67
30-12-2019	26.8	59.2	5.1	9.6	0.64
Max.	39.2	63.8	7.8	13.2	0.67
Min.	20.6	34.7	5.1	7.9	0.5
۸vg.	29.97	47.22	6.35	10.62	0.57

ushik Me ted Bwr

5 (U Chi 💭 ALAL tecked By



NOTE: a)The results listed refer only to the tested samples & applicable parameters

b) Total liabilities of our lab will be restricted to the invoice amount only
 c) The sample will be destroyed after retention time unless otherwise specified

d) This report is not to be reproduced wholly or in part and cannot be used as evidence in the court of law

www.vardan.co.in

Laboratory: Plot No. 82A, Sector - 5, IMT Manesar, Gurugram - 122052, Haryana Branch Off: Plot No. 24 & 25, Narayan Vihar, B-Block, Jaipur - 302035, Rajasthan NABL Accredited | MoEF&CC Recognized | ISO 9001 | ISO 14001 | ISO 45001

Test Report

Project Name	:	M/s Adani Power Ltd.
		Jitpur Open Cast Coal Mine (2.5 MTPA)
		Tehsil-Sunderpahari, District-Godda Jharkhand.
Sample No.	:	VEL/APL/M/04
Report No.	:	VEL/A/ 1910-1912/70-92
Reporting Date	:	03/01/2020
Testing Protocol/Method	:	As per CPCB/SPCB/MoEF & CC/IS-5182
Name of Monitoring Location	:	VILLAGE – PAKERI

Courseling datas	PM 2.5	PM10	SO ₂	NO ₂	СО
Sampling dates	(µg/m³)	(µg/m³)	(µg/m³)	(µg/m³)	(mg/m ³)
03-10-2019	33.5	55.9	7.5	13.7	0.57
04-10-2019	27.9	53.7	5.9	11.9	0.56
10-10-2019	31.4	59.8	7.2	82	0.62
11-10-2019	33.3	57.3	7.9	9.5	0.65
19-10-2019	28.2	48.3	7.7	8.3	0.66
21-10-2019	27.4	50.1	<0.5	9.6	0.57
25-10-2019	36.3	60.8	6.6	10.6	0.62
30-10-2019	32.7	58.9	6.7	11.9	0.63
07-11-2019	36.8	52.7	8.1	12.8	0.67
08-11-2019	32.7	64.7	6.8	13.2	0.69
14-11-2019	33.9	52.9	7.6	10.7	0.58
15-11-2019	30.4	60.1	6.2	11.2	0.62
22-11-2019	32.4	62.6	5.7	12.5	0.59
23-11-2019	29.5	56.4	5.2	9.9	0.62
26-11-2019	37.9	59.2	6.1	10.7	0.66
28-11-2019	28.7	48.1	<0.5	12.4	0.59
06-12-2019	29.2	46.1	6.7	13.1	0.51
07-12-2019	38.6	60.1	8.0	11.3	0.63
14-12-2019	39.3	58.2	7.6	10.1	0.66
17-12-2019	39.2	59.6	<0.5	9.3	0.55
23-12-2019	36.6	63.3	6.7	10.2	0.68
26-12-2019	38.1	62.7	<0.5	8.8	0.57
30-12-2019	39.5	61.1	6.6	12.8	0.53
Max.	39.5	64.7	8.1	13.7	0.69
Min.	27.4	46.1	5.2	8.3	0.51
Avg.	33.62	56.94	6.86	11.10	0.61

Merce Koushik (plociden) st

(Enecked By)

Ap proved By www.vardan.co.in

NOTE: a)The results listed refer only to the tested samples & applicable parameters

b) Total llabilities of our lab will be restricted to the invoice amount only

c) The sample will be destroyed after retention time unless otherwise specified

d) This report is not to be reproduced wholly or in part and cannot be used as evidence in the court of law



Test Report

Sample No.:	VEL/APL/AN/01	Report No.:	VEL/N/1910/001
Project Name:	M/s Adani Power Ltd.	Reporting Date:	31/10/2019
	Jitpur Open Cast Coal Mine (2.5 MTPA)		
	Tehsil-Sunder pahari, District-Godda		
	Jharkhand.		
Testing Protocol/ Method:	As per CPCB/SPCB/MoEF & CC/IS-9989		

NOISE LEVEL MONITORING RESULTS

		Noise Level in dB(A)		
Location	Date of Monitoring	Day Time (6:00 am to 10:00 pm) Minimum-Maximum	Night Time (10:00 pm to 06:00 am) Minimum-Maximum	
CORE ZONE AREA (BATHI TOLA)	05/10/2019	43.5- 58.1	32.9- 49.2	
Village-DAHUBERA	12/10/2019	47.9-56.2	34.7-42.7	
Village-GAMARO	18/10/2019	44. 9 – 59.5	33.2 - 45.7	
Village-JITPUR	21/10/2019	45.4 - 62.6	37.3-49.1	
Village-PAHARPUR	25/10/2019	46.8 - 53.4	31.6-48.4	
Village-JIYAJORI	30/10/2019	44.6 - 57.9	34.5 - 44.2	
te: Mine development	is not started (Mine is not	coperational).		

Me ushik

AVVAS 6 (Checkey By) 50

(ved By) (App) Sed S

NOTE: a)The results listed refer only to the tested samples & applicable parameters b) Total liabilities of our lab will be restricted to the invoice amount only c) The sample will be destroyed after retention time unless otherwise specified

d) This report is not to be reproduced wholly or in part and cannot be used as evidence in the court of law

www.vardan.co.in

Laboratory: Plot No. 82A, Sector - 5, IMT Manesar, Gurugram - 122052, Haryana Branch Off: Plot No. 24 & 25, Narayan Vihar, B-Block, Jaipur - 302035, Rajasthan NABL Accredited | MoEF&CC Recognized | ISO 9001|ISO 14001|ISO 45001

Test Report

Sample Number: Project:

Sample Description:

Sampling Location:

Sample Collected by

Sampling & Analysis Protocol:

VEL/APL/01 M/s Adani Power Ltd. Jitpur Open cast coal (2.5 MTPA) Tehsil-Sunderpahari, District-Godda Jharkhand SOIL Project Site (Bathi Tola) Core Zone Area Vardan EnviroLab Team IS 2720 & USDA Report No.: Format No.: Party Reference No.: Reporting Date: Period of Analysis: Receipt Date: Sampling Date: Type of Sampling: Sampling Quantity: Depth of Sampling: Packing Status: VEL/S/1910/25/001 7.8 F-01 NIL 31/10/2019 25/10/2019 to 30/10/2019 25/10/2019 23/10/2019 Composite 2.0 Kg 30 cm Temp Sealed

S. No.	Parameter	Protocol	Result	Unit
Ŀ.	pH (at 25 °C)	IS : 2720 (P-26) by pH Meter	7.87	
2.	Conductivity	IS:14767 by Conductivity meter	0.354	mS/cm
3.	Soil Texture	IS : 2720 (P-22, RA2003)	Silty Loam	
4.	Color	SOP , SP-78, Issue No01& Issue Date-14/02/2013	Yellowish Brown	
5.	Water holding capacity	SOP, SP-81.1ssue No01& Issue Date-14/02/2013	39.85	%
6.	Bulk density	SOP . SP-80,Issue No01& Issue Date-14/02/2013	1.62	gm/cc
7.	Chloride as Cl	SOP . SP-85,Issue No01& Issue Date-14/02/2013	75.00	mg/100gm
8.	Calcium as Ca	SOP. SP-82.1ssue No01& Issue Date-14/02/2013	58.41	mg/100gm
9.	Sodium as Na	SOP, SP-84,Issue No01& Issue Date-14/02/2013	66.50	mg/100gm
10,	Potassium as K	SOP . SP-84,Issue No01& Issue Date-14/02/2013	94.28	kg./hec.
11.	Iron as Fe	USEPA 3050B	0.94	mg/100gin
12.	Organic Matter	IS:2720 (P-22) Titrimetric Method	0.71	%
13.	Magnesium as Mg	SOP, SP-83,Issue No01& Issue Date-14/02/2013	42.36	mg/100gm
14.	Available Nitrogen as N	IS:14684 Distillation Method	185.00	kg./hec.
15.	Available Phosphorus (P)	SOP, SP-86.1ssue No01& Issue Date-14/02/2013	53.00	kg./hec.
16.	Zinc as Zn	USEPA 3050B	0.54	mg/100gm
17.	Manganese as Mn	USEPA 3050B	0.87	mg/100gm
18.	Chromium as Cr	USEPA 3050B	0.46	mg/100gm
19,	Lead as Pb	USEPA 3050B	0.40	mg/100gm
20.	Cadmium as Cd	USEPA 3050B	0.97	mg/100gm
21.	Copper as Cu	USEPA 3050B	0.82	mg/100gm
22.	Molybdenum as Mo	USEPA 3050B	0.65	mg/100gm

Note- SOP- Standard operating procedure

NOTE: a)The results listed refer only to the tested samples & applicable parameters b) Total liabilities of our lab will be restricted to the invoice amount only c) The sample will be destroyed after retention time unless otherwise specified d) This report is not to be reproduced wholly or in part and cannot be used as evidence in the court of law (Approved By)

Laboratory: Plot No. 82A, Sector - 5, IMT Manesar, Gurugram - 122052, Haryana Branch Off: Plot No. 24 & 25, Narayan Vihar, B-Block, Jaipur - 302035, Rajasthan NABL Accredited | MoEF&CC Recognized | ISO 9001|ISO 14001|ISO 45001

IS 2720 & USDA

Test Report

Sample Description:

Sampling Location:

Sample Collected by

Sampling & Analysis Protocol:

Sample Number:

Project:

VEL/APL/02 M/s Adani Power Ltd. Jitpur Open cast coal (2.5 MTPA) Tehsil-Sunderpahari, District-Godda Jharkhand SOIL Project Site (Jetka Tola) Vardan Enviro Lab Team Report No.: Format No.: Party Reference No.: Reporting Date: Period of Analysis: Receipt Date: Sampling Date: Type of Sampling: Sampling Quantity: Depth of Sampling: Packing Status:

VEL/S/1910/25/002 7.8 F-01 NIL 31/10/2019 25/10/2019 to 30/10/2019 25/10/2019 23/10/2019 Composite 2.0 Kg 30 cm Temp Sealed

5. No.	Parameter	Protocol	Result	Unit
Ι.	pH (at 25 °C)	IS : 2720 (P-26) by pH Meter	7.92	
2.	Conductivity	IS: 14767 by Conductivity meter	0.338	mS/cm
3.	Soil Texture	IS : 2720 (P-22, RA2003)	Silty Loam	
4.	Color	SOP . SP-78,1ssue No01& Issue Date-14/02/2013	Yellowish Red	
5.	Water holding capacity	SOP . SP-81,Issue No01& Issue Date-14/02/2013	28.52	%
6.	Bulk density	SOP, SP-80,1ssue No01& Issue Date-14/02/2013	1.46	gm/cc
7.	Chloride as Cl	SOP, SP-85, Issue No01& Issue Date-14/02/2013	53.92	mg/100gn
8.	Calcium as Ca	SOP, SP-82,Issue No01& Issue Date-14/02/2013	49.00	mg/100gn
۶.	Sodium as Na	SOP . SP-84,Issue No01& Issue Date-14/02/2013	56.47	ing/100gn
10.	Potassium as K	SOP, SP-84,Issue No01& Issue Date-14/02/2013	. 91.06	kg./hec.
11.	Organic Matter	IS:2720 (P-22) Titrimetric Method	0.63	%
12.	Magnesium as Mg	SOP . SP-83,Issue No01& Issue Date-14/02/2013	34.58	mg/100gn
13.	Available Nitrogen	IS:14684 Distillation Method	225.00	kg./hec.
14.	Available Phosphorus	SOP . SP-86,Issue No01& Issue Date-14/02/2013	13.68	kg./hec.
15.	Iron as Fe	USEPA 3050B	0.53	mg/100gn
16.	Zinc as Zn	USEPA 3050B	7.92	mg/100gn
17.	Manganese as Mn	USEPA 3050B	6.34	mg/100gn
18.	Chromium as Cr	USEPA 3050B	1.39	mg/100gn
19.	Lead as Pb	USEPA 3050B	0.55	mg/100gn
20.	Cadmium as Cd	USEPA 3050B	0.68	mg/100gn
21.	Copper as Cu	USEPA 3050B	2.35	mg/100gn
22.	Molybdenum as Mo	USEPA 3050B	0.87	mg/100gn

Note- SOP- Standard operating procedure

avak



NOTE: a)The results listed refer only to the tested samples & applicable parameters b) Total liabilities of our lab will be restricted to the invoice amount only

c) The sample will be destroyed after retention time unless otherwise specified

d) This report is not to be reproduced wholly or in part and cannot be used as evidence in the court of law

www.vardan.co.in

Laboratory: Plot No. 82A, Sector - 5, IMT Manesar, Gurugram - 122052, Haryana Branch Off: Plot No. 24 & 25, Narayan Vihar, B-Block, Jaipur - 302035, Rajasthan NABL Accredited | MoEF&CC Recognized | ISO 9001|ISO 14001|ISO 45001

<u>Test Report</u>

Sample Number: Project:

Sample Description:

Sampling Location:

Sample Collected by

Sampling & Analysis Protocol:

VEL/APL/03 M/s Adani Power Ltd. Jitpur Open cast coal (2.5 MTPA) Tehsil-Sunderpahari, District-Godda Jharkhand SOIL Village-Rampur Vardan Enviro Lab Team IS 2720 & USDA Report No.: Format No.: Party Reference No.: Reporting Date: Period of Analysis: Receipt Date: Sampling Date: Type of Sampling: Sampling Quantity: Depth of Sampling: Packing Status:

VEL/S/1910/25/003 7.8 F-01 NIL 31/10/2019 25/10/2019 to 30/10/2019 25/10/2019 23/10/2019 Composite 2.0 Kg 30 cm Temp Sealed

S. No.	Parameter	Protocol	Result	Unit
1.	pH (at 25 °C)	IS : 2720 (P-26) by pH Meter	7.81	
2.	Conductivity	IS:14767 by Conductivity meter	0.346	mS/cm
3.	Soil Texture	IS : 2720 (P-22, RA2003)	Silty Loam	
4.	Color	SOP, SP-78,Issue No01& Issue Date-14/02/2013	Yellowish Red	
5.	Water holding capacity	SOP . SP-81,1ssue No01& 1ssue Date-14/02/2013	32.64	%
6.	Bulk density	SOP, SP-80,Issue No01& Issue Date-14/02/2013	1.57	gm/cc
7.	Chloride as Cl	SOP . SP-85.1ssue No01& 1ssue Date-14/02/2013	57.49	mg/100gm
8.	Cateium as Ca	SOP . SP-82.Issue No01& Issue Date-14/02/2013	46.23	mg/100gm
9.	Sodium as Na	SOP . SP-84.Issue No01& Issue Date-14/02/2013	58.63	mg/100gm
10.	Potassium as K	SOP . SP-84.Issue No01& Issue Date-14/02/2013	116.98	kg./hec.
11.	Organic Matter	IS:2720 (P-22) Titrimetric Method	0.78	%
12.	Magnesium as Mg	SOP, SP-83,Issue No01& Issue Date-14/02/2013	36.42	mg/100gm
13.	Available Nitrogen	IS:14684 Distillation Method	242.00	kg./hec.
14.	Available Phosphorus	SOP. SP-86,Issue No01& Issue Date-14/02/2013	23.13	kg./hec.
15.	Iron as Fe	USEPA 3050B	0.66	mg/100gir
16,	Zinc as Zn	USEPA 3050B	18.01	mg/100gm
17.	Manganese as Mn	USEPA 3050B	18.24	mg/100gm
18.	Chromium as Cr	USEPA 3050B	0.45	mg/100gm
19.	Lead as Pb	USEPA 3050B	0.76	mg/100gm
20.	Cadmium as Cd	USEPA 3050B	0.83	mg/100gm
21.	Copper as Cu	USEPA 3050B	2.86	mg/100gm
22.	Mołybdenum as Mo	USEPA 3050B	0.36	mg/100gm

Note- SOP- Standard operating procedure

Checked ByP

Approved B in the

NOTE: a)The results listed refer only to the tested samples & applicable parameters b) Total liabilities of our lab will be restricted to the invoice amount only c) The sample will be destroyed after retention time unless otherwise specified d) This report is not to be reproduced wholly or in part and cannot be used as evidence in the court of law

www.vardan.co.in

Laboratory: Plot No. 82A, Sector - 5, IMT Manesar, Gurugram - 122052, Haryana Branch Off: Plot No. 24 & 25, Narayan Vihar, B-Block, Jaipur - 302035, Rajasthan NABL Accredited | MoEF&CC Recognized | ISO 9001 | ISO 14001 | ISO 45001

Test Report

Sample Number: Project:

Sample Description:

Sampling Location:

Sample Collected by

Sampling & Analysis Protocol:

VEL/APL/04 M/s Adani Power Ltd. Jitpur Open cast coal (2.5 MTPA) Tehsil-Sunderpahari, District-Godda Jharkhand SOIL Village-Kerojori Bara Vardan Enviro Lab Team IS 2720 & USDA

Report No .: Format No.: Party Reference No .: Reporting Date: Period of Analysis: Receipt Date: Sampling Date: Type of Sampling: Sampling Quantity: Depth of Sampling: Packing Status:

VEL/S/1910/25/004 7.8 F-01 NIL 31/10/2019 25/10/2019 to 30/10/2019 25/10/2019 23/10/2019 Composite 2.0 Kg 30 cm Temp Sealed

S. No.	Parameter	Protocol	Result	Unit
1.	pH (at 25 °C)	IS : 2720 (P-26) by pH Meter	7.79	
2.	Conductivity	IS:14767 by Conductivity meter	0.327	mS/cm
3.	Soil Texture	IS : 2720 (P-22, RA2003)	Silty Loam	
4.	Color	SOP, SP-78, Issue No01& Issue Date-14/02/2013	Yellowish Brown	
5.	Water holding capacity	SOP . SP-81, Issue No01& Issue Date-14/02/2013	37.60	%
6.	Bulk density	SOP, SP-80, Issue No01& Issue Date-14/02/2013	1.38	gm/cc
7.	Chloride as Cl	SOP, SP-85,Issue No01& Issue Date-14/02/2013	43.65	mg/100gn
8.	Calcium as Ca	SOP . SP-82, Issue No01& Issue Date-14/02/2013	27.50	mg/100gr
9.	Sodium as Na	SOP . SP-84, Issue No01& Issue Date-14/02/2013	22.46	mg/100gm
10.	Potassium as K	SOP, SP-84,Issue No01& Issue Date-14/02/2013	138.69	kg./hec.
H.	Organic Matter	IS:2720 (P-22) Titrimetric Method	0.78	%
12.	Magnesium as Mg	SOP, SP-83,Issue No01& Issue Date-14/02/2013	9.93	mg/100gm
13.	Available Nitrogen	IS:14684 Distillation Method	288.54	kg./hec.
14.	Available Phosphorus	SOP, SP-86,Issue No01& Issue Date-14/02/2013	39.87	kg./hec.
15.	Zinc as Zn	USEPA 3050B	2.96	mg/100gn
16.	Manganese as Mn	USEPA 3050B	0.93	mg/100gm
17.	Chromium as Cr	USEPA 3050B	0.46	mg/100gir
18.	Lead as Pb	USEPA 3050B	0.37	mg/100gn
19.	Iron as fe	USEPA 3050B	1.64	mg/100gn
20.	Cadmium as Cd	USEPA 3050B	0.76	mg/100gn
21.	Copper as Cu	USEPA 3050B	1.63	mg/100gn
22	Molybdenum as Mo	USEPA 3050B	0.64	mg/100gn

Note- SOP- Standard operating procedure

ayak

IN RAWAY cked By

Approved By Sed SI

NOTE: a)The results listed refer only to the tested samples & applicable parameters b) Total llabilities of our lab will be restricted to the Involce amount only

c) The sample will be destroyed after retention time unless otherwise specified d) This report is not to be reproduced wholly or in part and cannot be used as evidence in the court of law

Laboratory: Plot No. 82A, Sector - 5, IMT Manesar, Gurugram - 122052, Haryana Branch Off: Plot No. 24 & 25, Narayan Vihar, B-Block, Jaipur - 302035, Rajasthan NABL Accredited | MoEF&CC Recognized | ISO 9001|ISO 14001|ISO 45001

Test Report

Sample Number: Name & Address of the Party;

Sample Description: Sample Location: Sample Collected by: Parameter Required: Sampling and Analysis Protocol: VEL/APL/W/01 M/s Adani Power Ltd. Jitpur Open Cast Coal (2.5 MTPA) Tehsil- Sunder pahari, District-Godda, Jharkhand GROUND WATER Village-BATHI TOLA Vardan EnviroLab Representative As per Work Order IS-10500-2012,APHA Report No.: Format No.: Party Reference No.: Reporting Date: Period of Analysis: Sampling Date: Sampling Quantity: Sampling Type: Preservation: VEL/W/1910/001 7.8 F-01 NIL 31/10/2019 25/10/2019 to 30/10/2019 23/10/2019 2.0 Ltr Grab Refrigerated

S. No.	Parameter	Test-Method	Result	Unit	Limits of IS:10500 - 2012 Permissible limit in the Absence of Alternate Source
١.	pH (at 25 °C)	APHA ,4500-H ⁺ B Electrometric Method	7,72		No Relaxation
?.	Colour	APHA .2120 B, Visual Comparison Method	*BDL (**DL 5Hazen)	Hazen	15
3.	Turbidity	APHA, 2130 B, Nephlelometric Method	< 5.0	NTU	ō
4.	Ödour	API-IA, 2150 B, Threshold Odour Method	Agreeable		Agreeable.
Ś.	Taste	APHA, 2160 B, Threshold Test Method	Agreeable		Agreeable
0.	Total Hardness as CaCO ₃	APHA . 2340 C, EDTA Titrimetric Method	263.00	mg/l	600
7.	Calcium as Ca	APHA, 3500 Ca B, EDTA Titrimetric Method	79.83	mg/l	200
8.	Alkalinity as CaCO3	APHA, 2320 B, Titrimetric Method	229.44	mg/l	600
9.	Chloride as Cl	API-IA, 4500-CI ⁻ B. Argentometric Method	52.37	mg/l	1000
10.	Residual Free Chlorine	APHA, 3500 Cl B lodometric Method	BDL(DL 0.02 mg/l)		I
П.	[°] Cyanide as CN	APHA , 4500 CN- D	*BDL(**DL 0.02 mg/l)	ıng/l	No Relaxation
12.	Magnesium as Mg	APHA, 3500 Mg B, Calculation Method	15.51	mg/l	100
13.	Total Dissolved Solids	APHA, 2540 C, Gravimetric Method	374.00	mg/l	2000
14.	Sulphate as SO4	APHA, 4500 E, Turbidimetric Method	13.01	ıng/l	400
15.	Fluoride as F	APHA, 4500-F- D, SPADNS Method	0.48	mg/l	1.5
16.	Nitrate as NO ₃	IS 3025 (P-34) ,Chromotropic Method	15.50	mg/l	No Relaxation
17.	Iron as Fe	APHA . 3500-Fe B 1,10 Phenanthroline Method	0.32	mg/l	No relaxation
18.	#Aluminium as Al	APHA, 3111 D, Direct Nitrous Oxide- Acetylene Flame Method	*BDL(**DL 0.03 mg/l)	mg/l	0.2
19.	Boron	APHA, 4500B C, Carmine Method	0.26	mg/l	l
20.	Total Chromium as Cr	APHA, 3111 B. Direct Air, Acetylone Flame Method	*BDL(**DL 0.03 mg/l)	mg/l	No Relaxation



roved By) www.vardan.co.in

NOTE: a)The results listed refer only to the tested samples & applicable parameters b) Total liabilities of our lab will be restricted to the invoice amount only

c) The sample will be destroyed after retention time unless otherwise specified

d) This report is not to be reproduced wholly or in part and cannot be used as evidence in the court of law



Test Report

Sample	No.: VEL/APL/W/01		Report No: VEL/W/1910/001		
S. No	Parameter	Test-Method	Result	Unit	Limits of IS:10500-2012 Permissible limit in the Absence of Alternate Source
21.	Phenolic Compounds	APHA, 5530 C Chloroform Extraction Method	*BDL(**DL 0.001 mg/l)	mg/l	0.002
22.	Electrical Conductivity	APHA, 2510 B, Conductivity Meter Method	623.00	μS/cm	
23.	Anionic Detergents as MBAS	APHA, 5540 C MBAS Method	*BDL(**DL 0.02 mg/l)	nıg/l	1.0
24.	Zine as Zn	APHA. 3111 B, Direct Air, Acetylene Flame Method	0.43	mg/l	15
25.	Copper as Cu	APHA, 3111 B. Direct Air, Acctylene Flame Method	0.14	mg/l	1.5
26.	Manganese as Mn	APHA . 3111 B. Direct Air, Acetylene Flame Method	*BDL(**DL 0.06 mg/l)	mg/l	0.3
27.	Cadmium as Cd	APHA . 3111 B, Direct Air, Acetylene Flame Method	*BDL(**DL 0.06 mg/l)	mg/l	No Relaxation
2.8.	Lead as Pb	APHA. 3111 B, Direct Air, Acetylene Flame Method	*BDL(**DL 0.13mg/l)	mg/l	No Relaxation
29.	[#] Selenium as Se	APHA, 3114 B, Manual Hydride Generation	*BDL(**DL 0.01 mg/l)	mg/l	No Relaxation
30.	^a Arsenic as As	APHA, 3114 B, Manual Hydride Generation	*BDL(**DL 0.01 mg/l)	mg/l	0.05
31.	"Mercury as Hg	APHA . 3112 B, Cold Vapor AAS Method	*BDL (**DL 0.001 mg/l)	mg/l	No Relaxation
32.	Total Coliform	IS 1622	. <2	MPN/100ml	Shall not be detectable in any 100 ml sample
33.	E. Coli	IS 1622	Absent	MPN/100ml	Shall not be detectable in any 100 ml sample

#These parameter are not covered in our NABL scope.

Note: - *BDL-Below Detection Limit, **DL- Detection Limit



(Decker By)



NOTE: a)The results listed refer only to the tested samples & applicable parameters

b) Total liabilities of our lab will be restricted to the invoice amount only c) The sample will be destroyed after retention time unless otherwise specified d) This report is not to be reproduced wholly or in part and cannot be used as evidence in the court of law

www.vardan.co.in

Laboratory: Plot No. 82A, Sector - 5, IMT Manesar, Gurugram - 122052, Haryana Branch Off: Plot No. 24 & 25, Narayan Vihar, B-Block, Jaipur - 302035, Rajasthan NABL Accredited | MoEF&CC Recognized | ISO 9001|ISO 14001|ISO 45001

Test Report

Sample Number: Name & Address of the Party:

Sample Description: Sample Location: Sample Collected by: Parameter Required: Sampling and Analysis Protocol: VEL/APL/W/02 M/s Adani Power Ltd. Jitpur Open Cast Coal (2.5 MTPA) Tehsil- Sunder pahari, District-Godda, Jharkhand GROUND WATER Village-JETKA TOLA Vardan EnviroLab Representative As per Work Order IS-10500-2012,APHA

Report No.:
Format No.:
Party Reference No.:
Reporting Date:
Period of Analysis:
Sampling Date:
Sampling Quantity:
Sampling Type:
Preservation:

VEL/W/1910/002 7.8 F-01 NIL 31/10/2019 25/10/2019 to 30/10/2019 23/10/2019 2.0 Ltr Grab Refrigerated

S. No.	Parameter	Test-Method	Result	Unit	Limits of IS:10500 - 2012 Permissible limit in the Absence of Alternate Source
1.	pH (at 25 °C)	APHA ,4500-H ⁺ B Electrometric Method	7.68		No Relaxation
2.	Colour	APHA .2120 B, Visual Comparison Method	*BDL (**DL 5Hazen)	Hazen	15
.3.	Turbidity	APHA, 2130 B, Nephlelometric Method	< 0.5	NTU	5
ч.	Odour	APHA, 2150 B, Threshold Odour Method	Agreeable		Agreeable
5	Taste	APHA, 2160 B, Threshold Test Method	Agreeable		Agreeable
6.	Total Hardness as CaCO3	APHA . 2340 C, EDTA Titrimetric Method	227.00	mg/l	600
7.	Calcium as Ca	APHA, 3500 Ca B, EDTA Titrimetric Method	78.93	mg/l	200
8.	Alkalinity as CaCO3	APHA, 2320 B. Titrimetric Method	215.46	mg/l	600
9.	Chloride as Cl	APHA, 4500-Cl ⁻ B, Argentometric Method	55.40	mg/l	1000
10.	Residual Free Chlorine	APHA, 3500 CI B lodometric Method	BDL(DL 0.02 mg/l)	mg/l	l
11.	² Cyanide as CN	APHA, 4500 CN- D	*BDL(**DL 0.02 mg/l)	mg/l	No Relaxation
12.	Magnesium as Mg	APHA, 3500 Mg B, Calculation Method	7.31	mg/l	100
13.	Total Dissolved Solids	APHA , 2540 C, Gravimetric Method	338.00	mg/l	2000
14,	Sulphate as SO ₄	APHA, 4500 E, Turbidimetric Method	8.12	mg/l	400
15.	Fluoride as F	APHA, 4500-F- D, SPADNS Method	0.46	mg/l	1.5
16.	Nitrate as NO ₃	IS 3025 (P-34) ,Chromotropic Method	7.43	mg/l	No Relaxation
17.	Iron as Fe	APHA . 3500-Fe B 1,10 Phenanthroline Method	0.28	ıng/l	No relaxation
18.	#Aluminium as Al	APHA, 3111 D, Direct Nitrous Oxide- Acetylene Flame Method	*BDL(**DL 0.03 mg/l)	mg/l	0.2
. 19.	Boron	APHA, 4500B C, Carmine Method	0.31	mg/]	1
20.	Total Chromium as Cr	APHA, 3111 B, Direct Air, Acetylene Flame Method	*BDL(**DL 0.03 mg/l)	nıg/l	No Relaxation

Mamata



NOTE: a)The results listed refer only to the tested samples & applicable parameters b) Total liabilities of our lab will be restricted to the involce amount only c) The sample will be destroyed after retention time unless otherwise specified d) This report is not to be reproduced wholly or in part and cannot be used as evidence in the court of law



Test Report

Sample	No.: VEL/APL/W/02		Report No: VEL/W/1910/002		
S. No	Parameter		Result	Unit	Limits of IS:10500-2012 Permissible limit in the Absence of Alternate Source
21.	Phenolic Compounds	APHA, 5530 C Chloroform Extraction Method	*BDL(**DL 0.001 mg/l)	mg/l	0.002
22	Electrical Conductivity	APHA, 2510 B, Conductivity Meter Method	563.00	μS/cm	
23.	Anionic Detergents as MBAS	APHA, 5540 C MBAS Method	*BDL(**DL 0.02 mg/l)	ing/l	1.0
24.	Zine as Zn	APHA, 3111 B. Direct Air, Acetylene Flame Method	0.26	mg/l	15
25.	Copper as Cu	APHA, 3111 B, Direct Air. Acetylene Flame Method	0.13	mg/l	1.5
26.	Manganese as Mn	APHA. 3111 B. Direct Air, Acetylene Flame Method	*BDL(**DL 0.06 mg/l)	mg/l	0.3
27.	Cadmium as Cd	APHA. 3111 B. Direct Air, Acetylene Flame Method	*BDL(**DL 0.06 mg/l)	mg/l	No Relaxation
28.	Lead as Pb	APHA . 3111 B, Direct Air, Acetylene Flame Method	*BDL(**DL 0.13mg/l)	mg/J	No Relaxation
29.	⁹ Setenium as Se	APHA, 3114 B, Manual Hydride Generation	*BDL(**DL 0.01 mg/l)	mg/l	No Relaxation
30.	[#] Arsenic as As	APHA, 3114 B, Manual Hydride Generation	*BDL(**DL 0.01 mg/l)	mg/l	0.05
31.	"Mercury as Hg	APHA, 3112 B, Cold Vapor AAS Method	*BDL (**DL 0.001 mg/l)	mg/J	No Relaxation
32.	Total Coliform	IS 1622	<2	MPN/100ml	Shall not be detectable in any 100 ml sample
33.	E. Coli	IS 1622	Absent	MPN/100ml	Shall not be detectable in any 100 ml sample

Note: - ** HDL-Below Detection Limit, ** DL- Detection Limit

#These parameter are not covered in our NABL scope.

Mamala /ak

AWAI NI RAWAT (Charked By) O



NOTE: a)The results listed refer only to the tested samples & applicable parameters

b) Total liabilities of our lab will be restricted to the invoice amount only

c) The sample will be destroyed after retention time unless otherwise specified d) This report is not to be reproduced wholly or in part and cannot be used as evidence in the court of law www.vardan.co.in

Laboratory: Plot No. 82A, Sector - 5, IMT Manesar, Gurugram - 122052, Haryana Branch Off: Plot No. 24 & 25, Narayan Vihar, B-Block, Jaipur - 302035, Rajasthan NABL Accredited | MoEF&CC Recognized | ISO 9001|ISO 14001|ISO 45001

Test Report

Sample Number:	VEL/APL/W/03	Report No.:	VEL/W/1910/003
Name & Address of the Party:	M/s Adani Power Ltd.	Format No.:	7.8 F-01
	Jitpur Open Cast Coal (2.5 MTPA)	Party Reference No.:	NIL
	Tehsil- Sunder pahari, District-Godda, Jharkhand	Reporting Date:	31/10/2019
Sample Description:	GROUND WATER	Period of Analysis:	25/10/2019 to 30/10/2019
Sample Location:	Village- RAMPUR	Sampling Date:	23/10/2019
Sample Collected by:	Vardan EnviroLab Representative	Sampling Quantity:	2.0 Ltr
Parameter Required:	As per Work Order	Sampling Type:	Grab
Sampling and Analysis Protocol:	1S-10500-2012,APHA	Preservation:	Refrigerated

S. No.	Parameter	Test-Method	Result	Unit	2012 Permissible limit in the Absence of Alternate Source
1.	pH (at 25 °C)	APHA ,4500-H ⁺ B Electrometric Method	7.47		No Relaxation
2.	Colour	APHA ,2120 B, Visual Comparison Method	*BDL (**DL 5Hazen)	I-lazen	15
3.	Turbidity	APHA, 2130 B, Nephlelometric Method	1.8	NTU	5
4.	Odour	APHA. 2150 B, Threshold Odour Method	Agreeable		Agreeable
5.	Taste	APIIA, 2160 B, Threshold Test Method	Agreeable		Agreeable
Ŋ.	Total Hardness as CaCO3	APIIA, 2340 C, EDTA Titrimetric Method	163.00	mg/l	600
7.	Calcium as Ca	API-IA, 3500 Ca B, EDTA Titrimetric Method	43.98	mg/l	200
8.	Alkalinity as CaCO3	APHA , 2320 B, Titrimetric Method	145.83	mg/l	600
9.	Chloride as Cl	APHA, 4500-Cl ⁻ B. Argentometric Method	36.72	mg/l	1000
10.	Residual Free Chlorine	APHA, 3500 Cl B Jodometric Method	*BDL(**DL 0.02 mg/l)	mg/l	I
14.	[#] Cyanide as CN	АРНА . 4500 CN- D	*BDL(**DL 0.02 mg/l)	mg/l	No Relaxation
12.	Magnesium as Mg	APHA, 3500 Mg B. Calculation Method	12.94	mg/l	100
13.	Total Dissolved Solids	APHA, 2540 C, Gravimetric Method	241.00	ing/l	2000
14.	Sulphate as SO4	APHA, 4500 E, Turbidimetric Method	10.54	mg/l	400
15.	Fluoride as F	APHA . 4500-F- D, SPADNS Method	0.67	mg/l	1.5
16.	Nitrate as NO3	IS 3025 (P-34) ,Chromotropic Method	6.79	mg/l	No Relaxation
17.	Iron as Fe	APHA, 3500-Fe B 1,10 Phenanthroline Method	0.27	ing/l	No relaxation
18.	#Aluminium as Al	APHA, 3111 D, Direct Nitrous Oxide- Acetylene Flame Method	*BDL(**DL 0.03 mg/l)	mg/l	0.2
19.	Boron	APHA, 4500B C, Carmine Method	0.41	mg/l	1
20.	Total Chromium as Cr	APHA, 3111 B, Direct Air, Acetylene Flame Method	*BDL(**DL 0.03 mg/l)	mg/l	No Relaxation



"IN PAWAT Checked By)O -0

(Approved By) ised Sig

NOTE: a)The results listed refer only to the tested samples & applicable parameters

b) Total llabilities of our lab will be restricted to the invoice amount only

c) The sample will be destroyed after retention time unless otherwise specified

d) This report is not to be reproduced wholly or in part and cannot be used as evidence in the court of law

www.vardan.co.in



Test Report

Sample	No.: VEL/APL/W/03	Report No: VEL/W/1910/003			
S. No	Parameter	Test-Method	Result	Unit	Limits of IS:10500-2012 Permissible limit in the Absence of Alternate Source
21.	Phenolic Compounds	APHA, 5530 C Chloroform Extraction Method	*BDL(**DL 0.001 mg/l)	ing/l	0.002
	Electrical Conductivity	APHA, 2510 B, Conductivity Meter Method	401.00	μS/cm	
23.	Anionic Detergents as MBAS	APHA, 5540 C MBAS Method	*BDL(**DL 0.02 mg/l)	mg/l	1.0
24.	Zine as Zn	APHA . 3111 B, Direct Air, Acetylene Flame Method	0.44	mg/l	15
25.	Copper as Cu	APHA, 3111 B, Direct Air, Acetylene Flame Method	* BDL(**DL 0.03 mg/l)	ıng/l	1.5
26.	Manganese as Mo	APHA, 3111 B, Direct Air, Acetylene Flame Method	*BDL(**DL 0.06 mg/l)	mg/l	0.3
27.	Cadmium as Cd	APHA, 3111 B, Direct Air, Acetylene Flame Method	*BDL(**DL 0.06 mg/l)	mg/l	No Relaxation
.28.	Lead as Pb	APHA . 3111 B, Direct Air, Acetylene Flame Method	*BDL(**DL 0.13mg/l)	mg/l	No Relaxation
29.	"Selenium as Se	APHA, 3114 B, Manual Hydride Generation	*BDL(**DL 0.01 mg/l)	mg/l	No Relaxation
30.	[*] Arsenic as As	APHA . 3114 B, Manual Hydride Generation	*BDL(**DL 0.01 mg/l)	mg/l	0.05
31.	"Mercury as Hg	APHA, 3112 B, Cold Vapor AAS Method	*BDL (**DL 0.001 mg/l)	mg/l	No Relaxation
32.	Total Coliform	IS 1622	<2	MPN/100ml	Shall not be detectable in any 100 ml sample
33.	E. Coli	IS 1622	Absent	MPN/100ml	Shall not be detectable in any 100 ml sample

Note: - *BDL-Below Detection Limit, **DL- Detection Limit #These parameter are not covered in our NABL scope.

avak Mamata

MRAWAT (Acceled By)



NOTE: a)The results listed refer only to the tested samples & applicable parameters b) Total liabilities of our lab will be restricted to the invoice amount only

b) Total liabilities of our lab will be restricted to the invoice amount only
 c) The sample will be destroyed after retention time unless otherwise specified

d) This report is not to be reproduced wholly or In part and cannot be used as evidence in the court of law

www.vardan.co.in



Test Report

Sample Number: Name & Address of the Party:

Sample Description: Sample Location: Sample Collected by: Parameter Required: Sampling and Analysis Protocol: VEL/APL/W/04 M/s Adani Power Ltd. Jitpur Open Cast Coal (2.5 MTPA) Tehsil- Sunder pahari, District-Godda, Jharkhand GROUND WATER Village- KEROJORI BARA Vardan EnviroLab Representative As per Work Order IS-10500-2012,APHA

Report No.: Format No.: Party Reference No.: Reporting Date: Period of Analysis:

Sampling Date: Sampling Quantity: Sampling Type: Preservation: 7.8 F-01 NIL 31/10/2019 25/10/2019 to 30/10/2019 23/10/2019 2.0 Ltr Grab Refrigerated

VEL/W/1910/004

S. No.	Parameter	Test-Method	Result	Unit	Limits of IS:10500 - 2012 Permissible limit in the Absence of Alternate Source
1.	рН (at 25 °C)	APHA ,4500-H ⁺ B Electrometric Method	7.83		No Relaxation
2.	Colour	APHA ,2120 B, Visual Comparison Method	*BDL (**DL 5Hazen)	Hazen	15
.3.	Turbidity	API-IA, 2130 B, Nephlelometric Method	< 0.5	NTU	5
·1.	Odour	APHA, 2150 B, Threshold Odour Method	Agreeable		Agreeable
5.	Taste	APHA, 2160 B, Threshold Test Method	Agreeable		Agreeable
6.	Total Hardness as CaCO ₃	APHA . 2340 C, EDTA Titrimetric Method	256.00	mg/l	600
7.	Calcium as Ca	APHA, 3500 Ca B, EDTA Titrimetric Method	78.69	mg/l	200
8.	Alkalinity as CaCO3	APHA, 2320 B, Titrimetric Method	221.05	mg/l	600
9.	Chloride as Cl	APHA, 4500-CF B. Argentometric Method	58.93	mg/l	1000
10.	Residual Free Chlorine	APHA, 3500 CI B lodometric Method	BDL(DL 0.02 mg/l)	mg/l	
Π.	"Cyanide as CN	APHA , 4500 CN- D	*BDL(**DL 0.02 mg/l)	nıg/l	No Relaxation
12.	Magnesium as Mg	APHA, 3500 Mg B, Calculation Method	14.49	mg/l	100
13.	Total Dissolved Solids	APHA, 2540 C, Gravimetric Method	373.00	nıg/l	2000
14.	Sulphate as SO4	APHA, 4500 E, Turbidimetric Method	14.32	mg/l	400
15.	Fluoride as F	APHA, 4500-F- D, SPADNS Method	0.37	mg/l	1.5
16.	Nitrate as NO ₃	IS 3025 (P-34) ,Chromotropic Method	12.36	mg/l	No Relaxation
17.	Iron as Fe	APHA, 3500-Fe B 1,10 Phenanthroline Method	0.32	mg/l	No relaxation
18.	#Aluminium as Al	APHA, 3111 D, Direct Nitrous Oxide- Acetylene Flame Method	*BDL(**DL 0.03 mg/l)	mg/l	0.2
19.	Boron	APHA, 4500B C, Carmine Method	0.25	mg/l	1
20.	Total Chromium as Cr	APHA, 3111 B, Direct Air, Acetylene Flame Method	*BDL(**DL 0.03 mg/l)	mg/l	No Relaxation



TIM RAWAI Accked By



NOTE: a)The results listed refer only to the tested samples & applicable parameters

b) Total liabilities of our lab will be restricted to the invoice amount only

c) The sample will be destroyed after retention time unless otherwise specified

d) This report is not to be reproduced wholly or in part and cannot be used as evidence in the court of law

www.vardan.co.in



Test Report

Sample	No.: VEL/APL/W/04	Report No: VEL/W/1910/004			
S. No	Parameter	Test-Method	Result	Unit	Limits of IS:10500-2012 Permissible limit in the Absence of Alternate Source
21.	Phenolic Compounds	APHA, 5530 C Chloroform Extraction Method	*BDL(**DL 0.001 mg/l)	mg/l	0.002
22.	Electrical Conductivity	APHA, 2510 B, Conductivity Meter Method	621.00	μS/cm	
23.	Anionic Detergents as MBAS	APHA, 5540 C MBAS Method	*BDL(**DL 0.02 mg/l)	ing/l	1.0
24	Zine as Zn	APHA.3111 B. Direct Air, Acetylene Flame Method	0.38	mg/l	15
25.	Copper as Cu	APHA . 3111 B. Direct Air, Acetylene Flame Method	* BDL(**DL 0.03 mg/l)	mg/l	1.5
?6.	Manganese as Mn	APHA, 3111 B, Direct Air, Acetylene Flame Method	*BDL(**DL 0.06 mg/l)	mg/l	0.3
27.	Cadmium as Cd	APHA, 3111 B. Direct Air, Acetylene Flame Method	*BDL(**DL 0.06 mg/l)	mg/l	No Relaxation
28.	Lead as Pb	APHA, 3111 B, Direct Air, Acetylenc Flame Method	*BDL(**DL 0.13mg/l)	mg/l	No Relaxation
29.	^h Selenium as Se	APHA, 3114 B, Manual Hydride Generation	*BDL(**DL 0.01 mg/l)	ing/l	No Relaxation
30.	[#] Arsenie as As	APHA, 3114 B, Manual Hydride Generation	*BDL(**DL 0.01 mg/l)	mg/I	0.05
31.	"Mercury as Hg	APHA, 3112 B, Cold Vapor AAS Method	*BDL (**DL 0.001 mg/l)	ing/l	No Relaxation
32.	Total Coliform	IS 1622	<2	MPN/100ml	Shall not be detectable in any 100 ml sample
33.	E. Coli	IS 1622	Absent	MPN/100ml	Shall not be detectable in any 100 ml sample

Note: - *BDL-Below Detection Limit. **DL- Detection Limit

#These parameter are not covered in our NABL scope.

Navak Mamata

Cked-By)



NOTE: a)The results listed refer only to the tested samples & applicable parameters

b) Total liabilities of our lab will be restricted to the invoice amount only

c) The sample will be destroyed after retention time unless otherwise specified

d) This report is not to be reproduced wholly or in part and cannot be used as evidence in the court of law

www.vardan.co.in



Test Report

Sample Number:	VEL/APL/W/05	Report No.:	VEL/W/1910/005
Name & Address of the Party:	M/s Adani Power Ltd.	Format No.:	7.8 F-01
	Jitpur Open Cast Coal (2.5 MTPA)	Party Reference No.:	NIL
	Tehsil- Sunder pahari, District-Godda, Jharkhand	Reporting Date:	31/10/2019
Sample Description:	GROUND WATER	Period of Analysis:	25/10/2019 to 30/10
Sample Location:	Village- PAHARPUR	Sampling Date:	23/10/2019
Sample Collected by:	Vardan EnviroLab Representative	Sampling Quantity:	2.0 Ltr
Parameter Required:	As per Work Order	Sampling Type:	Grab
Sampling and Analysis Protocol:	IS-10500-2012,APHA	Preservation:	Refrigerated
A CONTRACT OF A CO			

7.8 F-01 NIL 31/10/2019 25/10/2019 to 30/10/2019 23/10/2019 2.0 Ltr Grab Refrigerated

S. No.	Parameter	Test-Method	Result	Unit	Limits of IS:10500 - 2012 Permissible limit in the Absence of Alternate Source
١.	рН (at 25 °C)	APHA ,4500-H ⁺ B Electrometric Method	7.86		No Relaxation
2.	Colour	APHA ,2120 B. Visual Comparison Method	*BDL (**DL 5Hazen)	Hazen	15
3.	Furbidity	APHA, 2130 B, Nephlelometric Method	< 0.5	NTU	5
ન.	Odour	APHA, 2150 B, Threshold Odour Method	Agreeable		Agreeable
2.	Taste	APHA, 2160 B, Threshold Test Method	Agreeable		Agreeable
U.	Total Hardness as CaCO3	APHA . 2340 C, EDTA Titrimetric Method	250.00	mg/l	600
7.	Calcium as Ca	APHA, 3500 Ca B, EDTA Titrimetric Method	68.54	mg/l	200
8	Alkalinity as CaCO ₃	APHA, 2320 B, Titrimetric Method	232.43	mg/l	600
9.	Chloride as Cl	APHA, 4500-Cl ⁻ B, Argentometric Method	41.25	mg/l	1000
1.0.	Residual Free Chlorine	APHA, 3500 Cl B Iodometric Method	BDL(DL 0.02 mg/l)	mg/l	1
11.	Cyanide as CN	APHA , 4500 CN- D	*BDL(**DL 0.02 mg/l)	mg/l	No Relaxation
12.	Magnesium as Mg	APHA, 3500 Mg B, Calculation Method	19.19	nıg/l	100
13.	Total Dissolved Solids	APHA, 2540 C, Gravimetric Method	349.00	mg/l	2000
14.	Sulphate as SO4	APHA, 4500 E, Turbidimetric Method	12.88	mg/l	400
15.	Fluoride as F	APHA, 4500-F- D, SPADNS Method	0.77	mg/l	1.5
16.	Nitrate as NO ₁	IS 3025 (P-34) ,Chromotropic Method	9.06	mg/l	No Relaxation
17.	Iron as Fe	APHA, 3500-Fe B 1,10 Phenanthroline Method	0.24	mg/l	No relaxation
18.	#Aluminium as Al	APHA , 3111 D, Direct Nitrous Oxide- Acetylene Flame Method	*BDL(**DL 0.03 mg/l)	mg/l	0.2
19.	Boron	APHA, 4500B C, Carmine Method	0.29	nıg/l	1
2.0.	Total Chromium as Cr	APHA, 3111 B, Direct Air, Acetylene Flame Method	*BDL(**DL 0.03 mg/l)	mg/l	No Relaxation



IN PAWA recked By)

(Approved By) Sed St

NOTE: a)The results listed refer only to the tested samples & applicable parameters

b) Total liabilities of our lab will be restricted to the invoice amount only

c) The sample will be destroyed after retention time unless otherwise specified

d) This report is not to be reproduced wholly or in part and cannot be used as evidence in the court of law

www.vardan.co.in



Test Report

Sample	No.: VEL/APL/W/05		Report No: VEL/W/1910/005		
S. No	Parameter	Test-Method	Result	Unit	Limits of IS:10500-2012 Permissible limit in the Absence of Alternate Source
21.	Phenolic Compounds	APHA, 5530 C Chloroform Extraction Method	*BDL(**DL 0.001 mg/l)	mg/l	0.002
22.	Electrical Conductivity	APHA, 2510 B, Conductivity Meter Method	582.00	μS/cm	
23.	Anionic Detergents as MBAS	APHA, 5540 C MBAS Method	*BDL(**DL 0.02 mg/l)	mg/l	1.0
24.	Zine as Zn	APHA . 3111 B, Direct Air, Acetylene Flame Method	0.54	mg/l	15
۶ ₅ .	Copper as Cu	APHA, 3111 B. Direct Air, Acetylene Flame Method	0.11	mg/l	1.5
26.	Manganese as Mn	APHA, 3111 B. Direct Air. Acetylene Flame Method	*BDL(**DL 0.06 mg/l)	mg/l	0.3
.27.	Cadmium as Cd	APHA, 3111 B. Direct Air, Acetylene Flame Method	*BDL(**DL 0.06 mg/l)	mg/l	No Relaxation
28.	Lead as Pb	APHA, 3111 B, Direct Air, Acetylene Flame Method	*BDL(**DL 0.13mg/l)	mg/l	No Relaxation
29.	[#] Selenium as Se	API-IA, 3114 B, Manual Hydride Generation	*BDL(**DL 0.01 mg/l)	mg/l	No Relaxation
30.	Arsenic as As	APHA, 3114 B, Manual Hydride Generation	*BDL(**DL 0.01 mg/l)	mg/l	0.05
31.	"Mercury as Hg	APHA, 3112 B, Cold Vapor AAS Method	*BDL (**DL 0.001 mg/l)	mg/l	No Relaxation
32.	Total Coliform	IS 1622	<2	MPN/100ml	Shall not be detectable in any 100 ml sample
33.	E. Coli	IS 1622	Absent	MPN/100ml	Shall not be detectable in any 100 ml sample

Note: - *BDL-Below Detection Limit, **DL- Detection Limit #These pursuants are not covered in our NABL score

#These parameter are not covered in our NABL scope.

ayak Mamata

(Crecked By) @

(Approved By) Orised St

NOTE: a)The results listed refer only to the tested samples & applicable parameters

b) Total liabilities of our lab will be restricted to the invoice amount only

c) The sample will be destroyed after retention time unless otherwise specified
 d) This report is not to be reproduced wholly or in part and cannot be used as evidence in the court of law

www.vardan.co.in

Laboratory: Plot No. 82A, Sector - 5, IMT Manesar, Gurugram - 122052, Haryana Branch Off: Plot No. 24 & 25, Narayan Vihar, B-Block, Jaipur - 302035, Rajasthan NABL Accredited | MoEF&CC Recognized | ISO 9001|ISO 14001|ISO 45001

Test Report

Sample Number: Name & Address of the Party:

Sample Description: Sample Location: Sample Collected by: Parameter Required: Sampling and Analysis Protocol: VEL/APL/W/06 M/s Adani Power Ltd. Jitpur Open Cast Coal (2.5 MTPA) Tehsil- Sunder pahari, District-Godda, Jharkhand GROUND WATER Village- DAHUBERA Vardan EnviroLab Representative As per Work Order IS-10500-2012,APHA Report No.: Format No.: Party Reference No.: Reporting Date:

Period of Analysis: Sampling Date: Sampling Quantity: Sampling Type: Preservation: VEL/W/1910/006 7.8 F-01 NIL 31/10/2019 25/10/2019 to 30/10/2019 23/10/2019 2.0 Ltr Grab Refrigerated

S. No.	Parameter	Test-Method	Result	Unit	Limits of 1S:10500 - 2012 Permissible limit in the Absence of Alternate Source
1.	pH (at 25 °C)	APHA .4500-H* B Electrometric Method	7.86		No Relaxation
7	Colour	APHA .2120 B, Visual Comparison Method	*BDL (**DL 5Hazen)	Hazen	15
3.	Turbidity	APHA, 2130 B, Nephlelometric Method	< 0.5	NTU	5
4.	Odour	APHA, 2150 B. Threshold Odour Method	Agreeable		Agreeable
5.	Taste	APHA, 2160 B, Threshold Test Method	Agreeable		Agreeable
6.	Fotal Hardness as CaCO ₃	APHA, 2340 C. EDTA Titrimetric Method	236.00	mg/l	600
7	Calcium as Ca	APHA. 3500 Ca B, EDTA Titrimetric Method	75.86	nıg/l	200
8.	Alkalinity as CaCO3	APHA, 2320 B, Titrimetric Method	224.73	mg/l	600
9.	Chloride as Cl	APHA, 4500-Cl ⁻ B, Argentometric Method	46.77	mg/l	1000
10.	Residual Free Chlorine	APHA, 3500 Cl B Iodometric Method	BDL(DL 0.02 mg/l)	ıng/l	1
11.	"Cyanide as CN	АРНА, 4500 CN- D	*BDL(**DL 0.02 mg/l)	mg/l	No Relaxation
12.	Magnesium as Mg	APHA, 3500 Mg B, Calculation Method	11.35	ng/l	100
13.	Total Dissolved Solids	APIIA , 2540 C, Gravimetric Method	445.00	ıng/l	2000
14.	Sulphate as SO4	APHA, 4500 E, Turbidimetric Method	14.60	mg/l	400
15.	Fluoride as F	APHA, 4500-F- D, SPADNS Method	0.46	mg/l	1.5
16.	Nitrate as NO3	IS 3025 (P-34) ,Chromotropic Method	4.39	mg/l	No Relaxation
17.	Iron as Fe	APHA. 3500-Fe B 1,10 Phenanthroline Method	0.17	mg/l	No relaxation
18.	#Aluminium as Al	APHA, 3111 D, Direct Nitrous Oxide- Acetylene Flame Method	*BDL(**DL 0.03 mg/l)	ıng/l	0.2
19.	Boron	APHA, 4500B C, Carmine Method	0.33	mg/l	1
20.	Total Chromium as Cr	APHA, 3111 B, Direct Air, Acetylene Flame Method	*BDL(**DL 0.03 mg/l)	mg/l	No Relaxation



Ked By)

NOTE: a)The results listed refer only to the tested samples & applicable parameters b) Total liabilities of our lab will be restricted to the invoice amount only c) The sample will be destroyed after retention time unless otherwise specified d) This report is not to be reproduced wholly or in part and cannot be used as evidence in the court of law (Approved By)

Tel: 0124-4343750, 4343752, 4343753 | E-mail: lab@vardanenvironet.com, bd@vardanenvironet.com

www.vardan.co.in



Test Report

Sample	No.: VEL/APL/W/06		Report No: VEL/W/1910/006		
S. No	Parameter	Test-Method	Result	Unit	Limits of IS:10500-2012 Permissible limit in the Absence of Alternate Source
21.	Phenolic Compounds	APHA, 5530 C Chloroform Extraction Method	*BDL(**DL 0.001 mg/l)	mg/l	0.002
22.	Electrical Conductivity	APHA, 2510 B, Conductivity Meter Method	742	μS/cm	
23.	Anionic Detergents as MBAS	APHA, 5540 C MBAS Method	*BDL(**DL 0.02 mg/l)	mg/l	1.0
.24.	Zine as Zn	APHA . 3111 B. Direct Air, Acetylene Flame Method	0.31	mg/l	15
.25.	Copper as Cu	APHA, 3111 B. Direct Air, Acetylene Flame Method	* BDL(**DL 0.03 mg/l)	mg/l	1.5
.26.	Manganese as Mn	APHA.3111 B, Direct Air, Acetylene Flame Method	*BDL(**DL 0.06 mmg/l)	nıg/l	0.3
27.	Cadmium as Cd	APHA, 3111 B. Direct Air, Acetylene Flame Method	*BDL(**DL 0.06 mg/l)	mg/l	No Relaxation
28.	Lead as Pb	APHA . 3111 B. Direct Air, Acetylene Flame Method	*BDL(**DL 0.13mg/l)	mg/J	No Relaxation
29.	"Selenium as Se	APHA, 3114 B, Manual Hydride Generation	*BDL(**DL 0.01 mg/l)	mg/l	No Relaxation
30.	³ Arsenic as As	APHA, 3114 B, Manual Hydride Generation	*BDL(**DL 0.01 mg/l)	mg/l	0.05
31.	"Mercury as Hg	APHA, 3112 B, Cold Vapor AAS Method	*BDL (**DL 0.001 mg/l)	mg/l	No Relaxation
32.	Total Coliform	IS 1622	<2	MPN/100ml	Shall not be detectable in any 100 ml sample
33.	E. Coli	IS 1622	Absent	MPN/100ml	Shall not be detectable in any 100 ml sample

Note: - *BDL-Below Detection Limit, **DL- Detection Limit #These parameter are not covered in our NABL scope.



(enecked By) C



NOTE: a)The results listed refer only to the tested samples & applicable parameters

b) Total liabilities of our lab will be restricted to the Invoice amount only

c) The sample will be destroyed after retention time unless otherwise specified d) This report is not to be reproduced wholly or in part and cannot be used as evidence in the court of law www.vardan.co.in

Laboratory: Plot No. 82A, Sector - 5, IMT Manesar, Gurugram - 122052, Haryana Branch Off: Plot No. 24 & 25, Narayan Vihar, B-Block, Jaipur - 302035, Rajasthan NABL Accredited | MoEF&CC Recognized | ISO 9001|ISO 14001|ISO 45001

Test Report

VEL/APL/W/07 Sample Number: M/s Adani Power Ltd. Name & Address of the Party: Jitpur Open Cast Coal (2.5 MTPA) Tehsil- Sunder pahari, District-Godda, Jharkhand Sample Description: SURFACE WATER Down Stream of Kewari Nala Sample Location: Sample Collected by: Vardan EnviroLab Representative Parameter Required: As per Work Order Sampling and Analysis Protocol: IS-10500-2012,APHA

Report No.: Format No.: Party Reference No.: Reporting Date: Period of Analysis: Sampling Date: Sampling Quantity: Sampling Type: Preservation: VEL/W/1910/007 7.8 F-01 NIL 31/10/2019 25/10/2019 to 30/10/2019 23/10/2019 2.0 Ltr Grab Refrigerated

S. No.	Parameter	Test-Method	Result	Unit
E.	pH (at 25 °C)	APHA,4500-H ⁺ B Electrometric Method	7.84	
2.	Colour	APHA ,2120 B, Visual Comparison Method	*BDL (**DL 5Hazen)	Haze
3.	Turbidity	APHA, 2130 B, Nephlelometric Method	8.4	NTU
4.	Odour	APHA, 2150 B, Threshold Odour Method	Agreeable	
5.	Taste	APHA, 2160 B, Threshold Test Mcthod	Agreeable	
6.	Total Hardness as CaCO ₃	APHA, 2340 C, EDTA Titrimetric Method	163.00	mg/
7.	Caleium as Ca	APHA, 3500 Ca B, EDTA Titrimetric Method	49.51	mg/
8.	Alkalinity as CaCO ₃	APHA, 2320 B, Titrimetric Method	153.26	mg/
9.	Chloride as Cl	APHA, 4500-Cl ⁻ B, Argentometric Method	37.62	ing/
10.	Residual Free Chlorine	APHA, 3500 CI B Iodometric Method	BDL(DL 0.02 mg/l)	<u> </u>
11.	[#] Cyanide as CN	APHA , 4500 CN- D	*BDL(**DL 0.02 mg/l)	mg/
12.	Magnesium as Mg	APHA, 3500 Mg B, Calculation Method	9.59	mg/
13.	Total Dissolved Solids	APHA, 2540 C, Gravimetric Method	257.00	nıg/
14.	Sulphate as SO4	APHA, 4500 E, Turbidimetric Method	7.83	mg/
15.	Fluoride as F	APHA, 4500-F- D, SPADNS Method	1.42	mg/
16.	Nitrate as NO ₃	IS 3025 (P-34) ,Chromotropic Method	8.22	mg
17.	Iron as Fe	APHA, 3500-Fe B 1,10 Phenanthroline Method	0.39	mg
18.	#Aluaninium as Al	APHA . 3111 D, Direct Nitrous Oxide- Acetylene Flame Method	*BDL(**DL 0.03 mg/l)	mg/
19.	Boron	APHA, 4500B C, Carmine Method	*BDL(**DL 0.1 mg/l)	mg
20.	Total Chromium as Cr	APHA, 3111 B, Direct Air, Acetylene Flame Method	*BDL(**DL 0.03 mg/l)	ing/



ecked By

(Approved By Sed Si

NOTE: a)The results listed refer only to the tested samples & applicable parameters

b) Total liabilities of our lab will be restricted to the involce amount only

c) The sample will be destroyed after retention time unless otherwise specified d) This report is not to be reproduced wholly or in part and cannot be used as evidence in the court of law www.vardan.co.in



Test Report

ample N	mple No.: VEL/APL/W/07		Report No: VEL/W/1910/00		
S. No	Parameter	Test-Method	Result	Unit	
21.	Phenolic Compounds	APHA, 5530 C Chloroform Extraction Method	*BDL(**DL 0.001 mg/l)	mg/l	
22	Electrical Conductivity	APHA, 2510 B, Conductivity Meter Method	428	μS/cm	
23.	Anionic Detergents as MBAS	APHA, 5540 C MBAS Method	*BDL(**DL 0.02 mg/l)	mg/l	
24.	Zine as Zn	APHA, 3111 B, Direct Air, Acetylene Flame Method	0.57	ıng/l	
25.	Copper as Cu	APHA, 3111 B, Direct Air, Acetylene Flame Method	* BDL(**DL 0.03 mg/l)	mg/l	
26.	Manganese as Mn	APHA.3111 B. Direct Air, Acetylene Flame Method	*BDL(**DL 0.06 mmg/l)	mg/l	
27,	Cadmium as Cd	APHA, 3111 B, Direct Air, Acetylene Flame Method	*BDL(**DL 0.06 mg/l)	mg/l	
28.	Lead as Pb	APHA, 3111 B, Direct Air, Acetylene Flame Method	*BDL(**DL 0.13ing/l)	mg/l	
29	"Selenium as Se	APHA, 3114 B, Manual Hydride Generation	*BDL(**DL 0.01 mg/l)	mg/l	
30.	^k Arsenie as As	APHA, 3114 B, Manual Hydride Generation	*BDL(**DL 0.01 mg/l)	mg/l	
31.	COD	APHA 5220 B Open Reflux Method	27.50	mg/l	
32.	BOD (3 Days at 27°C)	APHA, 5210 C/ IS 3025 (Part 44)	<5.00	mg/l	
33.	Dissolved Oxygen	APHA 4500 O B lodometric Method	6.4	mg/l	

Note: - *BDL-Below Detection Limit, **DL- Detection Limit #These parameter are not covered in our NABL scope.

Mar

AWARAWAT (Ghocked By)

(Approved-By) ed S

NOTE: a)The results listed refer only to the tested samples & applicable parameters

b) Total liabilities of our lab will be restricted to the invoice amount only

c) The sample will be destroyed after retention time unless otherwise specified
 d) This report is not to be reproduced wholly or in part and cannot be used as evidence in the court of law

www.vardan.co.in

Laboratory: Plot No. 82A, Sector - 5, IMT Manesar, Gurugram - 122052, Haryana Branch Off: Plot No. 24 & 25, Narayan Vihar, B-Block, Jaipur - 302035, Rajasthan NABL Accredited | MoEF&CC Recognized | ISO 9001|ISO 14001|ISO 45001

Test Report

Sample Number: Name & Address of the Party:

Sample Description: Sample Location: Sample Collected by: Parameter Required: Sampling and Analysis Protocol: VEL/APL/W/08 M/s Adani Power Ltd. Jitpur Open Cast Coal (2.5 MTPA) Tehsil- Sunder pahari, District-Godda, Jharkhand SURFACE WATER Up- Stream of Kewari Nala Vardan EnviroLab Representative As per Work Order IS-10500-2012,APHA Report No.: Format No.: Party Reference No.: Reporting Date:

Period of Analysis: Sampling Date: Sampling Quantity: Sampling Type: Preservation: VEL/W/1910/008 7.8 F-01 NIL 31/10/2019 25/10/2019 to 30/10/2019 23/10/2019 2.0 Ltr Grab Refrigerated

S. No.	Parameter	Test-Method	Result	Unit
1.	pH (at 25 °C)	APHA .4500-H ⁺ B Electrometric Method	7.68	
2.	Colour	APHA ,2120 B, Visual Comparison Method	*BDL(DL 5 Hazen)	l-lazer
3.	Turbidity	APHA, 2130 B, Nephlelometric Method	5.6	NTU
4.	Odour	APHA, 2150 B . Threshold Odour Method	Agreeable	
5.	Taste	APHA, 2160 B, Threshold Test Method	Agreeable	
6.	Total Hardness as CaCO ₃	APHA , 2340 C, EDTA Titrimetric Method	132.00	mg/l
7.	Calcium as Ca	APHA. 3500 Ca B, EDTA Titrimetric Method	43.76	mg/l
8.	Alkalinity as CaCO3	APHA, 2320 B, Titrimetric Method	126.32	mg/l
9.	Chloride as Cl	APHA, 4500-Cl ⁻ B, Argentometric Method	30.54	mg/l
10.	Residual Free Chlorine	API-IA. 3500 CI B Iodometric Method	*BDL(DL 0.02 mg/l)	
Н.	"Cyanide as CN	APHA , 4500 CN- D	*BDL(**DL 0.02 mg/l)	nıg/l
12.	Magnesium as Mg	APHA, 3500 Mg B, Calculation Method	5.54	mg/l
13.	Total Dissolved Solids	APHA, 2540 C, Gravimetric Method	223.00	mg/l
14.	Sulphate as SO ₄	APHA, 4500 E, Turbidimetric Method	10.22	mg/
15.	Fluoride as F	APHA, 4500-F- D, SPADNS Method	0.12	mg/
16.	Nitrate as NO ₃	IS 3025 (P-34) ,Chromotropic Method	0.96	mg/
17.	tron as Fe	APHA, 3500-Fe B 1,10 Phenanthroline Method	0.43	mg/
18.	#Aluminium as Al	APHA, 3111 D, Direct Nitrous Oxide- Acetylene Flame Method	*BDL(**DL 0.03 mg/l)	mg/
19.	Boron	APHA, 4500B C, Carmine Method	*BDL(**DL 0.1 mg/l)	mg/
20.	Total Chromium as Cr	APHA, 3111 B. Direct Air, Acetylene Flame Method	*BDL(**DL 0.03 mg/l)	mg/

Clessed By S

drecked B



NOTE: a)The results listed refer only to the tested samples & applicable parameters b) Total liabilities of our lab will be restricted to the involce amount only c) The sample will be destroyed after retention time unless otherwise specified d) This report is not to be reproduced wholly or in part and cannot be used as evidence in the court of law



Test Report

ample N	lo.: VEL/APL/W/08	Report No: VEL/W/1910/008			
S. No Parameter		Test-Method	Result	Unit	
21.	Phenolic Compounds	APHA, 5530 C Chloroform Extraction Method	*BDL(**DL 0.001 mg/l)	ing/l	
22	Electrical Conductivity	APHA, 2510 B, Conductivity Meter Method	371	μS/em	
23.	Anionic Detergents as MBAS	APHA, 5540 C MBAS Method	*BDL(**DL 0.02 mg/l)	mg/l	
.14.	Zine as Zn	APHA, 3111 B, Direct Air. Acetylene Flame Method	0.56	mg/l	
25.	Copper as Cu	APHA . 3111 B. Direct Air, Acetylene Flame Method	* BDL(**DL 0.03 mg/l)	mg/l	
26.	Manganese as Mn	APHA, 3111 B, Direct Air, Acetylene Flame Method	*BDL(**DL 0.06 mmg/l)	mg/l	
27.	Cadmium as Cd	APHA, 3111 B. Direct Air, Acetylene Flame Method	*BDL(**DL 0.06 mg/l)	mg/l	
.28.	Lead as Pb	APHA, 3111 B, Direct Air, Acetylene Flame Method	*BDL(**DL 0.13mg/l)	mg/l	
20	Selenium as Se	APHA, 3114 B, Manual Hydride Generation	*BDL(**DL 0.01 mg/l)	mg/l	
30.	⁴ Arsenic as As	APHA, 3114 B, Manual Hydride Generation	*BDL(**DL 0.01 mg/l)	mg/l	
31.	COD	APHA 5220 B Open Reflux Method	14.50	mg/l	
30	BOD (3 Days at 27°C)	API:IA, 5210 C/ IS 3025 (Part 44)	<5.00	mg/l	
33.	Dissolved Oxygen	APHA 4500 O B lodometric Method	6.8	mg/l	

Note: - *BDL-Below Detection Limit, **DL- Detection Limit #These parameter are not covered in our NABL scope.

Mamata Nayak

Beked By



NOTE: a)The results listed refer only to the tested samples & applicable parameters

b) Total liabilities of our lab will be restricted to the Invoice amount only

c) The sample will be destroyed after retention time unless otherwise specified
 d) This report is not to be reproduced wholly or in part and cannot be used as evidence in the court of law

www.vardan.co.in



:

.

:

:

:

:

Test Report

Sample No.	
Report No.	
Reporting Date	
Testing Protocol/Method	
Name of Monitoring Location	


Project Name

M/s Adani Power Ltd. Jitpur Open Cast Coal Mine (2.5 MTPA) Tehsil-Sunderpahari, District-Godda Jharkhand. VEL/APL/M/01 VEL/A/ 2001-2003/01-23 03/04/2020 As per CPCB/SPCB/MoEF & CC/IS-5182 BATHI TOLA (Core Zone)

Sampling dates	PM 2.5	PM10	SO2	NO ₂	CO
Samping dates	(µg/m³)	(µg/m³)	(µg/m³)	(µg/m³)	(mg/m ³)
02-01-2020	27.5	61.4	5.8	7.5	0.62
03-01-2020	34.3	59.2	6.2	9.9	0,66
08-01-2020	30.7	57.6	<5.0	10.1	0.65
09-01-2020	31.6	61.7	5.9	9.1	0.73
15-01-2020	31.8	60.4	<5.0	7.6	0.68
16-01-2020	26.2	50.3	<5.0	8.2	0.79
17-01-2020	34.6	67.9	6.7	10.1	0.75
18-01-2020	27.1	48.4	6.4	9.3	0.73
05-02-2020	32.9	61.8	<5.0	7.4	0.64
06-02-2020	34.1	57.4	6.8	6.9	0.61
12-02-2020	34.5	55.7	5.3	6.7	0.66
13-02-2020	35.9	58.3	6.1	8.5	0.59
18-02-2020	35.7	60.7	5.5	9.9	0.62
20-02-2020	31.4	59.3	5.2	10.1	0.64
21-02-2020	39.5	55.4	<5.0	9.9	0.67
03-03-2020	35.2	57.6	6.8	8.9	0.60
04-03-2020	41.9	67.3	<5.0	8.4	0.55
11-03-2020	28.6	46.9	5.4	6.4	0.57
12-03-2020	33.7	53.7	6.7	7.6	0.53
18-03-2020	40.5	66.8	6.3	10.3	0.57
19-03-2020	26.5	42.3	5.7	9.7	0.52
20-03-2020	36.2	53.4	5.2	10.2	0.51
21-03-2020	30.4	44.8	<5.0	9.8	0.58
Max.	41.9	67.9	6.8	10.3	0.79
Min.	26.2	42.3	5.2	6.4	0.51
Avg.	33.16	56.74	6.0	8.77	0.63



ARJUN-RAWAT Checked By



OTEr a)The results listed rater only to the tasted samples & applicable parameters

b) Total Rabilities of our lab will be restricted to the involce amount only

c) The sample will be destroyed after retention time unless otherwise specified d) This record is not to be considered when the provider of the same second seco

d) This report is not to be reproduced wholly or in part and cannot be used as avidence in the court of law

www.vardan.co.in



Test Report

Project Name	:	Jitpur Open Cast Coal Mine (2.5 MTPA) Tehsil-Sunderpahari, District-Godda Jharkhand.							
Sample No.	: VEL/APL/M/02								
Report No.	:	VEL/A/ 2001-2003/24-46 03/04/2020 As per CPCB/SPCB/MoEF & CC/IS-5182							
Reporting Date Testing Protocol/Method	:								
Name of Monitoring Location	n :	VILLAGE - JITPUR							
	PM 2.5	PM10	SO2	NO ₂	CO				
Sampling dates	(µg/m³)	(μg/m³)	(μg/m³)	(µg/m³)	(mg/m ³)				
02-01-2020	36.2	54.9	7.6	10.6	0.52				
03-01-2020	34.6	60.2	6.9	9.8	0.61				
08-01-2020	37.5	61.4	5.9	8.4	0.53				
09.01-2020	32.1	57.3	7.8	7.3	0.55				
15-01-2020	33.5	62.8	<5.0	8.7	0.63				
16-01-2020	34.1	63.5	6.8	9.6	0.65				
17-01-2020	38.4	62.5	<5.0	10.2	0.61				
18-01-2020	28.6	61.7	9.1	9.1	0.54				
05-02-2020	37.8	60.2	6.8	8.3	0.52				
	45.6	56.4	7,4	10.5	0.55				
06-02-2020	43.8	62.6	6.3	8.5	0.65				
12-02-2020	36.1	54.7	8,4	7.7	0.51				
13-02-2020	31.7	62.8	7.3	9.3	0.49				
18-02-2020	42.8	53.1	<5.0	8.5	0.53				
20-02-2020	39.5	55.8	<5.0	7.8	0.62				
21-02-2020	37.9	57.6	7.1	8.1	0.53				
03-03-2020	34.2	6).8	6.3	6.2	0.64				
04-03-2020		53.7	<5.0	8.6	0.49				
11-03-2020	38.3	64.6	<5.0	7.6	0.51				
12-03-2020	37.1	61.5	6.3	8.1	0.53				
18-03-2020	39.6	52.8	5.7	6.3	0.55				
19-03-2020	47.3		<5.0	9.5	0.68				
20-03-2020	38.4	61.9	6.2	7.9	0.54				
21-03-2020	39.2	64.6	9.1	10.6	0.68				
Max.	47.3		5.7	6.2	0.49				
Min.	28.6	52.8		8.54	0.57				
Avg.	37.61	59,28	7.04		ENV				

MEENU KAUSHIK NALYST





www.vardan.co.in

NOTE: a)The results listed refer only to the tested samples & applicable parameters

b) Total liabilities of our lab will be restricted to the invoice amount only () The sample will be destroyed after retention time unless otherwise specified d) This report is not to be reproduced wholly or in part and cannot be used as evidence in the court of law



Test Report

;	M/s Adani Power Ltd.
	Jitpur Open Cast Coal Mine (2.5 MTPA)
	Tehsil-Sunderpahari, District-Godda Jharkhand.
:	VEL/APL/M/03
:	VEL/A/ 2001-2003/47-69
:	03/04/2020
:	As per CPCB/SPCB/MoEF&CC/IS-5182
:	VILLAGE – PAHARPUR
	:

Complian datas	PM 2.5	PM10	\$O ₂	NO ₂	CO
Sampling dates	(µg/m³)	(µg/m ³)	(µg/m³)	(µg/m³)	(mg/m ³)
04-01-2020	26.2	37.5	6.7	11.5	0.54
06-01-2020	59.4	46.3	6.2	9.6	0.56
10-01-2020	35.8	51.8	5.6	12.4	0.67
11-01-2020	41.6	50.4	6.1	10.3	0.56
20-01-2019	38.5	50.3	6.8	9.9	0.58
21-01-2020	27.3	44.2	<5.0	9.3	0.56
25-01-2020	29.5	45.7	6.7	11.6	0.63
30-01-2020	31.7	42.6	<5.0	10.3	0.69
07-02-2020	37.8	45.8	5.6	10.9	0.65
08-02-2020	37.6	51.6	6.1	8.2	0.58
14-02-2019	35.1	56.7	<5.0	8.7	0.56
15-02-2020	29.4	33.2	5.9	9.6	<0.5
22-02-2020	36.8	41.8	<5.0	13.3	0.53
24-02-2020	32.5	45.7	6.7	9.2	0.61
26-02-2020	22.7	43.6	6.8	10.3	0.63
28-02-2020	21.3	36.7	6.4	10.1	0.66
05-03-2020	25.6	35.2	7.9	9.9	<0.5
06-03-2020	21.8	42.5	5.1	12.3	<0.5
09-03-2019	32.4	40.8	<5.0	7.8	0.58
10-03-2020	26.7	46.2	5.5	8.9	0.63
13-03-2020	23.2	48.5	6.3	9.3	0.58
14-03-2020	31.9	61.2	6.5	12.4	0.66
17-03-2020	28.7	60.4	5.4	9.7	0.68
Max.	59.4	61.2	7.9	13.3	0.69
Min.	21.3	33.2	5.1	7.8	0.53
Avg.	32.57	46.12	6.27	10.26	0.61



₦₽₩₽



NOTE: a)The results listed refer only to the tested samples & applicable parameters

b) Total Babilities of our saw will be restricted to the invoice amount only c) The sample will be destroyed after retention time unless otherwise specified of the sample will be destroyed after retention time unless otherwise specified

d) This report is not to be reproduced wholly or in part and cannot be used as evidence in the court of law

www.vardan.co.in

Tel: 0124-4343750, 4343752, 4343753 [E-mail: lab@vardanenvironet.com, bd@vardanerwironet.com

Π



:

;

.

:

1

:

<u>Test Report</u>

Project Name	
Sample No.	
Report No.	
Reporting Date	

Testing Protocol/Method

Name of Monitoring Location

M/s Adanl Power Ltd. Jitpur Open Cast Coal Mine (2.5 MTPA) Tehsil-Sunderpaharl, District-Godda Jharkhand. VEL/APL/M/04 VEL/A/ 2001-2003/70-92 03/04/2020 As per CPCB/SPCB/MoEF & CC/IS-5182 VILLAGE – PAKERI

Sampling dates	PM 2.5	PM10	\$O2	NO2	co
Sampting dates	(µg/m³)	(µg/m³)	(µg/m³)	(µg/m³)	(mg/m ³
04-01-2020	34.7	52.9	7.8	6.3	0.58
06-01-2020	29.3	54.5	6.3	7.5	0.53
10-01-2020	32.8	56.8	7.8	8.5	0.61
11-01-2020	35.6	59.4	7.2	9.9	0.62
20-01-2019	27.3	51.7	7.3	8.6	0.58
21-01-2020	26.8	53.6	<5.0	9.7	0.55
25-01-2020	37.3	62.1	6.3	10.5	0.54
30-01-2020	34.2	59.4	6.8	9.6	0.58
07-02-2020	32.8	53.9	8.5	10.3	0.63
08-02-2020	33.7	61.3	<5.0	12.8	0.67
14-02-2019	31.8	55.2	7.9	8.6	0.66
15-02-2020	29.7	59.7	6.5	9.5	0.67
22-02-2020	35.7	61.4	5.8	8.9	0.63
24-02-2020	32.5	55.3	5.5	9.8	0.59
26-02-2020	34.9	58.8	6.6	9.7	0.61
28.02.2020	31.2	55.4	<5.0	10.3	0.57
05-03-2020	35.6	48.3	<5.0	8.4	0.55
06-03-2020	39.4	57.5	8.5	10.8	0.62
09-03-2019	41.2	58.7	7.9	8.6	0.64
10-03-2020	42.5	61.4	<5.0	9.8	0.53
13-03-2020	38.3	60.8	6.9	8.3	0.64
14-03-2020	39.5	56.6	<5.0	8.9	0.59
17-03-2020	42.8	58.4	6.9	7.7	0.57
Max.	42.8	62.1	8.5	12.8	· 0.67
Mln.	26.8	48.3	5.5	6.3	0.53
Avg.	34.77	56.94	7.08	9.28	0.60



NOTE: a)The results listed refer only to the tested semples & applicable parameters b) Total liabilities of our lab will be restricted to the Invoke amount only

ARJUN BAWAT



www.vardan.co.in

c) The sample will be destroyed after retention time unless otherwise specified d) This report is not to be reproduced wholly or in part and cannot be used as evidence in the court of law



Test Report

Sample No.:	VEL/APL/AN/01-06	Report No.:	VEL/N/2001/001-006
Project Name:	M/s Adani Power Ltd.	Reporting Date:	31/01/2020
	Jitpur Open Cast Coal Mine (2.5 MTPA)		
	Tehsil-Sunder pahari, District-Godda		
	Jharkhand.		
Testing Protocol/ Method:	As per CPCB/SPCB/MoEF & CC/IS-9989		

NOISE LEVEL MONITORING RESULTS

Concentration Recorden	Varian Constant Lores	Noise L	evel in dB(A)
Location	Date of Monitoring	Day Time (6:00 am to 10:00 pm) Minimum-Maximum	Night Time (10:00 pm to 06:00 am) Minimum-Maximum
CORE ZONE AREA (BATHI TOLA)	06/01/2020	45.7 - 59.1	30.5 - 41.2
Village-DAHUBERA	13/01/2020	47.2 - 57.5	34.9 - 46.7
Village-GAMARO	18/01/2020	50.4 - 61.2	34.8 - 45.2
Village-JITPUR	21/01/2020	46.7 - 58.6	36.7 - 48.5
Village-PAHARPUR	25/01/2020	46.9 - 57.1	38.7 - 49.1
Village-JIYAJORI	31/01/2020	43.8 - 52.6	37.7 - 47.2







NOTE: a)The results listed refer only to the tested samples & applicable parameters

b) Total liabilities of our lab will be restricted to the invoice amount only

c) The sample will be destroyed after retention time unless otherwise specified d) This report is not to be reproduced wholly or in part and cannot be used as evidence in the court of iaw

www.vardan.co.in

Tel: 0124-4343750, 4343752, 4343753 | E-mail: lab@vardanenvironet.com, bd@vardanenvironet.com

R Vardan EnviroLab

Laboratory: Plot No. 82A, Sector - 5, IMT Manesar, Gurugram - 122052, Haryana Branch Off: Plot No. 24 & 25, Narayan Vihar, B-Block, Jaipur - 302035, Rajasthan NABL Accredited | MoEF&CC Recognized | ISO 9001 | ISO 14001 | ISO 45001

Test Report

Name & Sample Sample Parame	Number: 2 Address of the Party: Description: Location: Collected by: ter Required: ng and Analysis Protocol:	VEL/APL/W/01 M/s Adani Power Ltd. Jitpur Open Cast Coal (2.5 MTPA) Tehsil- Sunder pahari, District-Godda, Jharkhand GROUND WATER Village-BATHI TOLA Vardan EnviroLab Representative As per Work Order IS-10500-2012,APHA	Format No.: Party Reference No.: Reporting Date: Period of Analysis: Receipt Date: Sampling Date: Sampling Quantity:	VEL/W/200 7.8 F-01 NIL 29/01/2020 23/01/2020 23/01/2020 21/01/2020 2.0 Ltr Grab Refrigerate	to 28/01/2020
S. No.	Parameter	Test-Method	Result		Limits of IS:10500 - 2012 Permissible limit in the Absence of Alternate Source
1.	pH (at 25 ℃)	APHA ,4500-H' B Electrometric Method	7.76		No Relaxation
2.	Colour	APHA ,2120 B, Visual Comparison Method	*BDL (**DL 5Hazen)	Hazen	15
3.	Turbidity	APHA, 2130 B, Nephlelometric Method	< 5.0	NTU	5
4.	Odour	APHA, 2350 B, Threshold Odour Method	Agreeable		Agreeable
5.	Taste	APHA, 2160 B. Threshold Test Method	Agreeable		Agreeable
6.	Tota) Hardness as CaCO3	APHA, 2340 C, EDTA Titrimetric Method	225.00	mg/l	600
7.	Calcium as Ca	APHA, 3500 Ca B. EDTA Turimetric Method	73.85	mg/l	200
8.	Alkalinity as CaCO3	APHA, 2320 B, Titrimetric Method	201.62	mg/l	600
9.	Chloride as Cl	APHA, 4500-Cl' B, Argentometric Method	50.64	mg/l	1000
10.	Residual Free Chlorine	APHA, 3500 CI B lodometric Method	BDL(DL 0.02 mg/1)		1
11.	Cyanide as CN	APHA, 4500 CN- D	*BDL(**DL 0.02 mg/l)	mg/l	No Relaxation
12.	Magnesium as Mg	APHA, 3500 Mg B, Calculation Method	9.90	mg/l	100
13.	Total Dissolved Solids	APHA, 2540 C, Gravimetric Method	361.00	mg/l	2000
14.	Sulphate as SO4	APHA, 4500 E. Turbidimetric Method	10.31	mg/l	400
15.	Fluoríde as F	APHA, 4500-F- D, SPADNS Method	0.42	mg/l	1.5
16.	Nitrate as NO ₃	IS 3025 (P-34) ,Chromotropic Method	12.62	mg/l	No Relaxation
17.	Iron as Fe	APHA, 3500-Fe B 1,10 Phenanthroline Metho	d 0.30	mg/l	No relaxation
18.	Aluminium as Al	APHA , 3111 D, Direct Nitrous Oxide- Acetyle Flame Method	ne *BDL(**DL 0.03 mg/l)	mg/l	0.2
19.	Boron	APHA, 4500B C, Carmine Method	0.23	mg/l	3
20.	Total Chromium as Cr	APHA, 3111 B, Direct Air, Acetylene Flame Method	*BDL(**DL 0.03 mg/l)		No Relaxation

MEENU KAUSHIK

JVAT n.



www.vardan.co.in

NOTE: a)The results listed refer only to the tested samples & applicable paramet

b) Total liabilities of our lab will be restricted to the involce amount only

c) The sample will be destroyed after retention time unless otherwise specifi d) This report is not to be reproduced wholly or in part and cannot be used as evidence in the court of law



Test Report

Sample	No.: VEL/APL/W/01		······································	Report No:	VEL/W/2001/23//001
S. No	Parameter	Test-Method	Result	Unit	Limits of IS:10500-2012 Permissible limit in the Absence of Alternate Source
21.	Phenolic Compounds	APHA, 5530 C Chloroform Extraction Method	*BDL(**DL 0.001 mg/l)	mg/l	0.002
22.	Electrical Conductivity	APHA, 2510 B, Conductivity Meter Method	602.00	μS/cm	
23.	Anionic Detergents as MBAS	APHA, 5540 C MBAS Method	*BDL(**DL 0.02 mg/l)	mg/l	1.0
24.	Zinc as Zn	APHA, 3111 B, Direct Air, Acetylene Flame Method	0.39	mg/l	15
25.	Copper as Cu	APHA, 3111 B, Direct Air, Acetylene Flame Method	0.12	mg/l	1.5
26.	Manganese as Mn	APHA, 3111 B, Direct Air, Acetylene Flame Method	*BDL(**DL 0.06 mg/l)	mg/l	0.3
27.	Cadmium as Cd	APHA, 3111 B, Direct Air, Acctylene Flame Method	*BDL(**DL 0.06 mg/l)	mg/l	No Relaxation
28.	Lead as Pb	APHA, 3111 B, Direct Air, Acetylene Flame Method	*BDL(**DL 0.13mg/l)	mg/l	No Relaxation
29.	Selenium as Se	APHA, 3114 B, Manual Hydride Generation	*BDL(**DL 0.01 mg/l)	mg/l	No Relaxation
30.	Arsenic as As	APHA, 3114 B, Manual Hydride Generation	*BDL(**DL 0.01 mg/l)	mg/l	0.05
31.	Mercury as Hg	APHA, 3112 B, Cold Vapor AAS Method	*BDL (**DL 0.001 mg/l)	mg/l	No Relaxation
32.	Total Coliform	IS 1622	<2	MPN/100ml	Shall not be detectable in any 100 ml sample
33.	E. Coli	· IS 1622	Absent	MPN/100ml	Shall not be detectable in any 100 ml sample

Note: - *BDL-Below Detection Limit, **DL- Detection Limit

MEENU KAUSHIK YST

ABJUN RAWAT Becked ByD



NOTE: a)The results listed refer only to the tested samples & applicable parameters

b) Total liabilities of our lab will be restricted to the invoice amount only c) The sample will be destroyed after retention time unless otherwise specified

d) This report is not to be reproduced whally or in part and cannot be used as evidence in the court of law

www.vardan.co.in

Tel: 0124-4343750, 4343752, 4343753 | E-mail: lab@vardanenvironet.com, bd@vardanenvironet.com

R Vardan EnviroLab

Laboratory: Plot No. 82A, Sector - 5, IMT Manesar, Gurugram - 122052, Haryana Branch Off: Plot No. 24 & 25, Narayan Vihar, B-Block, Jaipur - 302035, Rajasthan NABL Accredited | MoEF&CC Recognized | ISO 9001 | ISO 14001 | ISO 45001

Test Report

Name & Sample Sample Parame	Number: Address of the Party: Description: Location: Collected by: ter Required: 1g and Analysis Protocol:	VEL/APL/W/02 M/s Adani Power Ltd. Jitpur Open Cast Coal (2.5 MTPA) Tehsil- Sunder pahari, District-Godda, Jharkhand GROUND WATER Village-JETKA TOLA Vardan EnviroLab Representative As per Work Order IS-10500-2012, APHA	Report No.:VEL/W/2001/23/002Format No.:7.8 F-01Party Reference No.:NILReporting Date:29/01/2020Period of Analysis:23/01/2020 to 28/01/2020Receipt Date:23/01/2020Sampling Date:21/01/2020Sampling Quantity:2.0 LtrSampling Type:GrabPreservation:Refrigerated		to 28/01/2020
S. No.	Parameter	Test-Method	Result	Unit	Limits of IS:10500 - 2012 Permissible limit in the Absence of Alternate Source
1.	pH (at 25 °C)	APHA ,4500-H' B Electrometric Method	7.63		No Relaxation
2.	Colour	APHA ,2120 B, Visual Comparison Method	d *BDL (**DL 5Hazen)	Hazen	15
3.	Turbidity	APHA, 2130 B, Nephlelometric Method	< 0.5	NTU	5
4.	Odour	APHA, 2150 B, Threshold Odour Method	Agreeable	-	Agreeable
5.	Taste	APHA, 2160 B, Threshold Test Method	Agreeable	-	Agreeable
6.	Total Hardness as CaCO ₃	APHA, 2340 C, EDTA Titrimetric Method	201,00	mg/l	600
7.	Calcium as Ca	APHA, 3500 Ca B, EDTA Titrimetric Metho	od 68.15	mg/l	200
8.	Alkalinity as CaCO3	APHA, 2320 B, Titrimetric Method	183.14	mg/l	600
9.	Chloride as Cl	APHA, 4500-Cl' B, Argentometric Method	49.54	mg/l	1000
10.	Residual Free Chlorine	APHA, 3500 Cl B lodometric Method	BDL(DL 0.02 mg/l)	mg/l	1
11,	Cyanide as CN	APHA, 4500 CN- D	*BDL(**DL 0.02 mg/	l) mg/l	No Relaxation
12.	Magnesium as Mg	APHA, 3500 Mg B, Calculation Method	7.52	mg/l	100
13.	Total Dissolved Solids	APHA , 2540 C, Gravimetric Method	331.00	mg/l	2000
14.	Sulphate as SO ₄	APHA, 4500 E, Turbidimetric Method	7.93	mg/l	400
15.	Fluoride as F	APHA, 4500-F- D, SPADNS Method	0.41	mg/l	1.5
16.	Nitrate as NO3	IS 3025 (P-34) ,Chromotropic Method	7.23	mg/l	No Relaxation
17.	Iron as Fe	APHA , 3500-Fe B 1,10 Phenanthroline Met	hod 0.24	mg/l	No relaxation
18.	Aluminium as Al	APHA, 3111 D, Direct Nitrous Oxide- Acety Flame Method	lene *BDL(**DL 0.03 mg/	l) mg/l	0.2
19.	Boron	APHA, 4500B C, Carmine Method	0.29	mg/l	1



Total Chromium as Cr

20.



APHA, 3111 B, Direct Air, Acetylene Flame

Method



mg/l

*BDL(**DL 0.03 mg/l)

NOTE: a)The results listed refer only to the tested samples & applicable parame b) Total liabilities of our lab will be restricted to the invoice amount only

c) The sample will be destroyed after retention time unless otherwise specified

d) This report is not to be reproduced wholly or in part and cannot be used as evidence in the court of isw

www.vardan.co.in

No Relaxation



Test Report

Sample	No.: VEL/APL/W/02			Report No: V	/EL/W/2001/23/002
S. No	Parameter	Test-Method	Result	Unit	Limits of IS:10500-2012 Permissible limit in the Absence of Alternate Source
21.	Phenolic Compounds	APHA, 5530 C Chloroform Extraction Method	*BDL(**DL 0.001 mg/l)	mg/l	0.002
22.	Electrical Conductivity	APHA, 2510 B, Conductivity Meter Method	552.00	µS/cm	
23.	Anionic Detergents as MBAS	APHA, 5540 C MBAS Method	*BDL(**DL 0.02 mg/1)	mg/l	1.0
24.	Zine as Zn	APHA, 3111 B, Direct Air, Acetylene Flame Method	0.24	mg/l	15
25.	Copper as Cu	APHA, 3111 B, Direct Air, Acetylene Flame Method	0.11	mg/)	1.5
26.	Manganese as Mn	APHA, 3111 B, Direct Air, Acetylene Flame Method	*BDL(**DL 0.06 mg/l)	mg/l	0.3
27.	Cadmium as Cd	APHA, 3111 B, Direct Air, Acetylene Flame Method	*BDL(**DL 0.06 mg/l)	mg/ì	No Relaxation
28.	Lead as Pb	APHA, 3111 B, Direct Air, Acetylene Flame Method	*BDL(**DL 0.13mg/l)	mg/l	No Relaxation
29.	Selenium as Sc	APHA, 3114 B, Manual Hydride Generation	*BDL(**DL 0.01 mg/l)	mg/l	No Relaxation
30.	Arsenic as As	APHA, 3114 B, Manual Hydride Generation	*BDL(**DL 0.01 mg/l)	mg/l	0.05
31.	Mercury as Hg	APHA, 3112 B, Cold Vapor AAS Method	*BDL (**DL 0.001 mg/l)	mg/l	No Relaxation
32.	Total Coliform	IS 1622	<2	MPN/100ml	Shall not be detectable in any 100 ml sample
33.	E. Coli	IS 1622	Absent	MPN/100m1	Shall not be detectable in any 100 ml sample

Note: - *BDL-Below Detection Limit, **DL- Detection Limit







NOTE: a)The results listed refer only to the tested samples & applicable parameters

b) Total Nabilities of our lab will be restricted to the invoice amount only

c) The sample will be destroyed after retention time unless otherwise specified d) This report is not to be reproduced wholly or in part and cannot be used as evidence in the court of law

www.vardan.co.in



Test Report

		<u>•</u>
Sample Number:	VEL/APL/W/03	Report No .:
Name & Address of the Party:	M/s Adani Power Ltd.	Format No .:
	Jitpur Open Cast Coal (2.5 MTPA)	Party Reference No.:
	Tehsil- Sunder pahari, District-Godda, Jharkhand	Reporting Date:
	Jnarknand	Period of Analysis:
Sample Description:	GROUND WATER	Receipt Date:
Sample Location:	Village- RAMPUR	Sampling Date:
Sample Collected by:	Vardan EnviroLab Representative	Sampling Quantity:
Parameter Required:	As per Work Order	Sampling Type:
Sampling and Analysis Protocol:	1S-10500-2012,APHA	Preservation:

VEL/W/2001/23/003 7.8 F-01 NIL 29/01/2020 23/01/2020 to 28/01/2020 23/01/2020 21/01/2020 2.0 Ltr Grab Refrigerated

S. No.	Parameter	Test-Method	Result	Unit	Limits of 1S:10500 - 2012 Permissible limit in the Absence of Alternate Source
1.	pH (at 25 °C)	APHA ,4500-H B Electrometric Method	7.56		No Relaxation
2.	Colour	APHA ,2120 B, Visual Comparison Method	*BDL (**DL 5Hazen)	Hazen	15
3.	Turbidity	APHA, 2130 B, Nephlelometric Method	1.4	NTU	5
4.	Odour	APHA, 2150 B, Threshold Odour Method	Agreeable		Agreeable
5.	Taste	APHA, 2160 B, Threshold Test Method	Agreeable		Agreeable
6.	Total Hardness as CaCO3	APHA, 2340 C, EDTA Titrimetric Method	145.00	mg/l	600
7.	Calcium as Ca	APHA, 3500 Ca B, EDTA Titrimetric Method	39.78	mg/l	200
8.	Alkalinity as CaCO3	APHA, 2320 B, Titrimetric Method	116.74	mg/l	600
9.	Chloride as Cl	APHA, 4500-Cl' B, Argentometric Method	28.65	mg/l	1000
10.	Residual Free Chlorine	APHA, 3500 CI B lodometric Method	*BDL(**DL 0.02 mg/l)	mg/l	1
11.	Cyanide as CN	APHA , 4500 CN- D	*BDL(**DL 0.02 mg/l)	mg/l	No Relaxation
12.	Magnesium as Mg	APHA, 3500 Mg B, Calculation Method	11.12	mg/l	100
13.	Total Dissolved Solids	APHA, 2540 C, Gravimetric Method	216.00	mg/l	2000
14.	Sulphate as SO4	APHA, 4500 E, Turbidimetric Method	7.89	mg/l	400
15.	Fluoride as F	APHA, 4500-F- D, SPADNS Method	0.62	mg/l	1.5
16.	Nitrate as NO3	IS 3025 (P-34) ,Chromotropic Method	6.31	mg/l	No Relaxation
17.	Iron as Fe	APHA, 3500-Fe B 1,10 Phenanthroline Method	0.24	mg/l	No relaxation
18.	Aluminium as Al	APHA, 3111 D, Direct Nitrous Oxide- Acetylene Flame Method	*BDL(**DL 0.03 mg/l)	mg/l	0.2
19.	Boron	APHA, 4500B C, Carmine Method	0.35	mg/l	1
20.	Total Chromium as Cr	APHA, 3111 B, Direct Air, Acetylene Flame Method	*BDL(**DL 0.03 mg/l)	mg/l	No Relaxation



ARJUN RAWAT Checked ByC



NOTE: a)The results listed refer only to the tested samples & applicable paramet b) Total liabilities of our lab will be restricted to the invoice amount only c) The sample will be destroyed after retention time unless otherwise spe

d) This report is not to be reproduced wholly or in part and cannot be used as evidence in the court of law

www.vardan.co.in



Test Report

Sample	No.: VEL/APL/W/03		Report No: V	EL/W/2001/23/003	
S. No	Parameter	Test-Method	Result	Unit	Limits of IS:10500-2012 Permissible limit in the Absence of Alternate Source
21.	Phenolic Compounds	APHA, 5530 C Chloroform Extraction Method	*BDL(**DL 0.001 mg/l)	mg/l	0.002
22.	Electrical Conductivity	APHA, 2510 B, Conductivity Meter Method	360.00	μS/cm	
23.	Anionic Detergents as MBAS	APHA, 5540 C MBAS Method	*BDL(**DL 0.02 mg/l)	mg/l	1.0
24.	Zinc as Zn	APHA, 3111 B, Direct Air, Acetylene Flame Method	0.38	mg/l	15
25.	Copper as Cu	APHA, 3111 B, Direct Air, Acetylene Flame Method	* BDL(**DL 0.03 mg/l)	mg/l	1.5
26.	Manganese as Mn	APHA, 3111 B, Direct Air, Acetylene Flame Method	*BDL(**DL 0.06 mg/l)	mg/l	0.3
27.	Cadmium as Cd	APHA, 3111 B, Direct Air, Acetylene Flame Method	*BDL(**DL 0.06 mg/l)	mg/l	No Relaxation
28.	Lead as Pb	APHA, 3111 B, Direct Air, Acetylene Flame Method	*BDL(**DL 0.13mg/l)	mg/l	No Relaxation
29.	Selenium as Se	APHA, 3114 B, Manual Hydride Generation	*BDL(**DL 0.01 mg/l)	mg/l	No Relaxation
30.	Arsenic as As	APHA, 3114 B, Manual Hydride Generation	*BDL(**DL 0.01 mg/l)	mg/l	0.05
31.	Mercury as Hg	APHA, 3112 B, Cold Vapor AAS Method	*BDL (**DL 0.001 mg/l)	mg/l	No Relaxation
32,	Total Coliform	IS 1622	<2	MPN/100ml	Shall not be detectable in any 100 ml sample
33.	E. Coli	IS 1622	Absent	MPN/100ml	Shall not be detectable in any 100 ml sample

Note: - *BDL-Below Detection Limit, **DL- Detection Limit

MEENU KAUSHIK

ARJUN RAWAT Checked ByP



NOTE: a)The results listed refer only to the tested samples & applicable parameter

b) Total liabilities of our lab will be restricted to the invoice amount only c) The sample will be destroyed after retention time unless otherwise specific

d) This report is not to be reproduced wholly or in part and cannot be used as evidence in the court of law

www.vardan.co.in

Tel: 0124-4343750, 4343752, 4343753 | E-mail: lab@vardanenvironet.com, bd@vardanenvironet.com




Test Report

Tool Hopol	
VEL/APL/W/04	Report No .:
M/s Adani Power Ltd.	Format No.:
	Party Reference No.:
	Reporting Date:
Sharkhano	Period of Analysis:
GROUND WATER	Receipt Date:
Village- KEROJORI BARA	Sampling Date:
Vardan EnviroLab Representative	Sampling Quantity:
As per Work Order	Sampling Type:
IS-10500-2012, APHA	Preservation:
	M/s Adani Power Ltd. Jitpur Open Cast Coal (2.5 MTPA) Tehsil- Sunder pahari, District-Godda, Jharkhand GROUND WATER Village- KEROJORI BARA Vardan EnviroLab Representative As per Work Order

VEL/W/2001/23/004 7.8 F-01 NIL 29/01/2020 23/01/2020 to 28/01/2020 23/01/2020 21/01/2020 2.0 Ltr Grab Refrigerated

S. No.	Parameter	Test-Method	Result	Unit	Limits of 1S:10500 - 2012 Permissible limit in the Absence of Alternate Source
1.	pH (at 25 °C)	APHA ,4500-H" B Electrometric Method	7.75		No Relaxation
2.	Colour	APHA ,2120 B, Visual Comparison Method	*BDL (**DL 5Hazen)	Hazen	15
3,	Turbidity	APHA, 2130 B, Nephlelometric Method	< 0.5	NTU	5
4.	Odour	APHA, 2150 B , Threshold Odour Method	Agreeable	122.0	Agreeable
5.	Taste	APHA, 2160 B, Threshold Test Method	Agreeable		Agreeable
6.	Total Hardness as CaCO3	APHA, 2340 C, EDTA Titrimetric Method	230.00	mg/l	600
7.	Calcium as Ca	APHA, 3500 Ca B, EDTA Titrimetric Method	75.89	mg/l	200
8.	Alkalinity as CaCO3	APHA, 2320 B, Titrimetric Method	178.65	mg/l	600
9.	Chloride as Cl	APHA, 4500-Cl B, Argentometric Method	50.21	mg/l	1000
10.	Residual Free Chlorine	APHA, 3500 CI B Iodometric Method	BDL(DL 0.02 mg/l)	mg/l	1
11.	Cyanide as CN	APHA , 4500 CN- D	*BDL(**DL 0.02 mg/l)	mg/l	No Relaxation
12.	Magnesium as Mg	APHA, 3500 Mg B, Calculation Method	9.88	mg/l	100
13.	Total Dissolved Solids	APHA, 2540 C, Gravimetric Method	349.00	mg/l	2000
14.	Sulphate as SO4	APHA, 4500 E, Turbidimetric Method	12.50	mg/l	400
15.	Fluoride as F	APHA . 4500-F- D, SPADNS Method	0.33	mg/l	1.5
16	Nitrate as NO ₃	IS 3025 (P-34) ,Chromotropic Method	11.67	mg/l	No Relaxation
17	Iron as Fe	APHA, 3500-Fe B 1,10 Phenanthroline Method	0.27	mg/l	No relaxation
18.	Aluminium as Al	APHA, 3111 D, Direct Nitrous Oxide- Acetylene Flame Method	*BDL(**DL 0.03 mg/l)	mg/l	0.2
19.	Boron	APHA, 4500B C, Carmine Method	0.19	mg/l	1
20.	Total Chromium as Cr	APHA, 3111 B, Direct Air, Acetylene Flame Method	*BDL(**DL 0.03 mg/l)	mg/l	No Relaxation







NOTE: a)The results listed refer only to the tested samples & applicable parame b) Total liabilities of our lab will be restricted to the invoice amount only

c) The sample will be destroyed after retention time unless otherwin

d) This report is not to be reproduced wholly or in part and cannot be used as evidence in the court of law


www.vardan.co.in



Test Report

Sample	No.: VEL/APL/W/04	Report No: VEL/W/2001/23/0			
S. No	Parameter	Test-Method	Result	Unit	Limits of IS:10500-2012 Permissible limit in the Absence of Alternate Source
21.	Phenolic Compounds	APHA, 5530 C Chloroform Extraction Method	*BDL(**DL 0.001 mg/l)	mg/l	0.002
22.	Electrical Conductivity	APHA, 2510 B, Conductivity Meter Method	582.00	µS/cm	
23.	Anionic Detergents as MBAS	APHA, 5540 C MBAS Method	*BDL(**DL 0.02 mg/l)	mg/l	1.0
24.	Zinc as Zn	APHA, 3111 B, Direct Air, Acetylene Flame Method	0.36	mg/l	15
25.	Copper as Cu	APHA, 3111 B, Direct Air, Acetylene Flame Method	* BDL(**DL 0.03 mg/l)	mg/l	1.5
26.	Manganese as Mn	APHA, 3111 B, Direct Air, Acetylene Flame Method	*BDL(**DL 0.06 mg/l)	mg/l	0.3
27.	Cadmium as Cd	APHA, 3111 B, Direct Air, Acetylene Flame Method	*BDL(**DL 0.06 mg/l)	mg/l	No Relaxation
28.	Lead as Pb	APHA, 3111 B, Direct Air, Acetylene Flame Method	*BDL(**DL 0.13mg/l)	mg/l	No Relaxation
29.	Selenium as Se	APHA, 3114 B, Manual Hydride Generation	*BDL(**DL 0.01 mg/l)	mg/l	No Relaxation
30.	Arsenic as As	APHA, 3114 B, Manual Hydride Generation	*BDL(**DL 0.01 mg/l)	mg/l	0.05
31.	Mercury as Hg	APHA, 3112 B, Cold Vapor AAS Method	*BDL (**DL 0.001 mg/l)	mg/l	No Relaxation
32.	Total Coliform	IS 1622	<2	MPN/100ml	Shall not be detectable in any 100 ml sample
33.	E. Coli	IS 1622	Absent	MPN/100ml	Shall not be detectable in any 100 ml sample

Note: - *BDL-Below Detection Limit, **DL- Detection Limit







NOTE: a)The results listed refer only to the tested samples & applicable parameters

b) Total liabilities of our lab will be restricted to the invoice amount only
 c) The sample will be destroyed after retention time unless otherwise specified
 d) This report is not to be reproduced wholly or in part and cannot be used as evidence in the court of law

www.vardan.co.in

Tel: 0124-4343750, 4343752, 4343753 | E-mail: lab@vardanenvironet.com, bd@vardanenvironet.com




Test Report

	1001110001	•	
Sample Number:	VEL/APL/W/05	Report No.:	VELA
Name & Address of the Party:	M/s Adani Power Ltd.	Format No.:	7.8 F-
	Jitpur Open Cast Coal (2.5 MTPA)	Party Reference No.:	NIL
	Tehsil- Sunder pahari, District-Godda,	Reporting Date:	29/01/
	Jharkhand	Period of Analysis:	23/01/
Sample Description:	GROUND WATER	Receipt Date:	23/01/
Sample Location:	Village- PAHARPUR	Sampling Date:	21/01/
Sample Collected by:	Vardan EnviroLab Representative	Sampling Quantity:	2.0 Lt
Parameter Required:	As per Work Order	Sampling Type:	Grab
Sampling and Analysis Protocol:	IS-10500-2012, APHA	Preservation:	Refrig

/W/2001/23/005 10-7 1/2020 1/2020 to 28/01/2020 1/2020 (/2020 .tr ь Refrigerated

ł

S. No.	Parameter	Test-Method	Result	Unit	Limits of 1S:10500 - 2012 Permissible limit in the Absence of Alternate Source
Í,	pH (al 25 °C)	APHA ,4500-R' B Electrometric Method	7.82		No Relaxation
2.	Colour	APRA ,2120 B, Visual Comparison Method	*BDL (**DL 5Hazen)	Hazen	15
З.	Turbidity	APHA, 2130 B. Nephlelometric Method	< 0.5	NTU	5
4.	Odour	APHA, 2150 B, Threshold Odour Method	Agreeable		Agreeable
5.	Taste	APIIA, 2160 B, Threshold Test Method	Agreeable		Agreeable
6.	Total Hardness as CaCO3	APHA , 2340 C, EDTA Titrimetric Method	218.00	mg/l	600
7.	Calcium as Ca	APHA, 3500 Ca B, EDTA Titrimetric Method	71.69	mg/l	200
8.	Alkalinity as CaCO,	APHA, 2320 B, Titrimetric Method	183.24	mg/l	600
9.	Chloride as Cl	APHA, 4500-CF B, Argentometric Method	44.12	mg/l	1000
10.	Residual Free Chlorine	APBA, 3500 CI B Iodometric Method	BDL(DL 0.02 mg/l)	mg/l	1
¥1.	Cyanide as CN	APHA, 4500 CN- D	*BD1.(**DL 0.02 mg/l)	mg/i	No Relaxation
12.	Magnesium as Mg	APHA, 3500 Mg B, Calculation Method	9.51	mg/l	100
13.	Total Dissolved Solids	APHA, 2540 C, Gravimetric Method	341,00	mg/l	2000
14.	Sulphate as SO4	APIIA, 4500 E, Turbidimetric Method	11.50	mg/l	400
15.	Fluoride as F	APHA, 4500-F- D, SPADNS Method	0.74	mg/l	1.5
16.	Nitrate as NO ₃	1S 3025 (P-34) ,Chromotropic Method	8,96	mg/l	No Relaxation
17.	Iron as Fe	APHA, 3500-Fe B 1,10 Phenanthroline Method	0.22	mg/i	No relaxation
18.	Aluminium as Al	APIIA, 3111 D, Direct Nitrous Oxide- Acetylene Flame Method	*BDL(**DL 0.03 mg/l)	mg/l	0.2
19.	Boron	APHA, 4500B C, Carmine Method	0.26	mg/l	1
20.	Total Chromium as Cr	APHA, 3111 B, Direct Air, Acetylene Flame Method	*BDL(**DL 0.03 mg/l)	mg/1	No Relaxation



ARJUN RAWAT Chereked By)_Q



NOTE: a)The results listed refer only to the tested samples & applicable parameters

b) Total kabilities of our lab will be restricted to the Involce amount only

c) The sample will be destroyed after retention time unless otherwise specified d) This report is not to be reproduced wholly or in part and cannot be used as evidence in the court of iaw

www.vardan.co.in

Tel: 0124-4343750, 4343752, 4343753 | E-mail: lab@vardanenvironet.com, bd@vardanenvironet.com

a second second second



Test Report

Sample	No.: VEL/APL/W/05	Report No: VEL/W/2001/23/00			
S. No	Parameter	Test-Method	Result	Unit	Limits of IS:10500-2012 Permissible limit in the Absence of Alternate Source
21.	Phenolic Compounds	APHA, 5530 C Chloroform Extraction Method	*BDL(**DL 0.001 mg/l)	mg/l	0.002
22.	Electrical Conductivity	APHA, 2510 B, Conductivity Meter Method	568.00	µS/cm	
23.	Anionic Detergents as MBAS	APHA, 5540 C MBAS Method	*BDL(**DL 0.02 mg/l)	mg/l	1.0
24,	Zinc as Zn	APHA , 3111 B, Direct Air, Acetylene Flame Method	0.52	mg/l	15
25.	Copper as Cu	APHA, 3111 B, Direct Air, Acetylene Flame Method	0.10	mg/l	1.5
26.	Manganese as Mn	APIJA , 3111 B, Direct Air, Acetylenc Flame Method	*BDL(**DL 0.06 mg/i)	mg/l	0.3
27.	Cadmium as Cd	APHA, 3111 B, Direct Air, Acetylene Flame Method	*BDL(**DL 0.06 mg/l)	mg/l	No Relaxation
28.	Lead as Pb	APHA, 3111 B, Direct Air, Acetylene Flame Method	*BDL(**DL 0.13mg/l)	mg/l	No Relaxation
29.	Selenium as Se	APHA, 3114 B, Manual Hydride Generation	*BDL(**DL 0.01 mg/l)	mg/l	No Relaxation
30.	Arsenic as As	APHA, 3114 B, Manual Hydride Generation	*BDL(**DL 0.01 mg/l)	mg/l	0.05
31.	Mercury as Hg	APHA , 3112 B, Cold Vapor AAS Method	*BDL (**DL 0.001 mg/l)	mg/l	No Relaxation
32.	Total Coliform	IS 1622	<2	MPN/100ml	Shall not be detectable in any 100 ml sample
33.	E. Coli	IS 1622	Absent	MPN/100ml	Shall not be detectable in any 100 ml sample

Note: - *BDL-Below Detection Limit, **DL- Detection Limit

MEENU KAUSHIK **NAL**XST

ARJUN RAWAT Becked By)O



NOTE: a) The results listed refer only to the tested samples & applicable parameters

b) Total liabilities of our lab will be restricted to the involce amount only

c) The sample will be destroyed after retention time unkets otherwise specified d) This report is not to be reproduced wholly or in part and cannot be used as avidence in the court of law

www.vardan.co.in



Test Report

Sample Number:	VEL/APL/W/06	Report No .:	VEL/W/2001/23/006
Name & Address of the Party:	M/s Adani Power Ltd.	Format No.:	7.8 F-01
S	Jitpur Open Cast Coal (2.5 MTPA)	Party Reference No.:	NIL
	Tehsil- Sunder pahari, District-Godda, Jharkhand	Reporting Date:	29/01/2020
Sample Description:	GROUND WATER	Period of Analysis:	23/01/2020 to 28/01/2020
Sample Location:	Village- DAHUBERA	Receipt Date:	23/01/2020
Sample Collected by:	Vardan EnviroLab Representative	Sampling Date:	21/01/2020
Parameter Required:	As per Work Order	Sampling Quantity:	2.0 Ltr
Sampling and Analysis Protocol:	IS-10500-2012, APHA	Sampling Type:	Grab
10000000000000000000000000000000000000		Preservation:	Refrigerated

S. No.	Parameter	Test-Method	Result	Unit	Limits of IS:10500 - 2012 Permissible limit in the Absence of Alternate Source
1.	pH (at 25 °C)	APHA ,4500-H ⁺ B Electrometric Method	7.80		No Relaxation
2.	Colour	APHA ,2120 B, Visual Comparison Method	*BDL (**DL 5Hazen)	Hazen	15
3.	Turbidity	APHA, 2130 B, Nephlelometric Method	< 0.5	NTU	5
4.	Odour	APHA, 2150 B, Threshold Odour Method	Agreeable		Agreeable
5.	Taste	APHA , 2160 B, Threshold Test Method	Agreeable		Agreeable
6.	Total Hardness as CaCO3	APHA , 2340 C, EDTA Titrimetric Method	198.00	mg/l	600
7.	Calcium as Ca	APHA, 3500 Ca B, EDTA Titrimetric Method	73.87	mg/l	200
8.	Alkalinity as CaCO3	APHA, 2320 B, Titrimetric Method	179.25	mg/l	600
9.	Chloride as Cl	APHA, 4500-Cl ⁻ B, Argentometric Method	42.06	mg/l	1000
10.	Residual Free Chlorine	APHA, 3500 Cl B lodometric Method	BDL(DL 0.02 mg/l)	mg/l	1
11.	Cyanide as CN	APHA , 4500 CN- D	*BDL(**DL 0.02 mg/l)	mg/l	No Relaxation
12.	Magnesium as Mg	APHA, 3500 Mg B, Calculation Method	3.32	mg/l	100
13.	Total Dissolved Solids	APHA, 2540 C, Gravimetric Method	438.00	mg/l	2000
14.	Sulphate as SO4	APHA, 4500 E, Turbidimetric Method	12.65	mg/l	400
15.	Fluoride as F	APHA, 4500-F- D, SPADNS Method	0.43	mg/l	1.5
16.	Nitrate as NO3	1S 3025 (P-34) ,Chromotropic Method	4.21	mg/l	No Relaxation
17.	Iron as Fe	APHA, 3500-Fe B 1,10 Phenanthroline Method	0.15	mg/l	No relaxation
18.	Aluminium as Al	APHA, 3111 D, Direct Nitrous Oxide- Acetylene Flame Method	*BDL(**DL 0.03 mg/l)	mg/l	0.2
19.	Boron	APHA, 4500B C, Carmine Method	0.30	mg/l	1
20.	Total Chromium as Cr	APHA, 3111 B, Direct Air, Acetylene Flame Method	*BDL(**DL 0.03 mg/l)	mg/l	No Relaxation



ARJUN RAMAT ked By



www.vardan.co.in

NOTE: a)The results listed refer only to the tested samples & applicable parameters b) Total liabilities of our lab will be restricted to the invoice amount only c) The sample will be destroyed after retention time unless otherwise specified d) This report is not to be reproduced wholly or in part and cannot be used as evidence in the court of law



Test Report

Sample	No.; VEL/APL/W/06	Report No: VEL/W/2001/23			
S. No	Parameter	Test-Method	Result	Unit	Limits of IS:10500-2012 Permissible limit in the Absence of Alternate Source
21.	Phenolic Compounds	APHA, 5530 C Chloroform Extraction Method	*BDL(**DL 0.001 mg/l)	mg/l	0.002
22.	Electrical Conductivity	APHA, 2510 B, Conductivity Meter Method	730.00	µS/cm	
23.	Anionic Detergents as MBAS	APHA, 5540 C MBAS Method	*BDL(**DL 0.02 mg/l)	mg/l	1.0
24.	Zinc as Zn	APHA, 3111 B, Direct Air, Acetylene Flame Method	0.27	mg/l	15
25.	Copper as Cu	APHA, 3111 B, Direct Air, Acetylene Flame Method	* BDL(**DL 0.03 mg/l)	mg/l	1.5
26.	Manganese as Mn	APHA, 3111 B, Direct Air, Acetylene Flame Method	*BDL(**DL 0.06 mmg/l)	mg/l	0.3
27.	Cadmium as Cd	APHA, 3111 B, Direct Air, Acetylene Flame Method	*BDL(**DL 0.06 mg/l)	mg/l	No Relaxation
28.	Lead as Pb	APHA, 3111 B, Direct Air, Acetylene Flame Method	*BDL(**DL 0.13mg/l)	mg/l	No Relaxation
29,	Selenium as Se	APHA, 3114 B, Manual Hydride Generation	*BDL(**DL 0.01 mg/l)	mg/l	No Relaxation
30.	Arsenic as As	APHA, 3114 B, Manual Hydride Generation	*BDL(**DL 0.01 mg/l)	mg/l	0.05
31.	Mercury as Hg	APHA, 3112 B, Cold Vapor AAS Method	*BDL (**DL 0.001 mg/l)	mg/l	No Relaxation
32.	Total Coliform	IS 1622	<2	MPN/100ml	Shall not be detectable in any 100 ml sample
33.	E. Coli	IS 1622	Absent	MPN/100ml	Shall not be detectable in any 100 ml sample

Note: - *BDL-Below Detection Limit, **DL- Detection Limit







NOTE: a)The results listed refer only to the tested samples & applicable parameters

b) Total liabilities of our lab will be restricted to the invoice amount only c) The sample will be destroyed after retention time unless otherwise specified

d) This report is not to be reproduced wholly or in part and cannot be used as evidence in the court of law

www.vardan.co.in

Tel: 0124-4343750, 4343752, 4343753 | E-mail: lab@vardanenvironet.com, bd@vardanenvironet.com

R Vardan EnviroLab

Laboratory: Plot No. 82A, Sector - 5, IMT Manesar, Gurugram - 122052, Haryana Branch Off: Plot No. 24 & 25, Narayan Vihar, B-Block, Jaipur - 302035, Rajasthan NABL Accredited | MoEF&CC Recognized | ISO 9001|ISO 14001|ISO 45001

Test Report

Sample Number:	VEL/APL/W/07	Report No .:	VE
Name & Address of the Party:	M/s Adani Power Ltd.	Format No.:	7.8
	Jitpur Open Cast Coal (2.5 MTPA)	Party Reference No.:	NII
	Tehsil- Sunder pahari, District-Godda,	Reporting Date:	29/0
	Jharkhand	Period of Analysis:	23/0
Sample Description:	SURFACE WATER	Receipt Date:	23/0
Sample Location:	Down Stream of Kewari Nala	Sampling Date:	21/0
Sample Collected by:	Vardan EnviroLab Representative	Sampling Quantity:	2.0
Parameter Required:	As per Work Order	Sampling Type:	Gra
Sampling and Analysis Protocol:	IS-10500-2012, APHA	Preservation:	Ref

EL/W/2001/23/007 8 F-01 L /01/2020 /01/2020 to 28/01/2020 /01/2020 /01/2020 Ltr ab frigerated

S. No.	Parameter	Test-Method	Result	Unit
1.	pH (at 25 °C)	APHA ,4500-H" B Electrometric Method	7.78	
2.	Colour	APHA .2120 B, Visual Comparison Method	*BDL (**DL 5Hazen)	Hazen
3.	Turbidity	APHA, 2130 B, Nephlelometric Method	7.8	NIU
4.	Odour	APHA, 2150 B , Threshold Odour Method	Agreeable	
5	Taste	APHA , 2160 B. Threshold Test Method	Agreeable	-
6.	Total Hardness as CaCO ₃	APHA , 2340 C, EDTA Titrimetric Method	151.00	mg/l
7.	Calcium as Ca	APHA, 3500 Ca B, EDTA Titrimetric Method	46.13	mg/1
8	Alkalinity as CaCO ₃	APHA , 2320 B. Titrimetric Method	120.65	mg/l
9	Chloride as Cl	APHA, 4500-CI B, Argentometric Method	32.16	mg/1
10.	Residual Free Chlorine	APHA, 3500 CI B Iodometric Method	BDL(DL 0.02 mg/l)	
11	Cyanide as CN	APHA., 4500 CN- D	*BDL(**DL 0.02 mg/l)	mg/l
12	Magnesium as Mg	APHA, 3500 Mg B, Calculation Method	2.12	mg/l
13.	Total Dissolved Solids	APHA , 2540 C, Gravimetric Method	246 00	mg/t
14	Sulphate as SO4	APHA . 4500 L. Lurbidimetric Method	7.74	mg/l
15.	Fluoride as F	APHA , 4500-F+ D, SPADNS Method	1.36	mg/l
16.	Nitrate as NO ₁	18 3025 (P-34) Chromotropic Method	8.01	mg/l
17.	Iron as Fe	APHA , 3500-Fe B 1 10 Phenanthroline Method	0.34	mg/l
18	Aluminium as Al	APHA , 3111 D. Direct Natious Oxide- Acetylene Flame Method	*BDL(**DL 0.03 mg/f)	mg/l
19	Beton	APHA, 4500B C. Carmine Method	*BDL(**DL 0.1 mg/l)	mg/l
20	Total Chromium as Cr	APHA , 3111 B. Direct Air, Acetylene Flame Method	*BDL(**DL 0.03 mg/l)	ngi







OTE: a)The results listed refer only to the tested samples & applicab b) Total liabilities of our lab will be restricted to the invoke and c) The sample will be destroyed after retention time unless oth

ount only

in the court of law d) This report is not to be reproduced wholly or in part and cannot be a

www.vardan.co.in

Tel: 0124-4343750, 4343752, 4343753 | E-mail: lab@vardanenvironet.com, bd@vardanenvironet.com

(R) Vardan EnviroLab

Laboratory: Plot No. 82A, Sector - 5, IMT Manesar, Gurugram - 122052, Haryana Branch Off: Plot No. 24 & 25, Narayan Vihar, B-Block, Jaipur - 302035, Rajasthan NABL Accredited | MoEF&CC Recognized | ISO 9001|ISO 14001|ISO 45001

Test Report

ample N	o.: VEL/APL/W/07	VEL/APL/W/07 Report No: VEL/W/200		
S. No	Parameter	Test-Method	Result	Unit
21.	Phenolic Compounds	APHA, 5530 C Chloroform Extraction Method	*BDL(**DL 0.001 mg/l)	mg/l
22.	Electrical Conductivity	APHA, 2510 B, Conductivity Meter Method	410.00	μS/cm
23.	Anionic Detergents as MBAS	APHA, 5540 C MBAS Method	*BDL(**DL 0.02 mg/l)	mg/l
24.	Zinc as Zn	APHA, 3111 B, Direct Air, Acetylene Flame Method	0.52	mg/l
25.	Copper as Cu	APHA, 3111 B, Direct Air, Acetylene Flame Method	* BDL(**DL 0.03 mg/l)	mg/l
26.	Manganese as Mn	APHA, 3111 B, Direct Air, Acetylene Flame Method	*BDL(**DL 0.06 mmg/l)	mg/l
27.	Cadmium as Cd	APHA, 3111 B, Direct Air, Acetylene Flame Method	*BDL(**DL 0.06 mg/l)	mg/l
28.	Lead as Pb	APHA, 3111 B, Direct Air, Acetylene Flame Method	*BDL(**DL 0.13mg/l)	mg/l
29.	Selenium as Se	APHA, 3114 B, Manual Hydride Generation	*BDL(**DL 0.01 mg/l)	mg/l
30.	Arsenic as As	APHA, 3114 B, Manual Hydride Generation	*BDL(**DL 0.01 mg/l)	mg/l
31.	COD	APHA 5220 B Open Reflux Method	25.40	mg/l
32.	BOD (3 Days at 27°C)	APHA, 5210 C/ IS 3025 (Part 44)	<5.00	mg/l
33.	Dissolved Oxygen	APHA 4500 O B Iodometric Method	6.2	mg/l

Note: - *BDL-Below Detection Limit, **DL- Detection Limit

MEENU KAUSHIK SI

ARJUN RAWAT ecked By)O



NOTE: a)The results listed refer only to the tested samples & applicable pa b) Total liabilities of our lab will be restricted to the invoice amount c) The sample will be destroyed after retention time unless otherwi

nice amount only

d) This report is not to be reproduced wholly or in part and cannot be used as evidence in the court of law

www.vardan.co.in

Vardan EnviroLab

Laboratory: Plot No. 82A, Sector - 5, IMT Manesar, Gurugram - 122052, Haryana Branch Off: Plot No. 24 & 25, Narayan Vihar, B-Block, Jaipur - 302035, Rajasthan NABL Accredited | MoEF&CC Recognized | ISO 9001|ISO 14001|ISO 45001


Test Report

Sample Number: Name & Address of the Party:

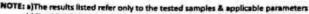
Sample Description: Sample Location: Sample Collected by: Parameter Required: Sampling and Analysis Protocol: VEL/APL/W/08 M/s Adani Power Ltd. Jitpur Open Cast Coal (2.5 MTPA) Tehsil- Sunder pahari, District-Godda, Jharkhand

SURFACE WATER Up- Stream of Kewari Nala Vardan EnviroLab Representative As per Work Order IS-10500-2012,APHA Report No.: Format No.: Party Reference No.: Reporting Date: Period of Analysis: Receipt Date: Sampling Date: Sampling Quantity: Sampling Type: Preservation: VEL/W/2001/23/008 7.8 F-01 NIL 29/01/2020 23/01/2020 to 28/01/2020 23/01/2020 21/01/2020 2.0 Ltr Grab Refrigerated

S. No.	Parameter	Test-Method	Result	Unit
1,	pH (at 25 °C)	APHA ,4500-H* B Electrometric Method	7.63	-
2.	Colour	APHA ,2120 B, Visual Comparison Method	*BDL(DL 5 Hazen)	Hazen
3.	Turbidity	APHA, 2130 B, Nephlelometric Method	5.2	NTU
4.	Odour	APHA, 2150 B, Threshold Odour Method	Agreeable	-
5.	Taste	APHA, 2160 B, Threshold Test Method	Agreeable	
6.	Total Hardness as CaCO3	APHA , 2340 C, EDTA Titrimetric Method	124.00	mg/l
7.	Calcium as Ca	APHA, 3500 Ca B, EDTA Titrimetric Method	39.98	mg/l
8.	Alkalinity as CaCO3	APHA, 2320 B, Titrimetric Method	102.31	mg/l
9.	Chloride as Cl	APHA, 4500-Cl' B, Argentometric Method	25.49	mg/l
10.	Residual Free Chlorine	APHA, 3500 CI B Iodometric Method	*BDL(DL 0.02 mg/l)	
11.	Cyanide as CN	APHA , 4500 CN- D	*BDL(**DL 0.02 mg/l)	mg/l
12.	Magnesium as Mg	APHA, 3500 Mg B, Calculation Method	5.89	mg/l
13.	Total Dissolved Solids	APHA, 2540 C, Gravimetric Method	211.00	mg/l
14.	Sulphate as SO4	APHA, 4500 E, Turbidimetric Method	9.86	mg/l
15.	Fluoride as F	APHA, 4500-F- D, SPADNS Method	0.10	mg/l
16.	Nitrate as NO3	IS 3025 (P-34) ,Chromotropic Method	0.88	mg/l
17.	Iron as Fe	APHA, 3500-Fe B 1,10 Phenanthroline Method	0.41	mg/l
18.	Aluminium as Al	APHA , 3111 D, Direct Nitrous Oxide- Acetylene Flame Method	*BDL(**DL 0.03 mg/l)	mg/l
19.	Boron	APHA, 4500B C, Carmine Method	*BDL(**DL 0.1 mg/l)	mg/l
20.	Total Chromium as Cr	APHA, 3111 B, Direct Air, Acetylene Flame Method	*BDL(**DL 0.03 mg/l)	mg/l







b) Total liabilities of our lab will be restricted to the invoice amount only

c) The sample will be destroyed after retention time unless otherwise specified

d) This report is not to be reproduced wholly or in part and cannot be used as evidence in the court of law

And Signal

www.vardan.co.in



Test Report

Sample No. VEL/APL/W/08		Report No: VEL/W/2001/2		
S. No	Parameter	Test-Method	Result	Unit
21.	Phenolic Compounds	APHA, 5530 C Chloroform Extraction Method	*BDL(**DL 0.001 mg/l)	mg/l
22.	Electrical Conductivity	APHA, 2510 B, Conductivity Meter Method	352	µS/cm
23.	Anionic Detergents as MBAS	APHA, 5540 C MBAS Method	*BDL(**DL 0.02 mg/l)	mg/l
24.	Zinc as Zn	APHA, 3111 B, Direct Air, Acetylene Flame Method	0.54	mg/l
25.	Copper as Cu	APHA, 3111 B, Direct Air, Acetylene Flame Method	* BDL(**DL 0.03 mg/l)	mg/l
26.	Manganese as Mn	APIIA, 3111 B, Direct Air, Acetylene Flame Method	*BDL(**DL 0.06 mmg/l)	mg/l
27.	Cadmium as Cd	APHA, 3111 B. Direct Air, Acetylene Flame Method	*BDL(**DL 0.06 mg/l)	mg/l
28.	Lead as Pb	APHA, 3111 B, Direct Air, Acetylene Flame Method	*BDL(**DL 0.13mg/l)	mg/l
29.	Selenium as Se	APHA, 3114 B, Manual Hydride Generation	*BDL(**DL 0.01 mg/l)	mg/l
30.	Arsenic as As	APHA, 3114 B, Manual Hydride Generation	*BDL(**DL 0.01 mg/l)	mg/l
31.	COD	APHA 5220 B Open Reflux Method	18.60	mg/l
32,	BOD (3 Days at 27°C)	APHA, 5210 C/ IS 3025 (Part 44)	<5.00	mg/l
33.	Dissolved Oxygen	APHA 4500 O B Iodometric Method	5.8	mg/l

Note: - *BDL-Below Detection Limit, **DL- Detection Limit







NOTE: a)The results listed refer only to the tested samples & applicable parameters

b) Total liabilities of our lab will be restricted to the invoice amount only c) The sample will be destroyed after retention time unless otherwise specified

d) This report is not to be reproduced wholly or in part and cannot be used as evidence in the court of law

www.vardan.co.in

R Vardan EnviroLab

Laboratory: Plot No. 82A, Sector - 5, IMT Manesar, Gurugram - 122052, Haryana Branch Off: Plot No. 24 & 25, Narayan Vihar, B-Block, Jaipur - 302035, Rajasthan NABL Accredited | MoEF&CC Recognized | ISO 9001|ISO 14001|ISO 45001

Test Report

Sample Number:	VEL/APL/01	Report No
Project:	M/s Adani Power Ltd.	Format No
1412-001-001-00	Jitpur Open cast coal (2.5 MTPA)	Party Refe
	Tehsil-Sunderpahari, District-Godda	Reporting
	Jharkhand	Period of
Sample Description:	SOIL	Receipt D
Sampling Location:	Project Site (Bathi Tola) Core Zone Area	Sampling
Sample Collected by	Vardan EnviroLab Team	Type of S
Sampling & Analysis Protocol:	IS 2720 & USDA	Sampling
		Depth of

0.: 0.: ference No .: g Date: Analysis: Date: Date: Sampling: Quantity: Depth of Sampling: Packing Status:

VEL/S/2001/23/001 7.8 F-01 NIL 29/01/2020 23/01/2020 to 28/01/2020 23/01/2020 21/01/2020 Composite 2.0 Kg 30 cm **Temp Sealed**

S. No.	Parameter	Protocol	Result	Unit
1.	pH (at 25 °C)	IS : 2720 (P-26) by pH Meter	7.81	-
2.	Conductivity	IS:14767 by Conductivity meter	0.348	mS/cm
3.	Soil Texture	IS : 2720 (P-22, RA2003)	Silty Loam	22
4.	Color	SOP, SP-78, Issue No01& Issue Date-14/02/2013	Yellowish Brown	
5.	Water holding capacity	SOP, SP-81,Issue No01& Issue Date-14/02/2013	36.25	%
6.	Bulk density	SOP, SP-80,1ssue No01& 1ssue Date-14/02/2013	1.65	gm/cc
7.	Chloride as Cl	SOP, SP-85,Issue No01& Issue Date-14/02/2013	71.00	mg/100gm
8.	Calcium as Ca	SOP, SP-82,Issue No01& Issue Date-14/02/2013	56.35	mg/100gm
9.	Sodium as Na	SOP, SP-84,1ssue No01& 1ssue Date-14/02/2013	63.21	mg/100gm
10.	Potassium as K	SOP, SP-84,Issue No01& Issue Date-14/02/2013	91.54	kg./hec.
11.	Iron as Fe	USEPA 3050B	0.91	mg/100gm
12.	Organic Matter	IS:2720 (P-22) Titrimetric Method	0.68	%
13.	Magnesium as Mg	SOP, SP-83, Issue No01& Issue Date-14/02/2013	40.84	mg/100gm
14.	Available Nitrogen as N	IS:14684 Distillation Method	182.00	kg./hec.
15.	Available Phosphorus (P)	SOP, SP-86,Issue No01& Issue Date-14/02/2013	51.00	kg./hec.
16.	Zinc as Zn	USEPA 3050B	0.53	mg/100gm
17.	Manganese as Mn	USEPA 3050B	0.85	mg/100gm
18.	Chromium as Cr	USEPA 3050B	0.42	mg/100gm
19.	Lead as Pb	USEPA 3050B	0.39	mg/100gn
20.	Cadmium as Cd	USEPA 3050B	0.95	mg/100gn
21.	Copper as Cu	USEPA 3050B	0.80	mg/100gn
22.	Molybdenum as Mo	USEPA 3050B	0.61	mg/100gm

Note- SOP- Standard operating procedure

MEENU KAUSHIK YST

ARJUN RAWAT Recked By



NOTE: a)The results listed refer only to the testad samples & applicable para b) Total liabilities of our lab will be restricted to the invoice amount on c) The sample will be destroyed after retention time unless otherwise d) This report is not to be reproduced wholly or in part and cannot be ce in the court of law

www.vardan.co.in



Test Report


Packing Status:

Sample Number:	VEL/APL/02	Report No .:
Project:	M/s Adani Power Ltd.	Format No.:
Trojecti	Jitpur Open cast coal (2.5 MTPA)	Party Reference No.:
	Tehsil-Sunderpahari, District-Godda	Reporting Date:
	Jharkhand	Period of Analysis:
Sample Description:	SOIL	Receipt Date:
Sampling Location:	Project Site (Jetka Tola)	Sampling Date:
Sample Collected by	Vardan Enviro Lab Team	Type of Sampling:
Sampling & Analysis Protocol:	IS 2720 & USDA	Sampling Quantity:
Gamping et analysis research		Depth of Sampling:

VEL/S/2001/23/002 7.8 F-01 NIL 29/01/2020 23/01/2020 to 28/01/2020 23/01/2020 21/01/2020 Composite 2.0 Kg 30 cm Temp Sealed

S. No.	Parameter	Protocol	Result	Unit
1.	pH (at 25 °C)	IS : 2720 (P-26) by pH Meter	7.89	
2.	Conductivity	1S:14767 by Conductivity meter	0.335	mS/cm
3.	Soil Texture	IS: 2720 (P-22, RA2003)	Silty Loam	:
4.	Color	SOP, SP-78, Issue No01& Issue Date-14/02/2013	Yellowish Red	
5.	Water holding capacity	SOP, SP-81,Issue No01& Issue Date-14/02/2013	26.79	%
6.	Bulk density	SOP, SP-80,1ssue No01& Issue Date-14/02/2013	1.38	gm/cc
7.	Chloride as Cl	SOP, SP-85,Issue No01& Issue Date-14/02/2013	51.05	mg/100gm
8.	Calcium as Ca	SOP, SP-82,Issue No01& Issue Date-14/02/2013	46.00	mg/100gm
9.	Sodium as Na	SOP, SP-84,Issue No01& Issue Date-14/02/2013	54.13	mg/100gn
10.	Potassium as K	SOP , SP-84,Issue No01& Issue Date-14/02/2013	89.47	kg./hec.
11.	Organic Matter	1S:2720 (P-22) Titrimetric Method	0.61	%
12.	Magnesium as Mg	SOP, SP-83,Issue No01& Issue Date-14/02/2013	32.16	mg/100gn
13.	Available Nitrogen	IS:14684 Distillation Method	221.00	kg./hec.
	Available Phosphorus	SOP, SP-86,Issue No01& Issue Date-14/02/2013	12.34	kg./hec.
14.	Iron as Fe	USEPA 3050B	0.51	mg/100gr
15.		USEPA 3050B	7.85	mg/100gr
16.	Zinc as Zn	USEPA 3050B	6.24	mg/100gr
17.	Manganese as Mn	USEPA 3050B	1.34	mg/100gr
18.	Chromium as Cr		0.54	mg/100gr
19.	Lead as Pb	USEPA 3050B	0.66	mg/100gr
20.	Cadmium as Cd	USEPA 3050B		mg/100gr
21.	Copper as Cu	USEPA 3050B	2.29	
22.	Molybdenum as Mo	USEPA 3050B	0.85	mg/100gr

Note- SOP- Standard operating procedure







NOTE: a)The results listed refer only to the tested samples & applicable para

b) Total isolities of our isb will be restricted to the invoice amount only
 c) The sample will be destroyed after retention time unless otherwise specified
 d) This report is not to be reproduced wholly or in part and cannot be used as evidence in the court of law

www.vardan.co.in



Test Report

Sample Number:	YEL/APL/03	Report No.:	VEL/S/2001/23/003
Project:	M/s Adani Power Lid.	Format No.:	7.8 F-01
-	Jitpur Open cast coal (2.5 MTPA)	Party Reference No.:	NIL
	Tehsil-Sunderpahari, District-Godda	Reporting Date:	29/01/2020
	Jharkhand	Period of Analysis:	23/01/2020 to 28/01/2020
Sample Description:	SOIL	Receipt Date:	23/01/2020
Sampling Location:	Village-Rampur	Sampling Date:	21/01/2020
Sample Collected by	Vardan Enviro Lab Team	Type of Sampling:	Composite
Sampling & Analysis Protocol:	IS 2720 & USDA	Sampling Quantity:	2.0 Kg
		Depth of Samoling:	30 cm

		Packing Status: Temp Sealed			
S. No.	Parameter	Protocol	Result	Unit	
l.	pH (at 25 °C)	1S : 2720 (I-26) by pH Meter	7.76	-	
2.	Conductivity	IS: 14767 by Conductivity meter	0.341	mS/cm	
3.	Soil Texture	IS : 2720 (P-22, RA2003)	Silty Loam		
4.	Color	SOP, SP-78,1ssue No01& Issue Date-14/02/2013	Yellowish Red		
5.	Water holding capacity	SOP, SP-81,1ssue No01& Issue Date-14/02/2013	29.66	%	
6.	Bulk density	SOP , SP-80, Issue No01& Issue Date-14/02/2013	2.42	gm/cc	
7.	Chloride as Cl	SOP, SP-85, Issue No01& Issue Date-14/02/2013	53.65	mg/100gm	
8.	Calcium as Ca	SOP, SP-82, Issue No01& Issue Date-14/02/2013	43.44	mg/100gm	
9.	Sodium as Na	SOP, SP-84, Issue No01& Issue Date-14/02/2013	56.74	mg/100gm	
٤٥.	Potassium as K	SOP, SP-84, Issue No01& Issue Date-14/02/2013	112.85	kg./hec.	
11.	Organic Matter	1S:2720 (P-22) Titrimetric Method	0.76	%	
12.	Magnesium as Mg	SOP, SP-83,Issue No01& Issue Date-14/02/2013	34.26	тg/100gm	
13.	Available Nitrogen	IS:14684 Distillation Method	239.00	kg./hec.	
[4.	Available Phosphorus	SOP, SP-86, Issue No01& Issue Date-14/02/2013	21.54	kg./hee.	
15.	Iron as Fe	USEPA 3050B	0.65	mg/100gm	
16.	Zinc as Zn	USEPA 3050B	17.23	mg/100gm	
17.	Manganese as Mn	USEPA 3050B	15.12	mg/100gm	
18.	Chromium as Cr	USEPA 3050B	0.42	mg/100gm	
19.	Lead as Pb	USEPA 3050B	0.73	mg/100gm	
20.	Cadmium as Cd	USEPA 3050B	0.81	mg/100gm	
21.	Copper as Cu	USEPA 3050B	2.74	mg/100gm	
22.	Molybdenum as Mo	USEPA 3050B	0.54	mg/100gm	

Note- SOP- Standard operating procedure







NOTE: a)The results listed refer only to the testad samples & applicable parameters b) Total liabilities of our tab will be restricted to the invoice amount only

c) The sample will be destroyed after retention time unless otherwise specified d) This report is not to be reproduced wholly or in part and cannot be used as evidence in the court of law

www.vardan.co.in



Test Report

Sample Number:	VEL/APL/04	Report No .:
Project:	M/s Adani Power Ltd.	Format No.:
	Jitpur Open cast coal (2.5 MTPA)	Party Reference No.:
	Tehsil-Sunderpahari, District-Godda	Reporting Date:
	Jharkhand	Period of Analysis:
Sample Description:	SOIL	Receipt Date:
Sampling Location:	Village-Kerojori Bara	Sampling Date:
Sample Collected by	Vardan Enviro Lab Team	Type of Sampling:
Sampling & Analysis Protocol:	IS 2720 & USDA	Sampling Quantity:
A 25. D		Depth of Sampling:
		Packing Status:

VEL/S/2001/23/004 7.8 F-01 NIL 29/01/2020 23/01/2020 to 28/01/2020 23/01/2020 21/01/2020 Composite 2.0 Kg 30 cm **Temp Sealed**

S. No.	Parameter	Protocol	Result	Unit
1.	pH (at 25 °C)	IS : 2720 (P-26) by pH Meter	7.75	
2.	Conductivity	IS:14767 by Conductivity meter	0.323	mS/cm
3.	Soil Texture	IS : 2720 (P-22, RA2003)	Silty Loam	
4.	Color	SOP , SP-78, Issue No01& Issue Date-14/02/2013	Yellowish Brown	••
5.	Water holding capacity	SOP , SP-81, Issue No01& Issue Date-14/02/2013	35.81	%
6.	Bulk density	SOP , SP-80, Issue No01& Issue Date-14/02/2013	1.34	gm/cc
7.	Chloride as Cl	SOP , SP-85,1ssue No01& 1ssue Date-14/02/2013	41.63	mg/100gm
8.	Calcium as Ca	SOP, SP-82, Issue No01& Issue Date-14/02/2013	25.49	mg/100gm
9.	Sodium as Na	SOP, SP-84, Issue No01& Issue Date-14/02/2013	21.43	mg/100gm
10.	Potassium as K	SOP, SP-84, Issue No01& Issue Date-14/02/2013	135.32	kg./hec.
11.	Organic Matter	IS:2720 (P-22) Titrimetric Method	0.76	%
12.	Magnesium as Mg	SOP, SP-83, Issue No01& Issue Date-14/02/2013	9.83	mg/100gm
13.	Available Nitrogen	IS:14684 Distillation Method	285.51	kg./hec.
14.	Available Phosphorus	SOP , SP-86,Issue No01& Issue Date-14/02/2013	37.63	kg./hec.
15.	Zinc as Zn	USEPA 3050B	2.89	mg/100gm
16.	Manganese as Mn	USEPA 3050B	0.87	mg/100gn
17.	Chromium as Cr	USEPA 3050B	0.44	mg/100gn
18.	Lead as Pb	USEPA 3050B	0.35	mg/100gn
19.	Iron as Fe	USEPA 3050B	1.59	mg/100gn
20.	Cadmium as Cd	USEPA 3050B	0.72	mg/100gn
21.	Copper as Cu	USEPA 3050B	1.56	mg/100gn
22.	Molybdenum as Mo	USEPA 3050B	0.68	mg/100gn

Note- SOP- Standard operating procedure







NOTE: a)The results listed refer only to the tested samples & applicable parameters b) Total liabilities of our lab will be restricted to the invoice amount only c) The sample will be destroyed after retention time unless otherwise specified d) This report is not to be reproduced wholly or in part and cannot be used as evidence in the court of law

www.vardan.co.in