

Power

Ref: REL/TPP/EMD/MoEFCC/EC/211/05/22

Date: 26.05.2022

To,

Dr. Bhardwaj Adiraju, Ministry of Environment, Forests & Climate Change, Integrated Regional Office, Aranya Bhawan, North Block Sector 19, Naya Raipur, Atal Nagar, Chhattisgarh 492 002

Sub: Submission of Half Yearly Environment Clearance (EC) Compliance Status Report for 2x685 MW Raipur Thermal Power Plant at village Raikheda, Gaitara and Chicholi in Tilda Block of Raipur District, Chhattisgarh.

Ref: Environment clearance vide letter no. **J-13012/62/2008-IA.II (T) dated 09.05.2011** and its subsequent amendment vide letter dated 10.06.2015, 13.06.2013, 18.11.2014, 04.02.2015

Dear Sir.

With reference to the above, please find enclosed herewith Six-Monthly Environment Clearance (EC) compliance status report along with environmental monitoring reports as Ambient Air, Water Quality, Noise level, Soil quality, CAAQM data, Met. data, Greenbelt development, Fly ash data & CSR progress report etc. for the period of October'2021 to March'2022 in soft copy (e-mail).

This is for your kind information and record please.

Thanking You, Yours faithfully,

for Raipur Energen Limited

(Santosh Kumar Singh)

Head - AESG

Encl.: As above

CC: Member Secretary, Central Pollution Control Board, Parivesh Bhavan, East Arjun Nagar,

New Delhi - 110 032

New Delhi – 110 032

Regional Officer

Chhattisgarh Environment Conservation Board,

Commercial Complex,

Chhattisgarh Housing Board Colony,

Kabir Nagar, Raipur - 492 099, Chhattisgarh

Raipur Energen Ltd Adani Corporate House Shantigram, S G Highway Ahmedabad 382 421 Gujarat, India

CIN: U40108KA2008PLC047974

Prayavas Bhavan, North Block, Sector-19, Naya Raipur – 490 009, Chhattisgarh n Board,

Chhattisgarh Environment Conservation Board,

Member Secretary,

Tel +91 79 2555 4444 Fax +91 79 2555 7177

info@adani.com www.adanipower.com

SIX MONTHLY COMPLIANCE REPORT OF ENVIRONMENT CLEARANCE (EC)

FOR

1370 MW (2x685MW) Thermal Power Plant

At

Village Raikheda, Gaitara and Chicholi, Tilda Block, Raipur District, Chhattisgarh

Submitted to:

Integrated Regional Office, Raipur
Ministry of Environment, Forests & Climate Change,
Central Pollution Control Board, New Delhi &
Chhattisgarh Environment Conservation Board, Raipur



Submitted by:

Environment Management Department

Raipur Energen Limited

Village Raikheda, Block Tilda, District Raipur, Chhattisgarh

October'2021 - March '2022

1370 MW (2x685 MW) Coal Based Thermal Power Plant

Table of Content

SL. No	Title	Annexures	
1	Introduction		
2	Compliance status of Environment Clearances (EC)		
	List of Annexures		
1	Vision Document, Raipur Energen Limited	Annexure 1	
2	Environmental Monitoring Report (Third Party)	Annexure 2	
3	Rainwater harvesting Pond at REL Site	Annexure 3	
4	Cooling Water COC Report	Annexure 4	
5	Fly Ash Generation & Utilization details	Annexure 5	
6	Green Belt/Plantation Details	Annexure 6	
7	Progress Report of Corporate Social Responsibility (CSR	Annexure 7	
8	ETP Outlet Analysis Report	Annexure 8	
9	DVs Detail Location at REL Site	Annexure 9	
10	Copy of License (PESO, Raipur)	Annexure 10	
11	Copy of Newspaper Advertisement	Annexure 11	
12	Organization Chart Environment Department	Annexure 12	
13	Radioactive analysis report of Coal at REL site	Annexure 13	
14	Heavy Metal Analysis-Coal	Annexure 14	
15	Ash Pond Water Analysis Report	Annexure 15	
16	IMS Policy	Annexure 16	
17	Specifications Dust Suppression & DE System	Annexure 17	

1370 MW (2x685 MW) Coal Based Thermal Power Plant

INTRODUCTION

Raipur Energen Limited (formerly known as GMR Chhattisgarh Energy Generation Limited) has set up a Coal based Thermal Power Plant with capacity 2x685 MW at village Raikheda, Gaitara and Chicholi in Tilda block of Raipur District, Chhattisgarh.

Environmental Clearance has been granted by Hon'ble MoEF&CC to M/s GMR Energy Ltd. vide letter No. J-13012/62/2008-IA. II (T), dated 09/05/2011. It was subsequently amended vide letters dated 13.06.2013, 18.11.2014. 04.02.2015 and 09.12.2015.

The company has been taken over by Adani Power Ltd & name of the company has been changed from M/s GMR Chhattisgarh Energy Limited to M/s **Raipur Energen Limited** with effect from 20th August 2019 and it is to note that M/s Raipur Energen Limited is 100% subsidiary of Adani Power Limited.

Transfer of EC vide letter No. J-13012/62/2008-IA. II (T), dated 05.11.2019.

REL has a well-established Environmental Laboratory with equipped monitoring equipment, which used to monitor and test environmental parameters.

The company has adopted three peripheral villages and executing most of the CSR works which is supported by the Adani Foundation, in those villages in the field of their livelihood, infrastructure development, cleanliness, community health and education.

REL has engaged NABL Accredited consultant for sampling, monitoring and analysis of Environmental parameters as per statutory guidelines.

1370 MW (2x685 MW) Coal Based Thermal Power Plant

Compliance Status of Environmental Clearance

vide letter No. J-13012/62/2008-IA. II (T), dated: 09th May 2011 and amendment dated: 13.06.2013, 18.11.2014, 04.02.2015 & 09.12.2015.

SI.	Conditions of EC	Compliance Status
No.		Compliance Status
A .	Specific Conditions	0
(i)	Vision document specifying prospective plan for the site shall be formulated and submitted to the Ministry within six months.	Complied. The Vision document of Adani Power Limited was already submitted to MoEFCC, Regional Office (WCZ), Nagpur vide our office letter Ref: REL / MoEF&CC/EC/2020/ May/29, dated: 29 th May 2020. Copy of Vision Document of Raipur Energen Limited (Adani Power) is enclosed as Annexure 1 .
(ii)	In case source of fuel supply now proposed to be run on imported coal from South Africa for running the power plant is proposed to be changed to domestic coal at a later stage, the project proponent shall apply for such a change in environmental clearance along with necessary documents as required under EIA notification, 2006 (and its amendments). In such a case the necessity for holding public hearing again or otherwise will be determined by the Ministry in consultation with the Expert Appraisal Committee (Thermal Power).	Being complied. Use of 100% domestic coal sourced from tolling linkage and open market. Talabira-1 Mine is not under mining operation as Mining Plan was expired and the revised mining plan is due for approval. Sulphur and Ash content of coal being used are within prescribed limits
(iii)	Provision for installation of FGD shall be provided for future use.	Being Complied. Space provision available for implementation of FGD. However as per MoEFCC Notification dated 31^{st} March 2021, Raipur TPP is falling under Category "C" Non- retiring TPPs and the timelines for compliance of SO_2 emission is up to December 2024. Accordingly, the work is under progress for compliance as per
(iv)	Stack of 275 m height shall be installed and provided with continuous online monitoring equipment's for SO _x , NO _x , PM _{2.5} & PM ₁₀ . Exit velocity of flue gases shall not be less than 22 m/sec. Mercury emissions from stack may also monitored on periodic basis.	CPCB/CEA direction. Complied. Stack Height is 275 meters. On-line continuous emission monitoring system (CEMS) has been installed for PM, SO ₂ & NOx. Monitoring of Hg in stack emission is also carried out through MoEFCC approved laboratory. The exit gas velocity is > 22m/sec. The Environment Monitoring report is enclosed herewith in Annexure 2 .
(v)	High Efficiency Electrostatic Precipitators (ESPs) shall be installed followed by installation of Bag Filter and it shall be ensured that particulate emission does not exceed 50 mg/Nm ³ .	Complied. High efficiency Electrostatic Precipitators (ESP) has been considered to meet revised emission standard of <50 mg/ Nm³ for PM. The monitoring report for stack emission is enclosed in Annexure 2 .

EC Compliance Report Page 1 of 14

1370 MW (2x685 MW) Coal Based Thermal Power Plant

SI. No.	Conditions of EC	Compliance Status
(vi)	Adequate dust extraction system such as cyclones. bag filters and water spray system in dusty areas such as in coal handling and ash handling points, transfer areas and other vulnerable dusty areas shall be provided.	Complied. Dust extraction system has been installed in coal crusher, AHP & coal bunkers. Dust suppression system through dry fog method has been installed at coal conveyor transfer points. Water spray system has also been installed in coal yards for dust suppression.
(vii)	Sulphur and ash contents in the coal to be used in the project shall not exceed 0.5 % and 34 % respectively at any given time. In case of variation of coal quality at any point of time fresh reference shall be made to MOEF for suitable amendments to environmental clearance condition wherever necessary.	Being Complied. Sulphur and Ash content in Coal is well within the stipulated norms i.e., below 0.7% & 34% for Sulphur and Ash respectively.
(viii)	Transport of coal to the plant site shall be strictly by rail. The project proponent shall therefore immediately take up the matter with the Railways. Status of implementation shall be submitted to the Regional Office of the Ministry from time to time.	Complied. The transportation of Coal through Rail is already started. Avenue plantation all along the road & plant has already been done. Compliance status of conditions mentioned in Environmental Clearance and it's amendments has also kept in public domain at the website of APL https://www.adanipower.com/Downloads
(ix)	Existing de-generated water bodies (if any) within 5.0 Km of the site shall be regenerated at the project proponent's expenses in consultation with the state govt.	Complied. REL has regenerated around 6 numbers of Water bodies in nearby villages including 2 numbers of ponds are deepened and beautification has been done in consultation with state government.
(x)	The proponent shall sponsor a detailed study regarding water availability in Mahanadi River for all competing sources such as drinking, agriculture, industrial, minimum flow of water in the river during the lean season etc. through institutions like IIT, Delhi/IIT Roorkee. The draft terms of reference shall be submitted within three months which shall be finalized by the Expert Appraisal Committee. The preliminary report on the above study shall be submitted within one year.	Water allocation is from Mahanadi River and maintained by WRD, Chhattisgarh. REL has no role in regulating the water flow downstream & distribution.
(xi)	The project proponent shall undertake proactive water harvesting measures and water storage for a larger period not less than 30 days storage shall be developed. The rainwater harvesting system shall be put in place before commissioning of the plant. Central Groundwater Authority. Board shall be consulted for finalization of	Rainwater harvesting pond established within Plant premises Raikheda and photographs of the same is attached as Annexure 3 .

EC Compliance Report Page **2** of **14**

1370 MW (2x685 MW) Coal Based Thermal Power Plant

SI. No.	Conditions of EC	Compliance Status
	appropriate rainwater harvesting technology design within a period of three months from the date of this clearance and details shall be furnished. The design of rainwater harvesting shall comprise of rainwater collection from the built up and open area in the plant premises. Action plan and road map for implementation shall be submitted to the Ministry within six months.	
(xii)	Hydrogeology in and around the project area shall be reviewed annually from an institute. organization of repute to assess impact of surface water and ground regime (especially around ash dyke). In case and deterioration is observed specific mitigation measures shall be undertaken and reports. data of water quality monitored regularly and maintained shall be submitted to the Regional Office of the Ministry.	The Hydrogeological Investigation Report has been carried out and report submitted along with compliance report for the period of April'2020 to September'2020. Periodic review of Hydrogeology is being carried out and Hydrogeology study for the year 2022 (pre & post monsoon) is proposed to conduct and the report will be submitted along with coming compliance report.
(xiii)	No ground water shall be extracted for use in operation of the power plant even in lean season.	Being Complied. Ground water is not proposed
(xiv)	No water bodies (including natural drainage system) in the area shall be disturbed due to activities associated with the setting up. operation of the power plant.	Complied. No water bodies have been disturbed during construction activity.
(xv)	Water requirement shall be optimized to around 32 MCM and shall accordingly adopt higher COC of at least not less than 5.0.	Complied. Water requirement is being restricted to 25 MCM. Cycles Of Concentration (COC) is maintained more than 5 at Cooling water system, Cooling water analysis report for the month of March 2022 is a enclosed as Annexure 4.
(xvi)	Minimum required environmental flow suggested by the Competent Authority of the State Govt. shall be maintained in the Channel. Rivers (as applicable) even in lean season.	by reusing and recycling system, the water allotment has been reduced from 37 to 25 MCM per annum by Water Resource Department, Government of Chhattisgarh
(xvii)	Regular monitoring of ground water level shall be carried out by establishing a network of existing wells and constructing new piezometers. Monitoring around the ash pond area shall be carried out particularly for heavy metals (Hg, Cr, As, Pb) and records maintained and submitted to the Regional Office of this Ministry. The	Complied. Six nos. piezometric wells constructed around periphery of the ash pond for ground water monitoring. Seasonal monitoring of ground water level and quality is being done and monitoring data is being submitted to the MOEF, CPCB & CECB regularly.

EC Compliance Report Page **3** of **14**

1370 MW (2x685 MW) Coal Based Thermal Power Plant

SI. No.	Conditions of EC	Compliance Status
(xviii)	data so obtained should be compared with the baseline data so as to ensure that the ground water quality is not adversely affected due to the project Monitoring surface water quality in the region shall also be regularly conducted and records maintained. The monitored data shall be submitted to the Ministry regularly. Further, monitoring points shall be located between the plant and drainage in the direction of flow of ground water and records maintained. Monitoring for heavy metals in ground water shall be undertaken.	The ground water analysis data is enclosed as Annexure 2. Complied. Seasonal monitoring of Surface water is being done. The monitored data is being submitted to MOEF, CPCB & CECB regularly. The surface water analysis data is attached in Annexure 2.
(xix)	Additional soil for levelling of the proposed site shall be generated within the sites (to the extent possible) so that natural drainage system of the area is protected and improved.	Complied.
(xx)	The project proponent shall undertake measures and ensure that no fugitive fly ash emissions take place at any point of time.	Complied. All the preventive measures have been ensured to restrict fugitive emission from fly ash.
(xxi)	Utilization of 100% Fly Ash generated shall be made from 4th year of operation. Status of implementation shall be reported to the Regional Office of the Ministry from time to time.	Complied. Fly ash is being supplied to nearest cement industries, brick manufacturer and for road construction activities. Fly Ash generation and utilization details is enclosed Annexure 5
(xxii)	Fly ash shall be collected in dry form and storage facility (silos) shall be provided. Unutilized fly ash shall be disposed off in the ash pond in the form of slurry form. Mercury and other heavy metals (As, Hg, Cr, Pb etc.) will be monitored in the bottom ash as also in the effluents emanating from the existing ash pond. No ash shall be disposed off in low lying area.	 Being Complied. Fly ash is being collected in dry form and unutilized fly ash is being disposed in dedicated ash storage ponds. As per MoEFCC Office Memorandum dated 28th August 2019, utilization of fly ash in low lying areas has been permitted and the existing condition in Environmental Clearance may stand replaced, accordingly organization has started utilization of fly ash in low lying areas and land reclamation. Mercury and heavy metals are being monitored in bottom ash. No effluent is emanated from ash pond.
(xxiii)	Ash pond shall be lined with HDPE/LDPE lining or any other suitable impermeable media such that no leachate takes place at any point of time. Adequate safety measures shall also be implemented to	Complied. Ash ponds is constructed with LDPE/HDPE & in the way that no leachate takes place any point of time.

EC Compliance Report Page **4** of **14**

1370 MW (2x685 MW) Coal Based Thermal Power Plant

SI. No.	Conditions of EC	Compliance Status
140.	protect the ash dyke from getting breached.	
(xxiv)	For disposal of Bottom Ash in abandoned mines (if proposed to be undertaken) shall be done after obtaining due permission from DGMS and after ensuring that the bottom and sides of the mined-out areas are adequately lined with clay before Bottom Ash is filled up. The project proponent shall inform the State Pollution Control Board well in advance before undertaking the activity.	Noted & Compliance assured.
(xxv)	Green Belt consisting of 3 tiers of plantations of native species around plant and at least 75 m width shall be raised. Tree density shall not less than 2500 per ha with survival rate not less than 80 %.	Complied. Plantation / Greenbelt development is being developed as per guidelines & in consultation with forest department for local species. Greenbelt Report is enclosed as Annexure 6
(xxvi)	At least three nearest village shall be adopted and basic amenities like development of roads, drinking water supply, primary health centre, primary school etc shall be developed in coordination with the district administration.	Being complied. The Company undertakes various CSR activities as per framework of CSR Rules under the Companies Act. Community services in three nearby villages namely Raikheda, Chicholi & Gaitera is conducted with focus and Sontara, Gaurkheda and Murra village area also covered. The outreach is also expanded to other nearby villages namely Khamariya, Konari, Tulsi, Tarashiv, Bartori, Chatod and Samoda. The thematic area of work in villages is improving quality of education, access of health care and sanitation, empowerment and livelihood thought SHGs, individual income generation & community vocational training centre and community development. Annual CSR Report is enclosed (April 2021 – March 2022) as Annexure 7
(xxvii)	The project proponent shall also adequately contribute in the development of the neighbouring villages. Special package with implementation schedule for providing potable drinking water supply in the nearby villages and schools shall be undertaken in a time bound manner.	Being complied. The Company is undertaking CSR activities within 10 km radius area with focus on nearby villages and Railway siding villages namely Sontara, Gaurkheda, Khamariya, Konari Murra, Tulsi, Tarashiv, Bartori, Chatod located on western and northern boundary of the proposed plant. The development work in progress & CSR implemented in planned and time bound manner.
(xxviii)	A time bound implementation of the CSR shall be formulated within six months and submitted to the Ministry. While identifying CSR activities it shall be ensured that need based assessment for the nearby villages within study area shall	Being complied. CSR Plan for the villages is made as per local need and CSR activities are identified by Social work professionals employed exclusively for CSR through the company in consultation with communities and their representatives. Poorest of the poor families are

EC Compliance Report Page **5** of **14**

1370 MW (2x685 MW) Coal Based Thermal Power Plant

SI. No.	Conditions of EC	Compliance Status
	be conducted to study economic measures with action plan which can help in upliftment of poor section of society. Income generating projects consistent with the traditional skills of the people shall be undertaken. Development of	identified basing village Panchayats statistics and special interventions have been planned for their upliftment. Separate budget has been allocated for community development activities with income generation
	fodder farm, fruit bearing orchards, vocational training etc. can form a part of such programme. Company shall provide separate budget for community development activities and income generating programmes. Vocational training programme for possible self-employment and jobs shall be imparted to identify villagers free of cost.	activities. Vocational training is being provided to youth for self-employment free of cost. We have started Pratibha Centre for local youths. To increase access of youth to educational and employment opportunities through helping them become aware of and to prepare for these. To prepare youth to become self-reliant through education and employment opportunities at Pratibha centers. Annual CSR Report (April 2021 – March 2022) with details is enclosed as Annexure 7
(xxix)	An amount of Rs 33.16 Crores shall be earmarked as one-time capital cost for CSR programme as committed by the project proponent. Subsequently a recurring expenditure of Rs 6.63 Crores per annum shall be earmarked as recurring expenditure for CSR activities. Details of the activities to be undertaken shall be submitted within six months along with road map for implementation.	Time bound implementation of CSR activities have been carried out & CSR budget has earmarked for CSR activities being implemented in nearby project villages. Annual CSR Report (April 2021 – March 2022) with details is enclosed as Annexure 7
(xxx)	It shall be ensured that in-built monitoring mechanism for the schemes identified is in place and annual social audit shall be got done from the nearest government institute of repute in the region. The project proponent shall also submit the status of implementation of the scheme from time to time	Complied. Social Audit has been carried out by Indian Institute of Social Welfare and Business Management, Kolkata. The same is submitted to ministry along with previous compliance report.
	General Conditions:	
(i)	The treated effluents conforming to the prescribed standards only shall be recirculated and reused within the plant. Arrangements shall be made that effluents and storm water do not get mixed.	Complied. The treated effluents conforming to the prescribed standards are being re-circulated and reused within the plant. Plant layout has been designed so that effluents and storm water do not get mixed. The ETP analysis report is enclosed as Annexure 8 .
(ii)	A sewage treatment plant shall be provided (as applicable) and the treated sewage shall be used for raising greenbelt plantation.	Complied. A well-equipped Sewage Treatment Plant is installed and commissioned within premises to ensure quality of sewerage.

EC Compliance Report Page **6** of **14**

1370 MW (2x685 MW) Coal Based Thermal Power Plant

SI.	Ocadibina of FO	Oamaliaaaa Shahua
No.	Conditions of EC	Compliance Status
(iii)	Adequate safety measures shall be provided in the plant area to check minimize spontaneous fires in coal yard, especially during summer season. Copy of these measures with full details along with location plant layout shall be submitted to the Ministry as well as to the Regional	Complied. Drawings & other details are already submitted to the MoEFCC, Delhi as well as Regional Office of MoEFCC. Details of firefighting equipment and their respective locations (Deluge Valve) installed at BTG & BOP areas at REL plant site are attached as Annexure 9 .
	Office of the ministry.	
(iv)	Storage facilities for auxiliary liquid fuel such as LDO and/ HFO/LSHS shall be made in the plant area in consultation with Department of Explosives, Nagpur. Sulphur content in the liquid fuel will not exceed 0.5%. Disaster Management Plan shall be prepared to meet any eventuality in case of an accident taking place due to storage of oil.	License for storage facility of LDO/HFO (auxiliary liquid fuel) obtained from Petroleum & Explosive Safety Organization (PESO) is enclosed as Annexure 10 . Sulphur content in the liquid fuel well within 0.5%. Disaster Management Plan also is in place.
(v)	First Aid and sanitation arrangements shall be made for the drivers and other contract workers during construction phase.	Complied.
(vi)	Noise levels emanating for turbines shall be so controlled such that the noise in the work zone shall be limited to 85 dBA from the source. For people working in the high noise area, requisite personal protective equipment like earplugs/earmuffs etc. shall be provided. Workers engaged in noisy areas such as turbine area, air compressors etc. shall be periodically examined to maintain audiometric record and for treatment for any hearing loss including shifting to non-noisy, less noisy areas.	Complied. Engineering control for noise such as acoustic enclosure, silencer have been installed in the turbine. Other than engineering controls, PPEs like earplugs, earmuffs etc. are also provided to workers in high noise area. Noise level monitoring report is enclosed as Annexure 2.
(vii)	Regular monitoring of ambient air ground level concentration of SO ₂ , NOx, PM _{2.5} & PM ₁₀ and Hg shall be carried out in the impact zone and records maintained. If at any stage these levels are found to exceed the prescribed limits, necessary control measures shall be provided immediately. The location of the monitoring stations and frequency of monitoring shall be decided in consultation with SPCB. Periodic reports shall be submitted to the Regional Office of this Ministry. The data shall also be put on the website of the company.	Complied. We installed three nos. of stationary AAQMS station at periphery of the plant for Ambient air quality monitoring. Environment Monitoring Data as part of the sixmonthly compliance is being submitted to MoEFCC and is also made available at company's website. https://www.adanipower.com/Downloads The ambient air quality monitoring report is enclosed Annexure 2.

EC Compliance Report Page **7** of **14**

1370 MW (2x685 MW) Coal Based Thermal Power Plant

SI. No.	Conditions of EC	Compliance Status
(viii)	Provision shall be made for the housing of construction labor (as applicable) within the site with all necessary infrastructure and facilities such as fuel for cooking, mobile toilets, mobile STP, safe drinking water, medical health care, crèche etc. The housing may be in the form of temporary structures to be removed after completion of the project.	Complied.
(ix)	The project proponent shall advertise in at least two local newspapers widely circulated in the region around the project. one of which shall be in the vernacular language of the Quality concerned within seven days from the date of this clearance letter, informing that the project has been accorded environmental clearance an copies of clearance letter are available with the State Pollution Control Board/Committee and may also be seen at Website of the Ministry of environment and Forests at <a downloads"="" href="http://example.com/htt</td><td>Copies of the advertisement published in local daily Newspapers after obtaining EC and relevant amendments are attached as Annexure 11.</td></tr><tr><td>(x)</td><td>A copy of the clearance letter shall be sent by the proponent to concerned Panchayat, Zilla Parisad, Municipal Corporation, urban local Body and the Local NGO, if any, from whom suggestions, representations. If any, receive while processing the proposal. The clearance letter shall also be put on the website of the Company by the proponent.</td><td>Complied. The environment clearance letter is available at website of Adani Power. https://www.adanipower.com/Downloads	
(xi)	An Environmental Cell comprising of at least one expert in environmental science. engineering, occupational health and social scientist, shall be created at the project site itself and shall be headed by an officer of appropriate superiority and qualification it shall be ensured that the Head the Cell shall directly report to the head of the organization, and he shall be held responsible for implementation of environmental regulations and social impact improvement, mitigation measures.	Complied. We have well-established Environment Management Dept. headed by a competent experienced Manager with relevant academic qualification supported by Environmental Engineers, Chemist & Horticulturist. Organization Chart of Environment Dept is enclosed as Annexure 12.
(xii)	The proponent shall upload the status of compliance of the stipulated environmental clearance conditions, including results of monitored data on their website and shall update the same periodically. It shall simultaneously be sent	Complied. Display board has already been installed at main gate of TPP. Environment compliance report will be uploaded in company website.

EC Compliance Report Page **8** of **14**

1370 MW (2x685 MW) Coal Based Thermal Power Plant

SI. No.	Conditions of EC	Compliance Status
	to the Regional Office of MOEF, the respective Zonal Office of CPCB and the SPCB. The criteria pollutant levels namely SPM, RSPM (PM2.5 & PM10), SO2, NOX (ambient levels as well as stack emissions) shall display at a convenient location near the main gate of the company in the public domain.	www.adanipower.com/Downloads
(xiii)	The environment statement for each financial year ending 31 March in Form- V as is mandated to be submitted by the project proponent to the concerned: State Pollution Control Board as prescribed under the Environment (Protection) Rules, 1986, as amended subsequently, shall also be put on the website of the company along with the status of compliance of environmental clearance conditions and shall also be sent to the respective Regional Offices at the Ministry.	Complied. The Environmental Statement Report for the period FY: 2020-21 in prescribed format (Form V) has already been submitted to CECB, Raipur vide Letter No, REL/ENV/20-21/139 dated 14 th September 2021.
(xiv)	The project proponent shall submit six monthly reports on the status of the implementation of the stipulated environmental safeguards to the Ministry of environment and Forests, its Regional Office, Central Pollution Control Board and State Pollution Control board. The project proponent shall upload the status of compliance of the environment of the environmental clearance conditions on their website and update the same periodically and simultaneously send the same by e-mail to the Regional Office, Ministry of Environment and Forests.	Being Complied. Six monthly compliance report is being submitted to MoEFCC, CPCB & CECB regularly. Compliance status updated on company's website. www.adanipower.com/Downloads Compliance report for the period of April 2021 - September 2021 has been already submitted to your good office vide letter no.: Ref: REL/TPP/EMD/MoEF/EC/302/11/21 Date: 23.11.2021
(xv)	Regional Office of the Ministry of Environment, forest and climate change will monitor the implementation of the stipulated conditions. A complete set of documents including environmental impact Assessment Report and Environment Management Plan along with the additional, information submitted from time to time shall be forwarded to the regional office for their use during monitoring. Project proponent will upload the compliance status in their website and update the same from time to time at least six-monthly basis Criteria pollutants levels including NOX (from stack & ambient air)	Being Complied. EIA & EMP report with all necessary document with information is already submitted to RO, MoEFCC and CECB.

EC Compliance Report Page **9** of **14**

1370 MW (2x685 MW) Coal Based Thermal Power Plant

SI.	Conditions of EC	Compliance Status
No.		Compilance Scaces
	shall be displayed at the main gate of the power plant.	
(xvi)	Separate funds shall be allocated for implementation of environmental, protection measures along with item-wise break-up. These cost shall be included as part of the project cost. The funds earmarked for the environment protection measures shall not be diverted for other purposes and year-wise expenditure should be reported to the Ministry.	Complied. Separate fund has been already allocated for environmental protection
(xvii)	The project authorities shall inform the Regional Office as well as the Ministry regarding the date of financial closure and final approval of the project by the concerned authorities and the date of start of land development work a commissioning of plant.	Complied. Financial Closure granted on 10 th Dec'10. The Project development started after receiving Consent to establish dated 13 th Jun'11.
(xviii)	Full cooperation shall be extended to the Scientists/Officers from the Ministry Regional Office of the Ministry at Bangalore/CPCB/SPCB who would be monitoring the compliance of environmental status.	Noted. Full co-operation will be extended.
Condit	ions of Amended EC dated 13.06.2013	
(v)	High Efficiency Electrostatic Precipitators (ESPs) shall be installed and it shall be ensured that particulate emission does not exceed 50 mg/Nm3"	Complied. High efficiency Electrostatic Precipitators (ESP) has been considered to meet revised emission standard of <50 mg/ Nm³ for PM.
		The monitoring report for stack emission is enclosed in Annexure 2 .
(xxxi)	The GCV of the imported coal from South Africa shall not be less than 4911 Kcal/kg and the ash and sulphur contents shall not exceed the limits stated under: Ash contents: 33.7% Sulphur contents: 0.7%	100% domestic Coal sourced from tolling linkage and open market/E-Auction. Talabira-1 Mine is not under mining operation as Mining Plan was expired and the revised mining plan is due for approval. Sulphur and Ash content in Coal being used in project as fired coal is ensured within prescribed standards of 0.7% Sulphur content and within 34%. Ash content are within prescribed limits of MoEFCC and CECB.
		As per in-house Proximate analysis results of feed coal. The characteristic of feed coal is in following range: -Total Moisture : 12.36% to 17.32% -Gross Calorific Value : 3600 to 4000 Kcal/kg -Ash (%) : 33.51 to 37.01 % -Volatile Matter : 16.17 to 20.50 % -Fixed Carbon : 21.12 to 32.22% -Sulphur (%) : Less than 0.7%

EC Compliance Report Page **10** of **14**

1370 MW (2x685 MW) Coal Based Thermal Power Plant

SI.	Conditions of EC	Compliance Status
No.	Conditions of EC	Compliance Status
(xxxii)	A long-term study of radio activity and heavy metals contents on coal to be used shall be carried out through a reputed institute. Thereafter mechanism for an inbuilt continuous monitoring for radio activity and heavy metals in coal and fly ash (including bottom ash) shall be put in	Radioactive (U238 & Th232) analysis report and Heavy metal analysis report of Coal is enclosed as Annexure 13 & Annexure 14.
	place.	
(xxxiii)	Continuous monitoring for heavy metals in and around the ash pond area shall be carried out through reputed institutes like IIT, Kanpur and records/ data maintained.	Chemical Analysis report comprising Heavy metal analysis in Pond water for the month of March 2022 is attached as Annexure 15
Conditi	ons of Amended EC Extension dated 18.11.2	014
(i)	The coal transportation by road shall be	Complied.
	through mechanically covered trucks to the extent feasible, else, shall be through tarpaulin covered trucks.	The transportation through Rail is already started
(ii)	Avenue plantation of 2/3 rows all along the road shall be carried out by the project proponent at its own expenses in consultation with the State Government Authorities.	Complied. Avenue plantation all along the Road and inside the plant premises developed
(iii)	Periodic maintenance of the road shall be done by the project proponent at its own expenses and shall facilitate the traffic control on the road in consultation with the State Government Authorities.	Complied. The Coal transportation through rail has been started. Avenue plantation all along the road has already been done inside the plant premises.
(iv)	The PP shall advertise in the newspaper and place on the website, the amendment issued by the Ministry for public information.	Complied. Advertisement has been published in local daily News Papers & details submitted with previous compliance report. Original Env. Clearance along with its amendment from time to time has been kept in public domain at the website of holding company https://www.adanipower.com/Downloads
(xxxiv)	Harnessing solar power within the premises of the plant particularly at available rooftops shall be undertaken and status of implementation shall be submitted periodically to the Regional Office of the Ministry.	Complied. The feasibility study has been done & the work is awarded to M/s Mundra Solar PV Limited (MSPVL).
(xxxv)	Green belt shall also be developed around the Ash Pond over and above the Green Belt around the plant boundary.	Complied. Greenbelt development report is attached as Annexure 6.
(xxxvi)	The project proponent shall formulate a well-laid Corporate Environment Policy, identify and designate responsible officers at all levels of its hierarchy for ensuring adherence to the policy and compliance	REL has implemented ISO 14001:2015 under Integrated Management System consist of Environment, Health & Safety, Quality and Energy Management Systems.

EC Compliance Report Page **11** of **14**

1370 MW (2x685 MW) Coal Based Thermal Power Plant

	SI.				
SI. No.	Conditions of EC	Compliance Status			
	with the conditions stipulated in this clearance letter and other applicable environmental laws and regulations.	of REL comprising policy of Environmental protect by deployment of environmentally sound pract with sustainable technologies attached as Annex 16 .			
Conditi	ons of Amended EC Extension dated 04.02.	2015			
(i)	Sulphur and ash contents in the coal to be	Being Complied.			
	used in the project shall not exceed 0.7 %	Sulphur and Ash content in coal being used in project			
	and 34% respectively for at any given time.	as fired coal is ensured within prescribed standards			
	In case of variation of coal quality at any point of time, fresh reference shall be				
	made to the Ministry for suitable amendments to environmental clearance condition wherever necessary.	are within prescribed limits of MoEFCC and CECB.			
(ii)	The PP shall advertise in the local	Complied.			
	newspapers and place on the website, the proposed amendment for public information.	Advertisement published in local daily Newspapers after obtaining EC and relevant amendments are attached as Annexure 11 .			
Conditi	tions of Amended EC Extension dated 09.12.2015				
(i)	The Sulphur and ash contents in the coal shall not exceed 0.7 % and 34% respectively. In case of variation of coal quality at any point of time, fresh reference shall be made to the Ministry for consideration.	Being Complied. Sulphur and Ash content in coal being used in project as fired coal is ensured within prescribed standards of 0.7% Sulphur content and within 34%. Ash content are within prescribed limits of MoEFCC and CECB.			
(ii)	The PP shall advertise in the local leading newspapers and place on the website, the proposed amendment of EC (after receipt from Ministry) for change in source of coal for public information.	Complied. Scan copies of the advertisement published in local daily Newspapers after obtaining EC and relevant amendments are attached as Annexure 11.			
E	amendment - MoEF&CC notification vide l	etter number S.O. 1561 (E) dated 21st May, 2020			
SI. No.	Condition of Notification	Compliance Status			
1)	Setting up technology solution for emission norms i) Compliance of specified emission norms for Particulate Matter, as per extent notifications and instructions of Central Pollution Control Board, issued from time to time.	 i) Technology solutions are being implemented for mitigating fugitive emissions of Particulate Matter. The Dust Extraction (DE) type dust control system is provided for controlling fugitive dust emissions from dust generation points of coal handling system. Bag filter type dust extraction system with reversable pulse jet cleaning arrangement with fan, bag filter and stacks are provided at coal crusher house. Different types of dust suppression system and water sprinkling arrangements are already 			

EC Compliance Report Page **12** of **14**

1370 MW (2x685 MW) Coal Based Thermal Power Plant

SI. No.	Conditions of EC	Compliance Status
140.		 installed at various probable fugitive dust generation points. Plain water dust suppression for wagon tippler complex. Plain water dust suppression for Coal stockpile. Pre-wetting system for Wagon Tripler. Dry Fog dust suppression for all Transfer points.
	ii) In case of washeries, middling and rejects to be utilized in FBC (Fluidised Bed Combustion) technology based thermal power plant. Washery to have linkage for middling and rejects in Fluidised Bed Combustion plants.	 Detailed specifications of DE System (Bag filters) installed at REL Plant site are attached as Annexure 17. ii) Super Thermal Power Plant.
2)	Management of Ash Ponds	Noted & being complied.
	i) The thermal power plants shall comply with conditions, as notified in the Fly Ash notifications issued from time to time, without being entitled to additional capacity of fly ash pond (for existing power generation capacity) on ground of switching from washed coal to unwashed coal.	i) Fly ash is being supplied to nearest cement industries and brick manufacture. Fly Ash generation and utilization is regularly submitted to MoEFCC, CPCB, CEA & CECB. Details is enclosed as Annexure 5 .
	ii) Appropriate Technology solutions shall be applied to optimise water consumption for Ash management.	ii) Water requirement is being restricted to 25 MCM. Cycles Of Concentration (COC) is maintained more than 5 at Cooling water system. Cooling water analysis report for the month of March
	iii) The segregation of ash may be done at the Electro- Static Precipitator stage, if required, based on site specific conditions, to ensure maximum utilisation of fly ash	2022 is attached as Annexure 4. iii) Noted & being complied
	iv) Subject to 2(i) above, the thermal power plants to dispose fly ash in abandoned or working mines (to be facilitated by mine owner) with environmental safeguards.	iv) Noted & will be complied as & when fly ash is disposed in abandoned or working mines

EC Compliance Report Page **13** of **14**

1370 MW (2x685 MW) Coal Based Thermal Power Plant

SI. No.	Conditions of EC	Compliance Status
3)	i) Coal transportation may be undertaken by covered Railway wagon (railway wagons covered by tarpaulin or other means) and/or covered conveyor beyond the mine area. However, till such time enabling Rail transport/conveyer beyond infrastructure is not available, road transportation may be undertaken in trucks, covered by tarpaulin or other means. ii) It shall be ensured by the thermal power plant that a) Rail siding facility or conveyer facility is set up at or near the power plant, for transportation by rail or conveyor; and	 i) Noted & being complied. Rail siding facility has been made operational & Coal is being transported through covered rail wagons ii) a) Rail siding facility has been made operational & coal is being transported through covered rail wagons
	b) If transportation by rail or conveyor facility is not available, ensure that the coal is transported out from the Delivery Point of the respective mine in covered trucks (by tarpaulin or other means), or any mechanized closed trucks by roads.	b) Not applicable as Rail siding facility has been made operational & coal is being transported through covered rail wagons

EC Compliance Report Page **14** of **14**



Vision Document

Raipur Energen Limited, a subsidiary of Adani Power vision is to be a world class leader in businesses that enrich lives and contribute to nations in building infrastructure through sustainable value creation.

Our values, 'Courage, Trust and Commitment', enable us to give back to the society by creating sustainable business value.

Courage: we shall embrace new ideas and businesses

Trust: we shall believe in our employees and other stakeholders

Commitment: we shall stand by our promises and adhere to high standard of business

Grow with Goodness- Scale denotes growth. To us, scale is not just about the businesses we are in. It is also about the influence and the change we can spur, our lives we can touch, the communities we can enrich, the businesses we can propel, and the future we can inspire. We have been able to disseminate this goodness by leveraging the size of our operations in multiple nation-critical sectors. We have consciously extended our scale to help India meet its infrastructure development requirements and ensure improved quality of life.

Adani Power Limited (APL), a part of the diversified Adani Group, is the largest private thermal power producer in India. We have a power generation capacity of 12,450 MW comprising thermal power plants in Gujarat, Maharashtra, Karnataka, Rajasthan, and Chhattisgarh and a 40 MW solar power project in Gujarat.

3rd Quarterly Environmental Monitoring Report



Submitted To:

M/s Raipur Energen Limited
Formerly GMR Chhattisgarh Energy Ltd.

Village: Raikheda, Block-Tilda, Dist.-Raipur (Chhattisgarh)

Conducted by:

M/s Vardan EnviroLab Plot no. 82A, Sector-5, IMT Manesar, Gurugram (Haryana)

(Recognized by MoEF & CC, NABL Government of India)

PREFACE

The growing concern for environmental protection and the passing of various environmental legislations have increused the responsibilities of Ministry of Environment, Forests & Climate Chang, Pollution Control boards in many folds. Besides enforcing the various environmental legislations MoEF&CC, CPCB & SPCB strive to propagate the necessity ownereness regarding the various legal provisions and environmental protection measures in the country.

Electric Power scenario has occupied a significant place in the development program of the country. Development and environment can neither be separated nor ignored. In fact, they are complimentary to each other. These issues have become a concern of the community, particularly the environment impact due to industries in the developing countries.

However, the prerequisite for sustainable development is judicious planning of environmental status, likely impacts of the approach adopted on the environment including inhabitants of the locality, availability of the eco-friendly technology, emerging waste disposal and waste utilization processes, techniques of land reclamation for the restoration of aesthetic beauty and soon.

M/s Raipur Energen Limited, Formerly GMR Chhattisgarh Energy Ltd. Village: Raikheda, Block-Tildo, Dist.-Raipur (Chhattisgarh), India, has engaged M/S Vardan EnviroLab, Gurugram, (HR) to provide Environmental Services in respect of ambient uir quality manitoring, stack emission, noise level monitoring & Sampling and Analysis of ground water quality, surface water quality, treated effluent sewage, effluent water from ETP, and soil for Raipur Energen Limited, Raipur district of Chhattisgarh, as per guidelines of MoEF & CC and CPCB Gazette notification.

M/S Vardan EnviroLab, Gurugram, (HR) has deployed entirely its own personnel, facilities and expertise for doing this service. Sampliag / Monitoring Stations were identified by the Environmental Officer of Raipur Energen Limited, Raipur, The samples were analyzed **partly** at site and partly at aur MoEF Recognized laboratory situated at Gurugram (HR).

This report presents the data generoted for the period from 14th December 2021 to 16th December 2021, i.e. for Third quarter which includes sampling locations, Methodology, testing procedure and compilation for the Environmental parameters i.e. Air, Water, Soil & Noise with a view to evaluate the impact due to the thermal power plant activities.

Daring the course of our operations for the above task, the stoff and management of Raipur Energen Limited,, were extremely co-operative. We are grateful to them for their invaluable support and assistance rendered to us during the course of the sampling and manitoring.

Date: 28 12 2021



3rd Quarterly Environmental Monitoring Report

INDEX

Sr.No.	Contents	Page No.
1.0	Introduction	3
2.0	Project Profile	4
2.1	Topography and Drainage	4
2.2	Location	4
2.3	Climate	4
2.4	Communication	4
2.5	Location Map	5
3.0	Scope of Study and Methodology	6
3.1	Scope of Study	6
3.2	Methodology	6
3.2.1	Air Environment	6
3.2.2	Water Environment	6
3.2.3	Noise Environment	7
3.2.4	Soil	7
4.0	Sampling Location Map and Analysis Reports	8
4.1	Ambient Air Quality Monitoring	9 to 13
4.2	Noise Level Monitoring	14 to 22
4.3	Ground water Quality Analysis	23 to 38
4.4	Surface water Quality Analysis	39 to 51
4.5	Soil Quality Analysis	52-57
4.6	Waste Water Sample Analysis Report	58-60
4.7	Stack Emission Analysis	61-64
5.0	Conclusion	65
5.1	Air Environment	65
5.2	Water Environment	65
5.3	Noise Environment	65

Chapter - 1.0

INTRODUCTION

M/s Raipur Energen Limited., a subsidiary of Adani Power, is a power generation company based at Raipur in the State of Chhattisgarh. Raipur Energen Limited., has commissioned its Thermal Power Plant 1370 MW (2x685 MW) Unit at Village Raikheda, Block -Tilda, Dist-Raipur, Chhattisgarh (India).

Raipur Energen Limited., is also committed towards the environment and the community it operates in. It has successfully implemented several community welfare schemes in the field of livelihood, infrastructure, community health and education which has so far benefited over 60,000 people from close to 75 villages.



Figure No.1. Raipur Energen Limited.

Chapter - 2.0

PROJECT PROFILE

2.1 Topography & Drainage

Topography of this area is generally undulating. The area is drained by Raikheda Talab approximately 2.5 km, away from plant in SW direction and Bangoli dam approximately 2 km, away from plant in SW direction. Mura Talab approximately 5 km, away from plant in South direction. Chhicholi Talab approximately 2 km, away from plant in East direction.

2.2 Location

Plant is bounded by Northern Latitudes of 21° 26′ 23″ to 21° 27′ 48″ and Eastern Longitude of 81° 50′34.6″ to 81° 52′08.5″. This area falls in the survey of India top sheet no. 64 G/14, 64 G/15 in parts(1:50000 Scale) The location of the Plant area is shown in Fig. No. 2

2.3 Climate

The climate of the area is Sub-tropical type. It is in the zone of humid tropic climate where temperature and humidity of air are very high. The temperature varies from the minimum - maximum temperature range between 29.5°C - 49 °C in summer, and 8°C - 25 °C in winter. The humidity varies from 35% to 82%. The annual average rainfall in the area is about 1300 mm.

2.4 Communication

The nearest railway station is Tilda, which is at a distance of ~ 14 Km towards West direction. The area is well connected with S.H. No. 9. Nearest Airport is Raipur ~ 32 km in SW direction. Nearest village is Raikheda ~ 1.5 km. in South direction and nearest town is Raipur ~ 31 km. in SW direction.

2.5 Location Map

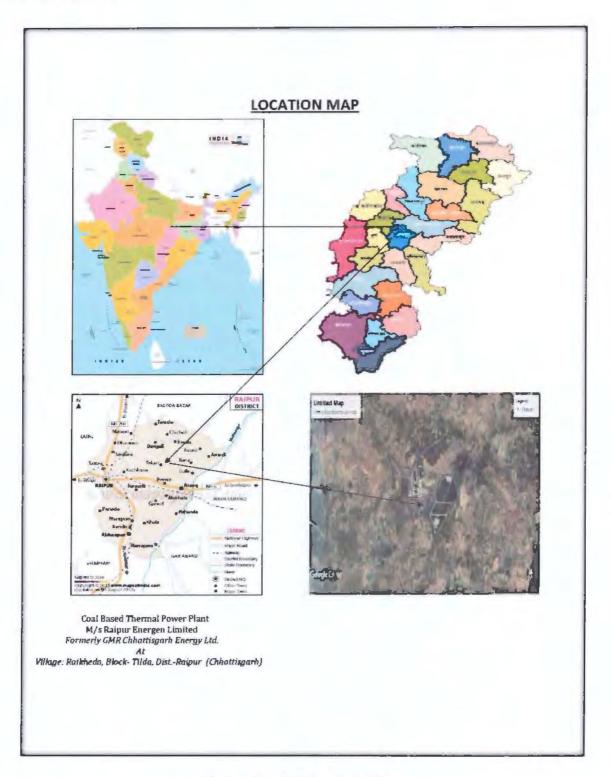


Figure No.2. Location Map

Chapter - 3.0

SCOPE OF STUDY ANDMETHODOLOGY

3.1 Scope of Study

The scope of study includes Environmental Services in respect of ambient air quality monitoring, noise level monitoring & Sampling and Analysis of ground water quality, surface water quality, treated effluent sewage, effluent water from ETP and soil.

3.2 Methodology

As mentioned in the scope of work covering the various Environmental components monitoring and sampling and its analysis was carried out on the basis of guidelines of Ministry of Environment Forest & Climate Control of Government of India & Chattisgarh State Pollution Control Board. Sampling procedure method reference and Analysis procedure method reference are mentioned in monitoring reports.

3.2.1 AmbientAirQualityMonitoring

The ambient air quality has been carried out at various sources of air pollution surrounding and in the Plant. The prime objective of the ambient air quality monitoring is to access the existing air quality of the area.

The ambient air quality monitoring was carried out for 24 hours at each station. At all stations SO_2 , NO_2 , PM_{10} , $PM_{2.5}$, CO and Mercury were monitored. All the samples collected were analyzed for quantitative analysis of various pollutants.

The ambient air quality sampling locations were identified by the Environmental Officer of Raipur Energen Limited.

3.2.2 Water Environment

The ground water samples, surface water samples were collected from selected locations in two liter sterilized plastic cans. These samples were analyzed as per IS 10500:2012. The domestic effluent and Industrial effluent samples were collected and analyzed for parameters: pH. Total suspended solids, Biochemical Oxygen Demand, Chemical Oxygen Demand and Oil & Grease.

Project Name: Raipur Energen Limited Formerly GMR Chhattisgarh Energy Ltd. Village: Raikheda, Block- Tilda, Dist.-Raipur (Chhattisgarh)

3rd Quarterly Environmental Monitoring Report

3.2.3 Noise Environment

Sound level meter was used to know the sound levels generated due to plant activities at different locations. The measurements were taken for Equivalent sound level over a time period for day and night which is expressed in dB(A).

3.2.4 Soil

The Soil samples were collected from selected locations. These samples were analyzed for Physico-Chemical parameters including heavy metals.

Chapter - 4.0

SAMPLING LOCATION MAP AND ANALYSIS REPORTS

4.1 Ambient Air Quality Monitoring



Figure No.3. Plan Showing Ambient Air Quality Location Map

Location Code: -

A1- Raikheda Village

A2- Mura Village

A3- Near Doosan

A4- Near STP

A5- Chicholi Chatamura Chock



Vardan EnviroLab

Laboratory: Plot No. 82A, Sector - 5, IMT Manesar, Gurugram - 122051 (Haryana) ISO 9001 | ISO 14001 | ISO 45001

Test Report

Sample Number:

Party

VEL/REL/AA/01

Name & Address of the

M/s Raipur Energen Limited

Formerly GMR Chhattisgarh Energy Ltd

Village- Raikheda, Block- Tilda, Dist-

Raipur Chhattisgarh

Report No.:

VEL/A/2112200027

Format No.:

7.8 F 01

Party Reference No.:

NIL

Report Date:

25/12/2021

Period of Analysis:

20/12/2021 to 25/12/2021

Receipt Date

20/12/2021

Sample Description:

Ambient Air Quality Monitoring

General Information:-

Sampling Location

Sample collected by Sampling Equipment used

Instrument Code

Latitude

Longitude

Meteorological condition during monitoring

Date of Sampling

Time of Sampling

Ambient Temperature (°C)

Surrounding Activity

Scope of Monitoring

Sampling & Analysis Protocol

Sampling Duration

Parameter Required

: Village-Raikheda (Near Ramesh House)

VEL Team

RDS &FPS

: VEL/RDS/FPS/01

: 26°48'43"

75°36'41"

: Clear sky

14/12/2021 to 15/12/2021

10:20 to 10:20 Hrs.

Min. 14°C, Max. 26 °C

Human, Vehicular & Other Activities

Regulatory Requirement

IS-5182 & CPCB Guidelines

: 24 hrs.

: As Per Work Order

S. No.	Parameter	Protocol	Result	Unit	NAAQS 2009
1.	Particulate Matter (PM _{2.5})	IS 5182 (P-24) -2019	35.65	μg/m3	60
2.	Particulate Matter (PM ₁₀)	IS: 5182 (P-23), 2006,RA, 2017	78.20	μg/m3	100
3.	Nitrogen Oloxide (NO2)	IS: 5182 (P-6), 2006 RA-2017	25.18	μg/m3	80
4.	Sulphur Dioxide (SO ₂)	IS: 5182 (P-2), 2001 RA-2017	11.63	μg/m3	80
5.	Ozone (as O3)	IS: 5182 (P-9), 1947 RA.2017	9.98	μg/m3	180.0
6.	Suspended Particulate Matter	IS: 5182 (P-4), 1999 RA.2014	189.11	μg/m3	600
7.	Mercury (Hg)	Methods Of air sampling and analysis 3rd ed,1988,method No.317	BDL(*DL0.001)	ng/m3	

BDL*(Below Detection Limit) ** (DL Detection Limit)

(Checked By)

(Authorized Signatory)



Laboratory: Plot No. 82A, Sector - 5, IMT Manesar, Gurugram - 122051 (Haryana) ISO 9001 | ISO 14001 | ISO 45001

Test Report

Sample Number:

VEL/REL/AA/02

Name & Address of the Party

Sample Description:

M/s Raipur Energen Limited

Formerly GMR Chhattisgarh Energy Ltd

Village- Raikheda, Block- Tilda, Dist-

Ambient Air Quality Monitoring

Raipur Chhattisgarh

Report No.:

VEL/A/2112200028

Format No.:

7.8 F 01

Party Reference No.:

NIL

Report Date:

25/12/2021

Period of Analysis:

20/12/2021 to 25/12/2021

Receipt Date

20/12/2021

CHARLES OF MALL TOWN

General Information:-Sampling Location Sample collected by

Sampling Equipment used

Instrument Code

Latitude

Longitude

Meteorological condition during monitoring

Date of Sampling

Time of Sampling

Ambient Temperature (°C)

Surrounding Activity

Scope of Monitoring

Sampling & Analysis Protocol

Sampling Duration
Parameter Required

: Near STP

VEL Team

RDS &FPS

VEL/RDS/FPS/02

26°48'43"

75°36'41"

Clear sky

14/12/2021 to 15/12/2021

11:00 to 11:00 Hrs.

Min. 14°C, Max. 26 °C

Human, Vehicular & Other Activities

Regulatory Requirement

IS-5182 & CPCB Guidelines

24 hrs.

As Per Work Order

S. No.	Parameter	Protocol	Result	Unit	NAAQS 2009
1.	Particulate Matter (PM _{2.5})	IS 5182 (P-24) -2019	32.26	μg/m3	60
2.	Particulate Matter (PM ₁₀)	IS: 5182 (P-23), 2006,RA,2017	73.45	μg/m3	100
3.	Nitrogen Dioxide (NO ₂)	IS: 5182 (P-6), 2006 RA-2017	21.65	μg/m3	80
4.	Sulphur Dioxide (SO ₂)	IS: 5182 (P-2), 2001 RA-2017	10.35	μg/m3	80
5.	Ozone (as O3)	IS: 5182 (P-9), 1947 RA.2017	9.29	μg/m3	180.0
6.	Suspended Particulate Matter	IS: 5182 (P-4), 1999 RA.2014	223.40	μg/m3	600
7.	Mercury (Hg)	Methods Of air sampling and analysis 3 rd ed,1988,method No.317	BDL(*DL0.001)	ng/m3	

BDL*(Below Detection Limit) ** (DL Detection Limit)

(Checked By)

(Authorized Signatory)



ardan EnviroLab

Laboratory: Plot No. 82A, Sector - 5, IMT Manesar, Gurugram - 122051 (Haryana) ISO 9001 | ISO 14001 | ISO 45001

Test Report

Sample Number:

VEL/REL/AA/03

Name & Address of the Party

Sample Description:

M/s Raipur Energen Limited

Formerly GMR Chhattisgarh Energy Ltd Village · Raikheda, Block- Tilda, Dist-

Raipur Chhattisgarh

VEL/A/2112200029

Report No.: Format No.:

7.8 F 01

Party Reference No.:

NIL

Report Date:

25/12/2021

Period of Analysis:

20/12/2021 to 25/12/2021

Receipt Date

20/12/2021

Ambient Air Quality Monitoring

General Information:-

Sampling Location

Sample collected by

Sampling Equipment used

Instrument Code

Latitude

Longitude

Meteorological condition during monitoring

Date of Sampling

Time of Sampling

Ambient Temperature (°C)

Surrounding Activity

Scope of Monitoring

Sampling & Analysis Protocol

Sampling Duration Parameter Required

Village- Mura (Near Petrol Pump)

VEL Team

RDS &FPS

VEL/RDS/FPS/03

21°26'23"

81°52'10"

Clear sky

14/12/2021 to 15/12/2021

11:30 to 11:30 Hrs.

Min. 14°C, Max. 26 °C

Human, Vehicular & Other Activities

Regulatory Requirement

IS-5182 & CPCB Guidelines

24 hrs.

As Per Work Order

S. No.	Parameter	Protocol	Result	Unit	NAAQS 2009
1.	Particulate Matter (PM _{2.5})	IS 5182 (P-24) -2019	31.33	μg/m3	60
2.	Particulate Matter (PM10)	IS: 5182 (P-23), 2006,RA,2017	70.21	μg/m3	100
3.	Nitrogen Dioxide (NO ₂)	IS: 5182 (P-6), 2006 RA-2017	16.26	μg/m3	80
4.	Sulphur Dioxide (SO ₂)	IS: 5182 (P-2), 2001 RA-2017	11.20	μg/m3	80
5.	Ozone (as O3)	IS: 5182 (P-9), 1947 RA.2017	7.92	μg/m3	180.0
6.	Suspended Particulate Matter	IS: 5182 (P-4), 1999 RA.2014	196.32	μg/m3	600
7.	Mercury (Hg)	Methods Of air sampling and analysis 3 rd ed,1988,method No.317	8DL(*DL0.001)	ng/m3	

BDL*(Below Detection Limit) ** (DL Detection Limit)

(Checked By)

wood

(Authorized Signatory)

T PRODUCING AT A TOLER AS HOLD A RING AND A CHIEF HE RELEASE AND A CHIEF HE RESERVED.

Test Report

Sample Number:

VEL/REL/AA/04

Name & Address of the Party

Sample Description:

M/s Raipur Energen Limited

Formerly GMR Chhattisgarh Energy Ltd

Village- Raikheda, Block- Tilda, Dist-

Raipur Chhattisgarh

Ambient Air Quality Monitoring

Report No.:

VEL/A/2112200030

Format No.:

7.8 F 01

Party Reference No.:

NIL

Report Date:

25/12/2021

Period of Analysis:

20/12/2021 to 25/12/2021

Receipt Date

20/12/2021

General Information:-

Sampling Location

Sample collected by

Sampling Equipment used

Instrument Code

Latitude

Longitude

Meteorological condition during monitoring

Date of Sampling

Time of Sampling

Ambient Temperature (°C)

Surrounding Activity

Scope of Monitoring Sampling & Analysis Protocol

Sampling Duration

Parameter Required

: Village- Chicholi Chatamura Chock

VEL Team

RDS &FPS

: VEL/RDS/FPS/01

21°27′14"

81°50'57"

Clear sky

15/12/2021 to 16/12/2021

11:30 to 11:30 Hrs.

Min. 12°C, Max. 27 °C

Human, Vehicular & Other Activities

Regulatory Requirement

IS-5182 & CPCB Guidelines

24 hrs.

: As per Work Order

S. No.	Parameter	Protocol	Result	Unit	NAAQS 2009
1.	Particulate Matter (PM _{2.5})	IS 5182 (P-24) -2019	36.91	μ g/m 3	60
2.	Particulate Matter (PM10)	IS: 5182 (P-23), 2006,RA,2017	80.22	μg/m3	100
3.	Nitrogen Dioxide (NO ₂)	IS: 5182 (P-6), 2006 RA-2017	23.62	μg/m3	80
4.	Sulphur Dioxide (SO ₂)	IS: 5182 (P-2), 2001 RA-2017	13.25	μg/m3	80
5.	Ozone (as O3)	IS: 5182 (P-9), 1947 RA.2017	8.95	μg/m3	180.0
6.	Suspended Particulate Matter	IS: 5182 (P-4), 1999 RA.2014	208.11	μg/m3	600
7.	Mercury (Hg)	Methods Of air sampling and analysis 3 rd ed,1988,method No.317	BDL(*DL0.001)	ng/ m3	-

BDL*(Below Detection Limit) ** (DL Detection Limit)

(Checked By)

uboal

(Authorized Signatory)

Test Report

Sample Number:

Party

VEL/REL/AA/05

ISO 9001 | ISO 14001 | ISO 45001

Name & Address of the

Sample Description:

M/s Raipur Energen Limited

Formerly GMR Chhattisgarh Energy Ltd

Village- Raikheda, Block- Tilda, Dist-

Ambient Air Quality Monitoring

Raipnr Chhattisgarh

VEL/A/2112200031

7.8 F 01

Party Reference No.:

NIL

Report Date:

Report No.:

Format No.:

25/12/2021

Period of Analysis:

20/12/2021 to 25/12/2021

Receipt Date

20/12/2021

General Information:-

Sampling Location

Sample collected by

Sampling Equipment used Instrument Code

Latitude

Longitude

Meteorological condition during monitoring

Date of Sampling

Time of Sampling

Ambient Temperature (°C)

Surrounding Activity

Scope of Monitoring Sampling & Analysis Protocol

Sampling Duration

Parameter Required

: Near Doosan (Old Project)

VEL Team

RDS &FPS

VEL/RDS/FPS/02

21°27′14″

81°50′57"

Clear sky

15/12/2021 to 16/12/2021

11:45 to 11:45 Hrs.

Min. 12°C, Max. 27 °C

Human, Vehicular & Other Activities

Regulatory Requirement

IS-5182 & CPCB Guidelines

24 hrs.

: As Per Work Order

S. No.	Parameter	Protocol	Result	Unit	NAAQS 2009
1.	Particulate Matter (PM _{2.5})	IS 5182 (P-24) -2019	39.06	μg/m3	60
2.	Particulate Matter (PM10)	IS: 5182 (P-23), 2006,RA,2017	82.11	μg/m3	100
3.	Nitrogen Dioxide (NO2)	IS: 5182 (P-6), 2006 RA-2017	23.21	μg/m3	80
4.	Sulphur Dioxide (SO ₂)	IS: 5182 (P-2), 2001 RA-2017	13.71	μg/m3	80
5.	Ozone (as 03)	IS: 5182 (P-9), 1947 RA.2017	8.95	μg/m3	180.0
6.	Suspended Particulate Matter	IS: 5182 (P-4), 1999 RA.2014	201.45	μg/m3	600
7.	Mercury (Hg)	Methods Of air sampling and analysis 3 rd ed,1988,method No.317	BDL(*DL0.001)	ng/m3	-

BDL*(Below Detection Limit) ** (DL Detection Limit)

(Checked By)

(Authorized Signatory)

4.2 Noise Level Monitoring





Figure No.4. Plan Showing Noise Level Monitoring Location Map

Ambient Noise Level Monitoring Locations

Location Code: -

N1- Admin Building

N2- Field Hostel

N3- Gate-1 Main gate

N4- Gate-2 Gaitara Gate

N5- Gate-3 Bhatapara

N6- Near Mura Village Gate

N7- Near OHC

N8- Near Weigh Bridge



Laboratory: Plot No. 82A, Sector - 5, IMT Manesar, Gurugram - 122051 (Haryana) ISO 9001 | ISO 14001 | ISO 45001

Test Report

Sample Number:

VEL/REL/AN/01

Name & Address of the

M/s Raipur Energen Limited

Party:

Formerly GMR Chhattisgarh Energy Ltd Village- Raikheda, Block- Tilda, Dist-

Raipur Chhattisgarh

Sample Description:

Ambient Noise Level Monitoring

Scope of Monitoring

Regulatory Requirement

Protocol Used:

IS 9989: IS 9876

Instrument Used

SLM

Report No.:

VEL /N/2112200022

Format No.:

7.8 F 01

Party Reference No.:

NIL

Reporting Date: Receipt Date:

25/12/2021

20/12/2021

Sampling Duration

24 Hrs.

Sample Collected by Instrument Calibration Status **VEL Team** Calibrated

General Information:-

Sampling Location

Instrument Code

Meteorological condition during monitoring

Date of Monitoring

Time of Monitoring

Ambient Temperature (°C) **Surrounding Activity**

Parameter Required

. Near Gate No. 01

: VEL/SLM/05

: Clear sky

: 14/12/2021 to 15/12/2021

: 06:00 AM to 06:00AM

: Min. 14°C, Max. 26 °C

: Human, Vehicular Activities

: As per Work Order

			Test Result dB(A)		
Sr.No.	Test Parameter	Protocol	Day Time	Night Time	
1.	Lmax	IS:9989,IS9876:1981	69.3	54.2	
2.	Lmin	IS:9989,IS9876:1981	42.4	38.1	
3.	Leq	IS:9989,IS9876:1981	53.25	44.59	

Category of Zones	Lec	in dB (A)
tribing the particular transfer and the	Day	Night
Industrial	75	70
Commercial	65	55
Residential	55	45
Silence Zone	50	40

- Day Time is from 6.00 AM to 10.00 PM.
- Night Time is reckoned between 10.00 PM to 6.00 AM. 2.
- Silence Zone is defined as an area up to 100 m around premises of Hospitals, Educational and Courts. Use of vehicle hor Loudspeaker and bursting of crackers is banned in these zones.

Note: Mixed categories of areas be declared as one of the four above mentioned categories by the competent Authority and the corresponding standards shall apply

(Checked By)

Cubo ol

(Authorized Signatory)



ardan EnviroLa

Laboratory: Plot No. 82A, Sector - 5, IMT Manesar, Gurugram - 122051 (Haryana) ISO 9001 | ISO 14001 | ISO 45001

Test Report

Sample Number:

VEL/REL/AN/02

Name & Address of the

M/s Raipur Energen Limited

Party:

Formerly GMR Chhattisgarh Energy Ltd Village- Raikheda, Block- Tilda, Dist-

Raipur Chhattisgarh

Sample Description:

Ambient Noise Level Monitoring

Scope of Monitoring

Regulatory Requirement

Protocol Used:

IS 9989: IS 9876

Instrument Used

SLM

Report No .:

VEL /N/2112200023

Format No.:

7.8 F 01

Party Reference No.:

NIL 25/12/2021

Reporting Date: Receipt Date:

20/12/2021

Sampling Duration

24 Hrs.

Sample Collected by

VEL Team

Instrument Calibration Status

Calibrated

General Information:-

Sampling Location

Instrument Code

Meteorological condition during monitoring

Date of Monitoring

Time of Monitoring

Ambient Temperature (°C)

Surrounding Activity

Parameter Required

: Field Hostel

: VEL/SLM/06

: Clear sky

: 14/12/2021 to 15/12/2021

: 06:00 AM to 06:00AM

: Min. 14°C, Max. 26 °C

: Hnman, Vehicular Activities

: As per Work Order

Sr.No.		Protocol	Test Result dB(A)		
	Test Parameter		Day Time	Night Time	
1.	L max	IS:9989,IS9876:1981	65.1	53.1	
2.	L min	IS:9989,IS9876:1981	40.2	37.2	
3.	Leq	IS:9989,IS9876:1981	53.09	43.88	

Category of Zones	Leq in dB (A)	
	Day	Night
Industrial	75	70
Commercial	65	55
Residential	55	45
Silence Zone	50	40

- Day Time is from 6.00 AM to 10.00 PM.
- Night Time is reckoned between 10.00 PM to 6.00 AM. 2.
- Silence Zone is defined as an area up to 100 m around premises of Hospitals, Educational and Courts. Use of vehicle hor Loudspeaker and bursting of crackers is banned in these zones.

Note: Mixed categories of areas be declared as one of the four above mentioned categories by the competent Authority and the corresponding standards shall apply

(Checked By)

ubo Odu

(Authorized Signatory)

CONTRACTOR DE LA TRATA CA DOS BATÁ MAD MATERIA DA PARA MATERIA DO CONTRACTOR DOS CONTRACTOR DO CONTRACTOR DE C



Laboratory: Plot No. 82A, Sector - 5, IMT Manesar, Gurugram - 122051 (Haryana) ISO 9001 | ISO 14001 | ISO 45001

Test Report

Sample Number:

VEL/REL/AN/03

Name & Address of the

M/s Raipur Energen Limited

Party:

Formerly GMR Chhattisgarh Energy Ltd Village- Raikheda, Block- Tilda, Dist-

Raipur Chhattisgarh

Sample Description:

Ambient Noise Level Monitoring

Scope of Monitoring

Regulatory Requirement

Protocol Used:

IS 9989: IS 9876

Instrument Used

SLM

Report No.:

VEL /N/2112200024

Format No.:

7.8 F 01

Party Reference No.:

NIL 25/12/2021

Reporting Date: Receipt Date:

20/12/2021

Sampling Duration

24 Hrs.

Sample Collected by Instrument Calibration Status VEL Team Calibrated

General Information:-

Sampling Location

Instrument Code
Meteorological condition during monitoring

Date of Monitoring

Time of Monitoring

Ambient Temperature (°C)

Surrounding Activity

Parameter Required

: Gate No. 02 (Gaitara Gate)

: VEL/SLM/07

: Clear sky

: 14/12/2021 to 15/12/2021

; 06:00 AM to 06:00AM

: Min. 14°C, Max. 26 °C

: Human, Vehicular Activities

: As per Work Order

Sr.No.	Test Parameter	Protocol	Test Result dB(A)	
			Day Time	Night Time
1,	L max	IS:9989,IS9876:1981	68.1	56.3
2.	L min	IS:9989,IS9876:1981	43.4	40.2
3.	Leq	IS:9989,IS9876:1981	57.88	42.15

Category of Zones	Leq i	n dB (A)	
	Day	Night	
Industrial	75	70	
Commercial	65	55	
Residential	55	45	
Silence Zone	50	40	

- 1. Day Time is from 6.00 AM to 10.00 PM.
- 2. Night Time is reckoned between 10.00 PM to 6.00 AM.
- Silence Zone is defined as an area up to 100 m around premises of Hospitals, Educational and Courts. Use of vehicle hor Loudspeaker and bursting of crackers is banned in these zones.

Note: Mixed categories of areas be declared as one of the four above mentioned categories by the competent Authority and the corresponding standards shall apply

(Checked By)

Cubo al

(Authorized Signatory)



Laboratory: Plot No. 82A, Sector - 5, IMT Manesar, Gurugram - 122051 (Haryana) ISO 9001 | ISO 14001 | ISO 45001

Test Report

Sample Number:

VEL/REL/AN/04

Name & Address of the

Party:

M/s Raipur Energen Limited

Formerly GMR Chhattisgarh Energy Ltd Village- Raikheda, Block- Tilda, Dist-

Raipur Chhattisgarh

Sample Description:

Ambient Noise Level Monitoring

Scope of Monitoring

Regulatory Requirement IS 9989: IS 9876

Protocol Used: Instrument Used

SLM

Report No.:

VEL /N/2112200025

Format No.:

7.8 F 01 NIL

Party Reference No.:

25/12/2021

Reporting Date: Receipt Date:

20/12/2021

Sampling Duration

24 Hrs.

Sample Collected by Instrument Calibration Status **VEL Team** Calibrated

General Information:-

Sampling Location

Instrument Code

Meteorological condition during monitoring

Date of Monitoring

Time of Monitoring

Ambient Temperature (°C)

Surrounding Activity

Parameter Required

. Near Weigh Bridge

: VEL/SLM/08

: Clear sky

: 14/12/2021 to 15/12/2021

: 06:00 AM to 06:00AM

: Min. 14°C, Max. 26 °C

: Human, Vehicular Activities

: As per Work Order

Sr.No.	and the state of t	Protocol	Test Result dB(A)	
	Test Parameter		Day Time	Night Time
1.	L max	IS:9989,IS9876:1981	71.1	57.8
2.	L min	IS:9989,IS9876:1981	46.4	41.6
3.	Leq	IS:9989,IS9876:1981	58.77	47.45

Category of Zones	Leg in dB (A)		
	Day	Night	
Industrial	75	70	
Commercial	65	55	
Residential	55	45	
Silence Zone	50	40	

- Day Time is from 6.00 AM to 10.00 PM.
- Night Time is reckoned between 10.00 PM to 6.00 AM. 2.
- Silence Zone is defined as an area up to 100 m around premises of Hospitals, Educational and Courts. Use of vehicle hor Loudspeaker and bursting of crackers is banned in these zones.

Note: Mixed categories of areas be declared as one of the four above mentioned categories by the competent Authority and the corresponding standards shall apply

(Checked By)

ubo O

(Authorized Signatory)

<u>válikali spolyvá sil mili m sil kra ára ára í mála mála a sí mál mála ser áras íbon áras ís mála</u>



Laboratory: Plot No. 82A, Sector - 5, IMT Manesar, Gurugram - 122051 (Haryana) ISO 9001 | ISO 14001 | ISO 45001

Test Report

Sample Number:

VEL/REL/AN/05

Name & Address of the

M/s Raipur Energen Limited

Party:

Formerly GMR Chhattisgarh Energy Ltd Village- Raikheda, Block- Tilda, Dist-

Raipur Chhattisgarh

Sample Description:

Ambient Noise Level Monitoring

Scope of Monitoring

Regulatory Requirement

Protocol Used:

IS 9989: IS 9876

Instrument Used

SLM

Report No.:

VEL/N/2112200026

Format No.:

7.8 F 01

Party Reference No.:

NIL

Reporting Date: Receipt Date:

25/12/2021 20/12/2021

Sampling Duration

24 Hrs.

Sample Collected by

VEL Team

Instrument Calibration Status

Calibrated

General Information:-

Sampling Location

Instrument Code

Meteorological condition during monitoring

Date of Monitoring

Time of Monitoring

Ambient Temperature (°C)

Surrounding Activity

Parameter Required

, Near Admin Building

: VEL/SLM/05

: Clear sky

: 15/12/2021 to 16/12/2021

: 06:00 AM to 06:00AM

: Min. 12°C, Max. 27°C

: Human, Vehicular Activities

: As per Work Order

Sr.No.	Test Parameter	Protocol	Test Result dB(A)	
			Day Time	Night Time
1.	L max	IS:9989,IS9876:1981	72.1	58.8
2.	L min	IS:9989,IS9876:1981	47.4	42.6
3.	Leq	IS:9989,IS9876:1981	59.77	48.45

Category of Zones	Leo	in dB (A)
	Day	Night
Industrial	75	70
Commercial	65	55
Residential	55	45
Silence Zone	50	40

- Day Time is from 6.00 AM to 10.00 PM.
- Night Time is reckoned between 10.00 PM to 6.00 AM.
- Silence Zone is defined as an area up to 100 m around premises of Hospitals, Educational and Courts. Use of vehicle hor Loudspeaker and bursting of crackers is banned in these zones.

Note: Mixed categories of areas be declared as one of the four above mentioned categories by the competent Authority and the corresponding standards shall apply

(Checked By)

Cubo all

(Authorized Signatory)

T BANDAT HANN OLD IN STEIN THE WATER OF THE BAND OF THE WATER OF THE W

Sample Number:

VEL/REL/AN/06

Name & Address of the

M/s Raipur Energen Limited

Party:

Formerly GMR Chhattisgarh Energy Ltd Village- Raikheda, Block- Tilda, Dist-

Raipur Chhattisgarh

Sample Description:

Ambient Noise Level Monitoring

Scope of Monitoring

Regulatory Requirement

Protocol Used:

IS 9989: IS 9876

SLM

Instrument Used

Report No.:

VEL /N/2112200027

Format No.:

7.8 F 01

Party Reference No.:

NIL

Reporting Date:

25/12/2021

Receipt Date:

20/12/2021

Sampling Duration

24 Hrs.

Sample Collected by Instrument Calibration Status VEL Team Calibrated

General Information:-

Sampling Location

Instrument Code

Meteorological condition during monitoring

Date of Monitoring Time of Monitoring

Ambient Temperature (°C)

Surrounding Activity

Parameter Required

Near Mura Village Gate

: VEL/SLM/06

: Clear sky

: 15/12/2021 to 16/12/2021

: 06:00 AM to 06:00AM

: Min. 12°C, Max. 27°C

: Human, Vehicular Activities

: As per Work Order

Sr.No.	Test Parameter	Protocol	Test Result dB(A)	
			Day Time	Night Time
1.	L max	15:9989,159876:1981	69.1	55.8
2.	Lmin	IS:9989,IS9876:1981	42.4	39.6
3.	Leq	IS:9989,IS9876:1981	55.60	45.45

Category of Zones	Lec	in dB (A)
properties of production and the	Day	Night
Industrial	75	70
Commercial	65	55
Residential	55	45
Silence Zone	50	40

- 1. Day Time is from 6.00 AM to 10.00 PM.
- 2. Night Time is reckoned between 10.00 PM to 6.00 AM.
- Silence Zone is defined as an area up to 100 m around premises of Hospitals, Educational and Courts. Use of vehicle hor Loudspeaker and bursting of crackers is banned in these zones.

Note: Mixed categories of areas be declared as one of the four above mentioned categories by the competent Authority and the corresponding standards shall apply

(Checked By)

1000 Oc

(Authorized Signatory)

Sample Number:

VEL/REL/AN/07

Name & Address of the

M/s Raipur Energen Limited

Party:

Formerly GMR Chhattisgarh Energy Ltd

Village- Raikheda, Block- Tilda, Dist-

Raipur Chhattisgarh

Sample Description:

Ambient Noise Level Monitoring

Scope of Monitoring

Regulatory Requirement

Protocol Used:

IS 9989: IS 9876

Instrument Used

SLM

Report No.:

VEL /N/2112200028

Format No.:

7.8 F 01

Party Reference No.:

NIL

Reporting Date: Receipt Date: 25/12/2021 20/12/2021

Sampling Duration

24 Hrs.

Sample Collected by

VEL Team

Instrument Calibration Status

Calibrated

General Information:-

Sampling Location

Instrument Code

Meteorological condition during monitoring

Date of Monitoring

Time of Monitoring

Ambient Temperature (°C)

Snrrounding Activity

Parameter Required

: Near OHC

: VEL/SLM/07

Clear sky

: 15/12/2021 to 16/12/2021

: 06:00 AM to 06:00AM

: Min. 12°C, Max. 27°C

: Human, Vehicular Activities

: As per Work Order

Sr.No.	Test Parameter	Protocol	Test Result dB(A)	
			Day Time	Night Time
1,	L max	IS:9989,IS9876:1981	71.1	54.8
2.	L min	IS:9989,IS9876:1981	43.4	38.6
3.	Leq	IS:9989,IS9876:1981	57.22	44.45

Category of Zones	Leq in dB (A)	
deline in the second and	Day	Night
Industrial	75	70
Commercial	65	55
Residential	55	45
Silence Zone	50	40

- 1. Day Time is from 6.00 AM to 10.00 PM.
- 2. Night Time is reckoned between 10.00 PM to 6.00 AM.
- Silence Zone is defined as an area up to 100 m around premises of Hospitals, Educational and Courts. Use of vehicle hor Loudspeaker and bursting of crackers is banned in these zones.

Note: Mixed categories of areas be declared as one of the four above mentioned categories by the competent Authority and the corresponding standards shall apply

(Checked By)

Cuboal

(Authorized Signatory)

Sample Number:

VEL/REL/AN/08

Name & Address of the

M/s Raipur Energen Limited

Party:

Formerly GMR Chhattisgarh Energy Ltd Village- Raikheda, Block- Tilda, Dist-

Raipur Chhattisgarh

Sample Description:

Ambient Noise Level Monitoring

Scope of Monitoring

Regulatory Requirement

Protocol Used:

IS 9989: IS 9876

Instrument Used SLM Report No.:

VEL /N/2112200029

Format No.:

7.8 F 01

Party Reference No.:

NIL

Reporting Date: Receipt Date:

25/12/2021 20/12/2021

Sampling Duration

Sample Collected by

24 Hrs.

Instrument Calibration Status

VEL Team Calibrated

General Information:-

Sampling Location

: Gate No. 3 (Bhatapora)

Instrument Code

: VEL/SLM/08

: Clear sky

Meteorological condition during monitoring

: 15/12/2021 to 16/12/2021

Date of Monitoring **Time of Monitoring**

: 06:00 AM to 06:00AM

Ambient Temperature (°C)

: Min. 12°C, Max. 27°C

Surrounding Activity

: Human, Vehicular Activities

Parameter Required

: As per Work Order

Sr.No.	Test Parameter	Protocol	Test Result dB(A)	
			Day Time	Night Time
1.	Lmax	IS:9989,IS9876:1981	65.1	55.3
2.	Lmin	IS:9989,IS9876:1981	40.4	39.2
3.	Leq	IS:9989,IS9876:1981	54.88	42.15

Category of Zones	Leq in dB (A)	
	Day	Night
Industrial	75	70
Commercial	65	55
Residential	55	45
Silence Zone	50	40

- Day Time is from 6.00 AM to 10.00 PM.
- 2. Night Time is reckoned between 10.00 PM to 6.00 AM.
- Silence Zone is defined as an area up to 100 m around premises of Hospitals, Educational and Courts. Use of vehicle hor Loudspeaker and bursting of crackers is banned in these zones.

Note: Mixed categories of areas be declared as one of the four above mentioned categories by the competent Authority and the corresponding standards shall apply

(Checked By)

Cubo a

(Authorized Signatory)

4.3 Ground water Quality Analysis



Figure No.5. Plan Showing Ground Water Quality Monitoring Location Map

Location Code: -

GW1- Village- Craitara Hand Pump Water

GW2- Village - Raikhera Tap Water

GW3- Village- Chicholi Hand Pump Water

GW4- Near Field Hostel

GW5- Village- Mura Hand Pump Water



Laboratory: Plot No. 82A, Sector - 5, IMT Manesar, Gurugram - 122051 (Haryana) ISO 9001 | ISO 14001 | ISO 45001

Test Report

Sample Number:

Name & Address of Party:

VEL/DW/05

M/s Raipur Energen Limited

Village- Raikheda, Block- Tilda,

Dist-Raipur Chhattisgarh

Sample Description:

Sampling Location:

Sample Collected by

Preservation: Sampling & Analysis

Protocol:

Formerly GMR Chhattisgarh Energy Ltd

Water Sample

Village- Gaitara Hand Pump Water

Vardan EnviroLab Representative

Refrigerated IS-10500-2012 Report No.:

VEL/W/2112200027

Format No.:

7.8 F 01

Party Reference No.: Reporting Date:

25/12/2021

Period of Analysis:

20-25/12/2021

Receipt Date:

20/12/2021

Sampling Date: Sampling Type: 15/12/2021

Sample Quantity:

Grab 2.0 Ltr.

TEST RESULTS

S.No.	Parameters	Protocols	Results	Units	[S:10	500-2012
					Acceptable Limits	Permissible Limits
1	pH	IS3025 (P-11): 1983 Reaff. 2017	7.45	**	6.5to 8.5	No Relaxation
2	Total Dissolved Solids	IS3025 (P-16): 1984 Reaff 2017	365.0	mg/l	500	2000
3	Total Alkalinity (as CaCO3)	IS:3025 (Part 23): 1986, Reaff. 2019	181.44	mg/l	200	600
4	Total Hardness (as CaCO3)	IS:3025 (Part 21): 2009, Reaff. 2019	215.34	mg/l	200	600
5	Nitrate(as NO3)	IS:3025 (Part 34): 1988, Reaff. 2019	4.73	mg/l	45	No Relaxation
6	Chloride(as Cl)	IS:3025 (Part 32): 1988, Reaff. 2019	70.4	mg/l	250	1000
7	Sulphate (as SO4)	IS:3025(Part24):1986,Reaff.2019 Turbidity Method	37.39	mg/l	200	400
8	Calcium(as Ca)	IS:3025 (Part 40): 1991 Reaff. 2019	81.64	mg/l	75	200
9	Magnesium(as Mg)	IS:3025(Part46):1994,Reaff.2009 (EDTA method)	2.73	mg/l	30	100
10	Fluorides(as F)	APHA23rd Edition 2017, 4500 FD	0.37	mg/l	1.0	1.5
11	Total Iron (as Fe)	IS3025(P-53): 2003 Reaffirm 2019	0.27	mg/l	1.0	No Relaxation
12	Arsenic(as As)	APHA(23rd edition-2017), 3114 C	*BDL(**D L-0.005)	mg/l	0.01	No Relaxation
13	Copper(as Cu)	APHA23rdEditionYear2017 MethodNo.3111B	*BDL(**D L-0.02)	mg/l	0.05	1.5
14	Zinc(as Zn)	APHA(23rdedition-2017),3030D, 3113 B	*BDL(**D L-0.20)	mg/l	5.0	15
15	Selenium(as Se)	APHA(23rd edition-2017), 3114C	*BDL(**D L-0.005)	mg/l	0.01	No Relaxation
16	Total Coli form (By MPN Method)	IS:1622	Absent	MPN/1 0 0 ml	Shall notbeDetec tableinany1 00 mlsample	NA
17	E-Coli	IS:1622	Absent	per 100 ml	Absent/100 ml	Absent/100ml
18	Turbidity	IS3025(Part10):1984,Ref:2017, (Nephelometeric Method)	*BDL(**DL 1.0)	NTU	1	5

Cubo a (Checked By)

(Authorized Signatory)





ISO 9001 | ISO 14001 | ISO 45001

Test Report

				T		
19	Aluminium	IS3025 (Part-55): 2003, Reaff. 2019	*BDL(**DL- 0.03)	mg/l	0.03	0.2
20	Manganese(as Mn)	IS:3025(Part46):1994,Reaff.201 9 (EDTAmethod)	*BDL(**DL- 0.05)	mg/l	0.1	0.3
21	Ammonia(as NH3)	IS-3025(Part-34)- 1988, RA. 2019	*BDL(**DL- 0.3)	mg/l	0.5	No Relaxation
22	Boron(as B)	APHA23rdEditionYear2017 MethodNo.4500B	*BDL(**DL- 0.2)	mg/l	0.5	1.0
23	Cyanide(as CN)	APHA23rd Edition 2017, 4500CN D	*BDL(**DL- 0.05)	mg/l	0.05	No Relaxation
24	Colour	IS3025: 1983 (P-4) RA 2017	*BDL(**DL1.0)	Hazen Unit	5	15
25	Odour	I\$3025 (P-5): RA. 2018	Agreeable	Qualita tive	Agreeable	Agreeable
26	Taste	IS3025(P-8):1984 RA. 2017	Agreeable	Qualita tive	Agreeable	Agreeable
27	Sulphide	IS:3025(Part29):1986,RA.2009 Turbidity Method	*BDL(**DL- 0.05)	mg/l	200	400
28	Phenolic Compound	APHA23rd Edition 2017, 5530C	*BDL(**DL- 0.001 mg/l)	mg/l	0.001	0.002
29	Anionic Surface Active Agent	APHA23rd Edition 2017, 5540C	*BDL(**DL- 0.05)	mg/l	0.2	1.0
30	Free Residual Chlorine	IS:3025 (Part 26): 1986 RA 2019	*BDL{**DL- 0.2)	mg/l	0.2	1
31	Mineral Oil	IS3025(P-39)	*BDL(**DL- 0.05)	mg/l	0.5	No Relaxation
32	Bariumas (Ba)	АРНАЗ111В	*BDL(**DL- 0.02)	mg/l	0.7	No Relaxation
33	Faecal Caliform	IS:1622	Absent	MPN/1 0 0 ml	Shall notbeDet ectablein any100 MI sample	

(Checked By)





Laboratory: Plot No. 82A, Sector - 5, IMT Manesar, Gurugram - 122051 (Haryana) ISO 9001 | ISO 14001 | ISO 45001

Test Report

Sample Number:

Name & Address of Party:

VEL/DW/06

M/s Raipur Energen Limited

Formerly GMR Chhattisgarh Energy Ltd

Village- Raikheda, Block- Tilda, Dist-Raipur Chhattisgarh

Sample Description:

Water Sample

Sampling Location:

Sample Collected by Preservation:

Refrigerated

Sampling & Analysis Protocol:

Village- Raikheda Tap Water

Vardan EnviroLab Representative

IS-10500-2012

Report No.:

VEL/W/2112200028

7.8 F 01 Format No.: NIL

Party Reference No.: Reporting Date:

25/12/2021

Period of Analysis:

20-25/12/2021

Receipt Date:

20/12/2021

Sampling Date: Sampling Type: 15/12/2021

Sample Quantity:

Grab 2.0 Ltr.

TEST RESULTS

S.No.	Parameters	Protocols	Results	Units	1S:105	00-2012
		a livering the second second			Acceptable Limits	Permissible Limits
1	pH	IS3025 (P-11): 1983 Reaff. 2017	7.24		6.5to 8.5	No Relaxation
2	Total Dissolved Solids	IS3025 (P-16): 1984 Reaff 2017	342.0	mg/l	500	2000
3	Total Alkalinity (as CaCO3)	IS:3025 (Part 23): 1986, Reaff. 2019	203.04	mg/l	200	600
4	Total Hardness (as CaCO3)	IS:3025 (Part 21): 2009, Reaff. 2019	238.62	mg/l	200	600
5	Nitrate(as NO3)	IS:3025 (Part 34): 1988, Reaff. 2019	3.34	mg/l	45	No Relaxation
6	Chloride(as Cl)	IS:3025 (Part 32): 1988, Reaff. 2019	54.0	mg/l	250	1000
7	Sulphate(as \$04)	IS:3025(Part24):1986,Reaff.2019 Turbidity Method	18.15	mg/l	200	400
8	Calcium(as Ca)	IS:3025 (Part 40): 1991 Reaff. 2019	80.87	mg/l	75	200
9	Magnesium(as Mg)	IS:3025(Part46):1994,Reaff.2009 (EDTA method)	8.86	mg/l	30	100
10	Fluorides(as F)	APHA23rd Edition 2017, 4500 FD	0.39	mg/l	1.0	1.5
11	Total Iron (as Fe)	IS3025(P-53): 2003 Reaffirm 2019	0.16	mg/l	1.0	No Relaxation
12	Arsenic(as As)	APHA(23rd edition-2017), 3114 C	*BDL(**DL- 0.005)	mg/l	0.01	No Relaxation
13	Copper(as Cu)	APHA23rdEditionYear2017 MethodNo.3111B	*BDL(**DL- 0.02)	mg/l	0.05	1.5
14	Zinc(as Zn)	APHA(23rdedition-2017),3030D, 3113 B	*BDL(**DL- 0.20)	mg/l	5.0	15
15	Selenium(as Se)	APHA(23rd edition-2017), 3114C	*BDL(**DL- 0.005)	mg/l	0.01	No Relaxation
16	Total Coli form (By MPN Method)	IS:1622	Absent	MPN/10 0 ml	Shall notbeDetecta bleinany100 misample	NA
17	E-Coli	IS:1622	Absent	per 100 ml	Absent/100 ml	Absent/100ml
18	Turbidity	IS3025(Part10):1984,Ref:2017, (Nephelometeric Method)	*BDL(**DL 1.0)	NTU	1	5

(Checked By)

Cuboal





Laboratory: Plot No. 82A, Sector - 5, IMT Manesar, Gurugram - 122051 (Haryana) ISO 9001 | ISO 14001 | ISO 45001

Test Report

19	Aluminium	IS3025 (Part-55): 2003, Reaff. 2019	*BDL(**DL- 0.03)	mg/l	0.03	0.2
20	Manganese(as Mn)	IS:3025(Part46):1994,Reaff.2019 (EDTA method)	*BDL(**DL- 0.05)	mg/l	0.1	0.3
21	Ammonia(as NH3)	IS-3025(Part-34)- 1988, RA. 2019	*BDL(**DL- 0.3)	mg/l	0.5	No Relaxation
22	Boron(as B)	APHA23rdEditionYear2017 MethodNo.4500B	*BDL(**DL- 0.2)	mg/l	0.5	1.0
23	Cyanide(as CN)	APHA23rd Edition 2017, 4500CN D	*BDL(**DL- 0.05)	mg/l	0.05	No Relaxation
24	Colour	IS3025: 1983 (P-4) RA 2017	*BDL(**DL1.0)	Hazen Unit	5	15
25	Odour	IS3025 (P-5): RA. 2018	Agreeable	Qualitati ve	Agreeable	Agreeable
26	Taste	IS3025(P-8):1984 RA. 2017	Agreeable	Qualitati ve	Agreeable	Agreeable
27	Sulphide	IS:3025(Part29):1986,RA.2009 Turbidity Method	*BDL(**DL- 0.05)	mg/l	200	400
28	Phenolic Compound	APHA23rd Edition 2017, 5530C	*BDL(**DL- 0.001)	mg/l	0.001	0.002
29	Anionic Surface Active Agent	APHA23rd Edition 2017, 5540C	*BDL(**D1- 0.05)	mg/l	0.2	1.0
30	Free Residual Chlorine	IS:3025 (Part 26): 1986 RA 2019	*BDL(**DL- 0.2)	mg/l	0.2	1
31	Mineral Oil	IS3025(P-39)	*BDL(**DL- 0.05)	mg/l	0.5	No Relaxation
32	Bariumas (Ba)	APHA3111B	*BDL(**DL- 0.02)	mg/l	0.7	No Relaxation
33	Faecal Caliform	IS:1622	Absent	MPN/10 0 ml	Shall notbeDet ectablein any100 MI sample	

(Checked By)





Laboratory: Plot No. 82A, Sector - 5, IMT Manesar, Gurugram - 122051 (Haryana) ISO 9001 | ISO 14001 | ISO 45001

Test Report

Sample Number:

Name & Address of Party:

VEL /DW/07

Village- Raikheda, Block- Tilda,

Sample Description:

Sampling Location:

Sample Collected by

Preservation: Sampling & Analysis

Protocol:

M/s Raipur Energen Limited

Formerly GMR Chhattisgarh Energy Ltd

Dist-Raipur Chhattisgarh

Water Sample

Village- Chicholi Hand Pump Water

Vardan EnviroLab Representative

Refrigerated

IS-10500-2012

Report No.: Format No.:

VEL/W/2112200029

7.8 F 01

Party Reference No.: Reporting Date:

NIL 25/12/2021

Period of Analysis:

20-25/12/2021

Receipt Date:

20/12/2021 15/12/2021

Sampling Date: Sampling Type:

Grab

Sample Quantity:

2.0 Ltr.

Sample Quantity:


2.0 Ltr.

TEST RESULTS

S.No.	Parameters	Protocols	Results	Units	IS:10500-2012		
					Acceptable Limits	Permissible Limits	
1	рH	IS3025 (P-11): 1983 Reaff. 2017	7.52		6.5to 8.5	No Relaxation	
2	Total Dissolved Solids	IS3025 (P-16): 1984 Reaff 2017	331.0	mg/l	500	2000	
3	Total Alkalinity (as CaCO3)	IS:3025 (Part 23): 1986, Reaff. 2019	190.1	mg/l	200	600	
4	Total Hardness (as CaCO3)	IS:3025 (Part 21): 2009, Reaff. 2019	197.9	mg/l	200	600	
5	Nitrate(as NO3)	IS:3025 (Part 34): 1988, Reaff. 2019	3.67	mg/l	45	No Relaxation	
6	Chloride(as Cl)	IS:3025 (Part 32): 1988, Reaff. 2019	60.75	mg/l	250	1000	
7	Sulphate(as SO4)	IS:3025(Part24):1986,Reaff.2019 Turbidity Method	23.88	mg/l	200	400	
8	Calcium(as Ca)	IS:3025 (Part 40): 1991 Reaff. 2019	70.76	mg/l	75	200	
9	Magnesium(as Mg)	IS:3025(Part46):1994,Reaff.2009 (EDTA method)	5.10	mg/l	30	100	
10	Fluorides(as F)	APHA23rd Edition 2017, 4500 FD	0.33	mg/l	1.0	1.5	
11	Total Iron (as Fe)	IS3025(P-53): 2003 Reaffirm 2019	0.15	mg/l	1.0	No Relaxation	
12	Arsenic(as As)	APHA(23rd edition-2017), 3114 C	*BDL(**DL- 0.005)	mg/l	0.01	No Relaxation	
13	Copper(as Cu)	APHA23rdEditionYear2017 MethodNo.3111B	*BDL(**DL- 0.02)	mg/I	0.05	1.5	
14	Zinc(as Zn)	APHA(23rdedition-2017),3030D, 3113 B	*BDL(**DL- 0.20)	mg/l	5.0	15	
15	Selenium(as Se)	APHA(23rd edition-2017), 3114C	*BDL(**DL- 0.005)	mg/l	0.01	No Relaxation	
16	Total Coli form (By MPN Method)	IS:1622	Absent	MPN/1 0 0 ml	Shall notbeDetecta bleinany100 mlsample	NA -	
17	E-Coli	IS:1622	Absent	per 100 ml	Absent/100 ml	Absent/100ml	
18	Turbidity	1S3025(Part10):1984,Ref:2017, (Nephelometeric Method)	*BDL(**DL 1.0)	NTU	1	S	

Cubo Ol (Checked By)

(Authorized Signatory)





	T		ı			
19	Aluminium	IS3025 (Part-55): 2003, Reaff. 2019	*BDL(**DL- 0.03)	mg/l	0.03	0.2
20	Manganese(as Mn)	IS:3025(Part46):1994,Reaff.201 9 (EDTA method)	*BDL(**DL- 0.05)	mg/l	0.1	0.3
21	Ammonia(as NH3)	IS-3025(Part-34)- 1988, RA. 2019	*BDL(**D1 0.3)	mg/l	0.5	No Relaxation
22	Boron(as B)	APHA23rdEditionYear2017 MethodNo.4500B	*BDL(**DL- 0.2)	mg/l	0.5	1.0
23	Cyanide(as CN)	APHA23rd Edition 2017, 4500CN D	*BDL(**DL- 0.05)	mg/l	0.05	No Relaxation
24	Colour	IS3025: 1983 (P-4) RA., 2017	*BDL(**DL1.0)	Hazen Unit	5	15
25	Odour	IS3025 (P-5): RA. 2018	Agreeable	Qualita tive	Agreeable	Agreeable
26	Taste	IS3025(P-8):1984 RA. 2017	Agreeable	Qualita tive	Agreeable	Agreeable
27	Sulphide	IS:3025(Part29):1986,RA.2009 Turbidity Method	*BDL(**DL- 0.05)	mg/l	200	400
28	Phenolic Compound	APHA23rd Edition 2017, 5530C	*BDL(**DL- 0.001)	mg/l	0.001	0.002
29	Anionic Surface Active Agent	APHA23rd Edition 2017, 5540C	*BDL(**DL- 0.05)	mg/l	0.2	1.0
30	Free Residual Chlorine	IS:3025 (Part 26): 19B6 RA 2019	*BDL(**DL- 0.2)	mg/l	0.2	1
31	Mineral Oil	IS3025(P-39)	*BDL(**DL- 0.05)	mg/l	0.5	No Relaxation
32	Bariumas (Ba)	АРНАЗ111В	*BDL(**DL- 0.02)	mg/l	0.7	No Relaxation
33	Faecal Caliform	IS:1622	Absent	MPN/1 0 0 ml	Shall notbeDet ectablein any100 mlsample	

(Checked By)



Laboratory: Plot No. 82A, Sector - 5, IMT Manesar, Gurugram - 122051 (Haryana) ISO 9001 | ISO 14001 | ISO 45001

Test Report

Sample Number:

Name & Address of Party:

VEL/DW/08

M/s Raipur Energen Limited

Formerly GMR Chhattisgarh Energy Ltd

Village- Raikheda, Block- Tilda,

Dist-Raipur Chhattisgarh

Sample Description:

Sampling Location:

Sample Collected by Preservation:

Preservation: Sampling & Analysis Protocol: Water Sample

Near Field Hostal

Vardan EnviroLab Representative Refrigerated

IS-10500-2012

Report No.:

VEL/W/2112200030

Format No.:

7.8 F 01 NIL

Party Reference No.: Reporting Date:

25/12/2021

Period of Analysis:

20-25/12/2021

Receipt Date:

20/12/2021

Sampling Date:

15/12/2021

Sampling Type: Sample Quantity: Grab 2.0 Ltr.

TEST RESULTS

S.No.	Parameters	Protocols	Results	Units	IS:10500-2012	
	The state of the s		110/4/11	Lipolin	Acceptable Limits	Permissible Limits
1	pH	IS3025 (P-11): 1983 Reaff. 2017	7.45		6.5to 8.5	No Relaxation
2	Total Dissolved Solids	IS3025 (P-16): 1984 Reaff 2017	301.0	mg/l	500	2000
3	Total Alkalinity (as CaCO3)	IS:3025 (Part 23): 1986, Reaff. 2019	162.0	mg/l	200	600
4	Total Hardness (as CaCO3)	IS:3025 (Part 21): 2009, Reaff. 2019	178.5	mg/l	200	600
5	Nitrate(as NO3)	IS:3025 (Part 34): 1988, Reaff. 2019	3.34	mg/l	45	No Relaxation
6	Chloride(as CI)	IS:3025 (Part 32): 1988, Reaff. 2019	74.25	mg/l	250	1000
7	Sulphate(as SO4)	IS:3025(Part24):1986,Reaff.2019 Turbidity Method	15.88	mg/l	200	400
8	Calcium(as Ca)	IS:3025 (Part 40): 1991 Reaff. 2019	53.65	mg/l	75	200
9	Magnesium(as Mg)	IS:3025(Part46):1994,Reaff.2009 (EDTA method)	10.78	mg/l	30	100
10	Fluorides(as F)	APHA23rd Edition 2017, 4500 FD	0.32	mg/l	1.0	1.5
11	Total Iron (as Fe)	IS3025(P-53): 2003 Reaffirm 2019	0.18	mg/l	1.0	No Relaxation
12	Arsenic(as As)	APHA(23rd edition-2017), 3114 C	*8DL(**DL- 0.005)	mg/l	0.01	No Relaxation
13	Copper(as Cu)	APHA23rdEditionYear2017 MethodNo.3111B	*BDL(**DL- 0.02)	mg/l	0.05	1.5
14	Zinc(as Zn)	APHA(23rdedition-2017),3030D, 3113 B	*BDL(**DL- 0.20)	ıng/l	5.0	15
15	Selenium(as Se)	APHA(23rd edition-2017), 3114C	*BDL(**DL- 0.005)	mg/l	0.01	No Relaxation
16	Total Coli form (By MPN Method)	IS:1622	Absent	MPN/10 0 ml	Shall notbeDetecta bleinany100 mlsample	NA
17	E-Coli	IS:1622	Absent	per 100 ml	Absent/100 ml	Absent/100ml
18	Turbidity	IS3025(Part10):1984,Ref:2017, (Nephelometeric Method)	*BDL(**DL 1.0)	NTU	1	5

(Checked By)

Cubool





						<u></u>
19	Aluminium	IS3025 (Part-55): 2003, Reaff. 2019	*BDL(**DL- 0.03)	mg/l	0.03	0.2
20	Manganese(as Mπ)	IS:3025(Part46):1994,Reaff.201 9 (EDTA method)	*BDL(**DL- 0.05)	mg/I	0.1	0.3
21	Ammonia(as NH3)	IS-3025(Part-34)- 1988, RA. 2019	*BDL(**DL- 0.3)	mg/l	0.5	No Relaxation
22	Boron(as B)	APHA23rdEditionYear2017 MethodNo.4500B	*BDL(**DL- 0.2)	mg/l	0.5	1.0
23	Cyanide(as CN)	APHA23rd Edition 2017, 4500CN D	*BDL(**DL- 0.05)	mg/l	0.05	No Relaxation
24	Colour	IS3025: 1983 (P-4) RA 2017	*BDL(**DL1.0)	Hazen Unit	5	15
25	Odour	IS3025 (P-5): RA. 2018	Agreeable	Qualita tive	Agreeable	Agreeable
26	Taste	IS3025(P-8):1984 RA. 2017	Agreeable	Qualita tive	Agreeable	Agreeable
27	Sulphide	IS:3025(Part29):1986,RA.2009 Turbidity Method	*BDL(**DL- 0.05)	mg/l	200	400
28	Phenolic Compound	APHA23rd Edition 2017, 5530C	*BDL(**DL- 0.001)	mg/l	0.001	0.002
29	Anionic Surface Active Agent	APHA23rd Edition 2017, 5540C	*BDL(**DL- 0.05)	mg/l	0.2	1.0
30	Free Residual Chlorine	IS:3025 (Part 26): 1986 RA 2019	*BDL(**DL- 0.2)	mg/l	0.2	1
31	Mineral Oil	IS3025(P-39)	*BDL(**DL- 0.05)	mg/l	0.5	No Relaxation
32	Bariumas (Ba)	АРНАЗ111В	*BDL(**DL- 0.02)	mg/l	0.7	No Relaxation
33	Faecal Caliform	IS:1622	Absent	MPN/1 0 0 ml	Shall notbeDet ectablein any100 Ml sample	

(Checked By)





Laboratory: Plot No. 82A, Sector - 5, IMT Manesar, Gurugram - 122051 (Haryana) ISO 9001 | ISO 14001 | ISO 45001

Test Report

Sample Number:

VEL/DW/09

Name & Address of Party:

M/s Raipur Energen Limited

Formerly GMR Chhattisgarh Energy Ltd

Village- Raikheda, Block- Tilda,

Dist-Raipur Chhattisgarh

Sample Description:

Water Sample

Sampling Location:

Village- Mura Hand Pump Water

Sample Collected by Preservation: Sampling & Analysis Vardan EnviroLab Representative Refrigerated IS-10500-2012

Protocol:

Report No.:

VEL/W/2112200031

Format No.:

7.8 F 01 NIL

Party Reference No.: Reporting Date:

25/12/2021

Period of Analysis:

20-25/12/2021

Receipt Date:

20/12/2021

Sampling Date: Sampling Type: 15/12/2021

Sample Quantity:

Grab 2.0 Ltr.

TEST RESULTS

S.No.	Parameters	Protocols	Results	Units	IS:10	500-2012
1 2 3 4 5 6 7 8 9 10 11 12 13 14				edini i	Acceptable Limits	Permissible Limits
1	pH	IS3025 (P-11): 1983 Reaff. 2017	7.60		6.5to 8.5	No Relaxation
2	Total Dissolved Solids	IS3025 (P-16): 1984 Reaff 2017	340.0	mg/l	500	2000
3	Total Alkalinity (as CaCO3)	IS:3025 (Part 23): 1986, Reaff. 2019	164.2	mg/l	200	600
4	Total Hardness (as CaCO3)	IS:3025 (Part 21): 2009, Reaff. 2019	178.5	mg/l	200	600
5	Nitrate(as NO3)	IS:3025 (Part 34): 1988, Reaff. 2019	2.53	mg/l	45	No Relaxation
6	Chloride(as Cl)	IS:3025 (Part 32): 1988, Reaff. 2019	77.14	mg/l	250	1000
7	Sulphate(as SO4)	IS:3025(Part24):1986,Reaff.2019 Turbidity Method	24.31	mg/l	200	400
8	Calcium(as Ca)	IS:3025 (Part 40): 1991 Reaff. 2019	53.65	mg/l	75	200
9	Magnesium(as Mg)	IS:3025(Part46):1994,Reaff.2009 (EDTA method)	10.78	mg/l	30	100
10	Fluorides(as F)	APHA23rd Edition 2017, 4500 FD	0.30	mg/l	1.0	1.5
11	Total Iron (as Fe)	IS3025(P-53): 2003 Reaffirm 2019	0.17	mg/l	1.0	No Relaxation
12	Arsenic(as As)	APHA(23rd edition-2017), 3114 C	*BDL(**DL- 0.005)	mg/l	0.01	No Relaxation
13	Copper(as Cu)	APHA23rdEditionYear2017 MethodNo.3111B	*BDL(**DL- 0.02)	mg/l	0.05	1.5
14	Zinc(as Zn)	APHA(23rdedition-2017),3030D, 3113 B	*BDL(**DL- 0.20)	mg/l	5.0	15
15	Selenium(as Se)	APHA(23rd edition-2017), 3114C	*BDL(**DL- 0.005)	mg/l	0.01	No Relaxation
16	Total Coli form (By MPN Method)	IS:1622	Absent	MPN/1 0 0 ml	Shali notbeDetec tableinany1 00 Ml sample	NA
17	E-Coli	IS:1622	Absent	per 100 ml	Absent/100 ml	Absent/100ml
18	Turbidity	IS3025(Part10):1984,Ref:2017, (Nephelometeric Method)	*BDL(**DL 1.0)	NTU	1	S

(Checked By)

Cubo de





19	Aluminium	I\$3025 (Part-55): 2003, Reaff. 2019	*BDL(**DL- 0.03)	mg/l	0.03	0.2
20	Manganese(as Mn)	IS:3025(Part46):1994,Reaff.201 9 (EDTA method)	*BDL(**DL- 0.05)	mg/l	0.1	0.3
21	Ammonia(as NH3)	IS-3025(Part-34)- 1988, RA. 2019	*BDL(**DL- 0.3)	mg/l	0.5	No Relaxation
22	Boron(as B)	APHA23rdEditionYear2017 MethodNo.4500B	*BDL(**DL- 0.2)	mg/I	0.5	1.0
23	Cyanide(as CN)	APHA23rd Edition 2017, 4500CN D	*BDL(**DL- 0.05)	mg/l	0.05	No Relaxation
24	Colour	IS3025: 1983 (P-4) RA 2017	*BDL(**DL1.0)	Hazen Unit	5	15
25	Odour	IS3025 (P-5): RA. 2018	Agreeable	Qualita tive	Agreeable	Agreeable
26	Taste	IS3025(P-8):1984 RA. 2017	Agreeable	Qualita tive	Agreeable	Agreeable
27	Sulphide	IS:3025(Part29):1986,RA.2009 Turbidity Method	*BDL(**DL- 0.05)	mg/l	200	400
28	Phenolic Compound	APHA23rd Edition 2017, 5530C	*BDL(**DL- 0.001)	mg/l	0.001	0.002
29	Anionic Surface Active Agent	APHA23rd Edition 2017, 5540C	*BDL(**DL- 0.05)	mg/l	0.2	1.0
30	Free Residual Chlorine	IS:3025 (Part 26): 1986 RA 2019	*BDL(**DL- 0.2)	mg/l	0.2	1
31	Mineral Oil	IS3025(P-39)	*BDL(**DL- 0.05)	mg/l	0.5	No Relaxation
32	Bariumas (Ba)	АРНАЗ111В	*BDL(**DL- 0.02)	mg/l	0.7	No Relaxation
33	Faecal Caliform	IS:1622	Absent	MPN/1 0 0 ml	Shall notbeDet ectablein any100 mlsample	

Subo Oly

(Checked By)



3rd Quarterly Environmental Monitaring Report



Figure. No. 6. Plan Showing Surface Water Quality Monitoring Location Map

Location Code: - SW1. Raikheda Talab

SW2. Bangoli Dam

SW3. Mura Talab

SW4. Chhicholi Talab



Laboratory: Plot No. 82A, Sector - 5, IMT Manesar, Gurugram - 122051 (Haryana) ISO 9001 | ISO 14001 | ISO 45001

Test Report

Sample Number:

VEL /W/01

Name & Address of Party:

M/s Raipur Energen Limited

Formerly GMR Chhattisgarh Energy Ltd

Village- Raikheda, Block- Tilda, Dist- Raipur Chhattisgarh

Sample Description: Sampling Location:

Sample Collected by Preservation:

Sampling & Analysis Protocol: Water Sample

Village- Raikheda (Pond Water) Vardan EnviroLab Representative

Refrigerated IS-10500-2012 Report No.:

VEL/W/2112200023

Format No.:

7.8 F 01 NIL

Party Reference No.: Reporting Date:

25/12/2021

Period of Analysis:

20-25/12/2021

Receipt Date:

20/12/2021

Sampling Date:

15/12/2021 15/12/2021

Sampling Type: Sample Quantity: Grab 2.0 Ltr.

TEST RESULTS

.No.	Test Parameters	Test Method	Results	Units
1	Colour	1S 3025: 1987 (P-4) Reaff.2017	*BDL(**DL 1.0)	Hazen
2	Odour	IS 3025 (P-5) : 2018	Agreeable	
3	pH value	IS 3025 (P-11): 1983 Reaff. 2017	7.30	H+
4	Turbidity	IS 3025 (Part 10): 1984, Reaff: 2017, (Nephelometeric Method)	3.5	NTU
5	Total Dissolved Solids	IS 3025 (P-16): 1984 Reaff 2017	186.0	mg/l
6	Chloride (as CI)	IS: 3025 (Part 32): 1988, Reaff. 2019	59.8	mg/l
7	Total Alkalinity (as CaCO3)	IS: 3025 (Part 23): 1986, Reaff. 2019	90.72	mg/l
8	Total Hardness (CaCO3)	IS: 3025 (Part 21): 2009, Reaff. 2019	104.76	mg/l
9	Calcium (as Ca)	IS: 3025 (Part 40): 1991 Reaff. 2019 (EDTA method)	34.99	mg/l
10	Magnesium	IS: 3025 (Part 46): 1994, Reaff. 2019 (EDTA method)	4.20	mg/l
11	Fluoride (as F)	APHA 23rd Edition 2017, 4500FD	0.32	mg/l
12	Nitrate (as NO3)	IS: 3025 (Part 34): 1988, Reaff. 2019 (Chromotropic Method)	2.61	mg/l
13	Phenolic compounds	APHA 23rd Edition 2017, 5530C	*BDL(**DL-0.1)	mg/l
14	Anionic Surface active agents (as MBAS)	APHA 23rd Edition 2017, 5540C	*BDL(**DL-0.05)	mg/l
15	Dissolved oxygen	IS: 3025 (Part-38) : 1989, Ref: 2019	5.8	mg/l
16	Biochemical Oxygen Demand (BOD) (3 days at 27°C)	IS: 3025 (Part-44): 1993, Ref: 2019	4.5	mg/l
17	Chemical Oxygen Demand (COD)	IS: 3025 (Part 58): 2006fef: 2017	16.3	mg/l
18	Residual Free Chlorine	IS:3025(P-26):1986,RA:2019:1986	*BDL(**DL-0.2)	ıng/l

(Checked By)





Laboratory: Plot No. 82A, Sector - 5, IMT Manesar, Gurugram - 122051 (Haryana) ISO 9001 | ISO 14001 | ISO 45001

Test Report

amp	le Number: VEL /W/01	Report N	o.: VEL/W/21122000	23
19	Zinc as (Zn)	APHA (23rd edition), 3030D,3113B	*BDL(**DL-0.20)	mg/
20	Copper (Cu)	APHA (23rd edition), 3111B	*BDL(**DL-0.02)	mg/l
21	Lead as Pb	APHA (23rd edition), 3030D,3113B, 2017	*BDL(**DL-0.005)	mg/
22	Arsenic as As	APHA (23rd edition), 3030D,3114C, 2017	*BDL(**DL-0.005)	mg/
23	Cyanide as CN	APHA 4500 CN -D	*BDL(**DL-0.05)	mg/
24	Aluminium as Al	IS 3025 (P-55) 2003, RA 2019	*BDL(**DL-0.03)	mg/
25	Boron	APHA (23rd edition) 4500B, 2017	*BDL(**DL-0.2)	mg/
26	Chromium as Cr	APHA (23rd edition), 3030D,3113B, 2017	*BDL(**DL-0.02)	mg/
27	Cadmium as Cd	APHA (23rd edition), 3030D,3113B, 2017	*BDL(**DL-0.002)	mg/
28	Selenium as Se	APHA (23rd edition),3114C, 2017	*BDL(**DL-0.005)	mg/
29	Mercury as Hg	APHA (23rd edition),3114C, 2017	*BDL(**DL-0.0005)	mg/
30	0 & G	IS 3025 (P-39) 1991, RA 2019	*BDL(**DL-0.5)	mg/
31	Sulphate as (SO4)	IS: 3025 (Part 24): 1986, Reaff. 2019 Turbidity Method	10.91	mg/
32	Iron and and an analysis I	IS:3025(P-53):2003,RA.2019:2003	0.10	mg/l
33	Manganese as Mn	APHA3111B	*BDL(**DL-0.05)	mg/l

(Checked By)





Laboratory: Plot No. 82A, Sector - 5, IMT Manesar, Gurugram - 122051 (Haryana) ISO 9001 | ISO 14001 | ISO 45001

Test Report

Sample Number:

Name & Address of Party:

VEL/DW/02

M/s Raipur Energen Limited

Formerly GMR Chhattisgarh Energy Ltd

Village- Raikheda, Block- Tilda, Dist- Raipur Chhattisgarh

Sample Description:

cription: Water Sample

Sampling Location: Sample Collected by

Preservation: Sampling & Analysis

Protocol:

...

Village- Chicholi (Pond Water)

Vardan EnviroLab Representative Refrigerated

IS-10500-2012

Report No.:

VEL/W/2112200024

Format No.: Party Reference No.: 7.8 F 01 NIL

Reporting Date:

25/12/2021

Period of Analysis: Receipt Date:

20-25/12/2021 20/12/2021

Sampling Date:

15/12/2021

Sampling Type: Sample Quantity: Grab 2.0 Ltr.

TEST RESULTS

i.No.	Test Parameters	Test Method	Results	Units
1	Colour	IS 3025: 1987 (P-4) Reaff.2017	*BDL(**DL 1.0)	Hazen
2	Odour	IS 3025 (P-5) : 2018	Agreeable	
3	pH value	IS 3025 (P-11): 1983 Reaff. 2017	7.45	
4	Turbidity	IS 3025 (Part 10): 1984, Reaff: 2017, (Nephelometeric Method)	3.0	NTU
5	Total Dissolved Solids	IS 3025 (P-16): 1984 Reaff 2017	275.0	mg/l
6	Chloride (as CI)	IS: 3025 (Part 32): 1988, Reaff. 2019	73.3	mg/l
7	Total Alkalinity (as CaCO3)	IS: 3025 (Part 23): 1986, Reaff. 2019	131.76	mg/l
8	Total Hardness (CaCO3)	IS: 3025 (Part 21): 2009, Reaff. 2019	147.44	mg/l
9	IS: 3025 (Part 40): 1991 Reaff		39.66	mg/l
10	Magnesium	IS: 3025 (Part 46): 1994, Reaff. 2019 (EDTA method)	11.74	mg/l
11	Fluoride (as F)	APHA 23rd Edition 2017, 4500FD	0.33	mg/l
12	Nitrate (as NO3)	IS: 3025 (Part 34): 1988, Reaff. 2019 (Chromotropic Method)	4.24	mg/l
13	Phenolic compounds	APHA 23rd Edition 2017, 5530C	*BDL(**DL-0.1)	mg/l
14	Anionic Surface active agents (as MBAS)	APHA 23rd Edition 2017, 5540C	*BDL(**DL-0.05)	mg/l
15	Dissolved oxygen	IS: 3025 (Part-38): 1989, Ref: 2019	5.1	mg/l
16	Biochemical Oxygen Demand (BOD) (3 days at 27°C)	IS: 3025 (Part-44): 1993, Ref: 2019	14): 1993, Ref: 2019 10.0	
17	Chemical Oxygen Demand (COD)	IS: 3025 (Part 58): 2006fef: 2017	28.6	mg/l
18	Residual Free Chlorine	IS:3025(P-26):1986,RA:2019:1986	*BDL(**DL-0.2)	mg/l

(Checked By)





Laboratory: Plot No. 82A, Sector - 5, IMT Manesar, Gurugram - 122051 (Haryana) ISO 9001 | ISO 14001 | ISO 45001

Test Report

amp	le Number: VEL /DW/02	Report N	o.: VEL/W/21122000	24
19	Zinc as (Zn)	APHA (23rd edition), 3030D,3113B	*BDL(**DL-0.20)	mg/
20	Copper (Cu)	APHA (23rd edition), 3111B	*BDL(**DL-0.02)	mg/
21	Lead as Pb	APHA (23rd edition), 3030D,3113B, 2017	*BDL(**DL-0.005)	mg/
22	Arsenic as As	APHA (23rd edition), 3030D,3114C, 2017	*BDL(**DL-0.005)	mg/
23	Cyanide as CN	APHA 4500 CN -D	*BDL(**DL-0.05)	mg/
24	Aluminium as Al	IS 3025 (P-55) 2003, RA 2019	*BDL(**DL-0.03)	mg/
25	Boron	APHA (23rd edition) 4500B, 2017	*BDL(**DL-0.2)	mg/
26	Chromium as Cr	APHA (23rd edition), 3030D,3113B, 2017	*BDL(**DL-0.02)	mg/
27	Cadmium as Cd	APHA (23rd edition), 3030D,3113B, 2017	*BDL(**DL-0.002)	mg/
28	Selenium as Se	APHA (23rd edition),3114C, 2017	*BDL(**DL-0.005)	mg/
29	Mercury as Hg	APHA (23rd edition),3114C, 2017	*BDL(**DL-0.0005)	mg/
30	O & G	IS 3025 (P-39) 1991, RA 2019	*BDL(**DL-0.5)	mg/
31	Sulphate as (SO4)	IS: 3025 (Part 24): 1986, Reaff. 2019 Turbidity Method	12.43	mg/
32	Iron	IS:3025(P-53):2003,RA.2019:2003	0.17	mg/
33	Manganese as Mn	АРНА3111В	*BDL(**DL-0.05)	mg/l

(Checked By)





Laboratory: Plot No. 82A, Sector - 5, IMT Manesar, Gurugram - 122051 (Haryana) ISO 9001 | ISO 14001 | ISO 45001

Test Report

Sample Number:

VEL/DW/03

Name & Address of Party:

M/s Raipur Energen Limited

Formerly GMR Chhattisgarh Energy Ltd

Village- Raikheda, Block- Tilda, Dist-Raipur Chhattisgarh

Sample Description:

Water Sample

Sampling Location:

Village- Bangoli Dam (Pond Water)

Sample Collected by Preservation: Sampling & Analysis Protocol:

Refrigerated IS-10500-2012

Vardan EnviroLab Representative

Report No.:

VEL/W/2112200025

Format No.:

7.8 F 01 NIL

Party Reference No.: **Reporting Date:**

25/12/2021

Period of Analysis:

20-25/12/2021

Receipt Date:

20/12/2021

Sampling Date: Sampling Type: 15/12/2021

Sample Quantity:

Grab 2.0 Ltr.

TEST RESULTS

S.No.	Test Parameters	Test Method	Results	Units
1	Colour	IS 3025: 1987 (P-4) Reaff.2017	*BDL(**DL 1.0)	Hazen
2	Odour	IS 3025 (P-5) : 2018	Agreeable	
3	pH value	IS 3025 (P-11): 1983 Reaff. 2017	7.20	
4	Turbidity	IS 3025 (Part 10): 1984, Reaff: 2017, (Nephelometeric Method)	2.5	NTU
5	Total Dissolved Solids	IS 3025 (P-16): 1984 Reaff 2017	194.0	mg/l
6	Chloride (as Cl)	IS: 3025 (Part 32): 1988, Reaff. 2019	66.5	mg/l
7	Total Alkalinity (as CaCO3)	(as CaCO3) IS: 3025 (Part 23): 1986, Reaff. 2019 123.12		mg/l
8	tal Hardness (CaCO3) IS: 3025 (Part 21): 2009, Reaff. 2019		161.02	mg/l
9	Calcium (as Ca)	IS: 3025 (Part 40): 1991 Reaff. 2019 (EDTA method)	45.10	mg/l
10	Magnesium	IS: 3025 (Part 46): 1994, Reaff. 2019 (EDTA method)		mg/l
11	Fluoride (as F)	APHA 23rd Edition 2017, 4500FD	0.34	mg/l
12	Nitrate (as NO3)	IS: 3025 (Part 34): 1988, Reaff. 2019 (Chromotropic Method)	4.24	mg/l
13	Phenolic compounds	APHA 23rd Edition 2017, 5530C	*BDL(**DL-0.1)	mg/l
14	Anionic Surface active agents (as MBAS)	APHA 23rd Edition 2017, 5540C	*BDL(**DL-0.05)	mg/l
15	Dissolved oxygen	IS: 3025 (Part-38): 1989, Ref: 2019	4.8	mg/l
16	Biochemical Oxygen Demand (BOD) (3 days at 27°C)	Biochemical Oxygen Demand (BOD) (3 IS: 3025 (Part-44): 1993, Ref: 2019 9.0		mg/l
17	Chemical Oxygen Demand (COD)	IS: 3025 (Part 58): 2006fef: 2017	24.9	mg/l
18	Residual Free Chlorine	IS:3025(P-26):1986,RA:2019:1986	*BDL(**DL-0.2)	mg/l





Laboratory: Plot No. 82A, Sector - 5, IMT Manesar, Gurugram - 122051 (Haryana) ISO 9001 | ISO 14001 | ISO 45001

Test Report

amp	le Number: VEL /DW/03	Report N	o.: VEL/W/21122000	25
19	Zinc as (Zn)	APHA (23rd edition), 3030D,3113B	*BDL(**DL-0.20)	mg/
20	Copper (Cu)	APHA (23rd edition), 3111B	*BDL(**DL-0.02)	mg/
21	Lead as Pb	APHA (23rd edition), 3030D,3113B, 2017	*BDL(**DL-0.005)	mg/
22	Arsenic as As	APHA (23rd edition), 3030D,3114C, 2017	*BDL(**DL-0.005)	mg/
23	Cyanide as CN	APHA 4500 CN -D	*BDL(**DL-0.05)	mg/
24	Aluminium as Al	IS 3025 (P-55) 2003, RA 2019	*BDL(**DL-0.03)	mg/
25	Boron	APHA (23rd edition) 4500B, 2017	*BDL(**DL-0.2)	mg/
26	Chromium as Cr	APHA (23rd edition), 3030D,3113B, 2017	*BDL(**DL-0.02)	mg/
27	Cadmium as Cd	APHA (23rd edition), 3030D,3113B, 2017	*BDL(**DL-0.002)	mg/
28	Selenium as Se	APHA (23rd edition),3114C, 2017	*BDL(**DL-0.005)	mg/
29	Mercury as Hg	APHA (23rd edition),3114C, 2017	*BDL(**DL-0.0005)	mg/
30	0 & G	IS 3025 (P-39) 1991, RA 2019	*BDL(**DL-0.5)	mg/
31	Sulphate as (SO4)	IS: 3025 (Part 24): 1986, Reaff. 2019 Turbidity Method	14.59	mg/
32	Iron	IS:3025(P-53):2003,RA.2019:2003	0.19	mg/
33	Manganese as Mn	АРНАЗ111В	*BDL(**DL-0.05)	mg/l

(Checked By)





Laboratory: Plot No. 82A, Sector - 5, IMT Manesar, Gurugram - 122051 (Haryana) ISO 9001 | ISO 14001 | ISO 45001

Test Report

Sample Number:

VEL/DW/04

Name & Address of Party:

M/s Raipur Energen Limited

Formerly GMR Chhattisgarh Energy Ltd

Village- Raikheda, Block- Tilda,

Dist-Raipur Chhattisgarh

Sample Description:

Water Sample

Sampling Location:

Village- Mura (Pond Water)

Sample Collected by Preservation:

Vardan EnviroLab Representative

Sampling & Analysis Protocol:

Refrigerated

IS-10500-2012

VEL/W/2112200026 Report No.:

Format No.:

7.8 F 01 NIL

Party Reference No.: Reporting Date:

25/12/2021

Period of Analysis:

20-25/12/2021

Receipt Date:

20/12/2021

Sampling Date:

15/12/2021

Sampling Type: Sample Quantity: Grab 2.0 Ltr.

TEST RESULTS

.No.	Test Parameters	Test Method	Results	Units
1	Colour	IS 3025: 1987 (P-4) Reaff:2017	*BDL(**DL 1.0)	Hazen
2	Odour	IS 3025 (P-5) : 2018	Agreeable	46
3	pH value	IS 3025 (P-11): 1983 Reaff. 2017	7.68	
4	Turbidity	IS 3025 (Part 10): 1984, Reaff: 2017, (Nephelometeric Method)	4.0	NTU
5	Total Dissolved Solids	IS 3025 (P-16): 1984 Reaff 2017	204.0	mg/l
6	Chloride (as CI)	IS: 3025 (Part 32): 1988, Reaff. 2019	57.9	mg/l
7	Total Alkalinity (as CaCO3)	ity (as CaCO3) IS: 3025 (Part 23): 1986, Reaff. 2019 10		mg/l
8	Total Hardness (CaCO3)	ness (CaCO3) IS: 3025 (Part 21): 2009, Reaff. 2019 106		mg/l
9	alcium (as Ca) IS: 3025 (Part 40): 1991 Reaff. 2019 (EDTA method)		36.54	mg/l
10	Magnesium	IS: 3025 (Part 46): 1994, Reaff. 2019 (EDTA method)	3.73	mg/l
11	Fluoride (as F)	APHA 23rd Edition 2017, 4500FD	0.34	mg/l
12	Nitrate (as ND3)	IS: 3025 (Part 34): 1988, Reaff. 2019 (Chromotropic Method)	3.91	mg/l
13	Phenolic compounds	APHA 23rd Edition 2017, 5530C	*BDL(**DL-0.1)	mg/l
14	Anionic Surface active agents (as MBAS)	APHA 23rd Edition 2017, 5540C	*BDL(**DL-0.05)	mg/l
15	Dissolved oxygen	IS: 3025 (Part-38): 1989, Ref: 2019	5.8	mg/l
16	Biochemical Oxygen Demand (BOD) (3 days at 27°C)			mg/l
17	Chemical Oxygen Demand (COD)	IS: 3025 (Part 58): 2006fef: 2017	36.7	mg/l
18	Residual Free Chlorine	IS:3025(P-26):1986,RA:2019:1986	*BDL(**DL-0.2)	mg/l

(Checked By)





Laboratory: Plot No. 82A, Sector - 5, IMT Manesar, Gurugram - 122051 (Haryana) ISO 9001 | ISO 14001 | ISO 45001

Test Report

amp	le Number: VEL /DW/04	Report N	o.: VEL/W/21122000	26
19	Zinc as (Zn)	APHA (23rd edition), 3030D,3113B	*BDL(**DL-0.20)	mg/
20	Copper (Cu)	APHA (23rd edition), 3111B	*BDL(**DL-0.02)	mg/
21	Lead as Pb	APHA (23rd edition), 3030D,3113B, 2017	*BDL(**DL-0.005)	mg/
22	Arsenic as As	APHA (23rd edition), 3030D,3114C, 2017	*BDL(**DL-0.005)	mg/
23	Cyanide as CN	APHA 4500 CN -D	*BDL(**DL-0.05)	mg/
24	Aluminium as Al	IS 3025 (P-55) 2003, RA 2019	*BDL(**DL-0.03)	mg/
25	Boron	APHA (23rd edition) 4500B, 2017	*BDL(**DL-0.2)	mg/
26	Chromium as Cr	APHA (23rd edition), 3030D,3113B, 2017	*BDL(**DL-0.02)	mg/
27	Cadmium as Cd	APHA (23rd edition), 3030D,3113B, 2017	*BDL(**DL-0.002)	mg/
28	Selenium as Se	APHA (23rd edition),3114C, 2017	*BDL(**DL-0.005)	mg/
29	Mercury as Hg	APHA (23rd edition),3114C, 2017	*BDL(**DL-0.0005)	mg/
30	O & G	IS 3025 (P-39) 1991, RA 2019	*BDL(**DL-0.5)	mg/
31	Sulphate as (SO4)	IS: 3025 (Part 24): 1986, Reaff. 2019 Turbidity Method	15.88	mg/
32	Iron	IS:3025(P-53):2003,RA.2019:2003	0.21	mg/l
33	Manganese as Mn	APHA3111B	*BDL(**DL-0.05)	mg/l

(Checked By)



4.5 Soil Quality Analysis



Figure No. 8. Plan Showing Soil Sample Monitoring Location Map

Location Code: -

- S1- Near Field Hostel
- S2- Raikhera Village
- S3- Mura Village
- S4- Gaitara Village
- S5- Chicholi Village



Laboratory: Plot No. 82A, Sector - 5, IMT Manesar, Gurugram - 122051 (Haryana) ISO 9001 | ISO 14001 | ISO 45001

Test Report

Sample Number:

VEL/S0/01

Report No.:

VEL/S0/2112200001

Name & Address of

M/s Raipur Energen Limited

Format No.:

7.8 F 01

the Party:

Formerly GMR Chhattisgarh Energy Ltd Village- Raikheda, Block- Tilda, Dist-

Party Reference No.: Reporting Date:

Period of Analysis:

NIL 25/12/2021

20/12/2021 to 25/12/2021

Sample Description: Sample Location:

SOIL **Near Field Hostel** 20/12/2021

Sample Collected By:

Receipt Date: 15/12/2021 Sampling Date:

Parameter Required:

VEL Team

Sample Quantity:

2 kg.

Sampling and Analysis

As per work order IS 2720, APHA & USDA

Raipur Chhattisgarh

Composite Sampling Type: **Packing Status:** Temp. Sealed

Protocol:

S. No.	Parameters	Test Method	Results	Units
1	pH(at 25°C)	IS: 2720 (P- 26): 1987,RA: 2016	7.30	-
2	Electrical Conductivity	IS14767: 2000 RA:2016	0.168	mS/cm
3	Colour	USDA:1954-Reaffirmed,2010	Grey	
4	Water holding capacity	USDA:1954-Reaffirmed,2010	25.84	%
5	Bulk density	USDA:1954(Page-121) RA: 2014	1.17	gm/cc
6	Chloride	USDA:1954Method 13 (Page-98) RA: 2010	245.25	mg/kg
7	Calcium(as Ca)	Lab SOP no. VEL/STP/01: 2018	256.09	mg/kg
8	Sodium(as Na)	USDA:1954Method 10A (Page-96) RA: 2010	140.1	mg/kg
9	Potassium(as K)	Lab SOP no. VEL/STP/01: 2018	86,77	Kg/hec
10	Organic Matter	IS2720 (P-22) 1972 RA:2015	0.65	%
11	Magnesium(as Mg)	Lab SOP no. VEL/STP/01: 2018	148.55	mg/kg
12	Available Nitrogen (as N)	IS: 14684,1999 RA: 2015	244.29	kg./hec
13	Total Zinc (as Zn)	USEPA3050 B: 1996	51.20	mg/kg
14	Total Manganese (as Mn)	USEPA3050	173.08	mg/kg
15	Total Chromium (as Cr)	USEPA3050 B:1996	5.22	mg/kg
16	Total Lead (as Pb)	USEPA3050 B: 1996	14.18	mg/kg
17	Total Cadmium (as Cd)	USEPA3050	8.63	mg/kg
18	Total Copper (as Cn)	USEPA3050 B: 1996	11.36	mg/kg
19	Soil Texture			u-a
20	Available Phosphorus	Lab SOP No.VEL/STP/01:2018	39.73	kg./hec

(Checked By)





Laboratory: Plot No. 82A, Sector - 5, IMT Manesar, Gurugram - 122051 (Haryana) ISO 9001 | ISO 14001 | ISO 45001

Test Report

Sample Number:

VEL/S0/02

Report No.:

VEL/S0/2112200002

Name & Address of

M/s Raipur Energen Limited Formerly GMR Chhattisgarh Energy L

Format No.:

7.8 F 01

the Party:

Formerly GMR Chhattisgarh Energy Ltd Village- Raikheda, Block- Tilda, Dist-

Party Reference No.:

25/12/2021

Raipur Chhattisgarh Reporting Date:

Period of Analysis:

20/12/2021 to 25/12/2021

Sample Description : Sample Location : SOIL

Receipt Date:

20/12/2021

Sample Collected By:

Village- Raikheda VEL Team Sampling Date: 15/12/2021 Sample Quantity: 2 kg.

Parameter Required : Sampling and Analysis

As per work order IS 2720, APHA & USDA Sampling Type: Packing Status: Composite Temp. Sealed

Protocol:

S. No.	Parameters	Test Method	Results	Units
1	pH(at 25°C)	IS: 2720 (P- 26): 1987,RA: 2016	7.20	1
2	Electrical Conductivity	IS14767: 2000 RA:2016	0.135	mS/cm
3	Colour	USDA:1954-Reaffirmed,2010	Grey	17
4	Soil Texture	IS:2720(P-4) RA:2006	Silty Clay	
5	Water holding capacity	USDA:1954-Reaffirmed,2010	35.61	%
6	Bulk density	USDA:1954(Page-121) RA: 2014	1.23	gm/cc
7	Chloride	USDA:1954Method 13 (Page-98) RA: 2010	70.45	mg/kg
8	Potassium(as K)	Lab SOP no. VEL/STP/01: 2018	255.25	Kg/hec
9	Sodium(as Na)	USDA:1954Method 10A (Page-96) RA: 2010	171.9	mg/kg
10	Organic Matter	IS2720 (P-22) 1972 RA:2015	0.58	%
11	Available Phosphorus	Lab SOP No.VEL/STP/01:2018	51.60	kg./hec
12	Calcium(as Ca)	Lab SOP no. VEL/STP/01; 2018	389.63	mg/kg
13	Magnesium(as Mg)	Lab SOP no. VEL/STP/01: 2018	130.64	mg/kg
14	Available Nitrogen (as N)	IS: 14684,1999 RA: 2015	211.94	kg./hec
15	Total Zinc (as Zn)	USEPA3050 B: 1996	65.20	mg/kg
16	Total Manganese (as Mn)	USEPA3050	195.08	mg/kg
17	Total Chromium (as Cr)	USEPA3050 B:1996	5.21	mg/kg
18	Total Lead (as Pb)	USEPA3050 B: 1996	19.62	mg/kg
19	Total Cadmium (as Cd)	USEPA3050	8.41	mg/kg
20	Total Copper (as Cu)	USEPA3050 B: 1996	15.42	mg/kg

(Checked By)





Laboratory: Plot No. 82A, Sector - 5, IMT Manesar, Gurugram - 122051 (Haryana) ISO 9001 | ISO 14001 | ISO 45001

Test Report

Sample Number: Name & Address of

Sample Description:

Sample Collected By:

Parameter Required:

Sampling and Analysis

Sample Location:

the Party:

Protocol:

VEL/S0/03

SOIL

M/s Raipur Energen Limited

Formerly GMR Chhattisgarh Energy Ltd Village- Raikheda, Block- Tilda, Dist-

Raipur Chhattisgarh

Report No.:

VEL/S0/2112200003

Format No.:

7.8 F 01

Party Reference No.:

NIL

Reporting Date:

25/12/2021

Period of Analysis:

20/12/2021 to 25/12/2021

Receipt Date:

20/12/2021

Sampling Date:

15/12/2021

Sample Quantity:

2 kg.

As per work order

Village-Mura

VEL Team

IS 2720, APHA & USDA

Sampling Type: Composite **Packing Status:** Temp. Sealed

S. No.	Parameters	Test Method	Results	Units
1	pH(at 25°C)	IS: 2720 (P- 26): 1987,RA: 2016	7.15	•
2	Electrical Conductivity	IS14767: 2000 RA:2016	0.168	mS/cm
3	Colour	USDA:1954-Reaffirmed,2010	Grey	
4	Soil Texture	IS:2720(P-4) RA:2006	Silty Clay	**
5	Water holding capacity	USDA:1954-Reaffirmed,2010	40.19	%
6	Bulk density	USDA:1954(Page-121) RA: 2014	1.39	gm/cc
7	Chloride	USDA:1954Method 13 (Page-98) RA: 2010	65.41	mg/kg
8	Potassium(as K)	Lab SOP no. VEL/STP/01: 2018	262.30	Kg/hec.
9	Sodium(as Na)	USDA:1954Method 10A (Page-96) RA: 2010	156.5	mg/kg
10	Organic Matter	IS2720 (P-22) 1972 RA:2015	0.70	%
11	Available Phosphorus	Lab SOP No.VEL/STP/01:2018	49.81	kg./hec.
12	Calcium(as Ca)	Lab SOP no. VEL/STP/01: 2018	394.24	mg/kg
13	Magnesium(as Mg)	Lab SOP no. VEL/STP/01: 2018	144.07	mg/kg
14	Available Nitrogen (as N)	IS: 14684,1999 RA: 2015	229.27	kg./hec.
15	Total Zinc (as Zn)	USEPA3050 B: 1996	69,10	mg/kg
16	Total Manganese (as Mn)	USEPA3050	201,05	mg/kg
17	Total Chromium (as Cr)	USEPA3050 B:1996	7.11	mg/kg
18	Total Lead (as Pb)	USEPA3050 B: 1996	22,38	mg/kg
19	Total Cadmium (as Cd)	USEPA3050	5.41	mg/kg
20	Total Copper (as Cu)	USEPA3050 B: 1996	16.36	mg/kg

(Checked By





Laboratory: Plot No. 82A, Sector - 5, IMT Manesar, Gurugram - 122051 (Haryana) ISO 9001 | ISO 14001 | ISO 45001

Test Report

Sample Number: Name & Address of

Sample Description:

Sample Collected By:

Parameter Required:

Sample Location:

the Party:

VEL/S0/04

M/s Raipur Energen Limited

Formerly GMR Chhattisgarh Energy Ltd Village- Raikheda, Block- Tilda, Dist-

Raipur Chhattisgarh

Report No.:

VEL/S0/2112200004

Format No.:

7.8 F 01

Party Reference No.:

NIL

Reporting Date:

25/12/2021

Period of Analysis:

20/12/2021 to 25/12/2021

Receipt Date:

20/12/2021

Sampling Date:

15/12/2021

Village- Gaitara **VEL Team**

Sample Quantity:

2 kg.

SOIL

As per work order IS 2720, APHA & USDA

Sampling Type: **Packing Status:** Composite Temp. Sealed

Sampling and Analysis Protocol:

S. No.	Parameters	Test Method	Results	Units
1	pH(at 25°C)	IS: 2720 (P- 26): 1987,RA: 2016	7.45	•
2	Electrical Conductivity	IS14767: 2000 RA:2016	0.178	mS/cm
3	Colour	USDA:1954-Reaffirmed,2010	Grey	-
4	Soil Texture	IS:2720(P-4) RA:2006	Silty Clay	Vile OL
5	Water holding capacity	USDA:1954-Reaffirmed,2010	37.52	%
6	Bulk density	USDA:1954(Page-121) RA: 2014	1.32	gm/cc
7	Chloride	USDA:1954Method 13 (Page-98) RA: 2010	60.21	mg/kg
8	Potassium(as K)	Lab SOP no. VEL/STP/01: 2018	209.77	Kg/hec.
9	Sodium(as Na)	USDA:1954Method 10A (Page-96) RA: 2010	148.3	mg/kg
10	Organic Matter	IS2720 (P-22) 1972 RA:2015	0.67	%
11	Available Phosphorus	Lab SOP No.VEL/STP/01:2018	50.81	kg./hec.
12	Calcium(as Ca)	Lab SOP no. VEL/STP/01: 2018	406.30	mg/kg
13	Magnesium(as Mg)	Lab SOP no. VEL/STP/01: 2018	201.45	mg/kg
14	Available Nitrogen (as N)	IS: 14684,1999 RA: 2015	198.70	kg./hec.
15	Total Zinc (as Zn)	USEPA3050 B: 1996	57.21	mg/kg
16	Total Manganese (as Mn)	USEPA3050	190.05	mg/kg
17	Total Chromium (as Cr)	USEPA3050 B:1996	6.05	mg/kg
18	Total Lead (as Pb)	USEPA3050 B: 1996	23.20	mg/kg
19	Total Cadmium (as Cd)	USEPA3050	4.81	mg/kg
20	Total Copper (as Cu)	USEPA3050 B: 1996	14.18	mg/kg

(Checked By





Laboratory: Plot No. 82A, Sector - 5, IMT Manesar, Gurugram - 122051 (Haryana) ISO 9001 | ISO 14001 | ISO 45001

Test Report

Sample Number:

VEL/S0/05

Report No.:

VEL/S0/2112200005

Name & Address of

M/s Raipur Energen Limited

Format No.:

7.8 F 01

NIL

the Party:

Formerly GMR Chhattisgarh Energy Ltd Village- Raikheda, Block- Tilda, Dist-

Party Reference No.:

25/12/2021

Raipur Chhattisgarh

Reporting Date: Period of Analysis:

20/12/2021 to 25/12/2021

Sample Description:

SOIL

Receipt Date:

20/12/2021

Sample Location: Sample Collected By: Village-Chicholi **VEL Team**

Sampling Date: Sample Quantity: 15/12/2021 2 kg.

Parameter Required : Sampling and Analysis

As per work order IS 2720, APHA & USDA Sampling Type: **Packing Status:**

Composite Temp. Sealed

Protocol:

S. No.	Parameters	Test Method	Results	Units
1	pH(at 25°C)	IS: 2720 (P- 26): 1987,RA: 2016	6.98	-
2	Electrical Conductivity	IS14767: 2000 RA:2016	0.140	mS/cm
3	Colour	USDA:1954-Reaffirmed,2010	Grey	
4	Soil Texture	IS:2720(P-4) RA:2006	Silty Clay	
5	Water holding capacity	USDA:1954-Reaffirmed,2010	38.65	%
6	Bulk density	USDA:1954(Page-121) RA: 2014	1.30	gm/cc
7	Chloride	USDA:1954Method 13 (Page-98) RA: 2010	78.21	mg/kg
8	Potassium(as K)	Lab SOP no. VEL/STP/01: 2018	283.63	Kg/hec
9	Sodium(as Na)	USDA:1954Method 10A (Page-96) RA: 2010	171.1	mg/kg
10	Organic Matter	IS2720 (P-22) 1972 RA:2015	0.55	%
11	Available Phosphorus	Lab SOP No.VEL/STP/01:2018	52.62	kg./hec
12	Calcium(as Ca)	Lab SOP no. VEL/STP/01: 2018	379.40	mg/kg
13	Magnesium(as Mg)	Lab SOP no. VEL/STP/01: 2018	163.33	mg/kg
14	Available Nitrogen (as N)	IS: 14684,1999 RA: 2015	225.01	kg./hec
15	Total Zinc (as Zn)	USEPA3050 B: 1996	62,45	mg/kg
16	Total Manganese (as Mn)	USEPA3050	236.05	mg/kg
17	Total Chromium (as Cr)	USEPA3050 B:1996	6.12	mg/kg
18	Total Lead (as Pb)	USEPA3050 B: 1996	23.84	mg/kg
19	Total Cadmium (as Cd)	USEPA3050	5.60	mg/kg
20	Total Copper (as Cu)	USEPA3050 B: 1996	15.21	mg/kg

(Checked By)

4.6 Waste Water Sample Analysis Report



Locations

1. STP Outlet

Sample Number:

VEL /WW/01

Name & Address of Party:

M/s Raipur Energen Limited

Formerly GMR Chhattisgarh Energy Ltd Village: Raikheda, Block-Tilda, Dist-Raipur

Chhattisgarh

Sample Description:

Waste Water

Sampling Location: Sample Collected by:

STP Outlet

Vardan EnviroLab Representative

Report No.:

VEL/WW/2112200023

Format No.:

7.8 F-01

Party Reference No.:

e No.: NIL

Reporting Date:

25/12/2**02**1

Period Analysis

20/12/2021 to 25/12/2021

Receipt Date:

20/12/2021

Sampling Date: Sampling Quantity: 15/12/2021 2 Ltr.

Parameter Required:

As per Work Order

TEST RESULT

(영화(1)	gerander gerander gerander	The Service of the se	V wang		e ta e est personale de la composición
1.	pН	IS 3025(P-11):1983.RA.2017	7.35		5.5-9.0
2.	Total Suspended Solids	IS 3025(P-17):1984.RA.2017	19.60	mg/l	100.0
3.	Oil& Grease	IS 3025(P-39):1991.RA.2019	1.2	mg/l	10.0
4.	BOD(3 days @ 27°C)	IS 3025(P-44):1993.RA.2019	13.0	mg/l	30.0
5.	COD	IS 3025(P-58):2006.RA.2017	73.4	mg/l	250.0

(Checked By)

3rd Quarterly Environmental Manitaring Report

4.7 Stack Emission Analysis Report

Locations

- 1. TPP (Unit-1)
- 2. TPP (Unit-2)



Laboratory: Plot No. 82A, Sector - 5, IMT Manesar, Gurugram - 122051 (Haryana) ISO 9001 | ISO 14001 | ISO 45001

Test Report

Sample Number:

VEL/REL/S/01

Name & Address of Party:

M/s Raipur Energen Limited

Formerly GMR Chhattisgarh Energy Ltd Village- Raikheda, Block- Tilda, Dist-

Raipur Chhattisgarh

Report No .: Format No.: VEL /S/2112200020

5.10 F-01

Party Reference No.:

Reporting Date:

25/12/2021

Period of Analysis:

20/12/2021 to 25/12/2021

Receipt Date:

20/12/2021

Sample Description:

STACK EMISSION MONITORING

Sample Collected Date & Time of Sampling

Location

Sampling duration (Minutes) **Meteorological Condition**

Stack Attached Stack Diameter

Protocol used

Stack Height Instrument calibration status Ambient Temperature - Ta (°C) Temperature of Stack Gases - Ts (OC)

Velocity of Stack Gases (m/sec.) Flow rate of PM (LPM) **Total Gas Quantity** Sampling condition

VEL Team

15/12/2021 TPP (Unit-I)

30.0 & (12:00 to 12:30 Hrs.)

Clear Sky ESP

7.5 m 275 m Calibrated

22.0 125 23.20

33.0 3687930.0 Nm3/hr

Isokinetic IS-11255 &EPA

RESULTS

S. No.	Parameter	Protocol	Results	Units	Limits
1.	Particulate Matter (as PM)	IS 11255 (P-1) :1985,RA,2014	44.83	mg/Nm3	50.0
2.	Sulphur Dioxide (as SO2)	IS: 11255 (p-2)1985, RA. 2014	1121.31	mg/Nm3	**
3.	Ammonia (as NH3)	IS:11255 (P-6):1999,RA.2014	6.85	mg/Nm3	
4.	Hydrogen Sulphide	IS:11255 (P-4):2006,RA.2014	2.25	mg/Nm3	**
5.	Oxide of Nitrogen (as NO2)	IS 11255 (P-7)RA,2017	338.45	mg/Nm3	~
6.	Water Vapor	Gas Analyzer	3.20	%	
7.	Carbon Monoxide (as CO)	CO By Analyzer	5.89	mg/Nm3	
8.	Carbon Dioxide	IS:13270, Orsat Analysis ,RA 2005	6.39	%	de.
9.	Oxygen	SOP, SP-188,Issue No. 01.2018	7.09	%	
10.	Mercury (as Hg)	APHA 3rd ed,2017, 303A (Page No. 365)	BDL(DL0.005)	mg/Nm3	0.03

BDL*(Below Detection Limit) ** (DL Detection Limit)

(Checked By)

Cuboal





Laboratory: Plot No. 82A, Sector - 5, IMT Manesar, Gurugram - 122051 (Haryana) ISO 9001 | ISO 14001 | ISO 45001

Test Report

Sample Number:

VEL/REL/S/02

Name & Address of Party:

M/s Raipur Energen Limited

Formerly GMR Chhattisgarh Energy Ltd Village- Raikheda, Block- Tilda, Dist-

Raipur Chhattisgarh

Report No.: Format No.: VEL /S/2112200021

5.10 F-01

Party Reference No.:

NIL

Reporting Date:

25/12/2021

Period of Analysis:

20/12/2021 to 25/12/2021

Receipt Date:

20/12/2021

Sample Description:

STACK EMISSION MONITORING

Sample Collected : VEL Team
Date & Time of Sampling : 15/12/2021
Location : TPP (Unit-II)

Sampling duration (Minntes) : 34.0 & (12:45 to 13:19 Hrs.)

Clear Sky **Meteorological Condition** ESP Stack Attached Stack Diameter 7.5 m 275 m Stack Height Calibrated Instrument calibration status 22.0 Ambient Temperature - Ta (°C) Temperature of Stack Gases - Ts (OC) 128 20.79 Velocity of Stack Gases (m/sec.) Flow rate of PM (LPM) 29

Total Gas Quntity : 3304830.0 Nm³/hr
Sampling condition : Isokinetic
Protocol used : IS-11255 &EPA

RESULTS

S. No.	Parameter	Protocol	Results	Units	Limits
1.	Particulate Matter (as PM)	IS 11255 (P-1) :1985,RA,2014	46.21	mg/Nm3	50.0
2.	Sulphur Dioxide (as SO2)	IS: 11255 (p-2)1985, RA. 2014	1089.44	mg/Nm3	
3.	Ammonia (as NH3)	IS:11255 (P-6):1999,RA.2014	8.52	mg/Nm3	
4.	Hydrogen Sulphide	IS:11255 (P-4):2006,RA.2014	1.90	mg/Nm3	
5.	Oxide of Nitrogen (as NO2)	IS 11255 (P-7)RA,2017	419.68	mg/Nm3	
6.	Water Vapor	Gas Analyzer	3.59	%	
7.	Carbon Monoxide (as CO)	CO By Analyzer	6.90	mg/Nm3	
8.	Carbon Dioxide	IS:13270, Orsat Analysis ,RA 2005	7.84	%	
9.	Oxygen	SOP, SP-188,Issue No. 01.2018	5.85	%	
10.	Mercury (as Hg)	APHA 3rd ed,2017, 303A (Page No. 365)	BDL(DL0.005)	mg/Nm3	0.03

BDL*(Below Detection Limit) ** (DL Detection Limit)

(Checked By)

Cuboa



Chapter - 5.0 CONCLUSION

RAIPUR ENERGEN LIMITED., authorities have been taken successful steps in controlling environmental pollution in and around the project. This fact is clear from analytical results of different environmental parameters. A brief conclusion is as follows.

Sr. No.	Environmental Parameters	Conclusion
5.1	Air Environment	After analysis of the samples from five different locations it is observed that both the individuals and average concentration of air pollutants in respect of SO ₂ , NO ₂ , PM ₁₀ , PM _{2.5} , CO and Mercury are well within the prescribed limits of NAAQM standards. People of township and of surrounding villages do not have any problems regarding the air quality and have no grievances because of Thermal Power Plant activities.
5.2	Water Environment	The analytical result of the samples from the ground water of villages, surface water from river, and domestic & industrial effluent after treatment shows that the concentrations of different water parameters are well within prescribed limits and will not cause any adverse impact on human health and on surrounding area. People of surrounding areas express satisfaction about the water quality of That area.
5.3	Noise Environment	The observations taken at four village location during day and night time shows that the noise level are well within prescribed limits of CPCB. Hence there is no possibility of any adverse effect of noise generated due to Thermal Power Plant activities on peoples of Surrounding areas.

All the above details show that Thermal Power Plant of RAIPUR ENERGEN LIMITED, is not causing any adverse impact on the human health and ecological balance.



Laboratory: Plot No. 82A, Sector - 5, IMT Manesar, Gurugram - 122051 (Haryana) ISO 9001 | ISO 14001 | ISO 45001

Test Report

Sample Number:

VEL/BMD/C/01

Report No.:

VEL/C/2112200001

Name & Address of Party:

M/s Raipur Energen Limited

Format No.:

7.8 F-01

Maine & Address of Farty.

Formerly GMR Chhattisgarh Energy Ltd

Party Reference No.:

NIL

Village- Raikheda, Block- Tilda, Dist-Raipur Chhattisgarh

Reporting Date:

25/12/2021

Period of Analysis:

20/12/2021 to 25/12/2021

Receipt Date:

20/12/2021

Sample Description:

COAL

Sampling Date:

15/12/2021

Sample Collected by

Vardan EnviroLab Representative

Sampling Quantity:

500 gm

Sampling & Analysis Protocol

IS 1350

Packing Status:

Temp Sealed

TEST RESULTS

Sl. No.	Parameter	Protocol	Result	Unit
		ANALYSIS OF COAL		*
1.	Mercury (as Hg)	By AAS Method	BDL	mg/kg
2.	Lead (as Pb)	By AAS Method	3.85	mg/kg
3.	Cadmium (as Cd)	By AAS Method	0.09	mg/kg
4.	Arsenic (as As)	By AAS Method	0.07	mg/kg

(Checked By)



Laboratory: Plot No. 82A, Sector - 5, IMT Manesar, Gurugram - 122051 (Haryana) ISO 9001 | ISO 14001 | ISO 45001

Test Report

Sample Number:

VEL/FA/01

Name & Address of the Party:

M/s Raipur Energen Limited

Formerly GMR Chhattisgarh Energy Ltd

Village- Raikheda, Block- Tilda, Dist-

Raipur Chhattisgarh

Sampling Description: Sample Collected by: Parameter Required: FLY ASH

Vardan Envirolab Team As per Work Order Report No.: Format No.: VEL/FA/2112200002

5.10 F-01

Party Reference No.: NII

Reporting Date:

25/12/2021

Period of Analysis:

20/12/2021 to 25/12/2021

Receipt Date:

20/12/2021

Sampling Date: Sampling Quantity: 15/12/2021 250 gm.

TEST RESULTS

S. No.	Parameter	Result	Unit
1.	Arsenic as As (mg/kg)	0.32	mg/kg
2.	Lead as Pb (mg/kg)	0.98	mg/kg
3.	Mercury as Hg (mg/kg)	0.54	mg/kg
4.	Chromium as Cr (mg/kg)	0.70	mg/kg

(Checked by)





Laboratory: Plot No. 82A, Sector - 5, IMT Manesar, Gurugram - 122051 (Haryana) ISO 9001 | ISO 14001 | ISO 45001

Test Report

Sample Number:

VEL/BA/01

Name & Address of the Party:

Sampling Description:

Sample Collected by:

Parameter Required:

M/s Raipur Energen Limited

Formerly GMR Chhattisgarh Energy Ltd Village- Raikheda, Block- Tilda, Dist-

Raipur Chhattisgarh

BOTTOM ASH

Vardan Envirolab Team As per Work Order

Report No.: Format No.: VEL/BM/2112200002

5.10 F-01

Party Reference No.:

Reporting Date:

25/12/2021

Period of Analysis:

20/12/2021 to 25/12/2021

Receipt Date:

20/12/2021

Sampling Date: Sampling Quantity:

15/12/2021 250 gm.

TEST RESULTS

S. No.	Parameter	Result	Unit
1.	Arsenic (as As)	0.28	mg/kg
2.	Lead (as Pb)	5.96	mg/kg
3.	Mercury (as Hg)	0.60	mg/kg
4.	Chromium (as Cr)	3.45	mg/kg

(Checked by)





Laboratory: Plot No. 82A, Sector - 5, IMT Manesar, Gurugram - 122051 (Haryana) ISO 9001 | ISO 14001 | ISO 45001

Test Report

Sample Number:

VEL /SL/01

Name & Address of Party:

M/s Raipur Energen Limited

Formerly GMR Chhattisgarh Energy Ltd Village- Raikheda, Block- Tilda, Dist- Raipur

Chhattisgarh

Sample Description:

Sludge

Sampling Location: Sample Collected by: **Near ETP**

Vardan EnviroLab Representative

Report No.:

VEL/SL/2112200001

Format No.:

7.8 F-01

Party Reference No.:

NIL

Reporting Date:

25/12/2021

Period Analysis

20/12/2021 to 25/12/2021

Receipt Date:

20/12/2021

Sampling Date:

15/12/2021

Sampling Quantity:

2 Kg.

Parameter Required:

As per Work Order

TEST RESULT

S. No.	Parameter	Test-Method	Result	Unit
1.	Chromium (Cr)	Lab SOP No.VEL/STP/01:2018	5.58	mg/kg
2.	Copper(Cu)	Lab SOP No.VEL/STP/01:2018	15.25	mg/kg
3.	Lead (Pb)	Lab SOP No.VEL/STP/02:2018	2.74	mg/kg
4.	Zinc(Zn)	APHA 23rd Edition 2017	20.14	mg/kg
5.	pH (at 25°C)	Is:2720 (P-26),RA 2016	7.74	7, 23-4
6.	Moisture	Lab SOP No.VEL/STP/01:2018	20.0	%
7.	Arsenic (As)	APHA 23rd Edition 2017	0.18	mg/kg
8.	Cadmium (cd)	APHA 23rd Edition 2017	0.30	mg/kg
9.	Iron (Fe)	APHA 23rd Edition 2017	9.45	mg/kg
10.	Mercury (Hg)	APHA 23rd Edition 2017	*BDL(DL 0.25)	mg/kg
11.	Nickel (Ni)	APHA 23rd Edition 2017	3.45	mg/kg
12.	Selenium (as Se)	USEPA 1311 & 6020	0.28	mg/kg

BDL*(Below Detection Limit) ** DL (Detection Limit)

(Checked By)





Submitted To:

M/s Raipur Energen Limited

Formerly GMR Chhattisgarh Energy Ltd.

Village: Raikheda, Block-Tilda, Dist.-Raipur (Chhattisgarh)

Conducted by:

M/s Vardan EnviroLab
Plot no. 82A, Sector-5, IMT Manesar, Gurugram (Haryana)

(Recognized by MoEF &CC, NABL Government of India)

PREFACE

The growing concern for environmental protection and the passing of various environmental legislations have increased the responsibilities of Ministry of Environment, Forests & Climate Chang, Pollution Control boards in many folds. Besides enforcing the various environmental legislations MoEF&CC, CPCB & SPCB strive to propagate the necessity awareness regarding the various legal provisions and environmental protection measures in the country.

Electric Pawer scenario has occupied a significant place in the development program of the country. Development and environment can neither be separated nor ignored. In fact, they are complimentary to each other. These issues have become a concern of the community, particularly the environment impact due to industries in the developing countries.

However, the prerequisite for sustainable development is judicious planning of environmental status, likely impacts of the approach adopted on the environment including inhabitants of the locality, availability of the eco-friendly technology, emerging waste disposal and waste utilization processes, techniques of land reclamation for the restoration of aesthetic beauty and soon.

M/s Raipur Energen Limited, Farmerly GMR Chhattisgarh Energy Ltd. Village: Raikheda, Block-Tilda, Dist.-Raipur (Chhattisgarh), India, has engaged M/S Vardan EnviroLab, Gurugram, (HR) to provide Environmental Services in respect of ambient air quality monitoring, stack emission, noise level monitoring & Sampling and Analysis of ground water quality, surface water quality, treated effluent sewage, effluent water fram ETP, and soil for Raipur Energen Limited, Raipur district of Chhattisgarh, as per guidelines of MoEF&CC and CPCB Gazettenotification.

M/S Vardan EnviroLab, Gurugram, (HR) has deployed entirely its own personnel, facilities and expertise for doing this service. Sampling / Monitoring Stations were identified by the Environmental Officer of Raipur Energen Limited, Raipur, The samples were analyzed partly at site and partly at our MoEF Recognized laboratory situated atGurugram (HR).

This report presents the dota generated for the period from 14th March 2022 to 16th March 2022, i.e. for Fourth quarter which includes sampling locations, Methodology, testing procedure and campilation for the Environmental parameters i.e. Air, Water, Soil& Noise with a view to evaluate the impact due to the thermal power plant activities.

During the course of aur operations for the above task, the staff and management of Raipur Energen Limited, were extremely co-operative. We are grateful to them for their invaluable support and assistance rendered to us during the course of the sampling and monitoring.

Date: 30 03 2022

orized Signatory

INDEX

Sr.No.	Contents	Page No
1.0	Introduction	3
2.0	Project Profile	4
2.1	Topography and Drainage	4
2.2	Location	4
2.3	Climate	4
2.4	Communication	4
2.5	Location Map	5
3.0	Scope of Study and Methodology	6
3.1	Scope of Study	6
3.2	Methodology	6
3.2.1	Air Environment	6
3.2.2	Water Environment	6
3.2.3	Noise Environment	7
3.2.4	Soil	7
4.0	Sampling Location Map and Analysis Reports	8
4.1	Ambient Air Quality Monitoring	9 to 13
4.2	Noise Level Monitoring	14 to 22
4.3	Ground water Quality Analysis	23 to 38
4.4	Surface water Quality Analysis	39 to 51
4.5	Soil Quality Analysis	52-57
4.6	Waste Water Sample Analysis Report	58-60
4.7	Stack Emission Analysis	61-64
5.0	Conclusion	65
5.1	Air Environment	65
5.2	Water Environment	65
5.3	Noise Environment	65

Chapter - 1.0

INTRODUCTION

M/s Raipur Energen Limited., a subsidiary of Adani Power, is a power generation company based at Raipur in the State of Chhattisgarh. Raipur Energen Limited. has commissioned its Thermal Power Plant 1370MW (2x685 MW) Unit at Village Raikheda, Block -Tilda, Dist-Raipur, Chhattisgarh (India).

Raipur Energen Limited., is also committed towards the environment and the community it operates in. It has successfully implemented several community welfare schemes in the field of livelihood, infrastructure, community health and education which has so far benefited over 60,000 people from close to 75 villages.




Figure No.1.Raipur Energen Limited.

Chapter - 2.0

PROJECT PROFILE

2.1 Topography & Drainage

Topography of this area is generally undulating. The area is drained by Raikheda Talab approximately 2.5 km. away from plant in SW direction and Bangoli dam approximately 2 km. away from plant in SW direction. Mura Talab approximately 5 km. away from plant in South direction. Chhicholi Talab approximately 2 km. away from plant in East direction.

2.2 Location

Plant is bounded by Northern Latitudes of 21° 26′ 23″ to 21° 27′ 48″ and Eastern Longitude of 81° 50′34.6″ to 81°52′08.5″. This area falls in the survey of India top sheet no. 64 G/14, 64 G/15in parts(1:50000 Scale) The location of the Plant area is shown in **Fig. No.2**

2.3 Climate

The climate of the area is Sub-tropical type. It is in the zone of humid tropic climate where temperature and humidity of air are very high. The temperature varies from the minimum - maximum temperature range between 29.5°C - 49 °C in summer, and 8°C - 25 °C in winter. The humidity varies from 35% to 82%. The annual average rainfall in the area is about 1300mm.

2.4 Communication

The nearest railway station is Tilda, which is at a distance of ~14 Km towards West direction. The area is well connected with S.H. No. 9. Nearest Airport is Raipur ~32 km in SW direction. Nearest village is Raikheda ~ 1.5 km. in South direction and nearest town is Raipur~31 km. in SW direction.

2.5 Location Map

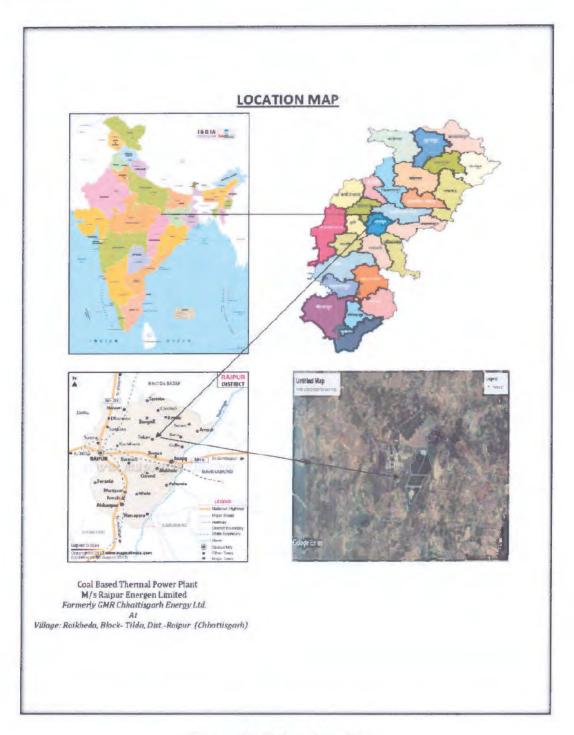


Figure No.2. LocationMap

Chapter - 3.0

SCOPE OF STUDY ANDMETHODOLOGY

3.1 Scope of Study

The scope of study includes Environmental Services in respect of ambient air quality monitoring, noise level monitoring & Sampling and Analysis of ground water quality, surface water quality, treated effluent sewage, effluent water from ETP and soil.

3.2 Methodology

As mentioned in the scope of work covering the various Environmental components monitoring and sampling and its analysis was carried out on the basis of guidelines of Ministry of Environment Forest & Climate Control of Government of India & Chattisgarh State Pollution Control Board. Sampling procedure method reference and Analysis procedure method reference are mentioned in monitoring reports.

3.2.1 Ambient Air Quality Monitoring

The ambient air quality has been carried out at various sources of air pollution surrounding and in the Plant. The prime objective of the ambient air quality monitoring is to access the existing air quality of the area.

The ambient air quality monitoring was carried out for 24 hours at each station. At all stations SO₂, NO₂, PM₁₀, PM₂₅, CO and Mercury were monitored. All the samples collected were analyzed for quantitative analysis of various pollutants.

The ambient air quality sampling locations were identified by the Environmental Officer of Raipur Energen Limited.

3.2.2 Water Environment

The ground water samples, surface water samples were collected from selected locations in two liter sterilized plastic cans. These samples were analyzed as per IS 10500:2012. The domestic effluent and Industrial effluent samples were collected and analyzed for parameters: pH, Total suspended solids, Biochemical Oxygen Demand, Chemical Oxygen Demand and Oil & Grease.

3.2.3 Noise Environment

Sound level meter was used to know the sound levels generated due to plant activities at different locations. The measurements were taken for Equivalent sound level over a time period for day and night which is expressed in dB(A).

3.2.4 Soil

The Soil samples were collected from selected locations. These samples were analyzed for Physico-Chemical parameters including heavy metals.

Project Name: Raipur Energen Limited

Formerly GMR Chhattisgarh Energy Ltd. Village: Raikheda, Block-Tilda, Dist.-Raipur (Chhattisgarh)

4th Quarterly Environmental Monitoring Report

Chapter - 4.0

SAMPLING LOCATION MAP AND ANALYSIS REPORTS

4.1 Ambient Air Quality Monitoring



Figure No.3. Plan Showing Ambient Air Quality Location Map

Location Code: -

A1- Raikheda Village

A2-Mura Village

A3- Near Doosan

A4- Near STP

A5- Chhicholi Chatamura Chock



Laboratory: Plot No. 82A, Sector - 5, IMT Manesar, Gurugram - 122051 (Haryana) ISO 9001 | ISO 14001 | ISO 45001

Test Report

Sample Number: Name & Address of the

Party

VEL/REL/AA/01

M/s Raipur Energen Limited Formerly GMR Chhattisgarh Energy Ltd

Village- Raikheda, Block- Tilda, Dist-

Raipur Chhattisgarh

VEL/A/2203180001

7.8 F 01

Party Reference No.:

NIL

Report Date:

Report No .:

Format No.:

22/03/2022

Period of Analysis:

18/03/2022 to 22/03/2022

Receipt Date

18/03/2022

Sample Description:

Ambient Air Quality Monitoring

General Information:-

Sampling Location

Sample collected by

Sampling Equipment used Instrument Code

Latitude

Longitude

Meteorological condition during monitoring

Date of Sampling

Time of Sampling

Ambient Temperature (°C) Surrounding Activity

Scope of Monitoring

Sampling & Analysis Protocol

Sampling Duration

Parameter Required

Village-Raikheda (Near Ramesh House)

VEL Team

RDS &FPS

VEL/RDS/FPS/01

26°48'43"

75°36'41"

14/03/2022 to 15/03/2022

11:15 to 11:15 Hrs.

Min. 20°C, Max. 36 °C

Human, Vehicular & Other Activities

Regulatory Requirement

IS-5182 & CPCB Guidelines

24 hrs.

As Per Work Order

S. No.	Parameter	Protocol	Result	Unit	NAAQS 2009
1.	Particulate Matter (PM2.s)	IS 5182 (P-24) -2019	36.75	μg/m3	60
2.	Particulate Matter (PM ₁₀)	IS: 5182 (P-23), 2006,RA, 2017	79.15	μg/m3	100
3.	Nitrogen Dioxide (NO ₂)	IS: 5182 (P-6), 2006 RA-2017	23.84	μg/m3	80
4.	Sulphur Dioxide (SO ₂)	IS: 5182 (P-2), 2001 RA-2017	10.88	μg/m3	80
5.	Ozone (as O3)	IS: 5182 (P-9), 1947 RA.2017	10.8	μg/m3	180.0
6.	Suspended Particulate Matter	IS: 5182 (P-4), 1999 RA.2014	186.8	μg/m3	600
7.	Mercury (Hg)	Methods Of air sampling and analysis 3rd ed.1988,method No.317	BDL(*DL0.001)	ng/m3	

BDL*(Below Detection Limit) ** (DL Detection Limit)

(Checked By)

(Authorized Signatory)

TARANIN NASARI ALIYA MARANI KATARA KATARANI ANTANI ANTANI KATARANI ANTANI ANTANI ANTANI ANTANI ANTANI ANTANI A



dan EnviroLa

Laboratory: Plot No. 82A, Sector - 5, IMT Manesar, Gurugram - 122051 (Haryana) ISO 9001 | ISO 14001 | ISO 45001

Test Report

Sample Number:

VEL/REL/AA/03

Name & Address of the Party

M/s Raipur Energen Limited

Formerly GMR Chhattisgarh Energy Ltd Village- Raikheda, Block- Tilda, Dist-

Raipur Chhattisgarh

Report No.: Format No.: VEL/A/2203180003

7.8 F 01

Party Reference No.:

NIL

Report Date:

22/03/2022

Period of Analysis:

18/03/2022 to 22/03/2022

Receipt Date

18/03/2022

Sample Description:

Ambient Air Quality Monitoring

General Information:-

Sampling Location

Sample collected by Sampling Equipment used

Instrument Code

Latitude

Longitude

Meteorological condition during monitoring

Date of Sampling

Time of Sampling

Ambient Temperature (°C)

Surrounding Activity

Scope of Monitoring

Sampling & Analysis Protocol

Sampling Duration

Parameter Required

Village- Mura (Near Petrol Pump)

VEL Team

RDS &FPS

VEL/RDS/FPS/03

21°26'23"

81°52'10"

Clear sky

14/03/2022 to 15/03/2022

11:30 to 11:30 Hrs.

Min. 20°C, Max. 36 °C

Human, Vehicular & Other Activities

Regulatory Requirement

IS-5182 & CPCB Guidelines

24 hrs.

As Per Work Order

S. No.	Parameter	Protocol	Result	Unit	NAAQS 2009
1.	Particulate Matter (PM _{2.5})	IS 5182 (P-24) -2019	32.59	µg/m3	60
2.	Particulate Matter (PM10)	IS: 5182 (P-23), 2006,RA, 2017	71.32	μg/m3	100
3.	Nitrogen Dioxide (NO ₂)	IS: 5182 (P-6), 2006 RA-2017	15.22	μg/m3	80
4.	Sulphur Dioxide (SO ₂)	IS: 5182 (P-2), 2001 RA-2017	10.48	μg/m3	80
5.	Ozone (as O3)	IS: 5182 (P-9), 1947 RA.2017	6.59	μg/m3	180.0
6.	Suspended Particulate Matter	IS: 5182 (P-4), 1999 RA.2014	194.8	μg/m3	600
7.	Mercury (Hg)	Methods Of air sampling and analysis 3 rd ed.1988,method No.317	BDL(*DL0.001)	ng/m3	

BDL*(Below Detection Limit) ** (DL Detection Limit)

1130 B (Checked By)

(Authorized Signatory)

网络那里里那是小维尼亚维斯里斯斯斯斯斯斯斯斯斯斯斯



an Envirol

Laboratory: Plot No. 82A, Sector - 5, IMT Manesar, Gurugram - 122051 (Haryana) ISO 9001 | ISO 14001 | ISO 45001

Test Report

Sample Number:

VEL/REL/AA/05

Name & Address of the Party

M/s Raipur Energen Limited

Formerly GMR Chhattisgarh Energy Ltd Village- Raikheda, Block- Tilda, Dist-

Raipur Chhattisgarh

Sample Description:

Ambient Air Quality Monitoring

Report No.:

VEL/A/2203180005

Format No.:

7.8 F 01

NIL

Party Reference No.:

Report Date:

22/03/2022

Period of Analysis:

18/03/2022 to 22/03/2022

Receipt Date

18/03/2022

General Information:-

Sampling Location

Sample collected by Sampling Equipment used

Instrument Code

Latitude

Longitude

Meteorological condition during monitoring

Date of Sampling Time of Sampling

Ambient Temperature (°C)

Surrounding Activity

Scope of Monitoring

Sampling & Analysis Protocol

Sampling Duration

Parameter Required

Near Doosan (Old Project)

VEL Team

RDS & FPS

VEL/RDS/FPS/02

21°27'14"

01°50'57"

Clear sky

15/03/2022 to 16/03/2022

12:45 to 12:45 Hrs.

Min. 21°C, Max. 36 °C

Human, Vehicular & Other Activities

Regulatory Requirement

IS-5182 & CPCB Guidelines

24 hrs.

As Per Work Order

S. No.	Parameter	Protocol	Result	Unit	NAAQS 2009
1.	Particulate Matter (PM2.5)	IS 5182 (P-24) -2019	40.55	μg/m3	60
2.	Particulate Matter (PM10)	IS: 5182 (P-23), 2006,RA, 2017	83.51	µg/m3	100
3.	Nitrogen Dioxide (NO ₂)	IS: 5182 (P-6), 2006 RA-2017	24.01	µg/m3	80
4.	Sulphur Dioxide (SO ₂)	IS: 5182 (P-2), 2001 RA-2017	14.26	μg/m3	80
5.	Ozone (as O3)	IS: 5182 (P-9), 1947 RA.2017	10.6	μg/m3	180.0
6.	Suspended Particulate Matter	IS: 5182 (P-4), 1999 RA.2014	203.8	μg/m3	600
7.	Mercury (Hg)	Methods Of air sampling and analysis 3rd ed,1988,method No.317	BDL(*DL0.001)	ng/m3	

BDL*(Below Detection Limit) ** (DL Detection Limit)

(Checked By)





dan EnviroLa

Laboratory: Plot No. 82A, Sector - 5, IMT Manesar, Gurugram - 122051 (Haryana) ISO 9001 | ISO 14001 | ISO 45001

Test Report

Sample Number:

VEL/REL/AA/02

Name & Address of the Party

M/s Raipur Energen Limited

Ambient Air Quality Monitoring

Formerly GMR Chhattisgarh Energy Ltd Village- Raikheda, Block- Tilda, Dist-

Raipur Chhattisgarh

Report No .:

VEL/A/2203180002

Format No.:

7.8 F 01

NIL

Party Reference No.:

22/03/2022

Report Date:

Period of Analysis:

18/03/2022 to 22/03/2022

Receipt Date

18/03/2022

Sample Description:

General Information:-Sampling Location

Sample collected by

Sampling Equipment used

Instrument Code

Latitude Longitude

Meteorological condition during monitoring

Date of Sampling

Time of Sampling

Ambient Temperature (°C)

Surrounding Activity

Scope of Monitoring

Sampling & Analysis Protocol

Sampling Duration

Parameter Required

Near STP

VEL Team

RDS &FPS

VEL/RDS/FPS/02

26°48'43"

75°36'41"

Clear sky

14/03/2022 to 15/03/2022

10:40 to 10:40 Hrs.

Min. 20°C, Max. 36°C

Human, Vehicular & Other Activities

Regulatory Requirement

IS-5182 & CPCB Guidelines

24 hrs.

As Per Work Order

S. No.	Parameter	Protocol	Result	Unit	NAAQS 2009
1.	Particulate Matter (PM _{2.5})	IS 5182 (P-24) -2019	30.54	µg/m3	60
2.	Particulate Matter (PM10)	IS: 5182 (P-23), 2006,RA, 2017	72.19	μg/m3	100
3.	Nitrogen Dioxide (NO ₂)	IS: 5182 (P-6), 2006 RA-2017	22.42	μg/m3	80
4.	Sulphur Dioxide (SO ₂)	IS: 5182 (P-2), 2001 RA-2017	9.48	μg/m3	80
5.	Ozone (as O3)	IS: 5182 (P-9), 1947 RA.2017	9.29	μg/m3	180.0
6.	Suspended Particulate Matter	IS: 5182 (P-4), 1999 RA.2014	225.1	μg/m3	600
7.	Mercury (Hg)	Methods Of air sampling and analysis 3rd ed.1988,method No.317	BDL(*DL0.001)	ng/m3	

BDL*(Below Detection Limit) ** (DL Detection Limit)

(Checked By)

(Authorized Signatory)



dan EnviroLab

Laboratory: Plot No. 82A, Sector - 5, IMT Manesar, Gurugram - 122051 (Haryana) ISO 9001 | ISO 14001 | ISO 45001

Test Report

Sample Number:

VEL/REL/AA/04

Name & Address of the Party

M/s Raipur Energen Limited

Formerly GMR Chhattisgarh Energy Ltd

Village- Raikheda, Block- Tilda, Dist-

Raipur Chhattisgarh

Sample Description:

Ambient Air Quality Monitoring

Report No.:

VEL/A/2203180004

Format No.:

7.8 F 01

Party Reference No.:

NIL

Report Date:

22/03/2022

Period of Analysis:

18/03/2022 to 22/03/2022

Receipt Date

18/03/2022

General Information:-

Sampling Location

Sample collected by

Sampling Equipment used

Instrument Code Latitude

Longitude

Meteorological condition during monitoring

Date of Sampling

Time of Sampling

Ambient Temperature (°C)

Surrounding Activity

Scope of Monitoring

Sampling & Analysis Protocol **Sampling Duration**

Parameter Required

Village-Chicholi Chatamura Chock

VEL Team

RDS & FPS

VEL/RDS/FPS/01

21°27'14"

81°50'57"

15/03/2022 to 16/03/2022

12:30 to 12:30 Hrs.

Min. 20°C, Max. 36 °C

Human, Vehicular & Other Activities

Regulatory Requirement

IS-5182 & CPCB Guidelines

24 hrs.

As per Work Order

S. No.	Parameter	Protocol	Result	Unit	NAAQS 2009
1.	Particulate Matter (PM2.5)	IS 5182 (P-24) -2019	37.26	μ g /m3	60
2.	Particulate Matter (PM10)	IS: 5182 (P-23), 2006,RA, 2017	81.10	μg/m3	100
3.	Nitrogen Dioxide (NO ₂)	IS: 5182 (P-6), 2006 RA-2017	21.86	µg/m3	80
4.	Sulphur Dioxide (SO ₂)	IS: 5182 (P-2), 2001 RA-2017	12.55	µg/m3	80
5.	Ozone (as O3)	IS: 5182 (P-9), 1947 RA.2017	6.85	µg/m3	180.0
6.	Suspended Particulate Matter	IS: 5182 (P-4), 1999 RA.2014	206.8	μg/m3	600
7.	Mercury (Hg)	Methods Of air sampling and analysis 3rd ed,1988,method No.317	BDL(*DL0.001)	ng/m3	10

BDL*(Below Detection Limit) ** (DL Detection Limit)

(Checked By)

(Authorized Signatory)

4.2 Noise Level Monitoring





Figure No.4. Plan Showing Noise Level Monitoring Location Map

Ambient Noise Level Monitoring Locations

Location Code: -

N1- Admin Building

N2-Field Hostel

N3-Gate-1 Main gate

N4- Gate-2 Gaitara Gate

N5- Gate-3 Bhatapara

N6- Near Mura Village Gate

N7- Near OHC

N8-Near Weigh Bridge



rdan EnviroLa

Laboratory: Plot No. 82A, Sector - 5, IMT Manesar, Gurugram - 122051 (Haryana) ISO 9001 | ISO 14001 | ISO 45001

Test Report

Sample Number:

VEL/REL/AN/05

Name & Address of the

M/s Raipur Energen Limited

Party:

Formerly GMR Chhattisgarh Energy Ltd Village- Raikheda, Block- Tilda, Dist-

Raipur Chhattisgarh

Sample Description:

Ambient Noise Level Monitoring

Scope of Monitoring

Regulatory Requirement

Protocol Used: Instrument Used

SLM

IS 9989: IS 9876

Report No .:

VEL /N/2203180005

Format No.:

7.8F01 NIL

Party Reference No.:

Reporting Date: Receipt Date:

22/03/2022 18/03/2022

Sampling Duration

24 Hrs.

Sample Collected by

VEL Team

Instrument Calibration Status

Calibrated

General Information:-

Sampling Location

Instrument Code

Meteorological condition during monitoring

Date of Monitoring Time of Monitoring

Ambient Temperature (°C)

Surrounding Activity

Parameter Required

. Near Admin Building

: VEL/SLM/05

: Clear sky

: 15/03/2022 to 16/03/2022

: 06:00 AM to 06:00AM

: Min. 20°C, Max. 36°C

: Human, Vehicular Activities

: As per Work Order

1 - 2 - 2	William P. P. Commission of the Commission of th		Test Result dB(A)	
Sr.No.	Test Parameter	Protocol	Day Time	NightTime
1.	L max	15:9989,159876:1981	72.4	57.5
2.	L min	IS:9989,IS9876:1981	45.8	41.7
3.	Leq	IS:9989,IS9876:1981	57.88	47.84

Category of Zones	Lec	q in dB (A)
	Day	Night
Industrial	75	70
Commercial	65	55
Residential	55	45
Silence Zone	50	40

- Day Time is from 6.00 AM to 10.00 PM.
- Night Time is reckoned between 10.00 PM to 6.00 AM.
- Silence Zone is defined as an area up to 100 m around premises of Hospitals, Educational and Courts. Use of vehicle hor Loudspeaker and bursting of crackers is banned in these zones.

Note: Mixed categories of areas be declared as one of the four above mentioned categories by the competent Authority and the corresponding standards shall apply

(Checked By)

uboc.

(Authorized Signatory)



an EnviroLa

Laboratory: Plot No. 82A, Sector - 5, IMT Manesar, Gurugram - 122051 (Haryana) ISO 9001 | ISO 14001 | ISO 45001

Test Report

Sample Number:

VEL/REL/AN/02

Name & Address of the

M/s Raipur Energen Limited

Formerly GMR Chhattisgarh Energy Ltd Party:

Village- Ralkheda, Block- Tilda, Dist-

Raipur Chhattisgarh

Regulatory Requirement

Sample Description:

Ambient Noise Level Monitoring

Scope of Monitoring Protocol Used:

IS 9989: IS 9876

Instrument Used

SLM

Report No.:

VEL /N/2203180002

Format No .:

Party Reference No.: Reporting Date:

22/03/2022

78F01

Receipt Date:

18/03/2022

Sampling Duration

24 Hrs.

Sample Collected by

VEL Team

Instrument Calibration Status

Calibrated

General Information:-

Sampling Location

Instrument Code

Meteorological condition during monitoring

Date of Monitoring

Time of Monitoring

Ambient Temperature (°C)

Surrounding Activity

Parameter Required

: Field Hostel

: VEL/SLM/06

: Clear sky

: 14/03/2022 to 15/03/2022

: 06:00 AM to 06:00AM

: Min. 20°C, Max. 36 °C

Human, Vehicular Activities

: As per Work Order

			Test Result dB(A)	
Sr.No.	Test Parameter	Protocol	Day Time	Night Time
1.	L max	IS:9989,IS9876:1981	64.7	52.6
2.	Lmin	IS:9989,IS9876:1981	41.1	38.5
3.	Leq	IS:9989,IS9876:1981	52.15	45.19

Category of Zones	Le	q in dB (A)
	Day	Night
Industrial	75	70
Commercial	65	55
Residential	55	45
Silence Zone	50	40

- Day Time is from 6.00 AM to 10.00 PM. 1.
- Night Time is reckoned between 10.00 PM to 6.00 AM.
- Silence Zone is defined as an area up to 100 m around premises of Hospitals, Educational and Courts. Use of vehicle hor Loudspeaker and bursting of crackers is banned in these zones.

Note: Mixed categories of areas be declared as one of the four above mentioned categories by the competent Authority and the corresponding standards shall apply

(Checked By)

20000

(Authorized Signatory)



Laboratory: Plot No. 82A, Sector - 5, IMT Manesar, Gurugram - 122051 (Haryana) ISO 9001 | ISO 14001 | ISO 45001

Test Report

Sample Number:

VEL/REL/AN/01

Name & Address of the

M/s Raipur Energen Limited

Party:

Formerly GMR Chhattisgarh Energy Ltd Village- Raikheda, Block- Tilda, Dist-

Raipur Chhattisgarh

Sample Description:

Ambient Noise Level Monitoring

Scope of Monitoring

Regulatory Requirement

Protocol Used:

IS 9989: IS 9876

Instrument Used

SLM

Report No.:

VEL /N/2203180001

Format No.:

7.8 F 01

Party Reference No.:

NIL

Reporting Date: Receipt Date:

22/03/2022 18/03/2022

Sampling Duration

24 Hrs.

Sample Collected by

VEL Team

Instrument Calibration Status

Calibrated

General Information:-

Sampling Location

Instrument Code

Meteorological condition during monitoring

Date of Monitoring Time of Monitoring

Ambient Temperature (°C)

Surrounding Activity

Parameter Required

. Near Gate No. 01

: VEL/SLM/05

: Clear sky

: 14/03/2022 to 15/03/2022

: 06:00 AM to 06:00AM

: Min. 20°C, Max. 36 °C

: Human, Vehicular Activities

: As per Work Order

	Market Market State Control	The second of the second of	Test Result dB(A)	
Sr.No.	Test Parameter	Protocol	Day Time	Night Time
1.	L max	IS:9989,IS9876:1981	68.7	52.9
2.	Lmin	IS:9989,IS9876:1981	41.5	38.8
3.	Leq	IS:9989,IS9876:1981	52.78	42.85

Category of Zones	Le	q in dB (A)
	Day	Night
Industrial	75	70
Commercial	65	55
Residential	55	45
Silence Zone	50	40

- Day Time is from 6.00 AM to 10.00 PM. 1.
- Night Time is reckoned between 10.00 PM to 6.00 AM.
- Silence Zone is defined as an area up to 100 m around premises of Hospitals, Educational and Courts. Use of vehicle hor Loudspeaker and bursting of crackers is banned in these zones.

Note: Mixed categories of areas be declared as one of the four above mentioned categories by the competent Authority and the corresponding standards shall apply

(Checked By)

(Authorized Signatory)



Test Report

Sample Number:

VEL/REL/AN/03

Name & Address of the

M/s Raipur Energen Limited

Party:

Formerly GMR Chhattisgarh Energy Ltd

Village- Raikheda, Block- Tilda, Dist-

Raipur Chhattisgarh

Regulatory Requirement

Sample Description:

Ambient Noise Level Monitoring

Scope of Monitoring Protocol Used:

IS 9989: IS 9876

Instrument Used

SLM

Report No.:

VEL/N/2203180003

Format No.:

Party Reference No.:

NIL 22/03/2022

7.8 F 01

Reporting Date: Receipt Date:

18/03/2022

Sampling Duration

24 Hrs. VEL Team

Sample Collected by Instrument Calibration Status

Calibrated

trument oscu sa

General Information:-

Sampling Location

Instrument Code

Meteorological condition during monitoring

Date of Monitoring

Time of Monitoring

Ambient Temperature (°C)

Surrounding Activity

Parameter Required

Gate No. 02 (Gaitara Gate)

: VEL/SLM/07

: Clear sky

14/03/2022 to 15/03/2022

: 06:00 AM to 06:00AM

Min. 20°C, Max. 36 °C

: Human, Vehicular Activities

: As per Work Order

			Test Result dB(A)	
Sr.No.	Test Parameter	Protocol	Day Time	Night Time
1.	1 max	IS:9989,IS9876:1981	67.8	55.4
2.	L min	IS:9989,IS9876:1981	44.6	41.3
3.	Leq	IS:9989,IS9876:1981	53.49	44.44

Category of Zones	Leq in dB (A)		
	Day	Night	
Industrial	75	70	
Commercial	65	55	
Residential	55	45	
Silence Zone	50	40	

1. Day Time is from 6.00 AM to 10.00 PM.

2. Night Time is reckoned between 10.00 PM to 6.00 AM.

 Silence Zone is defined as an area up to 100 m around premises of Hospitals, Educational and Courts. Use of vehicle hor Loudspeaker and bursting of crackers is banned in these zones.

Note: Mixed categories of areas be declared as one of the four above mentioned categories by the competent Authority and the corresponding standards shall apply

(Checked By)

ILSO C

(Authorized Signatory)

LENNING TO THE MULTIPLE OF THE WINDS TO RECEIVE OF THE BOURD OF THE



dan Envirol

Laboratory: Plot No. 82A, Sector - 5, IMT Manesar, Gurugram - 122051 (Haryana) ISO 9001 | ISO 14001 | ISO 45001

Test Report

Sample Number:

VEL/REL/AN/08

Name & Address of the Party:

M/s Raipur Energen Limited

Formerly GMR Chhattisgarh Energy Ltd

Village- Raikheda, Block- Tilda, Dist-

Raipur Chhattisgarh

Sample Description:

Ambient Noise Level Monitoring

Scope of Monitoring

Regulatory Requirement

Protocol Used: Instrument Used IS 9989: IS 9876 SLM

Report No.:

VEL /N/22031B0008

Format No.:

7.8 F 01 NIL

Party Reference No.: Reporting Date:

22/03/2022

Receipt Date:

18/03/2022

Sampling Duration

24 Hrs.

Sample Collected by

VEL Team

Instrument Calibration Status

Calibrated

General Information:-

Sampling Location

Instrument Code

Meteorological condition during monitoring

Date of Monitoring

Time of Monitoring Ambient Temperature (°C)

Surrounding Activity

Parameter Required

Gate No. 3 (Bhatapora)

: VEL/SLM/08

: Clear sky

: 15/03/2022 to 16/03/2022

: 06:00 AM to 06:00AM

: Min. 20°C, Max. 36°C

: Human, Vehicular Activities

: As per Work Order

	Test Parameter	Protocol	Test Result dB(A)	
Sr.No.			Day Time	Night Time
1,	L max	IS:9989,IS9876:1981	66.3	54.1
2.	Lmin	IS:9989,IS9876:1981	41.5	42.8
3.	Leq	IS:9989,IS9876:1981	52.69	39.48

Category of Zones	Lec	in dB (A)
	Day	Night
Industrial	75	70
Commercial	65	55
Residential	55	45
Silence Zone	50	40

- Day Time is from 6.00 AM to 10.00 PM.
- Night Time is reckoned between 10.00 PM to 6.00 AM.
- Silence Zone is defined as an area up to 100 m around premises of Hospitals, Educational and Courts. Use of vehicle hor Loudspeaker and bursting of crackers is banned in these zones.

Note: Mixed categories of areas be declared as one of the four above mentioned categories by the competent Authority and the corresponding standards shall apply

(Checked By)

(Authorized Signatory)



Laboratory: Plot No. 82A, Sector - 5, IMT Manesar, Gurugram - 122051 (Haryana) ISO 9001 | ISO 14001 | ISO 45001

Test Report

Sample Number:

VEL/REL/AN/06

Name & Address of the Party: M/s Raipur Energen Limited

Formerly GMR Chhattisgarh Energy Ltd

Village- Raikheda, Block- Tilda, Dist-

Raipur Chhattisgarh

Regulatory Requirement

Sample Description:

Ambient Noise Level Monitoring

Scope of Monitoring Protocol Used:

IS 9989: IS 9876

Instrument Used

SLM

Report No.:

POLL MOT

VEL /N/2203180006

Format No.:

NII.

Party Reference No.: Reporting Date:

22/03/2022 18/03/2022

Receipt Date: Sampling Duration

24 Hrs.

7.8 F 01

Sample Collected by

VEL Team

Instrument Calibration Status

Calibrated

General Information:-

Sampling Location

Instrument Code

Meteorological condition during monitoring

Date of Monitoring
Time of Monitoring

Ambient Temperature (°C)

Surrounding Activity

Parameter Required

. Near Mura Village Gate

: VEL/SLM/06

: Clear sky

: 15/03/2022 to 16/03/2022

: 06:00 AM to 06:00AM

: Min. 20°C, Max. 36°C

: Human, Vehicular Activities

: As per Work Order

		The second secon	Test Result dB(A)	
Sr.No.	Test Parameter	Protocal	Day Time	Night Time
1.	L max	IS:9989,IS9876:1981	68.5	53.8
2.	L min	IS:9989,IS9876:1981	43.4	40.5
3.	Leq	IS:9989,IS9876:1981	53.84	43.48

Category of Zones	Leq in dB (A)		
	Day	Night	
Industrial	75	70	
Commercial	65	55	
Residential	55	45	
Silence Zone	50	40	

- 1. Day Time is from 6.00 AM to 10.00 PM.
- 2. Night Time is reckoned between 10.00 PM to 6.00 AM.
- Silence Zone is defined as an area up to 100 m around premises of Hospitals, Educational and Courts. Use of vehicle hor Loudspeaker and bursting of crackers is banned in these zones.

Note: Mixed categories of areas be declared as one of the four above mentioned categories by the competent Authority and the corresponding standards shall apply

(Checked By)

LLOOD

(Authorized Signatory)

INDUTE INTERNATIONAL INTERNATIONAL



an EnviroL

Laboratory Plot No. 82A, Sector - 5, IMT Manesar, Gurugram - 122051 (Haryana) ISO 9001 | ISO 14001 | ISO 45001

Test Report

Sample Number:

VEL/REL/AN/07

Name & Address of the

M/s Raipur Energen Limited

Party:

Formerly GMR Chhattisgarh Energy Ltd Village- Raikheda, Block- Tilda, Dist-

Raipur Chhattisgarh

Sample Description:

Ambient Noise Level Monitoring

Scope of Monitoring Protocol Used:

Regulatory Requirement IS 9989: IS 9876

Instrument Used

SLM

Report No.:

VEL /N/2203180007

Format No.:

7.8 F 01

Party Reference No.: Reporting Date:

NIL 22/03/2022

Receipt Date:

18/03/2022

Sampling Duration

24 Hrs.

VEL Team

Sample Collected by

Instrument Calibration Status

Calibrated

General Information:-

Sampling Location

Instrument Code

Meteorological condition during monitoring

Date of Monitoring

Time of Monitoring Ambient Temperature (°C)

Surrounding Activity

Parameter Required

: Near OHC

: VEL/SLM/07

: Clear sky

: 15/03/2022 to 16/03/2022

: 06:00 AM to 06:00AM

: Min. 20°C, Max. 36°C

: Human, Vehicular Activities

: As per Work Order

			Test Result dB(A)		
Sr.No.	Test Parameter	Protocol	Day Time	Night Time	
1.	L max	IS:9989,IS9876:1981	70.5	53.4	
2.	L min	IS:9989,IS9876:1981	44.1	39.2	
3.	Leq	IS:9989,IS9876:1981	55.81	43.16	

Category of Zones	Lec	q in dB (A)
	Day	Night
Industrial	75	70
Commercial	65	55
Residential	55	45
Silence Zone	50	40

- Day Time is from 6.00 AM to 10.00 PM.
- 2. Night Time is reckoned between 10.00 PM to 6.00 AM.
- 3. Silence Zone is defined as an area up to 100 m around premises of Hospitals, Educational and Courts. Use of vehicle hor Loudspeaker and bursting of crackers is banned in these zones.

Note: Mixed categories of areas be declared as one of the four above mentioned categories by the competent Authority and the corresponding standards shall apply

(Checked By)

Dodle

(Authorized Signatory)



Laboratory: Plot No. 82A, Sector - S, IMT Manesar, Gurugram - 122051 (Haryana) ISO 9001 | ISO 14001 | ISO 45001

Test Report

Sample Number:

VEL/REL/AN/04

Name & Address of the

M/s Raipur Energen Limited

Party: Formerly GMR Chhattisgarh Energy Ltd Village- Raikheda, Block- Tilda, Dist-

Raipur Chhattisgarh

Sample Description:

Ambient Noise Level Monitoring

Scope of Monitoring

Regulatory Requirement

Protocol Used:

IS 9989: IS 9876

Instrument Used

SLM

Report No.:

VEL /N/2203180004

Format No.:

7.8 F 01

Party Reference No.: Reporting Date:

22/03/2022 18/03/2022

Receipt Date: Sampling Duration

24 Hrs.

Sample Collected by

VEL Team

Instrument Calibration Status

Calibrated

General Information:-

Sampling Location

Instrument Code

Meteorological condition during monitoring

Date of Monitoring Time of Monitoring

Ambient Temperature (°C)

Surrounding Activity

Parameter Required

: Near Weigh Bridge

: VEL/SLM/08

: Clear sky

: 14/03/2022 to 15/03/2022

: 06:00 AM to 06:00AM

: Min. 20°C, Max. 36 °C

: Human, Vehicular Activities

: As per Work Order

				Test Result dB(A)			
Sr.No.	Test Parameter	Protocol	Day Time	Night Time			
1,	L max	IS:9989,IS9876:1981	70.4	55.8			
2.	L min	IS:9989,IS9876:1981	45.1	40.6			
3.	Leq	IS:9989,IS9876:1981	57.42	46.85			

Category of Zones	Le	q in dB (A)
	Day	Night
Industrial	75	70
Commercial	65	55
Residential	55	45
Silence Zone	50	40

1. Day Time is from 6.00 AM to 10.00 PM.

2. Night Time is reckoned between 10.00 PM to 6.00 AM.

Silence Zone is defined as an area up to 100 m around premises of Hospitals, Educational and Courts. Use of vehicle hor Loudspeaker and bursting of crackers is banned in these zones.

Note: Mixed categories of areas be declared as one of the four above mentioned categories by the competent Authority and the corresponding standards shall apply

(Checked By)

2000

(Authorized Signatory)

(MINICIPALIATION IN COMPANIALIA

4.3 Ground water Quality Analysis



Figure No.5. Plan Showing Ground Water Quality Monitoring LocationMap

Location Code: -

GW1- Village- Gaitara Hand Pump Water

GW2- Village - Raikheda Tap Water

GW3- Village- Chhicholi Hand Pump Water

GW4- Near Field Hostel

GW5- Village- Mura Hand Pump Water



dan EnviroLa

Laboratory: Plot No. 82A, Sector - 5, IMT Manesar, Gurugram - 122051 (Haryana) ISO 9001 | ISO 14001 | ISO 45001

Test Report

Sample Number:

Name & Address of Party:

VEL/DW/05

M/s Raipur Energen Limited

Formerly GMR Chhattisgarh Energy Ltd Village- Raikheda, Block- Tilda,

Dist- Raipur Chhattisgarh

VEL/W/2203180005 7.8F01

NIL

Party Reference No.: Reporting Date:

Report No.:

Format No.:

22/03/2022

Period of Analysis:

18-22/03/2022

Receipt Date:

18/03/2021 15/03/2021

Sampling Date: Sampling Type:

Grab

Sample Collected by Preservation:

Sample Description:

Sampling Location:

Sampling & Analysis Protocol:

Village- Gaitara Hand Pump Water Vardan EnviroLab Representative

Refrigerated 15-10500-2012

Water Sample

Sample Quantity:

2.0 Ltr.

TEST RESULTS

S.No.	Parameters	Protocols	Results	Units	IS:10	500-2012
					Acceptable Limits	Permissible Limits
1	pH	IS3025 (P-11): 1983 Reaff. 2017	7.22	9-9	6.5to 8.5	No Relaxation
2	Total Dissolved Solids	IS3025 (P-16): 1984 Reaff 2017	348	mg/l	500	2000
3	Total Alkalinity (as CaCO3)	IS:3025 (Part 23): 1986, Reaff. 2019	178.6	mg/l	200	600
4	Total Hardness (as CaCO3)	IS:3025 (Part 21): 2009, Reaff. 2019	213.5	mg/l	200	600
5	Nitrate(as NO3)	1S:3025 (Part 34): 1988, Reaff. 2019	4.29	mg/l	45	No Relaxation
6	Chloride(as Cl)	IS:3025 (Part 32): 1988, Reaff. 2019	72.5	mg/l	250	1000
7	Sulphate (as SO4)	IS:3025(Part24):1986,Reaff.2019 Turbidity Method	39.2	mg/l	200	400
8	Calcium(as Ca)	IS:3025 (Part 40): 1991 Reaff. 2019	79.8	mg/I	75	200
9	Magnesium(as Mg)	IS:3025(Part46):1994,Reaff.2009 (EDTA method)	2.22	mg/l	30	100
10	Fluorides(2s F)	APHA23rd Edition 2017, 4500 FD	0.33	mg/l	1.0	1.5
11	Total Iron (as Fe)	153025(P-53): 2003 Reaffirm 2019	0.24	mg/l	1.0	No Relaxation
12	Arsenic(as As)	APHA(23rd edition-2017), 3114 C	*BDL(**D L-0.005)	mg/l	0.01	No Relaxation
13	Copper(as Cu)	APHA23rdEditionYear2017 MethodNo.3111B	*BDL(**D L-0.02)	mg/l	0.05	1.5
14	Zinc(as Zn)	APHA(23rdedition-2017),3030D, 3113 B	*BDL(**D L-0.20)	mg/l	5.0	15
15	Selenium(as Se)	APHA(23rd edition-2017), 3114C	*BDL(**D L-0.005)	mg/l	0.01	No Relaxation
16	Total Coli form (By MPN Method)	IS:1622	Absent	MPN/1 0 0 ml	Shall notbeDetec tableinany1 00 mlsample	NA
17	E-Coli	IS:1622	Absent	per 100 ml	Absent/100 ml	Absent/100ml
18	Turbidity	IS3025(Part10):1984,Ref:2017, (Nephelometeric Method)	*BDL(**DL 1.0)	NTU	1	5

(Checked By)

(Authorized Signatory)



Laboratory: Plot No. 82A, Sector - 5, IMT Manesar, Gurugram - 122051 (Haryana) ISO 9001 | ISO 14001 | ISO 45001

Test Report

19	Aluminium	IS3025 (Part-55): 2003, Reaff. 2019	*BDL(**DL- 0.03)	mg/l	0.03	0.2
20	Manganese(as Mn)	IS:3025(Part46):1994,Reaff.201 9 (EDTAmethod)	*BDL(**DL- 0.05)	mg/l	0.1	0.3
21	Ammonia(as NH3)	IS-3025(Part-34)- 1988, RA. 2019	*BDL(**DL- 0.3)	mg/l	0.5	No Relaxation
22	Boron(as B)	APHA23rdEditionYear2017 MethodNo.4500B	*BDL(**DL- 0.2)	mg/l	0.5	1.0
23	Cyanide(as CN)	APHA23rd Edition 2017, 4500CN D	*BDL(**DL- 0.05)	mg/l	0.05	No Relaxation
24	Colour	IS3025: 1983 (P-4) RA. 2017	*BDL(**DL1.0)	Hazen Unit	5	15
25	Odour	IS3025 (P-5): RA. 2018	Agreeable	Qualita tive	Agreeable	Agreeable
26	Taste	IS3025(P-8):1984 RA. 2017	Agreeable	Qualita tive	Agreeable	Agreeable
27	Sulphide	IS:3025(Part29):1986,RA.2009 Turbidity Method	*BDL(**DL- 0.05)	mg/l	200	400
28	Phenolic Compound	APHA23rd Edition 2017, 5530C	*BDL(**DL- 0.001 mg/l)	mg/l	0.001	0.002
29	Anionic Surface Active Agent	APHA23rd Edition 2017, 5540C	*BDL(**DL- 0.05)	mg/l	0.2	1.0
30	Free Residual Chlorine	IS:3025 (Part 26): 1986 RA 2019	*BDL(**DL- 0.2)	mg/l	0.2	1
31	Mineral Oil	IS3025(P-39)	*BDL(**DL- 0.05)	mg/l	0.5	No Relaxation
32	Bariumas (Ba)	APHA3111B	*BDL(**DL- 0.02)	mg/l	0.7	No Relaxation
33	Faecal Caliform	IS:1622	Absent	MPN/1 0 0 ml	Shall notbeDet ectablein any100 Ml sample	A SK

(Checked By)



Laboratory: Plot No. 82A, Sector - 5, IMT Manesar, Gurugram - 122051 (Haryana) ISO 9001 | ISO 14001 | ISO 45001

Test Report

Sample Number:

VEL/DW/06

Name & Address of Party:

M/s Raipur Energen Limited

Formerly GMR Chhattisgarh Energy Ltd Village- Raikheda, Block- Tilda,

Dist-Raipur Chhattisgarh

Sample Description:

Water Sample

Sampling Location: Sample Collected by Village- Raikheda Tap Water Vardan EnviroLab Representative

Preservation: Sampling & Analysis Protocol:

Refrigerated IS-10500-2012 Report No.:

VEL/W/2203180006

Format No.:

Party Reference No.:

7.8 F 01 NIL

Reporting Date:

22/03/2022

Period of Analysis:

18-22/03/2022

Receipt Date: Sampling Date: 18/03/2021 15/03/2021

Sampling Type:

Grab

Sample Quantity:

2.0 Ltr.

TEST RESULTS

S.No.	Parameters	Protocols	Results	Units	IS:10500-2012	
					Acceptable Limits	Permissible Limits
1	рН	IS3025 (P-11): 1983 Reaff. 2017	7.29	**	6.5to 8.5	No Relaxation
2	Total Dissolved Solids	IS3025 (P-16): 1984 Reaff 2017	335.2	mg/l	500	2000
3	Total Alkalinity (as CaCO3)	IS:3025 (Part 23): 1986, Reaff. 2019	201.8	mg/l	200	600
4	Total Hardness (as CaCO3)	IS:3025 (Part 21): 2009, Reaff. 2019	236.1	mg/l	200	600
5	Nitrate(as NO3)	IS:3025 (Part 34): 1988, Reaff. 2019	4.15	mg/I	45	No Relaxation
6	Chloride(as Cl)	IS:3025 (Part 32): 1988, Reaff. 2019	56.2	mg/I	250	1000
7	Sulphate(as SO4)	IS:3025(Part24):1986,Realf.2019 Turbidity Method	19.5	mg/l	200	400
8	Calcium(as Ca)	IS:3025 (Part 40): 1991 Reaff. 2019	81.6	mg/l	75	200
9	Magnesium(as Mg)	IS:3025(Part46):1994,Reaff.2009 (EDTA method)	9.26	mg/l	30	100
10	Fluorides(as F)	APHA23rd Edition 2017, 4500 FD	0.34	mg/l	1.0	1.5
11	Total iron (as Fe)	IS3025(P-53): 2003 Reaffirm 2019	0.18	mg/l	1.0	No Relaxation
12	Arsenic(as As)	APHA(23rd edition-2017), 3114 C	*BDL(**DL- 0.005)	mg/l	0.01	No Relaxation
13	Copper(as Cu)	APHA23rdEditionYear2017 MethodNo.3111B	*BDL(**DL- 0.02)	mg/I	0.05	1.5
14	Zinc(as Zn)	APHA(23rdedition-2017),3030D, 3113 B	*BDL(**DL- 0.20)	mg/I	5.0	15
15	Selenium(as Se)	APHA(23rd edition-2017), 3114C	*BDL(**DL- 0.005)	mg/l	0.01	No Relaxation
16	Total Coli form (By MPN Method)	IS:1622	Absent	MPN/10 0 ml	Shali notbeDetecta bleinany100 mlsample	NA
17	E-Coli	15:1622	Absent	per 100 ml	Absent/100 mi	Absent/100ml
18	Turbidity	IS3025(Part10):1984,Ref:2017, (Nephelometeric Method)	*BDL(**DL 1.0)	NTU	1	5

(Checked By)





Laboratory: Plot No. 82A, Sector - 5, IMT Manesar, Gurugram - 122051 (Haryana) ISO 9001 | ISO 14001 | ISO 45001

Test Report

19	Aluminium	IS3025 (Part-55): 2003, Reaff. 2019	*BDL(**DL- 0.03)	mg/l	0.03	0.2
20	Manganese(as Mn)	IS:3025(Part46):1994,Reaff.2019 (EDTA method)	*BDL(**DL- 0.05)	mg/l	0.1	0.3
21	Ammonia(as NH3)	IS-3025(Part-34)- 1988, RA. 2019	*BDL(**DL- 0.3)	mg/l	0.5	No Relaxation
22	Boron(as B)	APHA23rdEditionYear2017 MethodNo.4500B	*BDL(**DL- 0.2)	mg/l	0.5	1.0
23	Cyanide(as CN)	APHA23rd Edition 2017, 4500CN D	*BDL(**DL- 0.05)	mg/l	0.05	No Relaxation
24	Colour	IS3025: 1983 (P-4) RA 2017	*BDL(**DL1.0)	Hazen Unit	5	15
25	Odour	IS3025 (P-5): RA. 2018	Agreeable	Qualitati ve	Agreeable	Agreeable
26	Taste	IS3025(P-8):1984 RA. 2017	Agreeable	Qualitati ve	Agreeable	Agreeable
27	Sulphide	IS:3025(Part29):1986,RA.2009 Turbidity Method	*BDL(**DL- 0.05)	mg/l	200	400
28	Phenolic Compound	APHA23rd Edition 2017, 5530C	*BDL(**DL- 0.001)	mg/l	0.001	0.002
29	Anionic Surface Active Agent	APHA23rd Edition 2017, 5540C	*BDL(**DL- 0.05)	mg/l	0.2	1.0
30	Free Residual Chlorine	IS:3025 (Part 26): 1986 RA 2019	*BDL(**DL- 0.2)	mg/l	0.2	1
31	Mineral Oil	IS3025(P-39)	*BDL(**DL- 0.05)	mg/l	0.5	No Relaxation
32	Bariumas (Ba)	APHA3111B	*BDL(**DL- 0.02)	mg/l	0.7	No Relaxation
33	Faecal Caliform	15:1622	Absent	MPN/10 0 ml	Shall notbeDet ectablein any100 MI sample	-

(Checked By)



lan EnviroLa

Laboratory: Plot No. 82A, Sector - 5, IMT Manesar, Gurugram - 122051 (Haryana) ISO 9001 | ISO 14001 | ISO 45001

Test Report

Sample Number:

Name & Address of Party:

VEL/DW/07

M/s Raipur Energen Limited

Village- Chicholi Hand Pump Water

Vardan EnviroLab Representative

Formerly GMR Chhattisgarh Energy Ltd Village- Raikheda, Block- Tilda,

Dist-Raipur Chhattisgarh

Reporting Date:

Report No .:

Format No.:

VEL/W/2203180007

7.8 F 01 NIL

22/03/2022

Period of Analysis:

Party Reference No.:

18-22/03/2022

Receipt Date: Sampling Date: 18/03/2021 15/03/2021

Sampling Type:

Grab

Water Sample

Sample Quantity:

2.0 Ltr.

Preservation: Sampling & Analysis Protocol:

Sample Description:

Sampling Location:

Sample Collected by

Refrigerated IS-10500-2012

TEST RESULTS

S.No.	Parameters	ameters Protocols	Results	Units	IS:10500-2012	
					Acceptable Limits	Permissible Limits
1	рН	IS3025 (P-11): 1983 Reaff. 2017	7.44	**	6.5to 8.5	No Relaxation
2	Total Dissolved Solids	IS3025 (P-16): 1984 Reaff 2017	324.2	mg/l	500	2000
3	Total Alkalinity (as CaCO3)	IS:3025 (Part 23): 1986, Reaff. 2019	188.6	mg/l	200	600
4	Total Hardness (as CaCO3)	IS:3025 (Part 21): 2009, Reaff. 2019	195.6	mg/l	200	600
5	Nitrate(as NO3)	IS:3025 (Part 34): 1988, Reaff. 2019	4.12	mg/l	45	No Relaxation
6	Chloride(as Cl)	IS:3025 (Part 32): 1988, Reaff. 2019	62.5	mg/l	250	1000
7	Sulphate(as SO4)	IS:3025(Part24):1986,Reaff.2019 Turbidity Method	25.1	mg/l	200	400
8	Calcium(as Ca)	IS:3025 (Part 40): 1991 Reaff. 2019	71.3	mg/1	75	200
9	Magnesium(as Mg)	IS:3025(Part46):1994,Reaff.2009 (EDTA method)	4.59	mg/l	30	100
10	Fluorides(as F)	APHA23rd Edition 2017, 4500 FD	0.36	mg/l	1.0	1.5
11	Total Iron (as Fe)	IS3025(P-53): 2003 Reaffirm 2019	0.12	mg/I	1.0	No Relaxation
12	Arsenic(as As)	APHA(23rd edition-2017), 3114 C	*BDL(**DL- 0.005)	mg/l	0.01	No Relaxation
13	Copper(as Cu)	APHA23rdEditionYear2017 MethodNo.3111B	*BDL(**DL- 0.02)	mg/l	0.05	1.5
14	Zinc(as Zn)	APHA(23rdedition-2017),3030D, 3113 B	*BDL(**DL- 0.20)	mg/l	5.0	15
15	Selenium(as Se)	APHA(23rd edition-2017), 3114C	*BDL(**DL- 0.005)	mg/l	0.01	No Relaxation
	Total Coli form (By MPN Method)	IS:162Z	Absent	MPN/1 0 0 ml	Shall notbeDetecta bleinany100 mlsample	NA
17	E-Coli	IS:1622	Absent	per 100 ml	Absent/100	Absent/100ml
18	Turbidity @	IS3025(Part10):1984,Ref:2017, (Nephelometeric Method)	*BDL(**DL 1.0)	NTU	1	5

(Checked By)

(Authorized Signatory)



Laboratory: Plot No. 82A, Sector - 5, IMT Manesar, Gurugram - 122051 (Haryana) ISO 9001 | ISO 14001 | ISO 45001

Test Report

19	Aluminium	IS3025 (Part-55): 2003, Reaff. 2019	*BDL(**DL- 0.03)	mg/l	0.03	0.2
20	Manganese(as Mn)	IS:3025(Part46):1994,Reaff.201 9 (EDTA method)	*BDL(**DL- 0.05)	mg/l	0.1	0.3
21	Ammonia(as NH3)	IS-3025(Part-34)- 1988, RA. 2019	*BDL(**DL- 0.3)	mg/l	0.5	No Relaxation
22	Boron(as B)	APHA23rdEditionYear2017 MethodNo.4500B	*BDL(**DL- 0.2)	mg/I	0.5	1.0
23	Cyanide(as CN)	APHA23rd Edition 2017, 4500CN D	*BDL(**DL- 0.05)	mg/l	0.05	No Relaxation
24	Colour	IS3025: 1983 (P-4) RA 2017	*BDL(**DL1.0)	Hazen Unit	5	15
25	Odour	IS3025 (P-5): RA. 2010	Agreeable	Qualita tive	Agreeable	Agreeable
26	Taste	IS3025(P-8):1984 RA 2017	Agreeable	Qualita tive	Agreeable	Agreeable
27	Sulphide	IS:3025(Part29):1986,RA.2009 Turbidity Method	*BDL(**DL- 0.05)	mg/l	200	400
28	Phenolic Compound	APHA23rd Edition 2017, 5530C	*BDL(**DL- 0.001)	mg/l	0.001	0.002
29	Anionic Surface Active Agent	APHA23rd Edition 2017, 5540C	*BDL(**DL- 0.05)	mg/l	0.2	1.0
30	Free Residual Chlorine	IS:3025 (Part 26): 1986 RA 2019	*BDL(**DL- 0.2)	mg/l	0.2	1
31	Mineral Oil	IS3025(P-39)	*BDL(**DL- 0.05)	mg/l	0.5	No Relaxation
32	Bariumas (Ba)	APHA3111B	*BDL(**DL- 0.02)	mg/l	0.7	No Relaxation
33	Faecal Caliform	IS:1622	Absent	MPN/1 0 0 ml	Shall notbeDet ectablein any100 mlsample	4

(Checked By)



Laboratory: Plot No. 82A, Sector - 5, IMT Manesar, Gurugram - 122051 (Haryana) ISO 9001 | ISO 14001 | ISO 45001

Test Report

Sample Number:

Name & Address of Party:

VEL/DW/08

M/s Raipur Energen Limited

Formerly GMR Chhattisgarh Energy Ltd Village- Raikheda, Block- Tilda,

Dist-Raipur Chhattisgarh

Sample Description:

Sampling Location:

Sample Collected by

Preservation: Sampling & Analysis Protocol:

Water Sample Near Field Hostal

Vardan EnviroLab Representative Refrigerated

IS-10500-2012

Report No.:

Format No.: Party Reference No.:

Reporting Date:

Period of Analysis: Receipt Date:

Sampling Date: Sampling Type:

Sample Quantity:

VEL/W/2203180008

7.8 F 01 NIL '

22/03/2022

18-22/03/2022

18/03/2021 15/03/2021

Grab

2.0 Ltr.

TEST RESULTS

S.No.	Parameters	rameters Protocols		Units	IS:10500-2012	
					Acceptable Limits	Permissible Limits
1	рН	IS3025 (P-11): 1983 Reaff. 2017	7.36		6.5to 8.5	No Relaxation
2	Total Dissolved Solids	IS3025 (P-16): 1984 Reaff 2017	298.5	mg/l	500	2000
3	Total Alkalinity (as CaCO3)	IS:3025 (Part 23): 1986, Reaff. 2019	160.2	mg/l	200	600
4	Total Hardness (as CaCO3)	IS:3025 (Part 21): 2009, Reaff. 2019	176.8	mg/I	200	600
5	Nitrate(as NO3)	IS:3025 (Part 34): 1988, Reaff. 2019	3.88	mg/l	45	No Relaxation
6	Chloride(as CI)	IS:3025 (Part 32): 1988, Reaff. 2019	72.5	mg/l	250	1000
7	Sulphate(as SO4)	IS:3025(Part24):1986,Reaff.2019 Turbidity Method	16.7	mg/l	200	400
8	Calcium(as Ca)	IS:3025 (Part 40): 1991 Reaff. 2019	54.6	mg/l	75	200
9	Magneslum(as Mg)	IS:3025(Part46):1994,Reaff.2009 (EDTA method)	11.2	mg/l	30	100
10	Fluorides(as F)	APHA23rd Edition 2017, 4500 FD	0.36	mg/l	1.0	1.5
11	Total Iron (as Fe)	IS3025(P-53): 2003 Reaffirm 2019	0.22	mg/l	1.0	No Relaxation
12	Arsenic(as As)	APHA(23rd edition-2017), 3114 C	*BDL(**DL- 0.005)	mg/l	0.01	No Relaxation
13	Copper(as Cu)	APHA23rdEditionYear2017 MethodNo.3111B	*BDL(**DL- 0.02)	mg/l	0.05	1.5
14	Zinc(as Zn)	APHA(23rdedition-2017),3030D, 3113 B	*BDL(**DL- 0.20)	mg/l	5.0	15
15	Selenium(as Se)	APHA(23rd edition-2017), 3114C	*BDL(**DL- 0.005)	mg/l	0.01	No Relaxation
16	Total Coli form (By MPN Method)	15:1622	Absent	MPN/10 0 ml	Shall notheDetecta bleinany100 misample	NA
17	E-Coli	IS:1622	Absent	per 100 ml	Absent/100 ml	Absent/100mi
18	Turbidity	IS3025(Part10):1984,Ref:2017, (Nephelometeric Method)	*BDL(**DL 1.0)	NTU	1	5

(Checked By)





Laboratory: Plot No. 82A, Sector - 5, IMT Manesar, Gurugram - 122051 (Haryana) ISO 9001 | ISO 14001 | ISO 45001

Test Report

19	Aluminium	IS3025 (Part-55): 2003, Reaff. 2019	*BDL(**DL- 0.03)	mg/l	0.03	0.2
20	Manganese(as Mn)	IS:3025(Part46):1994,Reaff.201 9 (EDTA method)	*BDL(**DL- 0.05)	mg/l	0.1	0.3
21	Ammonia(as NH3)	IS-3025(Part-34)- 1988, RA. 2019	*BDL(**DL- 0.3)	mg/l	0.5	No Relaxation
22	Boron(as B)	APHAZ3rdEditionYear2017 MethodNo.4500B	*BDL(**DL- 0.2)	mg/l	0.5	1.0
23	Cyanide(as CN)	APHA23rd Edition 2017, 4500CN D	*BDL(**DL- 0.05)	mg/l	0.05	No Relaxation
24	Colour	IS3025: 1983 (P-4) RA. 2017	*BDL(**DL1.0)	Hazen Unit	5	15
25	Odour	IS3025 (P-5): RA. 2018	Agreeable	Qualita tive	Agreeable	Agreeable
26	Taste	IS3025(P-8):1984 RA. 2017	Agreeable	Qualita tive	Agreeable	Agreeable
27	Sulphide	IS:3025(Part29):1986,RA.2009 Turbidity Method	*BDL(**DL- 0.05)	mg/l	200	400
28	Phenolic Compound	APHAZ3rd Edition 2017, 5530C	*BDL(**DL- 0.001)	mg/l	0.001	0.002
29	Anionic Surface Active Agent	APHA23rd Edition 2017, 5540C	*BDL(**DL- 0.05)	mg/i	0.2	1.0
30	Free Residual Chiorine	IS:3025 (Part 26): 1986 RA 2019	*BDL(**DL- 0.2)	mg/l	0.2	1
31	Mineral Oil	IS3025(P-39)	*BDL(**DL- 0.05)	mg/l	0.5	No Relaxation
32	Bariumas (Ba)	APHA3111B	*BDL(**DL- 0.02)	mg/l	0.7	No Relaxation
33	Faecal Caliform	IS:162Z	Absent	MPN/1 0 0 ml	Shall notheDet ectablein any100 Ml sample	***

(Checked By)



Laboratory: Plot No. 82A, Sector - 5, IMT Manesar, Gurugram - 122051 (Haryana) ISO 9001 | ISO 14001 | ISO 45001

Test Report

Sample Number:

VEL/DW/09

Name & Address of Party:

M/s Raipur Energen Limited

Formerly GMR Chhattisgarh Energy Ltd Village- Raikheda, Block- Tilda,

Dist- Raipur Chhattisgarh

Sample Description:

Water Sample

Sampling Location: Sample Collected by Village- Mura Hand Pump Water Vardan EnviroLab Representative

Preservation: Sampling & Analysis Protocol:

Refrigerated IS-10500-2012 Report No.:

VEL/W/2203180009 7.8 F 01 Format No.: Party Reference No.:

Reporting Date:

22/03/2022

Period of Analysis: Receipt Date:

18-22/03/2022 18/03/2021 15/03/2021

Sampling Date: Sampling Type:

Grab

Sample Quantity:

2.0 Ltr.

TEST RESULTS

S.No.	Parameters	Protocols	Results	Units	IS:10500-2012	
		W	=		Acceptable Limits	Permissible Limits
1	рН	IS3025 (P-11): 1983 Reaff. 2017	7.53	**	6.5to 8.5	No Relaxation
2	Total Dissolved Solids	IS3025 (P-16): 1984 Reaff 2017	338	mg/l	500	2000
3	Total Alkalinity (as CaCO3)	IS:3025 (Part 23): 1986, Reaff. 2019	162.8	mg/l	200	600
4	Total Hardness (as CaCO3)	IS:3025 (Part 21): 2009, Reaff. 2019	176.8	mg/l	200	600
5	Nitrate(as NO3)	IS:3025 (Part 34): 1988, Reaff. 2019	3.49	mg/l	45	No Relaxation
6	Chloride(as Cl)	IS:3025 (Part 32): 1988, Reaff. 2019	78.6	mg/l	250	1000
7	Sulphate(as SO4)	IS:3025(Part24):1986,Reaff.2019 Turbidity Method	25.8	mg/l	200	400
8	Calcium(as Ca)	IS:3025 (Part 40): 1991 Reaff. 2019	54.2	mg/l	7.5	200
9	Magnesium(as Mg)	IS:3025(Part46):1994,Reaff.2009 (EDTA method)	11.26	mg/l	30	100
10	Fluorides(as F)	APHA23rd Edition 2017, 4500 FD	0.35	mg/l	1.0	1.5
11	Total Iron (as Fe)	IS3025(P-53): 2003 Reaffirm 2019	0.22	mg/I	1.0	No Relaxation
12	Arsenic(as As)	APHA(23rd edition-2017), 3114 C	*BDL(**DL- 0.005)	mg/l	0.01	No Relaxation
13	Copper(as Cu)	APHA23rdEditionYear2017 MethodNo.3111B	*BDL(**DL- 0.02)	mg/l	0.05	1.5
14	Zinc(as 2n)	APHA(23rdedition-2017),3030D, 3113 B	*BDL(**DL- 0.20)	mg/l	5.0	15
15	Selenium(as Se)	APHA(23rd edition-2017), 3114C	*BDL(**DL- 0.005)	mg/l	0.01	No Relaxation
16	Total Coli form (By MPN Method)	IS:1622	Absent	MPN/1 0 0 ml	Shall notbeDetec tableinany1 00 Mi sample	NA
17	E-Coll	IS:1622	Absent	per 100 ml	Absent/100 ml	Absent/100ml
18	Turbidity	IS3025(Part10):1984,Ref:2017, (Nephelometeric Method)	*BDL(**DL 1.0)	NTU	1	5

(Checked By



Laboratory: Plot No. 82A, Sector - 5, IMT Manesar, Gurugram - 122051 (Haryana) ISO 9001 | ISO 14001 | ISO 45001

Test Report

19	Aluminium	IS3025 (Part-55): 2003, Reaff. 2019	*BDL(**DL- 0.03)	mg/l	0.03	0.2
20	Manganese(as Mn)	IS:3025(Part46):1994,Reaff.201 9 (EDTA method)	*BDL(**DL- 0.05)	mg/l	0.1	0.3
21	Ammonia(as NH3)	IS-3025(Part-34)- 1988, RA. 2019	*BDL(**DL- 0.3)	mg/I	0.5	No Relaxation
22	Boron(as B)	APHA23rdEditionYear2017 MethodNo.4500B	*BDL(**DL- 0.2)	mg/i	0.5	1.0
23	Cyanide(as CN)	APHA23rd Edition 2017, 4500CN D	*BDL(**DL- 0.05)	mg/l	0.05	No Relaxation
24	Colour	S3025: 1983 (P-4) RA 2017	*BDL(**DL1.0)	Hazen Unit	5	15
25	Odour	IS3025 (P-5): RA. 2018	Agreeable	Qualita tive	Agreeable	Agreeable
26	Taste	IS3025(P-8):1984 RA. 2017	Agreeable	Qualita tive	Agreeable	Agreeable
27	Sulphide	IS:3025(Part29):1986,RA.2009 Turbidity Method	*BDL(**DL- 0.05)	mg/l	200	400
28	Phenolic Compound	APHA23rd Edition 2017, 5530C	*BDL(**DL- 0.001)	mg/l	0.001	0.002
29	Anionic Surface Active Agent	APHA23rd Edition 2017, 5540C	*BDL(**DL- 0.05)	mg/l	0.2	1.0
30	Free Residual Chiorine	IS:3025 (Part 26): 1986 RA 2019	*BDL(**DL- 0.2)	mg/I	0.2	1
31	Mineral Oil	IS3025(P-39)	*BDL(**DL- 0.05)	mg/I	0.5	No Relaxation
32	Bariumas (Ba)	APHA3111B	*BDL(**DL- 0.02)	mg/I	0.7	No Relaxation
33	Faecal Caliform	IS:1622	Absent	MPN/1 0 0 ml	Shall notbeDet ectablein any100 mlsample	2.66

(Checked By)

4th Quarterly Environmental Monitoring Report

4.4 Surface water Quality Analysis



Figure.No. 6. Plan Showing Surface Water Quality Monitoring Location Map

Location Code: - SW1. Raikheda Talab

SW2. Bangoli Dam

SW3. Mura Talab

SW4. Chhicholi Talah



Laboratory: Plot No. 82A, Sector - 5, IMT Manesar, Gurugram - 122051 (Haryana) ISO 9001 | ISO 14001 | ISO 45001

Test Report

Sample Number: Name & Address of Party: VEL/W/01

M/s Raipur Energen Limited

Formerly GMR Chhattisgarh Energy Ltd Village-Raikheda, Block-Tilda,

Dist- Raipur Chhattisgarh

Sample Description:

Water Sample

Sampling Location: Sample Collected by Village- Raikheda (Pond Water) Vardan EnviroLab Representative

Preservation: Sampling & Analysis Refrigerated IS-10500-2012

Protocol:

Report No.:

VEL/W/2203180001

Format No.: 7.8 F 01
Party Reference No.: NIL

Party Reference No.: Reporting Date:

22/03/2022

Period of Analysis:

18-22/03/2022

Receipt Date: Sampling Date: 18/03/2021

Sampling Type: Sample Quantity: 15/03/2021 Grab 2.0 Ltr.

TEST RESULTS

No.	Test Parameters	Test Method	Results	Units
1	Colour	IS 3025: 1987 (P-4) Reaff 2017	*BDL(**DL 1.0)	Hazer
2	Odour	IS 3025 (P-5) : 2018	Agreeable	**
3	pH value	IS 3025 (P-11): 1983 Reaff. 2017	7.35	**
4	Turbidity	IS 3025 (Part 10): 1984, Reaff: 2017, (Nephelometeric Method)	5	NTU
5	Total Dissolved Solids	IS 3025 (P-16): 1984 Reaff 2017	193.2	mg/l
6	Chloride (as Cl)	IS: 3025 (Part 32): 1988, Reaff. 2019	60.2	mg/l
7	Total Alkalinity (as CaCO3)	IS: 3025 (Part 23): 1986, Reaff. 2019	88.5	mg/l
8	Total Hardness (CaCO3)	IS: 3025 (Part 21): 2009, Reaff. 2019	102.8	mg/l
9	Calcium (as Ca)	IS: 3025 (Part 40): 1991 Reaff. 2019 (EDTA method)	32.9	mg/l
10	Magnesium	IS: 3025 (Part 46): 1994, Reaff. 2019 (EDTA method)	3.59	mg/l
11	Fluoride (as F)	APHA 23rd Edition 2017, 4500FD	0.29	mg/l
12	Nitrate (as NO3)	IS: 3025 (Part 34): 1988, Reaff. 2019 (Chromotropic Method)	2.88	mg/l
13	Phenolic compounds	APHA 23rd Edition 2017, 5530C	*BDL(**DL-0.1)	mg/l
14	Anionic Surface active agents (as MBAS)	APHA 23rd Edition 2017, 5540C	*BDL(**DL-0.05)	mg/l
15	Dissolved oxygen	I5: 3025 (Part-38) : 1989, Ref: 2019	5.6	mg/l
	Biochemical Oxygen Demand (BOD) (3 days at 27°C)	IS: 3025 (Part-44): 1993, Ref: 2019	4.2	mg/l
17	Chemical Oxygen Demand (COD)	IS: 3025 (Part 58): 2006fef: 2017	19.5	mg/l
18	Residual Free Chlorine	IS:3025(P-26):1986,RA:2019:1986	*BDL(**DL-0.2)	mg/I

(Checked By)



Laboratory: Plot No. 82A, Sector - 5, IMT Manesar, Gurugram - 122051 (Haryana) ISO 9001 | ISO 14001 | ISO 45001

Test Report

amp	te Number: VEL /W/01	Report N	lo.: VEL/W/22031800	01
19	Zinc as (Zn)	APHA (23rd edition), 3030D,3113B	*BDL(**DL-0.20)	mg/
20	Copper (Cu)	APHA (23rd edition), 3111B	*BDL(**DL-0.02)	mg/
21	Lead as Pb	APHA (23rd edition), 3030D,3113B, 2017	*BDL(**DL-0.005)	mg/
22	Arsenic as As	APHA (23rd edition), 3030D,3114C, 2017	*BDL(**DL-0.005)	mg/
23	Cyanide as CN	APHA 4500 CN -D	*BDL(**DL-0.05)	mg/
24	Aluminium as Al	IS 3025 (P-55) 2003, RA 2019	*BDL(**DL-0.03)	mg/
25	Boron	APHA (23rd edition) 4500B, 2017	*BDL(**DL-0.2)	mg/
26	Chromium as Cr	APHA (23rd edition), 3030D,3113B, 2017	*BDL(**DL-0.02)	mg/
27	Cadmium as Cd	APHA (23rd edition), 3030D,3113B, 2017	*BDL(**DL-0.002)	mg/
28	Selenium as Se	APHA (23rd edition),3114C, 2017	*BDL(**DL-0.005)	mg/
29	Mercury as Hg	APHA (23rd edition),3114C, 2017	*BDL(**DL-0.0005)	mg/
30	0 & G	IS 3025 (P-39) 1991, RA 2019	*BDL(**DL-0.5)	mg/
31	Sulphate as (SO4)	IS: 3025 (Part 24): 1986, Realf. 2019 Turbidity Method	11.26	mg/
32	Iron	IS:3025(P-53):2003,RA.2019:2003	0.13	mg/l
33	Manganese as Mn	APHA3111B	*BDL(**DL-0.05)	mg/l

(Checked By)



Laboratory: Plot No. 82A, Sector - 5, IMT Manesar, Gurugram - 122051 (Haryana) ISO 9001 | ISO 14001 | ISO 45001

Test Report

amp	de Number: VEL /DW/03		VEL/W/22	031800
19	Zinc as (Zn)	APHA (23rd edition), 3030D,3113B	*BDL(**DL-0.20)	mg/
20	Copper (Cu)	APHA (23rd edition), 3111B	*BDL(**DL-0.02)	mg/i
21	Lead as Pb	APHA (23rd edition), 3030D,3113B, 2017	*BDL(**DL-0.005)	mg/
22	Arsenic as As	APHA (23rd edition), 3030D,3114C, 2017	*BDL(**DL-0.005)	mg/
23	Cyanide as CN	APHA 4500 CN -D	*BDL(**DL-0.05)	mg/
24	Aluminium as Al	IS 3025 (P-55) 2003, RA 2019	*BDL(**DL-0.03)	mg/
25	Boron	APHA (23rd edition) 4500B, 2017	*BDL(**DL-0.2)	mg/
26	Chromium as Cr	APHA (23rd edition), 3030D,3113B, 2017	*BDL(**DL-0.02)	mg/
27	Cadmium as Cd	APHA (23rd edition), 3030D,3113B, 2017	*BDL(**DL-0.002)	mg/
28	Selenium as Se	APHA (23rd edition),3114C, 2017	*BDL(**DL-0.005)	mg/
29	Mercury as Hg	APHA (23rd edition),3114C, 2017	*BDL(**DL-0.0005)	mg/l
30	0 & G	IS 3025 (P-39) 1991, RA 2019	*BDL(**DL-0.5)	mg/l
31	Sulphate as (SO4)	IS: 3025 (Part 24): 1986, Reaff. 2019 Turbidity Method	15.26	mg/l
32	Iron	IS:3025(P-53):2003,RA.2019:2003	0.23	mg/l
33	Manganese as Mn	APHA3111B	*BDL(**DL-0.05)	mg/l

(Checked By)



an Envirol

Laboratory: Plot No. 82A, Sector - 5, IMT Manesar, Gurugram - 122051 (Haryana) ISO 9001 | ISO 14001 | ISO 45001

Test Report

Sample Number:

VEL /DW/03

Report No.:

VEL/W/2203180003

Name & Address of Party:

M/s Raipur Energen Limited Formerly GMR Chhattisgarh Energy Ltd Format No .: Party Reference No.: Reporting Date:

7.8 F 01 NIL 22/03/2022

Village- Raikheda, Block- Tilda, Dist- Raipur Chhattisgarh

Period of Analysis:

18-22/03/2022

Sample Description:

Water Sample

Sampling Location: Sample Collected by Village- Bangoli Dam (Pond Water) Vardan EnviroLab Representative

Receipt Date: 18/03/2021 Sampling Date: 15/03/2021 Grab Sampling Type:

Preservation: Sampling & Analysis Protocol:

Refrigerated IS-10500-2012 Sample Quantity:

2.0 Ltr.

TEST RESULTS

S.No.	Test Parameters	Test Method	Results	Units
1	Colour	IS 3025: 1987 (P-4) Reaff.2017	*BDL(**DL 1.0)	Hazen
2	Odour	IS 3025 (P-5): 2018	Agreeable	75
3	pH value	IS 3025 (P-11): 1983 Reaff. 2017	7.25	44
4	Turbidity	(Nephelometeric Method)	3.0	NTU
5	Total Dissolved Solids	IS 3025 (P-16): 1984 Reaff 2017	199	mg/l
6	Chloride (as Ci)	IS: 3025 (Part 32): 1988, Reaff. 2019	68.2	mg/l
7	Total Alkalinity (as CaCO3)	IS: 3025 (Part 23): 1986, Reaff. 2019	124.6	mg/l
8	Total Hardness (CaCO3)	IS: 3025 (Part 21): 2009, Reaff. 2019	163.8	mg/l
9	Calcium (as Ca)	IS: 3025 (Part 40): 1991 Reaff. 2019 (EDTA method)	46.8	mg/l
10	Magnesium	IS: 3025 (Part 46): 1994, Reaff. 2019 (EDTA method)	12.48	mg/l
11	Fluoride (as F)	APHA 23rd Edition 2017, 4500FD	0.36	mg/l
12	Nitrate (as NO3)	IS: 3025 (Part 34): 1988, Reaff. 2019 (Chromotropic Method)	5.12	mg/l
13	Phenolic compounds	APHA 23rd Edition 2017, 5530C	*BDL(**DL-0.1)	mg/l
14	Anionic Surface active agents (as MBAS)	APHA 23rd Edition 2017, 5540C	*BDL(**DL-0.05)	mg/l
15	Dissolved oxygen	IS: 3025 (Part-38): 1989, Ref: 2019	5.1	mg/l
16	Biochemical Oxygen Demand (BOD) (3 days at 27°C)	IS: 3025 (Part-44): 1993, Ref: 2019	8.0	mg/l
17	Chemical Oxygen Demand (COD)	IS: 3025 (Part 58) : 2006fef: 2017	19.9	mg/l
18	Residual Free Chlorine	1S:3025(P-26):1986,RA:2019:1986	*BDL(**DL-0.2)	mg/l

(Checked By)



an EnviroLa

Laboratory: Plot No. 82A, Sector - 5, IMT Manesar, Gurugram - 122051 (Haryana) ISO 9001 | ISO 14001 | ISO 45001

Test Report

Sample Number:

Name & Address of Party:

VEL/DW/04

M/s Raipur Energen Limited

Formerly GMR Chhattisgarh Energy Ltd

Village- Raikheda, Block- Tilda, Dist-Raipur Chhattisgarh

Sample Description: Sampling Location:

Sample Collected by Preservation:

Sampling & Analysis Protocol:

Water Sample

Village- Mura (Pond Water) Vardan EnviroLab Representative

Refrigerated IS-10500-2012 Report No.:

Format No.:

VEL/W/2203180004

7.8 F 01

Party Reference No.:

NIL

Reporting Date:

22/03/2022

18-22/03/2022

Period of Analysis: Receipt Date: Sampling Date:

18/03/2021 15/03/2021

Sampling Type: Sample Quantity: Grab 2.0 Ltr.

TEST RESULTS

S.No.	Test Parameters	Test Method	Results	Units
1	Colour	15 3025: 1987 (P-4) Reaff.2017	*BDL(**DL 1.0)	Hazen
2	Odour	IS 3025 (P-5) : 2018	Agreeable	
3	pH value	IS 3025 (P-11): 1983 Reaff. 2017	7.56	
4	Turbidity	IS 3025 (Part 10): 1984, Reaff: 2017, (Nephelometeric Method)	5.0	NTU
5	Total Dissolved Solids	IS 3025 (P-16): 1984 Reaff 2017	203.8	mg/l
6	Chloride (as CI)	IS: 3025 (Part 32): 1988, Reaff. 2019	56.1	mg/l
7	Total Alkalinity (as CaCO3)	IS: 3025 (Part 23): 1986, Reaff. 2019	106.3	mg/l
В	Total Hardness (CaCO3)	IS: 3025 (Part 21): 2009, Reaff. 2019	105.1	mg/l
9	Calcium (as Ca)	IS: 3025 (Part 40): 1991 Reaff. 2019 (EDTA method)	34.8	mg/l
10	Magnesium	IS: 3025 (Part 46): 1994, Reaff, 2019 (EDTA method)	3.32	mg/l
11	Fluoride (as F)	APHA 23rd Edition 2017, 4500FD	0.29	mg/l
12	Nitrate (as NO3)	IS: 3025 (Part 34): 1988, Reaff. 2019 (Chromotropic Method)	4.36	mg/l
13	Phenolic compounds	APHA 23rd Edition 2017, 5530C	*BDL(**DL-0.1)	mg/l
14	Anionic Surface active agents (as MBAS)	APHA 23rd Edition 2017, 5540C	*BDL(**DL-0.05)	mg/l
15	Dissolved oxygen	IS: 3025 (Part-38): 1989, Ref: 2019	5.4	mg/l
	Biochemical Oxygen Demand (BOD) (3 days at 27°C)	IS: 3025 (Part-44): 1993, Ref: 2019	5.8	mg/I
17	Chemical Oxygen Demand (COD)	IS: 3025 (Part 58) : 2006fef: 2017	29.8	mg/l
18	Residual Free Chlorine	IS:3025(P-26):1986,RA:2019:1986	*BDL(**DL-0.2)	mg/l

(Checked By)

(Authorized Signatory)



Laboratory: Plot No. 82A, Sector - 5, IMT Manesar, Gurugram - 122051 (Haryana) ISO 9001 | ISO 14001 | ISO 45001

Test Report

amp	le Number: VEL /DW/04	Report N	o.: VEL/W/22031800	04
19	Zinc as (Zn)	APHA (23rd edition), 3030D,3113B	*BDL(**DL-0.20)	mg/
20	Copper (Cu)	APHA (23rd edition), 3111B	*BDL(**DL-0.02)	mg/
21	Lead as Pb	APHA (23rd edition), 3030D,3113B, 2017	*BDL(**DL-0.005)	mg/
22	Arsenic as As	APHA (23rd edition), 3030D,3114C, 2017	*BDL(**DL-0.005)	mg/l
23	Cyanide as CN	APHA 4500 CN -D	*BDL(**DL-0.05)	mg/
24	Aluminium as Al	IS 3025 (P-55) 2003, RA 2019	*BDL(**DL-0.03)	mg/l
25	Boron	APHA (23rd edition) 4500B, 2017	*BDL(**DL-0.2)	mg/
26	Chromium as Cr	APHA (23rd edition), 3030D,3113B, 2017	*BDL(**DL-0.02)	mg/
27	Cadmium as Cd	APHA (23rd edition), 3030D,3113B, 2017	*BDL(**DL-0.002)	mg/
28	Selenium as Se	APHA (23rd edition),3114C, 2017	*BDL(**DL-0.005)	mg/
29	Mercury as Hg	APHA (23rd edition),3114C, 2017	*BDL(**DL-0.0005)	mg/l
30	0 & G	IS 3025 (P-39) 1991, RA 2019	*BDL(**DL-0.5)	mg/l
31	Sulphate as (SO4)	IS: 3025 (Part 24): 1986, Reaff. 2019 Turbidity Method	13.49	mg/l
32	Iron	IS:3025(P-53):2003,RA.2019:2003	0.25	mg/l
33	Manganese as Mn	APHA3111B	*BDL(**DL-0.05)	mg/l

(Checked By)



dan EnviroLab

Laboratory: Plot No. 82A, Sector - 5, IMT Manesar, Gurugram - 122051 (Haryana) ISO 9001 | ISO 14001 | ISO 45001

Test Report

Sample Number:

VEL/DW/02

Name & Address of Party:

M/s Raipur Energen Limited

Formerly GMR Chhattisgarh Energy Ltd

Village- Raikheda, Block- Tilda, Dist- Raipur Chhattisgarh

Sample Description:

Water Sample

Sampling Location:

Village-Chicholi (Pond Water)

Sample Collected by Preservation: Sampling & Analysis

Protocol:

Vardan EnviroLab Representative

Refrigerated IS-10500-2012 Report No.:

VEL/W/2203180002

Format No.:

7.8 F 01

Party Reference No.:

NIL

Reporting Date:

22/03/2022

Period of Analysis:

18-22/03/2022

Receipt Date:

18/03/2021

Sampling Date:

15/03/2021

Sampling Type: Sample Quantity:

Grab 2.0 Ltr.

TEST RESULTS

S.No.	Test Parameters	Test Method	Results	Units
1	Colour	IS 3025: 1987 (P-4) Reaff.2017	*BDL(**DL 1.0)	Hazen
2	Odour	IS 3025 (P-5) : 2018	Agreeable	**
3	pH value	IS 3025 (P-11): 1983 Reaff. 2017	7.33	
4	Turbidity	IS 3025 (Part 10): 1984, Reaff: 2017, (Nephelometeric Method)	2.0	NTU
5	Total Dissolved Solids	IS 3025 (P-16): 1984 Reaff 2017	273.4	mg/I
6	Chloride (as CI)	IS: 3025 (Part 32): 1988, Reaff. 2019	72.8	mg/l
7	Total Alkalinity (as CaCO3)	IS: 3025 (Part 23): 1986, Reaff. 2019	128.6	mg/l
В	Total Hardness (CaCO3)	IS: 3025 (Part 21): 2009, Reaff. 2019	149.2	mg/l
9	Calcium (as Ca)	IS: 3025 (Part 40): 1991 Reaff. 2019 (EDTA method)	38.6	mg/i
10	Magnesium	IS: 3025 (Part 46): 1994, Reaff. 2019 (EDTA method)	12.14	mg/l
11	Fluoride (as F)	APHA 23rd Edition 2017, 4500FD	0.29	mg/l
12	Nitrate (as NO3)	IS: 3025 (Part 34): 1988, Reaff. 2019 (Chromotropic Method)	5.21	mg/l
13	Phenolic compounds	APHA 23rd Edition 2017, \$530C	*BDL(**DL-0.1)	mg/l
14	Anionic Surface active agents (as MBAS)	APHA 23rd Edition 2017, 5540C	*BDL(**DL-0.05)	mg/l
15	Dissolved oxygen	IS: 3025 (Part-38): 1989, Ref: 2019	5.3	mg/l
	Biochemical Oxygen Demand (BOD) (3 days at 27°C)	IS: 3025 (Part-44): 1993, Ref: 2019	10.8	mg/l
17	Chemical Oxygen Demand (COD)	IS: 3025 (Part 58): 2006fef: 2017	29.1	mg/l
18	Residual Free Chlorine	IS:3025(P-26):1986,RA:2019:1986	*BDL(**OL-0.2)	mg/l

(Checked By)

(Authorized Signatory)

A THREE LAND A LICE TO A AND A REAL PROPERTY OF THE SAME AND AND A SAME AND A



Laboratory: Plot No. 82A, Sector - 5, IMT Manesar, Gurugram - 122051 (Haryana) ISO 9001 | ISO 14001 | ISO 45001

Test Report

Samp	ole Number: VEL /DW/02	Report	lo.: VEL/W/22031800	002
19	Zinc as (Zn)	APHA (23rd edition), 3030D,3113B	*BDL(**DL-0.20)	mg/
20	Copper (Cu)	APHA (23rd edition), 3111B	*BDL(**DL-0.02)	mg/
21	Lead as Pb	APHA (23rd edition), 3030D,3113B, 2017	*BDL(**DL-0.005)	mg/
22	Arsenic as As	APHA (23rd edition), 3030D,3114C, 2017	*BDL(**DL-0.005)	mg/
23	Cyanide as CN	APHA 4500 CN -D	*BDL(**DL-0.05)	mg/
24	Aluminium as Al	IS 3025 (P-55) 2003, RA 2019	*BDL(**DL-0.03)	mg/
25	Boron	APHA (23rd edition) 4500B, 2017	*BDL(**DL-0.2)	mg/
26	Chromium as Cr	APHA (23rd edition), 3030D,3113B, 2017	*BDL(**DL-0.02)	mg/
27	Cadmium as Cd	APHA (23rd edition), 3030D,3113B, 2017	*BDL(**DL-0.002)	mg/
28	Selenium as Se	APHA (23rd edition),3114C, 2017	*BDL(**DL-0.005)	mg/
29	Mercury as Rg	APHA (23rd edition),3114C, 2017	*BDL(**DL-0.0005)	mg/
30	0&G	IS 3025 (P-39) 1991, RA 2019	*BDL(**DL-0.5)	mg/i
31	Sulphate as (SO4)	IS: 3025 (Part 24): 1986, Reaff. 2019 Turbidity Method	11.5	mg/l
32	Iron	IS:3025(P-53):2003,RA.2019:2003	0.15	mg/l
33	Manganese as Mn	АРНАЗ111В	*BDL(**DL-0.05)	mg/l

(Checked By)

4th Quarterly Environmental Monitoring Report

4.5 Soil Quality Analysis



Figure No. 8. Plan Showing Soil Sample Monitoring Location Map

LocationCode:-

- S1- Near Field Hostel
- S2- Raikheda Village
- S3- Mura Village
- S4- Gaitara Village
- S5- Chhicholi Village



dan EnviroLa

Laboratory: Plot No. 82A, Sector - 5, IMT Manesar, Gurugram - 122051 (Haryana) ISO 9001 | ISO 14001 | ISO 45001

Test Report

Sample Number: Name & Address of

Sample Description:

Sample Collected By:

Parameter Required:

Sample Location:

the Party:

VEL/S0/01

SOIL

VEL Team

M/s Raipur Energen Limited

Formerly GMR Chhattisgarh Energy Ltd

Village- Raikheda, Block- Tilda, Dist-

Raipur Chhattisgarh

Near Field Hostel

As per work order

IS 2720, APHA & USDA

Report No.:

VEL/S0/2203180001

Format No.:

7.8 F 01

Party Reference No.:

Reporting Date:

22/03/2022

Period of Analysis:

18/03/2022 to 22/03/2022

Receipt Date:

18/03/2022

Sampling Date:

15/03/2022

Sample Quantity: Sampling Type: **Packing Status:**

2 kg. Composite Temp. Sealed

Sampling and Analysis Protocol:

S. No.	Parameters	Test Method	Results	Units	
1	pH(at 25°C)	IS: 2720 (P- 26): 1987,RA: 2016	7.24	-	
2	Electrical Conductivity	IS14767: 2000 RA:2016	0.154	mS/cm	
3	Colour	USDA:1954-Reaffirmed,2010	Grey		
4	Water holding capacity	USDA:1954-Reaffirmed,2010	25.77	96	
5	Bulk density	USDA:1954(Page-121) RA: 2014	1.22	gm/cc	
6	Chloride	USDA:1954Method 13 (Page-98) RA: 2010	243.85	mg/kg	
7	Calcium(as Ca)	Lab SOP no. VEL/STP/01: 2018	254.95	mg/kg	
8	Sodium(as Na) USDA:1954Method 10A (Page-96) RA: 2010		141.6	mg/kg	
9	Potassium(as K)	Lab SOP no. VEL/STP/01: 2018	85.9	Kg/hee	
10	Organic Matter	IS2720 (P-22) 1972 RA:2015	0.63	%	
11	Magnestum(as Mg)	Lab SOP no. VEL/STP/01: 2018	146.8	mg/kg	
12	Available Nitrogen (as N)	IS: 14684,1999 RA: 2015	243.1	kg./he	
13	Total Zinc (as Zn)	USEPA3050 B: 1996	49.8	mg/kg	
14	Total Manganese (as Mn)	USEPA3050	171.3	mg/kg	
15	Total Chromium (as Cr)	USEPA3050 B:1996	5.11	mg/kg	
16	Total Lead (as Pb)	USEPA3050 B: 1996	13.24	mg/kg	
17	Total Cadmium (as Cd)	USEPA3050	8.52	mg/kg	
18	Total Copper (as Cu)	USEPA3050 B: 1996	11.21	mg/kg	
19	Soil Texture	IS:2720(P-4) RA:2006	Silty Clay	-	
20	Available Phosphorus	Lab SOP No.VEL/STP/01:2018	40.26	kg./hec	

(Checked By)

(Authorized Signatory)



dan Envirol

Laboratory: Plot No. 82A, Sector - 5, IMT Manesar, Gurugram - 122051 (Haryana) ISO 9001 | ISO 14001 | ISO 45001

Test Report

Sample Number:

Name & Address of the Party:

VEL/S0/02

M/s Raipur Energen Limited

Formerly GMR Chhattisgarh Energy Ltd Village- Raikheda, Block- Tilda, Dist-

Ralpur Chhattisgarh

Report No.:

VEL/S0/2203180002

Format No.:

7.8 F 01

Party Reference No.:

NIL

Reporting Date:

22/03/2022

Period of Analysis:

18/03/2022 to 22/03/2022

Sample Description:

Sample Location:

Sample Collected By: Parameter Required: Sampling and Analysis SOIL

Village-Raikheda **VEL Team**

As per work order IS 2720, APHA & USDA Receipt Date: Sampling Date:

15/03/2022 2 kg.

Sample Quantity: Sampling Type: Packing Status:

Composite Temp. Sealed

18/03/2022

Protocol:

S. No.	Parameters	Test Method	Results	Units
1	pH(at 25°C)	IS: 2720 (P- 26): 1987,RA: 2016	7.28	-
2	Electrical Conductivity	IS14767: 2000 RA:2016	0.141	mS/cm
3	Colour	USDA:1954-Reaffirmed,2010	Grey	-
4	Soil Texture	IS:2720(P-4) RA:2006	Silty Clay	
5 Water holding capacity		USDA:1954-Reaffirmed,2010	35.52	0/0
6 Bulk density		USDA:1954(Page-121) RA: 2014	1.17	gm/cc
7	Chloride	USDA:1954Method 13 (Page-98) RA: 2010	69.85	mg/kg
8	Potassium(as K)	Lab SOP no. VEL/STP/01: 2018	254.1	Kg/hec
9	Sodium(as Na)	USDA:1954Method 10A (Page-96) RA: 2010	173.1	mg/kg
10	Organic Matter	IS2720 (P-22) 1972 RA:2015	0.55	9/0
11	Available Phosphorus	Lab SOP No.VEL/STP/01:2018	52.45	kg./hec.
12	Calcium(as Ca)	Lab SOP no. VEL/STP/01: 2018	391.2	mg/kg
13	Magnesium(as Mg)	Lab SOP no. VEL/STP/01: 2018	128.5	mg/kg
14	Available Nitrogen (as N)	IS: 14684,1999 RA: 2015	210.4	kg./hec.
15	Total Zinc (as Zn)	USEPA3050 B: 1996	66.5	mg/kg
16	Total Manganese (as Mn)	USEPA3050	196.7	mg/kg
17	Total Chromium (as Cr)	USEPA3050 B:1996	5.26	mg/kg
18	Total Lead (as Pb)	USEPA3050 B: 1996	20.08	mg/kg
19	Total Cadmium (as Cd)	USEPA3050	8.88	mg/kg
20	Total Copper (as Cu)	USEPA3050 B: 1996	15.96	mg/kg

(Checked By)

(Authorized Signatory)



lan EnviroLa

Laboratory: Plot No. 82A, Sector - S, IMT Manesar, Gurugram - 122051 (Haryana) ISO 9001 | ISO 14001 | ISO 45001

Test Report

Sample Number:

Name & Address of the Party:

VEL/S0/03

SOIL

Village-Mura

VEL Team

M/s Raipur Energen Limited

Formerly GMR Chhattisgarh Energy Ltd Village- Raikheda, Block- Tilda, Dist-

Raipur Chhattisgarh

Report No.:

VEL/S0/2203180003

Format No.:

7.8 F 01

Party Reference No.:

NIL

Reporting Date:

22/03/2022

Period of Analysis:

18/03/2022 to 22/03/2022

Receipt Date:

18/03/2022

Sampling Date:

15/03/2022

Sample Quantity: Sampling Type: **Packing Status:**

2 kg. Composite Temp. Sealed

Sample Location: Sample Collected By: Parameter Required :

Sample Description:

Sampling and Analysis

As per work order IS 2720, APHA & USDA

Protocol:

S. No.	Parameters	Test Method	Results	Units	
1	pH(at 25°C)	IS: 2720 (P- 26): 1987,RA: 2016	7.22	4	
2	Electrical Conductivity	ectrical Conductivity IS14767: 2000 RA:2016		mS/cm	
3	Colour	USDA:1954-Reaffirmed,2010	Grey		
4	Soil Texture	IS:2720(P-4) RA:2006	Silty Clay	**	
5	Water holding capacity	USDA:1954-Reaffirmed,2010	41.22	0/0	
6	Bulk density	USDA: 1954(Page-121) RA: 2014	1.43	gm/cc	
7	Chloride	USDA:1954Method 13 (Page-98) RA: 2010	63.85	mg/kg	
θ	Potassium(as K)	Lab SOP no. VEL/STP/01: 2018	261.8	Kg/hec	
9	Sodium(as Na)	USDA:1954Method 10A (Page-96) RA: 2010	155.1	mg/kg	
10	Organic Matter	IS2720 (P-22) 1972 RA:2015	0.66	%	
11	Available Phosphorus	Lab SOP No.VEL/STP/01:2018	47.16	kg./hec	
12	Calcium(as Ca)	Lab SOP no. VEL/STP/01: 2018	392.8	mg/kg	
13	Magnesium(as Mg)	Lab SOP no. VEL/STP/01: 2018	142.3	mg/kg	
14	Available Nitrogen (as N)	IS: 14684,1999 RA: 2015	226.8	kg./hec	
15	Total Zinc (as Zn)	USEPA3050 B: 1996	66.8	mg/kg	
16	Total Manganese (as Mn)	USEPA3050	204.8	mg/kg	
17	Total Chromium (as Cr)	USEPA3050 B:1996	7.26	mg/kg	
18	Total Lead (as Pb)	USEPA3050 B: 1996	23.1	mg/kg	
19	Total Cadmium (as Cd)	USEPA3050	USEPA3050 5.55		
20	Total Copper (as Cu)	USEPA3050 B: 1996	17.32	mg/kg	

(Checked By)

(Authorized Signatory)

AND CASE OF A SURFACE OF THE STREET, A SURFACE AND A SURFA



lan Envirol

Laboratory: Plot No. 82A, Sector - 5, IMT Manesar, Gurugram - 122051 (Haryana) ISO 9001 | ISO 14001 | ISO 45001

Test Report

Sample Number:

Name & Address of the Party:

Sample Description:

Sample Collected By:

Parameter Required:

Sample Location:

VEL/S0/04

M/s Raipur Energen Limited

Formerly GMR Chhattisgarh Energy Ltd

Village- Raikheda, Block- Tilda, Dist-

Raipur Chhattisgarh

Report No.:

VEL/S0/2203180004

Format No.:

7.8 F 01

Party Reference No.:

Reporting Date:

NIL 22/03/2022

18/03/2022 to

Period of Analysis: Receipt Date:

22/03/2022 18/03/2022

Village- Gaitara

VEL Team As per work order IS 2720, APHA & USDA

SOIL

Sampling Date: Sample Quantity: Sampling Type: Packing Status:

15/03/2022 2 kg. Composite Temp. Sealed

Sampling and Analysis Protocol:

S. No.	Parameters	Test Method	Results	Units	
1	pH(at 25°C)	IS: 2720 (P- 26): 1987,RA: 2016	7.37	-	
2	Electrical Conductivity	IS14767: 2000 RA:2016	0.176	mS/cm	
3	Colour	USDA:1954-Reaffirmed,2010	Grey	-	
4	Soil Texture	IS:2720(P-4) RA:2006	Silty Clay		
5	Water holding capacity	USDA: 1954-Reaffirmed, 2010	35.62	%	
6	Bulk density	USDA:1954(Page-121) RA: 2014	1.28	gm/cc	
7	Chloride	USDA:1954Method 13 (Page-98) RA: 2010	60.12	mg/kg	
В	Potassium(as K)	Lab SOP no. VEL/STP/01: 2018	206.9	Kg/hec	
9	Sodium(as Na)	USDA:1954Method 10A (Page-96) RA: 2010	149.1	mg/kg	
10	Organic Matter	IS2720 (P-22) 1972 RA:2015	0.65	9/0	
11	Available Phosphorus	Lab SOP No.VEL/STP/01:2018	48.62	kg./hec	
12	Calcium(as Ca)	Lab SOP no. VEL/STP/01: 2018	402.6	mg/kg	
13	Magnesium(as Mg)	Lab SOP no. VEL/STP/01: 2018	202.1	mg/kg	
14	Available Nitrogen (as N)	IS: 14684,1999 RA: 2015	197.6	kg./hec	
15	Total Zinc (as Zn)	USEPA3050 B: 1996	55.8	mg/kg	
16	Total Manganese (as Mn)	USEPA3050	188.2	mg/kg	
17	Total Chromium (as Cr)	otal Chromium (as Cr) USEPA3050 B:1996		mg/kg	
18	Total Lead (as Pb)	Lead (as Pb) USEPA3050 B: 1996		mg/kg	
19	Total Cadmium (as Cd)	al Cadmium (as Cd) USEPA3050		mg/kg	
20	Total Copper (as Cu)	USEPA3050 B: 1996	12.84	mg/kg	

(Checked By)

(Authorized Signatory)



Laboratory: Plot No. 82A, Sector - S, IMT Manesar, Gurugram - 122051 (Haryana) ISO 9001 | ISO 14001 | ISO 45001

Test Report

Sample Number:

Name & Address of the Party:

VEL/S0/05

M/s Raipur Energen Limited

Formerly GMR Chhattisgarh Energy Ltd Village- Raikheda, Block- Tilda, Dist-

Raipur Chhattisgarh

Report No.:

VEL/S0/2203180005

Format No.:

7.8 F 01

Party Reference No.:

NIL

Reporting Date:

22/03/2022

Period of Analysis: Receipt Date:

18/03/2022 to 22/03/2022 18/03/2022

Sample Description:

Sample Location: Sample Collected By: Parameter Required:

Sampling and Analysis Protocol:

SOIL

Village- Chicholi **VEL Team**

As per work order IS 2720, APHA & USDA Sampling Date: Sample Quantity: Sampling Type:

Packing Status:

15/03/2022 2 kg.

Composite Temp. Sealed

S. No.	Parameters	Test Method	Results	Units
1	pH(at 25°C)	IS: 2720 (P- 26): 1987,RA: 2016	6.88	E E SANTA
2	Electrical Conductivity	IS14767: 2000 RA:2016	0.145	mS/cm
3	Colour	USDA: 1954-Reaffirmed, 2010	Grey	
4	Soil Texture IS:2720(P-4) RA:2006		Silty Clay	
5	Water holding capacity USDA:1954-Reaffirmed,2010		36.84	9/6
6	Bulk density USDA: 1954(Page-121) RA: 2014		1.22	gm/cc
7	Chloride	USDA:1954Method 13 (Page-98) RA: 2010	77.2	mg/kg
8	Potassium(as K)	Lab SOP no. VEL/STP/01: 2018	281.6	Kg/hec.
9	Sodium(as Na)	USDA:1954Method 10A (Page-96) RA: 2010	169.8	mg/kg
10	Organic Matter	IS2720 (P-22) 1972 RA:2015	0.52	%
11	Available Phosphorus	Lab SOP No.VEL/STP/01:2018	50.36	kg./hec.
12	Calcium(as Ca)	Lab 50P no. VEL/STP/01: 2018	376.8	mg/kg
13	Magnesium(as Mg)	Lab SOP no. VEL/STP/01: 2018	160.5	mg/kg
14	Available Nitrogen (as N)	IS 14684,1999 RA: 2015	223.5	kg./hec.
15	Total Zinc (as Zn)	USEPA3050 B: 1996	60.56	mg/kg
16	Total Manganese (as Mn)	USEPA3050	234.9	mg/kg
17	Total Chromium (as Cr)	USEPA3050 B:1996	6.29	mg/kg
18	Total Lead (as Pb)	USEPA3050 B: 1996	21.95	mg/kg
19	Total Cadmium (as Cd)	USEPA3050	5.52	mg/kg
20	Total Copper (as Cu)	USEPA3050 B: 1996	14.26	mg/kg

(Checked By)

(Authorized Signatory)

Project Name: Raipur Energen Limited

Formerly GMR Chhattisgarh Energy Ltd. Village: Raikheda, Block-Tilda, Dist.-Raipur (Chhattisgarh)

4th Quarterly Environmental Monitoring Report

4.6 Waste Water Sample Analysis Report



Locations

1. STP Outlet



an EnviroL

Laboratory: Plot No. 82A, Sector - 5, IMT Manesar, Gurugram - 122051 (Haryana) ISO 9001 | ISO 14001 | ISO 45001

Test Report

Sample Number:

VEL /WW/01

Name & Address of Party:

M/s Raipur Energen Limited

Formerly GMR Chhattisgarh Energy Ltd

Village- Raikheda, Block- Tilda, Dist- Raipur

Chhattisgarh

Sample Description:

Waste Water

Sampling Location:

Sample Collected by:

STP Outlet

Vardan EnviroLab Representative

Report No.:

VEL/WW/2203180001

Format No.:

7.8 F-01

Party Reference No.: Reporting Date:

NIL 22/03/2022

Period Analysis

18/03/2022 to 22/03/2022

Receipt Date:

18/03/2022

Sampling Date: Sampling Quantity:

15/03/2022 2 Ltr.

Parameter Required:

As per Work Order

TEST RESULT

S. No.	Parameter	Test-Method	Result	Unit	Prescribed Limits
1.	рН	IS 3025(P-11):1983.RA.2017	7.29	-	5.5-9.0
2.	Total Suspended Solids	IS 3025(P-17):1984.RA.2017	20.3	mg/l	100.0
3.	Oil& Grease	IS 3025(P-39):1991.RA.2019	1.9	mg/l	10.0
4.	BOD(3 days @ 27°C)	IS 3025(P-44):1993.RA.2019	12.5	mg/l	30.0
5.	COD	IS 3025(P-58):2006.RA.2017	69.2	mg/l	250.0

(Checked By)

Project Name: Raipur Energen Limited

Formerly GMR Chhattisgarh Energy Ltd. Village: Raikheda, Block- Tilda, Dist-Raipur (Chhattisgarh)

4th Quarterly Environmental Monitoring Report

4.7 Stack Emission Analysis Report

Locations

- 1. TPP (Unit-1)
- 2. TPP (Unit-2)



Laboratory: Plot No. 82A, Sector - 5, IMT Manesar, Gurugram - 122051 (Haryana) ISO 9001 | ISO 14001 | ISO 45001

Test Report

Sample Number:

VEL/REL/S/01

Name & Address of Party:

M/s Raipur Energen Limited

Formerly GMR Chhattisgarh Energy Ltd Village- Raikheda, Block- Tilda, Dist-

Raipur Chhattisgarh

Report No.:

VEL /S/22031B0001

Format No.:

5.10 F-01

Party Reference No.:

NIL

Reporting Date:

22/03/2022

Period of Analysis:

18/03/2022 to 12/03/2022

Receipt Date:

16/03/2022

Sample Description :

STACK EMISSION MONITORING

Sample Collected
Date & Time of Sampling

Location

Sampling duration (Minutes)

Meteorological Condition Stack Attached

Stack Diameter Stack Height

Instrument calibration status Ambient Temperature - Ta (°C) Temperature of Stack Gases - Ts (0C) Velocity of Stack Gases (m/sec.)

Flow rate of PM (LPM) Total Gas Quantity Sampling condition Protocol used : VEL Team

16/03/2022 TPP (Unit-I)

30.0 & (10:00 to 10:30 Hrs.)

Clear Sky

ESP 7.5 m

275 m

Calibrated 21.0

127 23.20 33.0

: 3531623.8 Nm³/hr : Isokinetic

IS-11255 &EPA

RESULTS

S. No.	Parameter	Protocol	Results	Units	Limits
1.	Particulate Matter (as PM)	IS 11255 (P-1) :1985,RA,2014	45.21	mg/Nm3	50.0
2.	Sulphur Dioxide (as SO2)	IS: 11255 (p-2)1985, RA. 2014	1124.6	mg/Nm3	-
3.	Ammonia (as NH3)	IS:11255 (P-6):1999,RA.2014	7.26	mg/Nm3	**
4.	Hydrogen Sulphide	IS:11255 (P-4):2006,RA.2014	2.69	mg/Nm3	
5.	Oxide of Nitrogen (as NO2)	IS 11255 (P-7)RA,2017	342.8	mg/Nm3	
6.	Water Vapor	Gas Analyzer	3.26	%	
7.	Carbon Monoxide (as CO)	CO By Analyzer	5.22	mg/Nm3	**
8.	Carbon Dioxide	IS:13270, Orsat Analysis ,RA 2005	5.95	%	
9,	Oxygen	SOP, SP-188,Issue No. 01.2018	7.22	%	**
10.	Mercury (as Hg)	APHA 3rd ed,2017, 303A (Page No. 365)	BDL(DL0.005)	mg/Nm3	0.03

BDL*(Below Detection Limit) ** (DL Detection Limit)

(Checked By)

(Authorized Signatory)



Laboratory: Plot No. 82A, Sector - 5, IMT Manesar, Gurugram - 122051 (Haryana) ISO 9001 | ISO 14001 | ISO 45001

Test Report

Sample Number:

VEL/REL/S/02

Name & Address of Party:

M/s Raipur Energen Limited

Formerly GMR Chhattisgarh Energy Ltd Village- Raikheda, Block- Tilda, Dist-

Raipur Chhattisgarh

Report No.:

VEL /S/2203180002

Format No.:

5.10 F-01

Party Reference No.:

NIL

Reporting Date:

22/03/2022

Period of Analysis:

18/03/2022 to 12/03/2022

Receipt Date:

16/03/2022

Sample Description:

STACK EMISSION MONITORING

Date & Time of Sampling Location

Sampling duration (Minutes)

Meteorological Condition

Stack Attached Stack Diameter

Sample Collected

Stack Height Instrument calibration status Ambient Temperature - Ta (°C) Temperature of Stack Gases - Ts (OC)

Velocity of Stack Gases (m/sec.) Flow rate of PM (LPM) **Total Gas Quntity**

Sampling condition Protocol used

VEL Team

16/03/2022 TPP (Unit-II)

35.0 & (12:00 to 12:35 Hrs.)

Clear Sky

ESP 7.5 m

275 m Calibrated

25 130 20.52 :

29 3123660.0 Nm3/hr Isokinetic IS-11255 &EPA

RESULTS

S. No.	Parameter	Protocol	Results	Units	Limits
1.	Particulate Matter (as PM)	IS 11255 (P-1):1985,RA,2014	44.85	mg/Nm3	50.0
2.	Sulphur Dioxide (as SO2)	IS: 11255 (p-2)1985, RA. 2014	1086.9	mg/Nm3	**
3.	Ammonia (as NH3)	IS:11255 (P-6):1999,RA.2014	8.84	mg/Nm3	
4.	Hydrogen Sulphide	IS:11255 (P-4):2006,RA.2014	1.68	mg/Nm3	**
5.	Oxide of Nitrogen (as NO2)	IS 11255 (P-7)RA,2017	422.8	mg/Nm3	
6.	Water Vapor	Gas Analyzer	3.26	%	***
7.	Carbon Monoxide (as CO)	CO By Analyzer	6.32	mg/Nm3	
8.	Carbon Dioxide	IS:13270, Orsat Analysis ,RA 2005	7.76	%	
9.	Oxygen	SOP, SP-188,Issue No. 01.2018	5.64	%	
10.	Mercury (as Hg)	APHA 3rd ed,2017, 303A (Page No. 365)	BDL(DL0.005)	mg/Nm3	0.03

BDL*(Below Detection Limit) ** (DL Detection Limit)

(Checked By)

Mooc

(Authorized Signatory)

4th Quarterly Environmental Monitoring Report

Chapter - 5.0 CONCLUSION

RAIPUR ENERGEN LIMITED., authorities have been taken successful steps in controlling environmental pollution in and around the project. This fact is clear from analytical results of different environmental parameters. A brief conclusion is as follows.

Sr.	Environmental Parameters	Conclusion
5.1	Air Environment	After analysis of the samples from five different locations it is observed that both the individuals and average concentration of air pollutants in respect of SO ₂ , NO ₂ , PM ₁₀ , PM _{2.5} , CO and Mercury are well within the prescribed limits of NAAQM standards. People of township and of surrounding villages do not have any problems regarding the airqualityand have no grievances because of Thermal Power Plant activities.
5.2	Water Environment	The analytical result of the samples from the ground water of villages, surface water from river, and domestic & industrial effluent after treatment shows that the concentrations of different water parameters are well within prescribed limits and will not cause any adverse impact on human health and on surrounding area. People of surrounding areas express satisfaction about the water quality of That area.
5.3	Noise Environment	The observations taken at four village location during day and night time shows that the noise level are well within prescribed limits of CPCB. Hence there is no possibility of any adverse effect of noise generated due to Thermal Power Plant activities on peoples of Surrounding areas.

All the above details show that Thermal Power Plant of RAIPUR ENERGEN LIMITED.is not causing any adverse impact on the human health and ecological balance.

Rainwater Harvesting Ponds at our Site









RAIPUR ENERGEN LIMITED

COOLING TOWER WATER ANALYSIS REPORT MARCH 2022

DATE	coc
1-Mar-22	7.1
2-Mar-22	7.2
3-Mar-22	7.1
4-Mar-22	7.1
5-Mar-22	7.6
6-Mar-22	7.1
7-Mar-22	7.3
8-Mar-22	7.4
9-Mar-22	7.5
10-Mar-22	7.0
11-Mar-22	7.1
12-Mar-22	7.0
13-Mar-22	7.3
14-Mar-22	7.5
15-Mar-22	7.5
16-Mar-22	7.4
17-Mar-22	7.6
18-Mar-22	7.5
19-Mar-22	7.5
20-Mar-22	7.5
21-Mar-22	7.4
22-Mar-22	7.0
23-Mar-22	7.4
24-Mar-22	7.4
25-Mar-22	7.3
26-Mar-22	7.5
27-Mar-22	7.5
28-Mar-22	7.6
29-Mar-22	7.4
30-Mar-22	7.2
31-Mar-22	7.2

Digitally signed by Biswajit Jena Date: 2022.04.12 10:41:35 +05'30'

Analyzed By

Chemistry Department (REL)

Sanjeev Kumar Jha Date: 2022.04.12

Digitally signed by Sanjeev Kumar Jha

Verified by

Head-Chemistry (REL)

Raipur Energen Limited

1370 MW (2x685 MW) Coal Based Thermal Power Plant

Fly Ash Generation & Utilization Details

	Ash G	Ash Generation & Utilization (LMT)			Mode of Ash Utilization and Utilization in Each Mode (LMT)				
SI. No.	Month	Ash Generation	Ash Utilization	% age Utilization	In making of Fly Ash based Bricks / Blocks / Tiles etc.	In construction of Portland Pozzolana Cement	In construction of Highways & Roads including Flyovers	In Reclamation of Low-Lying Area	In Mine Filing (Pond Ash reutilization)
1	October -21	1.664	1.751	105.19	0.023	0.768	0.023	0.156	0.782
2	November -21	0.883	1.233	139.72	0.000	0.706	0.000	0.000	0.527
3	December-21	1.231	1.573	127.74	0.100	0.626	0.026	0.134	0.686
4	January -22	1.834	1.834	100.00	0.031	1.210	0.022	0.204	0.367
5	February - 22	1.708	1.708	100.00	0.040	1.028	0.026	0.272	0.342
6	March -22	2.092	2.092	100.00	0.033	1.241	0.020	0.380	0.418
	TOTAL	9.412	10.190	108.27	0.227	5.578	0.117	1.146	3.122

Raipur Energen Limited

1370 MW (2x685 MW) Coal Based Thermal Power Plant

Green Belt Development Details at Raipur Energen Limited, Raikheda 2021-22 (till 31.03.2022)

SI. No.	Description	Quaintly / Unit
1	Plantation on 33% land of 850 acres	280 acres
2	Density of plantation	2500 plants / Hectare
3	Area required per plant	4.0 SQM
4	Total no. of plantation since commissioning	217762 Nos.
5	Total no. of plantation in FY 2020-21	9718 Nos.
6	Total no. of plantation in FY 2021-22 (till 31.03.2022)	6714 Nos.
7	Survival Rate	>90%

Plant species Planted at Raipur Energen Limited, Raikheda 2021-22 (till 31.03.2022)

Sr. No.	Location	Area in (Hect.)	Tree (No.)	Tree Spp.	Shrubs (Sq. Mt.)	Green Carpet (Sq. Mt.)	Palm (No.)	Remarks		
1	Hostel	0.150	60	Ficus religiosa	0	0	0			
	Premises	0.150	60	Ficus bengalensis	0	0	0			
		4.500	1800	Azadiracta indica	0	0	0			
		4.500	1800	Cassia fistula	0	0	0	Planted in		
		1.920	1200	Delonix regia	0	0	0	Sept'2021		
		1.280	800	Mimusoaps illengii	0	0	0			
		0.064	40	Ashoka pendula	0	0	0			
		0.030	0	Pots	300	0	0			
		12.594	5760		300	0	0			
2	Fire building to Technical building.	0.544	0	Lawn	0	5441	0			
		0.002	0	Cycus Palm	0	0	16			
		0.001	0	Fox Tail Palm	0	0	12			
		0.001	0	Royal Palm	0	0	8	01.02.2022		
		0.001	0	Phoenix Palm	0	0	12	to		
		0.001	0	Coconut Palm	0	0	12	28.03.2022		
		0.002	0	Plueria Red	0	0	20			
		0.128	0	Shrubs	1280	0	0			
		0.007	0	Hedges	70	0	0			
		0.687	0		1350	5441	80			
3	Nursery	0.250	100	Mangifera indica	0	0	0			
	Development (Capacity: 144000 Number Saplings incl. all species)	0.150	60	Sapota	0	0	0			
		0.150	60	Psidium guavajava	0	0	0	07.40.0004		
		0.150	60	Lemon	0	0	0	23.12.2021 to		
		0.170	68	Azadiracta indica	0	0	0	28.03.2022		
		0.075	30	Pongamia gabra	0	0	0			
		0.075	30	Delonix regia	0	0	0			
		0.075	30	Cassia fistula		0	0			

Raipur Energen Limited

1370 MW (2x685 MW) Coal Based Thermal Power Plant

	0.189	210	Cono carpus	0	0	0	
	0.150	60	Mimusoaps illengii	0	0	0	
	0.063	210	Ashoka pendula	0	0	0	
	0.030	12	Eagal marmelose	0	0	0	
	0.030	12	Ficus religiosa	0	0	0	
	0.030	12	Ficus bengalensis	0	0	0	
	0.006	0	Seasonal Flower Beds	60	0	0	
	0.030	0	Seasonal Pots	300	0	0	
	0.030	0	Ornamental Pots	300	0	0	
	0.120	0	Ornamental Shrubs	1200	0	0	
Total	1.773	954		1860	0	0	
Grand Total	15.050	6714		3510	5441	80	

Station Name: REL, Raipur

Department : CSR

Financial Year: 2021-22







CSR Highlights For the F.Y- 2021-22

Education

Education: (Beneficials 500 Students).

- Navodaya Coaching Centre:- 105 students are studying at Navodaya Coaching Centre at Raikheda, Bhatapara, Gaitra, Khapri, Chicholi, Gourkheda & Murra. (Nos. Students Selected at Javahar Navodaya School, Mana Camp, Raipur)
- **Prayas 30 Coaching:-** Competitive Exam Coaching to 30 nos. students with support from Retired Army Officers Association, Tilda. 03 students cleared CG Police Force Recruitment Entrance Exam.
- **Noni Laari –** Bus service facility started for girl's students to support in commuting from village to Govt. PG College, Tilda. Daily approx.. 60-70 college going girls are taking benefit from this service
- Awareness programs & sessions organized on road safety, 5S, Teachers Day Celebration at vicinity villages.

Health:- (Beneficiaries: - 23246 Nos.)

- Community Health
- Mobile Medical Health Van:- Medical Van with free medical consultancy & medicines is operational in 16 REL plant projects villages. Total 21,748 patients benefitted.
- **Specialized Health Camp:-** Organized Specialized Health check up camp (Pediatric & Orthopedic) at village Tulsi, Raikheda, Murra & Chicholi. Total population benefitted from camp approx. 770 nos.
- **Gyneac Camp** :- Regular Monthly Gyneac Health Camps organized with 728 Beneficiaries.

CSR Highlights For the F.Y- 2021-22

Sustainable Livelihood Development

SLD: (Beneficiaries- 1249 Nos.)

- **SRI cultivation** 23 farmers have cultivated paddy through SRI method, received average production of 20 quintal per acre.
- Farmers Training Program 30 farmers from village Raikheda, Chicholi, Gaitra, Bartori attended exposure cum training program at Krishi Vigyan Kendra, Raipur on dated 15/12/21.
- **Back Yard Badi Development**:- Vegetable Seeds kits distributed to 30 household family at Chicholi, Raikheda, Gourkheda villages.
- Survey & Data Collection of Particulars- 1. Soil Testing- 46 farmers, 2. Local village Shops – 128 women, local Kirana Shop- 48 nos.
- **IGA Program**:- Women's garment sewing project started at Production Centre (Adani Foundation). 15030 garments sewed & supplied to buy back vendor.
- **Gou Jattan:-** Ongoing & continuous Vaccination, Deworming of Cattles. Dairy Development Training Cum Exposure visit of 80 cattle owners at Sharda Dairy Kharora.
- **Vermi-** Bed Distribution- Farmers Household, Beneficials-250 nos.

CID:- (Beneficiaries- 10000 Nos. approx.)

- 220 MTR C.C. Road for infrastructure development work at Bartori, Chicholi & Bartori.
- 250 sets LED Street light distribution in Raikheda, Gaitra, Chicholi Gram Panchayat completed.
- Temple renovation at Bahesar Village.
- Borewell digging & submersible pump fitting work at CHC, Tilda.
- Drinking Water Infrastructure of water Pipeline Installation work at Raikheda & Gaitra village.
- Gaushala Shed Construction at Banjari Temple is under progress.
- · Construction of "Science Laboratory Platform Construction" at Govt. PG College, Tilda
- Repair & Maintenance of Bhatpara- Murra road under progress.
- 40 LED lights donation at Banjari Temple Community place.
- Dustbins 25 units donated at Banjari Temple Community place.

Community Infrastructure Development

Education 2021-22

Navodaya Coaching Center (6 Villages Covering, 105 students):-

Year	Raikheda	Gaitra	Chicholi	Tarashiv	Total
2011		3			3
2012		2			2
2013			1		1
2014	1	2			3
2015	1				1
2016		2			2
2017	4	1	1		6
2018		2		3	5
2019	3		2	3	8
2020	1	3		2	6
2021	2		1	5	8
Total Selected:-	12	15	5	13	45



Lakshya Sahu, Chicholi



Vaishnavi Nayak, Raikheda



Sandeep Verma, Raikheda



Nidhi Sharma, Tarashiv



Saurabh Sur, Tarashiv



Meenaxi Verma, Tarashiv



Tripti Sen, Tarashiv



Vashu Verma, Tarashiv



Education 2021-22

PRAYAS Coaching & 5S Training:

• **Prayas:-** 35 students from local villages are preparing for Defense/ Police Force entrance exam from our Prayas Coaching center located in CSR office, REL Raikheda. Physical Training to students is being imparted & supported by retired Army Federation, Tilda.

• Awareness Programs:- 5S, Safety & Handwash day 5S training to community enables to learn discipline & effectively execution of work in timebound manner. 50 community members participated in training organized in REL office conference hall.

Prayas Students (Police Written Exam Cleared)



Dhaleshwar Kumar



Kailash Verma



Prakash Kumar



5S Training at REL for Community Members







Hand Wash
Day
Celebration
at
Schools



Education 2021-22

- Nooni Laari
- Joyful Learning Space
- . Facilitating higher education for girls, Adani Foundation (REL) initiated free transportation facility for college going girls from villages to Government PG College, Tilda. Approximately 60-70 girl's students are getting benefitted from the program.
- 2. Renovation of Government Middle School, Raikheda to enhance educational Infrastructure Facility in schools creating favorable conditions for learning space.











Education 2021-22

Nooni Laari

Nooni Laari:- REL (Adani Foundation, Raipur) has initiated the Bus service for transportation & commuting of College going girl's students. Approximately 60-70 girls from REL plant area villages to Government PG College, Tilda. The approximate distance from Raikheda to College is 20 Kms, hence due to far distance village girls faces issues in commuting to college & their higher studies gets disturbed. Due to this reason, many girls leaves their studies post 12th class.



बालिकाओं को शिक्षा से जोड़ने नोनी लॉरी बस की सेवा की शुरूआत



रायपुर (विश्व परिवार)। बालिकाओं के लिए ग्राम पंचायत रायखेड़ा से महाविद्यालय कोहका तिल्दा तक नोनी लॉरी निशुल्क बसकी शुरूआत की है। अदाणी फाउंडेशन रायपुर अपनी सामाजिक दायित्व का निर्वहन करते हुए रायपुर एनर्जेन लिमिटेड, रायखेड़ा के नजरदीक स्थित 7 गांवों जैसे रायखेड़ा, गैतारा, चिचोली, सोनतरा, ताराशिव, बरतोरी और खमरिया की लगभग 65 बालिकाएं शासकीय महाविद्यालय कोहका, तिल्दा एवं परिवहन के लिए इस बस सेवा की शुरूआत की। इस बस सेवा का मुख्य उद्देश्य बालिकाओं के शिक्षा स्तर को बढ़ाते हुए सही समय और कम खर्च पर उच्च शिक्षा हेत प्रोत्साहित करना है।

अदाणी फाउंडेशन ने शुरू किया 'नोनी नॉरी' बस शेवा

राजपुर। अवाणी फाउडेशान रापपुर ने भगता प्राची वर्ष स्वरूपाणिका का विभाग में राजने हुए स्थानकर क्षेत्रीय वालिकाओं हेत् ग्राम प्रचायल तपहतता स मार्गानहतालय क्रीहरूत णिल्या तक 'नाती लांगी' जिल्लाक धम तेना को जुरुआन को है। राषप्र एनं जैन हिन्दिश्च राष्ट्रश्च के नवारीक स्थित 7 मानी कैसे राजसोहा, गैतारा, चिचोली, स्रोतना। जन्मशीन, वस्तोरी और लामरिया की लगभग 65 वर्गलकाम् शासकीय महाविद्यालय कोरूका तिल्हा तक परिवहन के लिए इस बस सेचा का उपयोग करेंगी। इस क्य खेळा का मुख्य जोरून भारतकाओं के लिखा स्तर को जकते हुए सही समय और कम रक्षण पर उच्च शिक्षा हेत् प्रारक्ष्यका करना है। गौरतलब 🖣 🖘 ग्राम राज्यबद्धा से महाविद्यालय के बीच की दरी लगभग 20 विस्ताचीतर है।



COMMUNITY HEALTH

Mobile Medical Health Care Unit :-

- MMHCU:- Primary Health Care Services facility is provided in 16 villages through MMHCU with free of cost medical facility to villagers by team of experienced Doctor, Nurse & Pharmacist.
- We also provide door to door service through MMHCU in case of emergency as per extension of health services.



Month (2021- 22)	Gen.	Skin	ENT/ Dental	Cardiovasc ular	Ophthalmic.	Gastro Intestine	RTI	Renal & Genitouri nary	Neuro/ Muscular	Gyneac/ Obs.	Cancer & Others	Total
April	571			813								1384
May	379			862								1241
June	367			924								1291
July	325			816								1141
August	401	46	22	691	15	39	285	3				1502
Sep.	470	33	96	509	60	164	427	5	18	21	0	1803
Oct.	564	63	28	606	15	78	598	10	6	34	0	2002
Nov.	635	35	17	576	14	84	569	9	111	47	0	2097
Dec.	611	61	4	562	21	65	707	37	214	9	73	2364
Jan.	449	67	0	643	19	147	935	18	172	32	0	2482
Feb.	528	85	17	602	39	98	694	23	166	52	0	2304
Mar.	517	70	9	656	28	116	534	21	149	37		2137
Total:-	5817	460	193	8260	211	791	4749	126	836	232	73	21748
												ļ

- Specialized Health Camps (Pediatric & Orthopedic)
- GYNEAC Health Camp

Organized Health Camps at villages:-

- Specialized Health Camps (Pediatric & Orthopedic)- Beneficiaries 770 Nos.
- Gyneac Health Camps:- Beneficiaries 728 Nos.





Oxygen Plant

Adani Foundation (REL- Raikheda) installed Oxygen Plant each at Community Health Center Tilda & Kharora. (2 Nos.)















COMMUNITY HEALTH **OXYGEN PLANT**

2021-22



तिल्दा, खरोरा सीएचसी में लगा ऑक्सीजन प्लांट



हरिमुनि न्यूज 🕪 रायपुर

तिल्दा व खरोरा के सामदाविक स्वास्थ्य केंद्र में कोरोना के मरीजी को अगर ऑक्सोजन की आवश्यकता होती है, तो वहां के प्लांट में इसका उत्पादन होगा। अहानी पाँचर के सहयोग से डेढ करोड़ की लागत से वहां आवसीजन

विभाग को सौंपा गया है। दोनों स्वास्थ्य केंद्रों में संयंत्र के लिए अनुकृत जगह और जरुरी तकनीकी व्यवस्था के पुताबिक नई दिल्ली की एक कंपनी से करार कर संयंत्र लगाने का काम परा किया

उत्पादन क्षमता ३० वर्यायक मीटर

प्लांट का निरीक्षण कर उन्हें स्वास्थ्य

अरुरत पडने पर कोरोना मरीजों के लिए होगा उपयोग

प्रति घंटा यानी प्रतिदिन करीब 100 नग सिलिंडर के बराबर है। संयंत्र से ऑक्सोजन गैस पाइपलाइन के जरिए अस्पताल के वाहों के मरीजी के बिस्तर तक पहुंचेगा। ऑक्सीजन प्लांट के हस्तातरण का औपचारिक पत्र जिले की मुख्य चिकित्सा अधिकारों डॉ. मीरा बचेल को रायपुर में सौंपा गया। हस्तांतरण की प्रक्रिया के दौरान मख्य चिकित्सा अधिकारी के कार्यालय से मनीप मेजस्वार, अभिषेक सिंह तथा गजेंद्र होगरे मौजद थे। अदाणी पॉकर के रायपर एनजेन से स्टेशन प्रमुख रामभव गद्र, पथ्वीराज लाहिडी, दीपक सिंह उपस्थित थे।

Adani Power provides oxygen plants to combat COVID-19 pandemic

Staff Reporter HARRIE, Ltd. 12.

OXYGEN plants have been set upor CHC Tilda and CHC Kharora under Corporate Social Responsibility (CSR) activity of Adam Power Energy Limited. The oxygen plants will bely adminintration built agenst Govid-19.

The station head Gamu-Rambbasy, Apolt Roy Chaut Bury. Pritty Raitahin, Deepak Smith.

Kanak Agrawal presented the plants to the Chief Medical and Health Officer Dr Meyra Baghel mi Wednesday.

The espacity of oxygen plant is about 100 cylinders per day. EMPO Dr Baghel thunked Adami Power for the support in this crisix, DPM Manisit Majorway, Abhishek Seigh (DM IDSPrand) District Media inscharge Gajmidia Dongoe were present un Ebia occasion.



The daygen pileti decelled by Atlant groun.





Community Health

SuPoshan

SuPoshan Program initiated at Raikheda, Bhatapara, Gaitara, Chicholi & Gaurkheda village in the view of proper Care & nutrition to pregnant & lactating mothers.

Total Anthropometry	Total SAM identified	Total MAM identified	Total Healthy identified
930	95	213	622

Particulars	Total No.	No. of villages	No. of participants
Child Anthropometry	930	6	930
Family Counselling	272	6	921
Focus Group Discussion	248	6	1240
Cooking Demonstration	62	6	474
Mass awareness	Poster, Wall writing, Slogan, Rally, Hand Wash & Food Day	6	456
Webinar	2		2
Tele-Counselling	8	6	485
Kitchen Garden	107	6	107
Other (Trainings -)	1	6	15





Community Health

2021-22

SuPoshan
Program
Health
Interventions



















SLD 2021-22

Income Generation Activity

• To encourage women self help groups to Income Generation Activity.

- Arranging support assistance for training, exposure visits as per requirement.
- Encourage bank linkage & Marketing Platforms.
- Farmers field Demonstration, training exposure for enhance productivity.
- Dairy Development activity for Cattle owners for income generation activity.

S. L	Activity	Details	Number of Participant	Villages:-
1.	Income Generation Activity (SAKSHAM- Production Centre)	Woman Garments sewed – 14083 Nos. Nose Mask- 633 Nos. Gents Garment- 314 Nos.	15	Gaurkheda, Tarashiv, Chicholi, Murra
2.	Back Yard Badi Development	Vegetable Seeds kits distributed to 30 Farmer family at Chicholi, Raikheda, Gourkheda villages	120	Chicholi, Gourkheda, Raikheda
3.	Exhibition & Sale of SHG Products	 Rajyotsav Family connect program, International women Day- 200 women felicitated. 	210	Raikheda
4.	Farmer's training Program at KVK, Raipur & Gothan Saddu- Tarpongi (15/12/21)	Chirag Mahila Swa-sahayata Samuh actively participated in Exhibition cum sale at Chhattisgarh Rajyaotsav.	70	Chicholi Raikheda Gaitra
5.	Systematic Rice Intensification (SRI)	23 Farmers HHF from Bartori, Chicholi, Raikheda have cultivated rice through SRI pattern in 23 acres of land.	92	Bartori, Chicholi, Raikheda
6.	Gou Jattan (Dairy Development Program) Kisan Mitra & Cattle Owners Training	 Cattle owner were given orientation on dairy development & Veterinary training- Sarda Dairy Kharora. Cattle support like deworming, medicines, vaccination of cattle done. 	697	Raikheda, Khamahariya, Tarashiv.
7.	National Day Celebration – CSR Rural Youth Cultural Program	Youth Group performed Cultural program at National Day Celebration.	22	Tarashiv

SLD 2021-22

Backyard Badi Program - Beneficiaries























SLD 2021-22

Paddy cultivation with SRI Method - 23 Farmers





































SLD 2021-22













SLD 2021-22

Group Income Generation Support (GOU Jattan)

- Provide IGA supports to the Farmers of surrounding Villages increase their income.
- Arranging financial assistance, training, exposure visits as per requirement.
- Encourage bank linkage.

S.L	5Activity	Target Group	Jul y	Au g	Sep	ОСТ	Nov	Dec	Jan	Total Benef. (QTY)
1	Deworming	Cattle			70	20	37		30	137
2	Vaccination	Cattle			124	31	44	79	35	313
3	Vermi Compost & Azola Training	Cattle Owner	20	30	12	12	27			101
4	Urea Treatment	Cattle Owners			08	01				09
5	Vermi Bed Distribution	Cattle Owners	07	11	09	06		09		42
6	Azola Bed Distribution	Cattle Owners	07	15	04	04				32
7	Infertility Treatment	Cattles				01	01			02
8	Exposure Visits of Cattle Owners	Cattle Owners				34		27		61

SLD

SLD- Gou Jattan Program Dairy Development Training for Cattle Owners with Safety Talk



अदाणी फाउंडेशन ने कृषि तथा पशुपालक किसानों के लिए आयोजित किया व्यावसायिक प्रशिक्षण कार्यक्रम

अमन पथ न्यज

रायपुर। अदाणी फाउंडेशन रायखंडा द्वारा क्षेत्र के 6 पंचायतों के 60 से अधिक कृषि एवं पशुपालक किसानों को व्यावसायिक प्रशिक्षण हेतु शैक्षणिक भ्रमण कराया गया। कृषि विज्ञान केन्द्र रायपुर एवं शारदा डेयरी खरोरा में आयोजित एक दिवसीय प्रशिक्षण कार्यक्रम का मुख्य उद्देश्य क्षेत्र के किसानों को उन्तत एवं व्यावसायिक खेती हेतु प्रेरित करना था। शारदा डेयरी एवं फूड प्रोडक्ट लिम्टिंड खरोरा में आयोजित किसान मित्र एवं पशुपालन बैठक का उद्देश्य पशुपालन बैठक का उद्देश्य पशुपालन केंग्र व्यवसाय से जोड़ कर उनको आत्मिर्भर बनाना रहा।

कृषि प्रशिक्षण कार्यक्रम में रायपुर एनर्जन लिमिटेड रायखेड़ा के अंतर्गत आने वाले ग्राम पंचायत रायखेडा, चिचोली, गैतरा, बरतोरी, ताराशिव और खमरिया के किसानों ने भाग लिया। इस दौरान उन्हें हॉर्टिकल्चर, मत्स्य पालन, चावल की फूड प्रोसेसिंग व पैकेजिंग तथा विभिन्न अचार, अलसी, जैम आदि कृषि उत्पादों की जानकारी दी गई।

साथ ही अदरक, हल्दी, आलू जैसे भूमिगत बागवानी उत्पाद की खेती को अपनाने पर जीर दिया गया। जिससे पारंपिक खेती की जिससे पारंपिक खेती की तुलना में वे खेत के छोटे-छोटे हिस्सों में बागवानी की खेती शुरू करने के लिए पूरी तरह तैयार हो तथा बेहतर कमाई भी हो सके। वहीं पशुपालकों को दुग्ध व्यवसाय से जोड़ने के उद्देश्य से पशुओं से होने वाले विभिन्न लाभों, उपयोगी नस्लों तथा चारा प्रबंधन, गर्भवती गायों को देखभाल, तथा बळड़ों में होने वाले रोगों का निवारण इत्यादि विषयों पर विस्तृत जानकारी पदान की गई।





SLD 2021-22

Chhattisgarh Rajyotsov – Exhibition Cum Sale





"Saheli Shashakt Silai Samuh" (4S) supported by Adani Foundation (RAIPUR ENERGEN LIMITED, RAIKHEDA) participated in Exhibition cum sale at Chhattisgarh Rajyotsav from 28.10.21 to of inhouse sewing center made products by sewing trainees. Products like School Bag, Tiffin Bag, water bottle bags, Carry Bags, Vegetable bags, Ladies purse, mobile case, nose masks, rice papads ect. Adani Foundation Sarguja Team also participated with products from MUBS like packed masala, rice (Joiphool), nose masks & khada masala. Stall visitors were informed about Adani Foundation services & activities by leaflets distribution. Total products approx. Rs. 16,000/- sold through stall till end of the last day.



SLD SAKSHAM

सिलाई प्रशिक्षण व उत्पादन केन्द्र रावपर एनजेन लिमिटेड, रावखेडा













SLD 2021-22



Petticoat Sewing Project under SAKSHAM



Vaccination of Cattles under GAU Jattan Program





SLD (1/3) International Women's Day-8th March 2022, 03/2022



Community Infrastructure Development 2021-22

Community Infrastructure Development

Community Infrastructure Works initiated for the community development this year with special focus on community drinking water, village road,

- □ 220 MTR C.C. road for infrastructure development work at Bartori, Chicholi & Bartori.
- □ 250 sets LED Street light distribution in Raikheda, Gaitra, Chicholi Gram Panchayat completed.
- Temple renovation at Bahesar Village.
- Borewell digging & submersible pump fitting work at CHC, Tilda.
- □ Drinking Water Infrastructure of water Pipeline Installation work at Raikheda & Gaitra village.
- Gaushala Shed Construction at Banjari Temple is under progress.
- Construction of "Science Laboratory Platform Construction" at Govt. PG College, Tilda
- □ Repair & Maintenance of Bhatpara- Murra Road under progress.
- □ 40 LED lights donation at Banjari Temple Community place.
- Dustbins 25 units donated at Banjari Temple Community place.



Community Infrastructure Development 2021-22



CC Road- BARTORI








LED Street Lights, GAITRA



Oxygen Plant Handover to Local Administration



Handover To CMHO Raipur



Handover To District Collector, Raipur

Community Infrastructure Development 2021-22



Construction of Scince Lab. platform at PG College









CC Road Construction at Bartori

03/2022

GP Letters Appreciation Letters & Press Release

कार्यालय-प्राचार्य

सत्यनारायण अग्रवाल शासकीय कला एवं वाणिज्य महाविद्यालय

कोहका-नेवरा, जिला-रायपुर (छ.ग.) पिन-493114

E-mail: gdc.kohka@gmail.com, col-kohka.cg@gov.in, Website: http://gdckohka.ac.in/ कोहका, दिनांक 19/04/2022

-:: प्रमाण-पत्र ::-

प्रमाणित किया जाता है कि इस महाविद्यालय में अडानी फाउन्डेशन के द्वारा सी.एस.आर. (CSR- Corporate Social Responsibility) के तहत विज्ञान संकाय भवन के प्रयोगशाला कक्षों में सिविल कार्य किया गया था, जो कि पूर्ण हो गया है।

सी.एस.आर. द्वारा किये गये कार्यों का विवरण :-

- 1. पी.वी.सी. पाईप लाईन कार्य।
- 2. एस.एस. वॉश बेसिन फिटींग कार्य।
- 3. सिविल कार्य (पेंटिंग, ईंटा का कार्य, प्लास्टर कार्य, कांक्रीट कार्य आदि)



कार्यालय ग्राम पंचायत चिचोली

विकास खण्ड-तिल्दा-नेबरा, जिला-रायपुर (छ.ग.) श्री पुनीत राम साह

बिरेन्द्र निर्मलकर

नीरा चकधारी मोबा.- 98269-98449

set THE oTHERE THERE अहानी छाउँडेवान रामरमंडी

अग्टानी फाइंडेंग्रं इनारा हमारं गाम पंचापत चिन्दों भी कें काल का डी लगईट (क्युनेटलाईट) 20 थि। न सम वृत्यावय की एडना असा भिराह हम समार यात वार्श जाणा है है हि के उपाम क्राप्ट क्षेत्र ही आधार क्षेत्र ही भी मायण भ द्महा। स्पष्टिशाव). कि स्टा करड़ के रह

GP Letters Appreciation Letters & Press Release

03/2022



कार्यालय ग्राम पंचायत, रायखेडा

वि.खं.-तिल्दा, जिला-रायपुर (छ.ग.)

श्रीमती सुकबती कुर्रे (संतोष कुर्रे) सरपंच - ग्राम पंचायत, रायखेडा निवास -

ग्राम व पोस्ट -रायखेड़ा, वि.खं.-तिल्दा, जिला-रायपुर (छ.ग.) मो. - 9009898147

श्री बद्रीप्रसाद वर्मा

:- पंच -:

श्री शरदचंद्र यादव

श्रीमती निर्मला वर्मा

श्रीमती अनुसुईया मानिकपुरी

श्री घनश्याम लाल धीवर

श्री खिलावन प्रसाद शर्मा

श्री कुशल दास मानिकपुरी

श्रीमती रुखमनी यदु

श्रीमती शकुन वर्मा

श्रीमती कौशिल्या शर्मा

श्रीमती विमला ध्रुव

श्रीमती मीना नायक

श्रीमती रोहिणी नायक

श्रीमती हलसी मानिकपुरी

श्रीमती सभ्या (नीत्) तुरकाने

श्रीमती लता बाई वर्मा

श्री मारुति नंदन वर्मा

श्रीमती पार्वती बाई वर्मा

श्री चुन्जू लाल निषाद

Gaio 05,0112022 पत्रांक..... E0021016 311401 H1021012. अ।अनी कां उते हान राय्येश तापपर की गीर्म पंचायत वर्ष है गांव का त्राक से कीर्वर कीर्त हान्यवाद हैने हैं। जो हमारे गांव में पुका: कैसीने हेन एस. इ. डी. लाइट पुरान किया जिसे रेट्रीट गोंस में लगोंमें कर जिसे गांनी-मीटल्सा पुक



कार्यालय ग्राम पंचायत गैतरा जनपद,पंचायत तिल्दा,जिला-रायपुर (छ.ग.)



//धन्यवाद ज्ञापन//

कमांक //ग्रा.पं./2021-22

गैतरा, दिनांक

प्रति

अडानी फाउण्डेशन रायखेड़ा जिला रायपुर छ.ग.

विषय:- CSR फण्ड से स्ट्रिट लाईट हेतु धन्यवाद पत्र।

महोदय.

उक्त विषय में निवेदन है कि ग्राम पंचायत गैतरा में आपके के द्वारा स्ट्रिट लाईट वितरण कार्य हेतु CSR फण्ड से ग्राम पंचायत गैतरा में सहयोग प्रदान किया गया। जिससे हम समस्त ग्रामवासियों की गांव में अंधेरे की समस्या दूर हो गई है। अतः ग्राम पंचायत गैतरा आपके इस सराहनीय कार्य के लिए हृदय से आभारी है।

आपसे भविष्य में हमारे ग्राम पंचायत को इसी प्रकार के सहयोग की अपेक्षा है।

धन्यवाद!

50 MOSE LED LISHA







GP Letters Appreciation Letters & Press Release

कृषि तथा पशुपालक किसानों के लिए आयोजित किया गया व्यावसायिक प्रशिक्षण कार्यक्रम

हॉर्टिकत्चर, मत्त्य पालन, वावल की फुड प्रोसेसिंग व पैकेजिंग आदि की दी जानकारी सम्बंत शिक्षर न्यूज

गयपर। अदाना फार्डकान सम्बोध द्वारा क्षेत्र के 6 पच्चयती के 60 से ऑधक क्षत्र एव पश्चयत्क किसाती को ल्यालमाधिक प्रतिथय हेत् शैर्थायक भ्रमण कराय गया। कृषि विकास केन्द्र रायपुर एवं शास्त्र डेयरी खरीत कर उनको आठानिभी बनाना ग्रहा

पार्पिक खेरी को तुलब में ये होत के ओर्ट-ओर्ट हिस्सी में "ही विक्रम पाइक मुख्यारुप में उपस्थित हो।



में आयोजित एक दिवस्तीय प्रतिक्षण कार्यक्रम का एडवर चारवानी की खेती गुरू करने के लिए पूरी लाह तैयार है डोड़च बेंत्र के किसानों को उक्क एवं व्यायमाधिक खेली. तथा बेल्स कमाई भी हो सकेर वहाँ पशुपालकों को द्वार हित प्रेरित करना था। शास्त्र देवनी एवं फुद फोड़कर, व्यवसाय में जीड़ने के उदेश्य से भयुओं से बेने वाले लिमिटेड खरेग में आयंत्रित किसान मित्र एवं पशुपालन विभिन्न लागी, इत्योगी नम्ली लवा चारा प्रबंधन, वर्धकी बैठक का उद्देश्य परा मालिकों को दुग्ध व्यवसाय से जोड़ गायों की देखभात, तथा बढ़ाई में होने वाले रोगों का निवारण इत्यदि विषयो पर विस्तृत जानकारी प्रदान की गई। कृषि प्रतिकार कार्यक्रम में राजपुर एउचन निर्मिटेड कार्यक्रम में कृषि विद्यान केंद्र वा भ्रमण एवं संबंधित विद्या रापक्षेत्र हैं अंतरित अने वाले ग्राम पंचायत राज्येत्व, की तानकारी कृति विद्वान केंद्र के वरीप वैद्यानिक डॉ विचोले, तेतर, बालेरी, नागरिक और समित्र के एसएस चटकरी के विदेशनूसार, की विशेषत है, रेख किसातों ने नाग लिया। इस दौरान होते बॉटिकल्चा, भारत विसर, हो चंदमींग साह एस दोन सुनार देवलान के स्वर्धांग परान, चावान की पुद्र प्रोसीविंग क फैलीबंग राख विभिन्न से दी गई। लड़ी प्रश्नानाओं को स्टेट बैंक द्वार लंक प्राप्त असार, अलारों, नेम आदि कृषि रामारों की जानकारी दी। काने तथा अनुसूचित जाति को अनुदान प्राप्त कार्त के बारे गई। स्वयं है अदस्त, हस्ये, अनु वैसे धुरिगत मामाने में भी बनाम गया। इस दौरान सरक्ष पश मालिकों ने अपने जायद की खेती की अपनान पर जोर दिया गया । जिससे अनुभव भी माझ किए । कार्यक्रम में पशुपालन विभाग से

अदानी पावर ने सीएसआर मद से दिए ऑक्सीजन प्लांट प्रदान



रायपर। क्रोरोना महामारी को देखते हुए कार्पोरेट खेशल रिस्पांसिकिटी एक्टिक्टों के तात अदानी पांकर एनजी लिमिटेड सोएक्सी हिल्दा और सीएनसी खरीरा में ऑक्सीनन प्लांट जनाया गया है। संस्था के स्टेशन हेड गृह रामभाव एवं संस्था के अमित रॉय कैशरी, पृथ्वी राज लहिरी, दीपक सिंह, कनक अग्रवाल के द्वारा मुख्य चिकित्सा एवं स्वास्थ्य अधिकारी डॉ मीरा बबेल को आज यहाँ प्रदान किया एया। ऑक्सोजन प्लाट के एक मशीन की प्रतिदित्र धमता लगभग 100 मिलेंडर प्रतिदित्र की है। प्रति सिलेंडर 7 मीटर क्यबिक की क्षमता बाला ऑक्सीजन प्लांट की प्राप्ति पर मख्य विकरना एवम स्वास्थ अधिकारी वॉक्टर मीरा बर्धल ने अदानी गाँधर की वहत बहुत धन्यवाद दिचा एवम प्रशंसा की । इस अवसर पर बार्यालय से डीपीएम मनीय मेजरवार, अधिपेक सिंह और जिला मीडिया प्रभारी एजेन्द्र डींगरे उपस्थित

तिल्दा, खरोरा सीएचसी में लगा ऑक्सीजन प्लांट



mittelle også må viktig.

HAND IN MARKET HE SHARES HE SHARES commence with the first test for THE PURCH SHEET IN SOME arest way in motion in the वर्ता । भी भागता में बबर अनियोग्यन cotton. Hope Places worth the 12-18 restored that the ended out that been low. from all the we by

STA HOMEN BOOK A APPEN BY first Victoria ment left findt may digit summer at herefore for रिकार्य की राज मानने से मन्तर कर । silve levers up toget test flavor. etch he stern all admittant STATE OF THE SAME AND ADDRESS OF THE SAME AND ADDRESS.

AND THE REPORT OF MINISTER white a terminate

COLUMN PERSON SERVE EST CITA one distillates for appears it common the status la pressa d with a servery in which is retail. as there are very a selection. traje is abstract as abstraction we stark will report follower others of the world trees र्त सीचा प्रमात सामग्रीताच स्था प्रतिस्था AL CORN NAME OF THE PARTY OF THE PARTY OF to need you to easily therest safetime little man reside silver street (a) were than it may grandes at where today restain ing tyrollows indical. Some line



GP Letters Appreciation Letters & Press Release

बालिकाओं को उच्च शिक्षा से जोड़ने के लिए अदाणी फाउड़ेशन ने शुरू की नोनी लॉरी बस सेवा

पार्यानियर संवादकता 🍕 रायपुर www.dailypioneer.com

अदाणी फाउंडेशन रायपुर ने अपनी सामाजिक सहभागिता को ध्यान में रखते हुए खासकर क्षेत्रीय बालिकाओं हेतु ग्राम पंचायत

रायखेड़ा से महाविद्यालय कोहका तिल्दा तक, नोनी लॉरी निःशुल्क बस सेवा की शुरुआत की है। रायपुर एनर्जेन लिमिटेड, रायखेड़ा के नजदीक स्थित 7 गावों जैसे रायखेड़ा, गैतारा, चिचोली, सोनतरा, तागशीव, बस्तोरी और खमरिया की लगभग 65 बालिकाएं शासकीय महाविद्यालय कोहका, तिल्दा तक परिवहन के लिए इस बस सेवा का उपयोग करेंगी। इस बस सेवा का मुख्य उद्देश्य बालिकाओं के शिक्षा स्तर को बढ़ाते हुए सही समय और कन खर्च पर उच्च शिक्षा हेतु प्रोत्साहित करना है। गौरतलब है कि ग्राम रायखेडा से महविद्यालय के बीच की दूरी लगभग 20



किलोमीटर है। पहले परिवहन के अभाव में अभिभावक अपनी बिच्चयों को 12 वीं कक्षा के बाद महाविद्यालय भेजने में अपने अप को असमर्थ पाते थे 7 इन परिस्थितियों पर गंभीरता से बिचार करते हुए अदाणी फाउंडेशन एवं संयंत्र प्रबंधन के अधिकारियों ने रायखेड़ा, चिचोली एवं गैतर पंचायत के जनप्रतिनिधियों के सहयोग से नोनी लॉरी नाम से बस संवा का शुभारंभ किया है। अदाणी फाउंडेशन द्वारा 52 सीट क्षमता वाली इस स्कूल बस संवा का पूर्ण खर्च वहन किया जायेगा वहीं पात्र बालिकाओं को इस सुविधा के उपनोग को अनुमति, फाउंडेशन कार्यालय में अपना नामांकन कराकर बस पास प्राप्त करने पर ही दी जाएगी। कार्यक्रम में मुख्य रूप से जनपद अध्यक्ष तिल्दा प्रतिनिधि देवब्रत नायक, जनपद सदस्य प्रतिनिधि वाकुर रान वर्मा, सरपंच चिंचोली पुनीत राम साह.

सरपंच प्रतिनिध रायखंडा संतोष कुर्रे रायपुर एनर्नेन लिमिटेड के संगंत्र प्रमुख ग्रमभव गडू, अदाणी फाउंडेशन के प्रमुख दीपक कुमार सिंह, फाउंडेशन स्टॉक एवं स्कूली छात्राएं उपस्थित रहीं। कार्यक्रम की शुरुआत अतिथियों द्वारा बस की पूजा अर्चना एवं श्री फल तोड़कर की गयी, तत्मश्चात उपस्थित अतिथि नायक ने सेत्रा शुरु होने से खुशी जाहिर करते हुए संयंत्र और फाउंडेशन प्रबंधन को धन्यवाद दिया और सुविधा को निर्बाध चलाते रहने का निवेदन किया 7 कार्यक्रम में उपस्थित अन्य जनप्रतिनिधियों ने संगंत्र प्रबंधन एवं अदाणी फाउंडेशन का दिल से आभार व्यक्त किया।

200 से अधिक महिलाओं का हुआ सम्मान



खरोरा। महिला दिवस पर अदाणी फाउंडेशन द्वारा आरईएल परिसर में आयोजित कार्यक्रम में 200 से अधिक महिलाओं का सम्मान किया गया। समारोह में मुख्य अतिथि सुमन देवव्रत नायक जनपद अध्यक्ष तिल्दा ने सभी को स्मृति चिन्ह देकर सम्मानित किया। कार्यक्रम की अध्यक्षता देवव्रत नायक पूर्व जनपद अध्यक्ष ने की। विशिष्ट अतिथि के तौर पर मनीष वर्मा सरपंच ताराशिव, पुनीत राम साहू सरपंच चिचोली उपस्थित थे। समारोह में आरईएल के रामभव गट्टू स्टेशन हेड, श्रीकांत वैद्य, ओएंडएम हेड शामिल हुए।









Laboratory: Plot No. 82A, Sector - 5, IMT Manesar, Gurugram - 122051 (Haryana) ISO 9001 | ISO 14001 | ISO 45001

Test Report

Sample Number:

Sample Description:

Sample Collected by

Sampling Location:

Name & Address of Party:

VEL/REL/WW/01-25

M/s Raipur Energy Limited

Formerly GMR Chhattisgarh Energy Ltd.

Village Raikheda, Block - Tilda, Dist-

Raipur Chhattisgarh

Waste water

ETP Outlet Vardan EnviroLab Representative

Format No.: Party Reference No.:

Reporting Date: Period of Analysis:

Receipt Date: Sampling & Analysis IS:5182

Protocol: rdan Envirotah Vardan EnviroLab Vardan EnviroLab Vardan EnviroLab Vardan EnviroLab Vardan EnviroLab Vardan EnviroLab Vardan

VEL/WW/2204010008-32

7.8 F 01 NIL

06/04/2022

01/04/2022

Envirol all Vardan Envirol da Vardan Envirol all Var TEST RESULTS Vardan Envirol da Vardan Envirol de Vardan Envirol de

CNO	Ib Vardan Enviro			ETP Outlet	nvirotab Vandan	Ettvirotalı Varı
S.No.	ab vardan Envis	рН	TSS (mg/l)	BOD (mg/l)	COD (mg/l)	O & G (mg/l)
ab Vai	Limits with Lal	5.5-9.0	100 mg/l	30 mg/l	250 mg/l	10 mg/l
	02.03.2022	7.7	39.29	23.1	105.20	an Environab V
2	03.03.2022	8.0	40.98	18.4	75.60	Envirol 0.7 Vari
3	04.03.2022	7.8 mm mm	35.80	14.9	64.30	0.7 V
4	05.03.2022	Vardali7.7 Virola	36.45	ub Vardan Enviro	97.89	olab Val.3 B E
5	07.03.2022	7.9	39.99	Lab Varcan Env	97.30	Arelah ND
6	08.03.2022	6.9	37.60	22	107.38	2.2
701	09.03.2022	7.8	39.08	viroLab-Vardan	101.90	Environ 2.5 var
8	10.03.2022	6.7	39.60	ab Vardan Enviri	78.80	0.8
9	11.03.2022	7.3 miles	37.80	21.8	86.01	0.9
10	12.03.2022	8.0	40.78	15.3	66.30	Envirol 1.4
110	14.03.2022	6.9	37.50	viroLab-Vardan]	100.10	Enviror 2.1 var
12	15.03.2022	7.99	35.90	ah Vardan Enviro	90.17	1.8
13	16.03.2022	6.58	36.08	18.5	81.20	1.5
14	17.03.2022	7.00	40.60	viroLab Vardan	114 40	1.9
15	19.03.2022	6.64	36.31	vicol ab Vardao	81.70	Envirol ND VIII
16	21.03.2022	6.94	38.40	16.25	98.30	0.8
17	22.03.2022	6.52	35.80	Lati Varetan Env	74.30	1.5
18	23.03.2022	6.36	37.31	viroLab <u>V</u> ardan i	92.89	2.1
19	24.03.2022	7.63	37.20	26.3	112.10	Erminal 0.7 Vac
20	25.03.2022	8.00	41.56	ab Vordan Enviro	110.40	2.1
21	26.03.2022	7.00	38.86	Lob Var d an Env	72.50	iral al. 0.9
22	28.03.2022	7.20	42.20	21.4	104.12	1.7
23	29.03.2022	7.50	orab 42.17 an Er	virot alietardan	69.60	Enviror 1.9 vari
24	30.03.2022	6.41	38.40	17.4	87.66	2.3
25	31.03.2022	8.21	43.65	Late Variation Cav	112.6	1.3
V	Minimum	6.36	35.80	14.90	64.30	0.70
virot	1aximum Taw	8.21	43.65	virgi 26.30 dan	114.40 EN	2.50
Mon	thly Average	7.31	38.77	19.58	\$9131 * P. Shill	1.49

allele Varian Environal Ale Varian Environal Varian (Authorized Signatory

Ph: 0124-4343750/752/753, 9810355569, 9953147268 E-mail: lab@vardan.co.in, bd@vardan.co.ir

adani-

RAIPUR ENERGEN LIMITED

FIRE AND SAFETY DEPARTMENT

DELUGE VALVE LOCATION BTG & BOP AREA

DV NO	LOCATION	DV NO	LOCATION	DV NO	LOCATION
DV-01	CONV. 7B Zone#8&9	DV-37	CONV. 1AXBX Zone#4	DV-73	Boiler#1 Burner Narth
DV-02	CONV. 7B Zone#6&7	DV-38	CONV. 1AXBX Zone#5	DV-74	Coal Mill Unit#1
DV-03	CONV. 7B Zone#4&5	DV-39	CONV. 1AB Zone#1	DV-75	Boiler#1 Burner east
DV-04	CONV. 7AB Zone#3	DV-40	CONV. 1AB Zone#2	DV-76	ST#2 (Transformer yard)
DV-05	CONV. 7AB Zone#2	DV-41	CONV. 1AB Zone#3	DV-77	GT#2R (Transformer yard)
DV-06	CONV. 7AB Zone#1	DV-42	CONV. 1AB Zone#4	DV-78	UT#2A (Transformer yard)
DV-07	CONV. 7A Zone#4&5	DV-43	MCC#1 cable gallery	DV-79	TG (-3.5 Mtr.) Unit#2
DV-08	CONV. 7A Zone#6&7	DV-44	Conv#4A	DV-80	TG (5.8 Mtr.) Unit#2
DV-09	CONV. 7A Zone#8&9	DV-45	Conv#4B	DV-81	Hyd. seal oil unit#2
DV-10	CONV. 6AB Zone#1	DV-46	Conv#03	DV-82	UT#2B (Transformer yard)
DV-11	CONV. 6AB Zone#2	DV-47	AHP C/R cable gallery	DV-83	GT#2Y (Transformer yard)
DV-12	CONV. 6AB Zone#3	DV-48	HCSD C/R cable gallery	DV-84	GT#2B (Transformer yard)
DV-13	CONV. 6AB Zone#4	DV-49	Bus reactor	DV-85	UAT#2A (Transformer yard)
DV-14	CONV. 6AB Zone#5	DV-50	CHP C/R cable gallery	DV-86	UAT#2B (Transformer yard)
DV-15	CONV. 6AB Zone#6	DV-51	WTP C/R cable gallery	DV-87	COT/DOT Tank
DV-16	CONV. 6AB Zone#7	DV-52	LDO tank	DV-88	Lube oil Cond. Unit#2
DV-17	CONV. 6AB Zone#8	DV-53	LDO tank foam	DV-89	LOT unit#2 (8.5mtr.)
DV-18	CONV. 6AB Zone#9	DV-54	HFO tank#1 foam	DV-90	ESP/MCR (-3.5Mtr) Z-01
DV-19	CONV. 6AB Zone#10	DV-55	HFO tank#2 foam	DV-91	ESP/MCR (-3.5Mtr) Z-02
DV-20	CONV. 6AB Zone#11	DV-56	HFO tank#1	DV-92	ESP/MCR (-3.5Mtr) Z-03
DV-21	CONV. 6AB Zone#12	DV-57	HFO tank#2	DV-93	ESP/MCR (-3.5Mtr) Z-04
DV-22	CONV. 5AB Zone#1	DV-58	GT (Spare)	DV-94	ESP/MCR (-3.5Mtr) Z-05
DV-23	CONV. 5AB Zone#2	DV-59	UAT#1A	DV-95	ESP/MCR (+5.3Mtr) Z-06
DV-24	CONV. 5AB Zone#3	DV-60	UAT#1B	DV-96	ESP/MCR (+5.3Mtr) Z-07
DV-25	CONV. 5AB Zone#4	DV-61	TG (-3.5Mtr.) Unit#1	DV-97	ESP/MCR (+5.3Mtr) Z-08
DV-26	CONV. 5AB Zone#5	DV-62	TG (+5.8Mtr.) Unit#1	DV-98	ESP/MCR (+5.3Mtr) Z-09
DV-27	CONV. 2AB Zone#1	DV-63	Hyd. seal oil unit#1	DV-99	ESP/MCR (+5.3Mtr) Z-10
DV-28	CONV. 2AB Zone#2	DV-64	UT#1A (Transformer yard)	DV-100	APH#2
DV-29	CONV. 2AB Zone#3	DV-65	UT#1B (Transformer yard)	DV-101	Boiler#2 Burner west
DV-30	CONV. 2AB Zone#4	DV-66	GT#1R (Transformer yard)	DV-102	Coal mill Unit#2
DV-31	CONV. 2AB Zone#5	DV-67	GT#1Y (Transformer yard)	DV-103	Boiler#2 Burner east
DV-32	CONV. 2AB Zone#6	DV-68	GT#1B (Transformer yard)	FAS-01	U. dyke area unit#1
DV-33	CONV. 2AB Zone#7	DV-69	ST#1 (Transformer yard)	FAS-02	U. dyke area Unit#2
DV-34	CONV. 1AXBX Zone#1	DV-70	Lube oil Cond. Unit#1	FAS-03	Technical building
DV-35	CONV. 1AXBX Zone#2	DV-71	LOT unit#1 (8.5mtr.)	FAS-04	FW. pump house
DV-36	CONV. 1AXBX Zone#3	DV-72	APH#1	FAS-05	Fuel oil forwarding PH.



भारत सरकार Government of India वाणिज्य और उद्योग मंत्रालय

Ministry of Commerce & Industry पेट्रोलियम तथा विस्फोटक सुरक्षा संगठन (पैसो)

Petroleum & Explosives Safety Organisation (PESO) अवन्ती विहार कालोनी, मेन रोड, पोस्ट शंकर नगर

रायपुर- 492007 Avanti Vihar Colony, Main Road, Post Shankar Nagar, Raipur - 492007

E-mail: ceraipur@explosives.gov.in

Phone/Fax No: 771-2442204

सेवा में /To,

> Raipur Energen Limited, Village-Raikheda, Raipur, Raipur, Taluka: Tilda, District: RAIPUR.

State: Chhattisgarh PIN: 493225

विषय Khata No, 176, Near Tilda, Raikheda, Raipur, Taluka: Tilda, District: RAIPUR, State: Chhattisgarh, PIN: 999999 में स्थित

/Sub: विद्यमान पेटोलियम वर्ग C अधिष्ठापन में अनुज्ञप्ति सं P/HQ/CG/15/681 (P307459) के नवीकरण के संदर्भ में ।

Existing Petroleum Class C Installation at Khata No, 176, Near Tilda, Raikheda, Raipur, Taluka: Tilda, District: RAIPUR,

State: Chhattisgarh, PIN: 999999 - Licence No. P/HQ/CG/15/681 (P307459) - Renewal regarding.

महोदय /Sir(s),

कृपया आपके पत्र क्रमांक OIN666391 दिनांक 28/12/2020 का अवलोकन करें।

Please refer to your letter No.: OIN666391, dated 28/12/2020

अनुज्ञप्ति संख्या P/HQ/CG/15/681 (P307459) दिनांक 20/02/2014 को दिनांक 31/12/2022 तक नवीनीकृत कर इस पत्र के साथ अग्रषित की जा रही है।

Licence No. P/HQ/CG/15/681 (P307459) dated 20/02/2014 is forwarded herewith duly renewed upto 31/12/2022.

कृपया पेट्रोलियम नियम 2002 के अधीन बनाए गए नियम 148 में दी गई प्रक्रिया का कडाई से पालन करें । अनुज्ञप्ति के नवीकरण हेतु समस्त दस्तावेजों को अनुज्ञप्ति की वैधता समाप्त होने की तिथि से कम से कम 30 दिन पूर्व कार्यालय को प्रेषित करें ।

Please follow the procedure strictly as laid down in rule 148 of the Petroleum Rules, 2002 and submit complete documents for the Renewal of the licence so as to reach this office on or before the date on which Licence expires.

कपया पावती दें।

Please acknowledge the receipt.

भवदीय /Yours faithfully,

((आशेन्द्र सिंह) (Ashendra Singh)) विस्फोटक नियंत्रक Controller of Explosives रायपुर/Raipur

Note:-This is system generated document does not require signature.

(अधिक जानकारी जैसे आवेदन की स्थिति, शुल्क तथा अन्य विवरण के लिए हमारी वेबसाइट : http://peso.gov.in देखें) (For more information regarding status,fees and other details please visit our website: http://peso.gov.in)

प्ररूप XV (प्रथम अनुसूची का अनुच्छेद ६ देखिए) FORM XV (see Article 6 of the First Schedule)

अधिष्ठापनों में पेट्रोलियम के आयात और भंडारकरण के लिए अनुज्ञप्ति LICENCE TO IMPORT AND STORE PETROLEUM IN AN INSTALLATION

अन्ज्ञप्ति सं. (Licence No.) : P/HQ/CG/15/681(P307459)

फीस रूपए (Fee Rs.) 50000/- per year

Raipur Energen Limited, Village-Raikheda, Raipur, Raipur, Taluka: Tilda, District: RAIPUR, State: Chhattisgarh, PIN: 493225 को केवल इसमें यथा विनिर्दिष्टु वर्ग और मात्राओं में पेट्रोलियम 4750.00 KL आयात करने के लिए और उसका, नीचे वर्णित और अनुमोदित नक्शा संख्या P/HQ/CG/15/681(P307459) तारीख 12/05/2021 जो कि इससे उपाबद्ध हैं, में दिखाए गए स्थान पर भण्डारकरण के लिए पेट्रोलियम अधिनियम, 1934 के उपाबंधों या उसके अधीन बनाए गए नियमों तथा इस अनुज्ञप्ति की अतिरिक्त शर्तों के अधीन रहते हुए, यह अनुज्ञप्ति अनुदत्त की जाती हैं।

Licence is hereby granted to , Raipur Energen Limited, Village-Raikheda, Raipur, Raipur, Taluka: Tilda, District: RAIPUR, State: Chhattisgarh, PIN: 493225 valid only for the importation and storage of 4750.00 KL Petroleum of the class and quantities as herein specified and storage thereof in the place described below and shown on the approved plan No P/HQ/CG/15/681(P307459) dated 12/05/2021 attached hereto subject to the provisions of the Petroleum Act, 1934 and the rule made thereunder and to the further conditions of this Licence.

यह अनुज्ञप्ति 31st day of December **2022** तक प्रवृत रहेगी। The Licence shall remain in force till the 31st day of December **2022**

पेट्रोलियम का विवरण /Description of Petroleum	अनुज्ञप्त मात्रा (किलोलीटरों में) /Quantity licenced in KL
वर्ग क प्रपुंज पेट्रोलियम /Petroleum Class A in bulk	NIL
वर्ग क प्रपुंज पेट्रोलियम से भिन्न /Petroleum Class A, otherwise than in bulk	NIL
वर्ग ख प्रपुंज पेट्रोलियम /Petroleum Class B in bulk	NIL
वर्ग ख प्रपुंज पेट्रोलियम से भिन्न /Petroleum Class B, otherwise than in bulk	NIL
वर्ग ग प्रपुंज पेट्रोलियम /Petroleum Class C in bulk	4750.00 KL
वर्ग ग प्रपुंज पेट्रोलियम से भिन्न /Petroleum Class C,otherwise than in bulk	NIL
कुल क्षमता /Total Capacity	4750.00 KL

February 20, 2014

For Chief Controller of Explosives HQ, Nagpur

अनुज्ञप्त परिसरों का विवरण और अवस्थान DESCRIPTION AND LOCATION OF THE LICENSED PREMISES

अनुज्ञप्त परिसर जिसकी विन्यास सीमाएं अन्य विशिष्टयां संलग्न अनुमोदित नक्शी में दिखाई गई हैं Khata No: 176, Near Tilda, Raikheda, Raipur, Taluka: Tilda, District: RAIPUR, State: Chhattisgarh, PIN: 999999 स्थान पर अवस्थित है तथा उसमें निम्नलिखित 3 Above Ground tank(s) for CLASS C , सम्मिलित हैं |

The licensed premises, the layout, boundaries and other particulars of which are shown in the attached approved plan are situated at Khata No: 176, Near Tilda, Raikheda, Raipur, Taluka: Tilda, District: RAIPUR, State: Chhattisgarh, PIN: 999999 and consists of 3 Above Ground tank(s) for CLASS C, together with connected facilities.

Note:-This is system generated document does not require

signature.

अनुज्ञप्ति संख्या-(Licence No.) P/HQ/CG/15/681 (P307459)

नवीनीकरण के पृष्ठांकन के लिए स्थान SPACE FOR ENDORSEMENT OF RENEWALS

पेट्रोलियम अधिनियम, १९३४ के उपबन्धों या नवीकरण की तारीख समाप्ति की तारीख अनुज्ञापन प्राधिकारी के हस्ताक्षर और उनके अधीन बनाए गए नियमों या इस अनुज्ञप्ति Date of Date of स्टाम्प की शर्तों का उल्लंघन न होने की दशा में यह Renewal Expiry of license Signature and office stamp of the licencing authority. अनुज्ञप्ति फ़िस में बिना किसी छट के दस वर्ष तक नवीकृत की जा सकेगी। This licence shall be renewable without any concession in fee for ten years in the absence of contravention of any provisions of the Petroleum Act. 1934 or of the rules framed thereunder or of any of the conditions of this licence. 1). 13/12/2016 31/12/2019 Sd/-C.G.Kalambhe Controller of Explosives Raipur 2). 16/06/2020 31/12/2020 Sd/-Ashendra Singh Controller of Explosives Raipur 12/05/2021 31/12/2022 3). Ashendra Singh Controller of Explosives

यदि अनुज्ञप्ति परिसर इसमें उपाबद्ध विवरण और शर्तों के अनुरुप नहीं पाए जाते है और जिन नियमों और शर्तों के अधीन यह अनुज्ञप्ति मंजूर की गई है उनमें से किसी का उल्लंघन होने की दशा में यह अनुज्ञप्ति रद्द की जा सकती है और अनुज्ञप्तिधारी प्रथम अपराध के लिए साधारण कारावास से, जो एक मास तक हो सकता है, या जुर्माने से, जो एक हजार रुपये तक हो सकता है, या दोनों से, और प्रत्येक पश्चातवर्ती अपराध के लिए साधारण कारावास से जो तीन मास तक हो सकता है, या जुर्माने से, जो पांच हजार रुपये तक हो सकता है, या दोनों से, दण्डनीय होगा।

Raipur

This licence is liable to be cancelled if the licensed premises are not found conforming to the description given on the approved plan attached hereto and contravention of any of the rules and conditions under which this licence is granted and the holder of this licence is also punishable for the first offence with simple imprisonment which may be extend to one month, or with fine which may extend to one thousand rupees, or with both and for every subsequent offence with simple imprisonment which may extend to three months, or with fine which may extend to five thousand rupees or with both.

Note:-This is system generated document does not require signature.

सूचना

औ. एवं अस्म स्वयो निर्मिटर

सर्व साधारण का मृचित किया जाता है उबन कंपनी हारा ? x 685 मेगाचाट सुपर क्रि टिकल कोल बेरड धर्मल पावर प्लान्ट ग्राम रायखंडा, चिचाली, गंतरा ब्लॉक तिल्दा जिला संयप्र मे क्रमांचन किया जाना प्रस्तावित है । उक्त पोजकर की केन्द्रीय पर्यावरण मंत्रात्य से पर्यावरण म्बाकृति प्राप्त हो गई है। जिसकी प्रांत राज्य प्रदूषणा नियंत्रण बोर्ड के कार्यालय में देखी जा सकती है। इस मंत्रालय की वेबसाइट http//envfor.nic.in में भी देखा जा सकता है। दिनांक 10-5-2011 SdI-स्थान-राधग्र प्रवंधक

वस्यासम्बद्धाः स्थापाः स्थापाः ह ते हा आर छारीसमाई एक्सी निर्मात रामग्रेश देशा सकाम (छ.ग.) को पर्याचरम, हम एवं प्रसाय पश्चिमनेन मंत्रात्मयः, भारत् सम्बन्धः द्वारा धार का मस्पिष्टम रोड से करने हतु ३ वर्ष की 에(40) 45 M. U-13012/E2/2008-A.H.(T.) Quies 18.11.2014 & stress t new all and a second of times http://envior.nc.in 4 ter **研究的现在** ALCOHOLD SERVICE

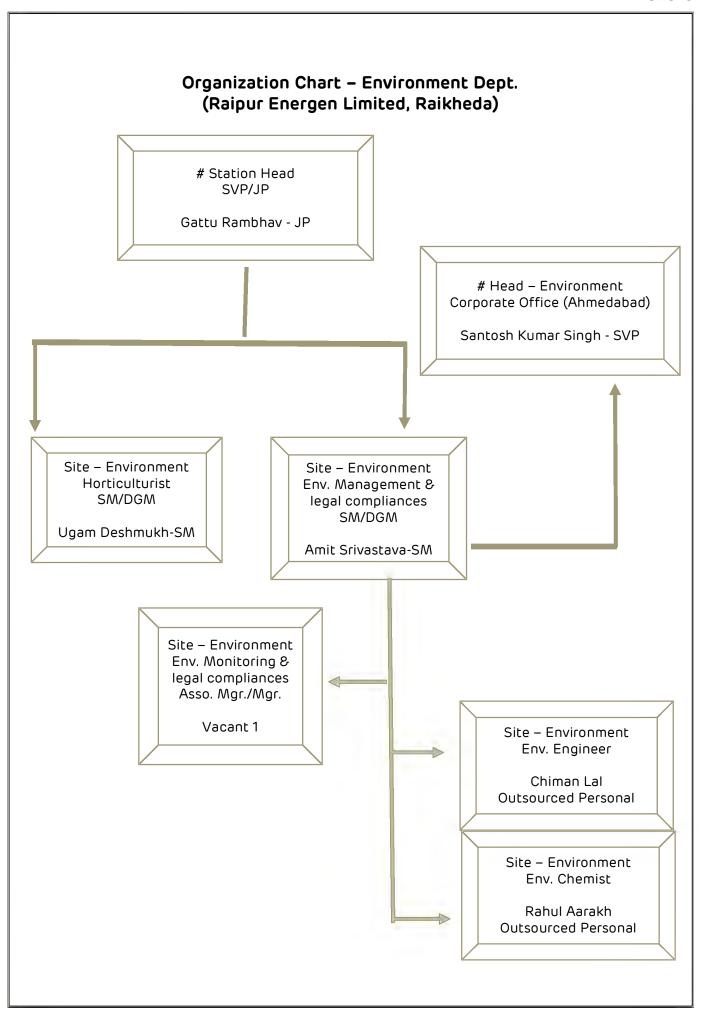
सर्वसाधारण को सूचित किया जाता है कि जी एम आर छत्तीसगढ़ एनजीं लिपिटेड, रायखेडा जिला रायपुर (छ.ग.) को पर्यावरण, वन एवं जलवायु परिवर्तन मंत्रालय, भारत सरकार द्वारा साउथ अफ्रीका से आवंटित कोल, इंडोनेशिया से आबंटित कोल, एवं 50% डोमेस्टिक कोल के अलावा तालाबीरा-1. और/अथवा गणेशपुर कोलमाइन से आबंटित 100% डोमेस्टिक कोल उपयोग करने हेत् पर्यावरणीय स्वीकृति में अपने पत्र क्र. J-13012/62/2008/IA.II (T) दिनांक 09, 12.2015 द्वारा संशोधन किया गया है। पत्र की प्रतिलिपि मंत्रालय की वेबसाईट hppt:// envfor.nic.in पर देखी जा सकती है। सही/-रायपुर दिनांक 28,12.2015

प्रबंधक

NOTICE

The GMR Chhattisgarh Energy Ltd. Village Raikheda, District - Raipur (C.G.) has been accorded amendment in EC by ministry of environment, forest and climate change, government of India for including the usage of 100% domestic coal sourced from Talabira - I &/or Ganeshpur coalmines in addition to imported coal from south Africa, Indonesia and 50% blend of domestic coal vide its letter No. J-13012/62/2008-IA.II (T) dated 09.12.2015. which can be seen in the ministry website: http://envfor.nic.in.

Place - Raipur sd/-Manager Dt. - 28.12.2015



DLR-TC666522000000 340/







क्रम सं./st. No.: 532 A 53130

विश्वापीयो / बीएआरसी वाशी कॉम्प्लेक्स, BRIT/ BARG Vashi Complex, चेत्रचर-20, बाशी / Sec-20, Vashi, नवी मुंबई / Navi Mumbai-400 703 www.britetom.gov.in

भारत शरकार / GOVERNMENT OF INDIA

परमाणु कर्जा विभाग / DEPARTMENT OF ATOMIC ENERGY विकिश्ण एवं आइसोटोप ग्रीचोगिकी बोर्ड / BOARD OF HADIATION & ISOTOPE TECHNOLOGY

रेडियोसक्रियता परीक्षण प्रमाण-पत्र / RADIOACTIVITY TEST CERTIFICATE

Page 1 of 1

RADIOANALYTICAL LABORATORY

Ref: BRIT/RAL/D-1292-1299/MISC/1109-16/21-22 TO MAR 30, 2022

M/S. RAIPUR ENERGEN LTD.,
(FORMERLY KNOWN AS GMR CHHATTISGARH ENERGY LIMITED)
ADANI CORPORATE HOUSE,
SHANTIGRAM, NEAR VAISHNO DEVI CIRCLE,
KHODIYAR, AHMEDABAD 382 421, GUJARAT (INDIA).

This is regarding the "COAL, FLY ASH, BOTTOM ASH AND POND ASH" samples submitted vide your letter dated 15.02.2022 for radioactivity analysis, as shown in italics:

SAMPLE NO.	TYPE OF SAMPLE	PLACE	DATE OF SAMPLING	WEIGHT (IN KG)
SAMPLE#1	COAL	REL	14/02/2022	- 01
SAMPLE # :2	FLY ASH	REL	14/02/2022	01
SAMPLE#3	BOTTOM ASH	- REL	14/02/2022	01
SAMPLE#4	POND ASH	REL	14/02/2022	01

The samples were analysed for U-238, Th-232 radioactivity content and the values obtained are as follows:

SAMPLE NO.	TYPE OF SAMPLE	U-238 Bq/Kg	Th-232 Bq/Kg
1.	COAL	39.1 ± 1.8	65.6 ± 7.8
2.	FLY ASH	78.2 ± 2.6	115.9 ± 11.5
3.	BOTTOM ASH	73.7 ± 2.9	121.7 ± 12.1
4.	POND ASH	73.9 ± 2.2	110.6 ± 11.0

Date of receipt of sample: 05.03.2022

Date of completion of test: 30.03.2022

The measurement values are below the clearance level for radionuclides of natural origin in bulk solid materials, as per AERB directive 01/2010 (table-3) dated 26/11/2010

Note: (i)The report pertains to the given sample only. (ii)The sample will be retained in this laboratory for a period of one month from certificate date and thereafter it will be disposed off. (iii)This report shall not be reproduced except in full, without written approval of the laboratory. (iv) The sampling is not done by this laboratory.

Checked by:

do

Authorized Signatory:

अजया एन. ठमके / Ajay N. Thamke

- 30 3 22

प्रनारी अधिकारी / Officer-In-Charge

रेडियोदेश्लेषक अयोगशाला / Radioanalytical Laboratory विकरण एवं आइसोटोप प्रौद्योगिकी बोर्ड

Board of Fladiation & Lectore Technolog

****end of report****

STATE OF HOS LAW OF TAKE VANDY OF

Laboratory: Plot No. 82A, Sector - 5, IMT Manesar, Gurugram - 122051 (Haryana) ISO 9001 | ISO 14001 | ISO 45001

Test Report

Sample Number:

VEL/BMD/C/01

Report No.:

VEL/C/2203180001

Name & Address of Party:

M/s Raipur Energen Limited

Format No.:

7.8 F-01

Formerly GMR Chhattisgarh Energy Ltd Village- Raikheda, Block- Tilda, Dist-

Party Reference No.:

NIL

Raipur Chhattisgarh

Reporting Date:

22/03/2022

Period of Analysis:

18/03/2022 to 22/03/2022

Receipt Date:

18/03/2022

Sample Description:

COAL

Sampling Date:

16/03/2022

Sample Collected by

Sampling & Analysis Protocol

Vardan EnviroLab Representative IS 1350

Sampling Quantity:

500 gm

Packing Status:

Temp Sealed

Sl. No.	Parameter	Protocol	Result	Unit
Lali Va	plan EnviroLab Varday Envirol ab	ANALYSIS OF COAL	ide Van dam Leivit o	(a) Vario
1.	Mercury (as Hg)	By AAS Method	BDL	mg/kg
2.	Lead (as Pb)	By AAS Method	3.52	mg/kį
3.	Cadmium (as Cd)	By AAS Method	0.07	mg/kg
4.	Arsenic (as As)	By AAS Method	0.06	mg/kg

Laboratory: Plot No. 82A, Sector - 5, IMT Manesar, Gurugram - 122051 (Haryana) ISO 9001 | ISO 14001 | ISO 45001

Test Report

Sample Number:

VEL /W/10

Name & Address of Party:

M/s Raipur Energen Limited

Formerly GMR Chhattisgarh Energy Ltd

Village- Raikheda, Block- Tilda,

Dist-Raipur Chhattisgarh

Sample Description:

Water Sample

Sampling Location:

Ash Pond Effluent

Sample Collected by

Vardan EnviroLab Representativ

Preservation: Sampling & Analysis Refrigerated IS-10500-2012

Protocol:

Report No.:

VEL/W/2203180010

7.8 F 01 Format No.:

Party Reference No.:

NIL

Reporting Date:

22/03/2022

Period of Analysis:

18-22/03/2022

Receipt Date:

18/03/2021

Sampling Date:

15/03/2021

Sampling Type: Sample Quantity: Grab 2.0 Ltr.

No.	Test Parameters	Test Method	Results	Units
1	Colour	IS 3025: 1987 (P-4) Reaff.2017	*BDL(**DL 1.0)	Hazen
2	Odour English Validation En	IS 3025 (P-5) : 2018	Agreeable	1
3	pH value	IS 3025 (P-11): 1983 Reaff. 2017	7.60	
4	Turbidity	IS 3025 (Part 10): 1984, Reaff: 2017, (Nephelometeric Method)	/ivpLal\5/arden	NTU
5	Total Dissolved Solids	IS 3025 (P-16): 19B4 Reaff 2017	195.2	mg/l
6	Chloride (as Cl)	IS: 3025 (Part 32): 1988, Reaff. 2019	62.2	mg/l
7	Total Alkalinity (as CaCO3)	IS: 3025 (Part 23): 1986, Reaff. 2019	89.5	mg/l
8	Total Hardness (CaCO3)	IS: 3025 (Part 21): 2009, Reaff. 2019	102.8	mg/l
9	Calcium (as Ca)	IS: 3025 (Part 40): 1991 Reaff. 2019 (EDTA method)	32.9	mg/l
10	Magnesium	IS: 3025 (Part 46): 1994, Reaff. 2019 (EDTA method)	3.59	mg/l
11	Oil & Grease	IS 3025(P-39):1991.RA.2019	1.4	mg/l
12	Total Suspended Solids	IS 3025(P-17):1984.RA.2017	19.1	mg/l
13	Fluoride (as F)	APHA 23rd Edition 2017, 4500FD	0.27	mg/l
(D)	Nitrate (as NO3)	IS: 3025 (Part 34): 1988, Reaff. 2019 (Chromotropic Method)	2.89	mg/l
15	Phenolic compounds	APHA 23rd Edition 2017, 5530C	*BDL(**DL-0.1)	mg/l
16	Anionic Surface active agents (as MBAS)	APHA 23rd Edition 2017, 5540C	*BDL(**DL-0.05)	mg/l
17	Dissolved oxygen	IS: 3025 (Part-38): 1989, Ref: 2019	5.2	mg/l
18	Biochemical Oxygen Demand (BOD) (3 days at 27°C)	IS: 3025 (Part-44): 1993, Ref: 2019	5.1	mg/l
19	Chemical Oxygen Demand (COD)	IS: 3025 (Part 58): 2006fef: 2017	22.4	mg/l
20	Residual Free Chlorine	IS:3025(P-26):1986,RA:2019:1986	*BDL(**DL-0.2)	mg/l



Laboratory: Plot No. 82A, Sector - 5, IMT Manesar, Gurugram - 122051 (Haryana) ISO 9001 | ISO 14001 | ISO 45001

Test Report

ample Number: VEL /W/10		Report No.: VEL/W/2203180010		
21	Zinc as (Zn)	APHA (23rd edition), 3030D,3113B	*BDL(**DL-0.20)	mg/
22	Copper (Cu)	APHA (23rd edition), 3111B	*BDL(**DL-0.02)	mg/
23	Lead as Pb	APHA (23rd edition), 3030D,3113B, 2017	*BDL(**DL-0.005)	mg/
24	Arsenic as As	APHA (23rd edition), 3030D,3114C, 2017	*BDL(**DL-0.005)	mg/
25	Cyanide as CN	Varidan Em APHA 4500 CN -D	*BDL(**DL-0.05)	mg/
26	Aluminium as Al	IS 3025 (P-55) 2003, RA 2019	*BDL(**DL-0.03)	mg/
27	Boron EnviroLab Vardan EnviroLab	APHA (23rd edition) 4500B, 2017	*BDL(**DL-0.2)	mg/
28	Chromium as Cr	APHA (23rd edition), 3030D,3113B, 2017	*BDL(**DL-0.02)	mg/
29	Cadmium as Cd	APHA (23rd edition), 3030D,3113B, 2017	*BDL(**DL-0.002)	mg/
30	Selenium as Se	APHA (23rd edition),3114C, 2017	*BDL(**DL-0.005)	mg/
31	Mercury as Hg	APHA (23rd edition),3114C, 2017	*BDL(**DL-0.0005)	mg/
32	Sulphate as (SO4)	IS: 3025 (Part 24): 1986, Reaff. 2019 Turbidity Method	10.32	mg/
33	Iron EnviroLab Vardan EnviroLab	IS:3025(P-53):2003,RA.2019:2003	dan E 0.15	mg/
Wir	Manganese as Mn	АРНАЗ111В	*BDL(**DL-0.05)	mg/

(Checked By)

(Authorized Signatory)





INTEGRATED MANAGEMENT SYSTEM POLICY

We at RAIPUR ENERGEN LIMITED, engaged in Generation of Power through Operation of Coal based Thermal Power plant, are committed to implement the requirements of Quality, Environmental, Occupational Health & Safety, Energy and Social Management Systems. All our efforts towards Nation building will be guided by our core philosophy of "Growth with Goodness". We will EMPOWER our teams in realizing:

- Environmental protection: Deployment of environmentally sound practices augmented with sustainable technologies will enable pollution prevention, resource efficiency, waste reduction conservation of energy, water, biodiversity and other natural resources.
- My safest workplace: 'Chetna' drive will transform our workplaces to 'My safest
 workplace' for every one through adoption of a robust health and safety practices
 which will prevent injury and ill health, eliminate OH&S hazards and build a safety
 culture with proactive participation and consultation of people at all the levels.
- People power: Raising awareness and capacity building of our employees and channelizing their teamwork, dedication and commitment will result in reliable plant operations. Effective Supply chain and contractor management practices will enhance our operational capabilities and scalability.
- Operational excellence: Adoption of good industrial practices in planning, resource allocation, procurement, operation and maintenance activities to facilitate compliance with applicable legal and other requirements, fulfillment of needs and expectations of stakeholders towards assuring sustainable outcomes.
- World class processes: Adoption of global best practices built on a comprehensive risk and impact assessment guided by principles of management systems, international standards and codes. Practice robust internal processes for O&M through DISHA and Adani Business Excellence Model (ABEM).
- Engagement with Stakeholders: Our formal, informal and constant engagement
 with the stakeholders gives us the humility and strength to plan and implement our
 activities in harmony with the conditions prevailing the communities, where we
 operate. We earn stakeholder confidence through an effective system of
 communication, grievance handling and reporting.
- Resilient organization: Our resilience would be demonstrated by our ability to
 operate under dynamic business environment yet assure business continuity. This
 capability would be further reinforced by seamless internal monitoring and
 independent external verifications and assurance mechanisms.

Date: 25.08.2020

Anil Sardana Managing Director The following parameters shall be considered for designing DE system:

a) Dust concentration at : Maximum. 10 gram/m3

extraction point

b) Dust emission level at : 50 mg / Nm3 (maximum)

stack outlet

c) Air to cloth ratio : Maximum 1.5 m³/m²/min

d) Location of bag filter : i) Boiler Bunker: Top of building

ii) Crusher house: On ground/inside/top of the

building to suit with the layout/site conditions.

e) Pressure drop : 150 mm WC (Max.)

f) Dust factor for very : 1 at conveyor discharge point

dusty material 1.5 at conveyor receiving point

g) Height of stack : 3 m from top of nearest building or 30 m

(maximum) from ground level whichever is

higher.

h) Air Compressor : Air cooled. 2 Nos. (1W+1S) Location at Pump

(Combined for DE & house.

SA systems)

i) Air Drier : 2 Nos. (1W+1S) Location at Pump house

j) Capacity of Air receiver : 1.5 Cum

k) Qty. of Air receiver : 1 No.

I) Location of Air receiver : N∋ar to Pump House.

A. BAGFILTER

a) Bag Material:

Non-woven Polyester needle felt type with antistatic properties Suitable for coal dust. (Fire Proof)

b) Casing

: MS, 8 mm thk

c) Hopper

MS, 8 mm thk

d) Holding Plate

: MS, 5 thk

e) Filter cage

MS

f) Length and dia of bag filter

As per system requirement and manufacturer's recommendation.

g) Height of stack

3 m from top of nearest building or 30 m (maximum) from ground level whichever is higher.