

Ref: APL/Raipur/TPP/EMD/MoEFCC/EC/308/11/23

Date: 24.11.2023

To.

Additional Principal Chief Conservator of Forest (APCCF)
Ministry of Environment, Forests & Climate Change,
Integrated Regional Office, Aranya Bhawan, North Block
Sector 19, Naya Raipur, Atal Nagar,
Chhattisgarh 492 002

Sub: Submission of Half Yearly Environment Clearance (EC) Compliance Status Report for 2x685 MW Raipur Thermal Power Plant at village Raikheda, Gaitara and Chicholi in Tilda Block of Raipur District, Chhattisgarh.

Ref: Environment clearance vide letter no. **J-13012/62/2008-IA.II (T) dated 09.05.2011** and its subsequent amendment vide letter dated 10.06.2015, 13.06.2013, 18.11.2014, 04.02.2015

Dear Sir,

With reference to the above, please find enclosed herewith Six-Monthly Environment Clearance (EC) compliance status report along with environmental monitoring reports as Ambient Air, Water Quality, Noise level, Soil quality, CAAQM data, Met. data, Greenbelt development, Fly ash data & CSR progress report etc. for the period of April'2023 to September'2023 in soft copy (e-mail).

This is for your kind information and record please.

Thanking You, Yours faithfully,

for Adani Power Limited, Raipur

(Santosh Kumar Singh) Authorized Signatory

Encl.: As above

CC: Member Secretary, Central Pollution Control Board, Parivesh Bhavan, East Arjun Nagar,

New Delhi – 110 032 Regional Officer

Chhattisgarh Environment Conservation Board,

Commercial Complex,

Chhattisgarh Housing Board Colony,

Kabir Nagar, Raipur - 492 099, Chhattisgarh

Member Secretary, Chhattisgarh Environment Conservation Board, Prayavas Bhavan, North Block, Sector-19, Naya Raipur – 490 009, Chhattisgarh

SIX MONTHLY COMPLIANCE REPORT OF ENVIRONMENT CLEARANCE (EC)

FOR

1370 (2x685) MW Raipur Thermal Power Plant

At

Village Raikheda, Gaitara and Chicholi, Tilda Block, Raipur District, Chhattisgarh

Submitted to:

Integrated Regional Office, Raipur
Ministry of Environment, Forest & Climate Change,
Central Pollution Control Board, New Delhi &
Chhattisgarh Environment Conservation Board, Raipur



Submitted by:

Environment Management Department

Adani Power Limited

Village Raikheda, Block Tilda, District Raipur, Chhattisgarh

Period: April'2023 - September'2023

1370 MW (2x685 MW) Coal Based Thermal Power Plant

Table of Content

SL. No	Title	Annexures
1	Introduction	
2	Compliance Status of Environment Clearances (EC)	
	List of Annexures	
1	EC transfer from Raipur Energen Limited to Adani Power Limited	Annexure - I
2	Environmental Monitoring Reports (From April' 2023 – September' 2023)	Annexure – II
3.	Rainwater Harvesting Ponds	Annexure - III
4.	Hydrogeological Study Report	Annexure - IV
5.	List of Pollution Control Equipment	Annexure - V
6.	Fly Ash generation and utilization report (April 2023 to September 2023)	Annexure - VI
7.	Green Belt Evaluation Report_2023-24	Annexure - VII
8.	CSR Progress Report – 2022-23	Annexure - VIII
9.	Radioactivity Test Certificate	Annexure - IX
10	Environment Statement 2022-23	Annexure - X

1370 MW (2x685 MW) Coal Based Thermal Power Plant

INTRODUCTION

Adani Power Limited, Raipur (formerly known as Raipur Energen Limited) has set up a Coal based Thermal Power Plant of capacity 2x685 MW at village Raikheda, Gaitara and Chicholi in Tilda block of Raipur District, Chhattisgarh.

Environmental Clearance has been granted by Hon'ble MoEF&CC to M/s GMR Energy Ltd. vide letter No. J-13012/62/2008-IA. II (T), dated 09/05/2011. It was subsequently amended vide letter dated 13.06.2013, 18.11.2014. 04.02.2015 and 09.12.2015.

The company has been taken over by M/s Adani Power Ltd. (APL) & name of the company has been changed from M/s GMR Chhattisgarh Energy Limited to M/s Raipur Energen Limited (REL) with effect from 20th August 2019 as 100% subsidiary of M/s Adani Power Limited. Raipur TPP has also obtained transferred EC vide letter No.J-13012/62/2008-IA.II (T), dated 05.11.2019.

Environment Clearance is transferred from Raipur Energen Limited to **Adani Power Limited** vide letter no. J.13012/62/2008-IA.II (T), dated 24.04.2023. Under the Hon'ble NCLT vide its order dated 08.02.2023 sanctioning the scheme of amalgamation of Raipur Energen Limited with **Adani Power Limited** Subsequently.

Raipur Thermal Power Plant has a well-established Environmental Laboratory with equipped monitoring equipment, which used to monitor and test environmental parameters.

The company has adopted three peripheral Villages and executing most of the CSR works which is supported by the Adani Foundation, in those villages in the field of their livelihood, infrastructure development, cleanliness, community health and education.

Raipur Thermal Power Plant has engaged NABL Accredited Lab for their service of sampling, monitoring and analysis of Environmental parameters as per statutory guidelines.

1370 MW (2x685 MW) Coal Based Thermal Power Plant

Compliance Status of Environmental Clearance

vide letter No. J-13012/62/2008-IA. II (T), dated: 09th May 2011 and amendment dated: 13.06.2013, 18.11.2014, 04.02.2015, 09.12.2015, 05.11.2019 & 24.04.2023 EC Transfer from Raipur Energen Ltd. to Adani Power Ltd. 24.04.2023

SI. No.	Conditions of EC	Compliance Status
Α.	Specific Conditions	
(i)	Vision document specifying prospective plan for the site shall be formulated and submitted to the Ministry within six months.	Complied. The Vision document of Adani Power Limited was already submitted to MoEF&CC, Regional Office (WCZ), Nagpur vide our office letter Ref: REL/MoEF&CC/EC/2020/ May/29, dated: 29th May 2020.
		Environment Clearance is transferred from Raipur Energen Limited to Adani Power Limited vide letter no. J.13012/62/2008-IA.II (T), dated 24.04.2023. Under the Hon'ble NCLT vide its order dated 08.02.2023 sanctioning the scheme of amalgamation of Raipur Energen Limited with Adani Power Limited. Copy of transferred letter enclosed as Annexure I
(ii)	In case source of fuel supply now proposed to be run on imported coal from South Africa for running the power plant is proposed to be changed to domestic coal at a later stage, the project proponent shall apply for such a change in environmental clearance along with necessary documents as required under EIA notification, 2006 (and its amendments). In such a case the necessity for holding public hearing again or otherwise will be determined by the Ministry in consultation with the Expert Appraisal Committee (Thermal Power).	Being complied. Use of 100% domestic coal sourced from tolling linkage and open market. Talabira-1 Mine is not under operation as Mining Plan was expired and the revised mining plan is due for approval. Sulphur and Ash content of blended coal being used (procured from Market & E-Auction).
(iii)	Provision for installation of FGD shall be provided for future use.	Space provision for FGD have been provided in the Plant layout as per the guidelines of CPCB vide letter No. B-33014/07/2017/IPC-II/TPP/15848, dated 11.12.2017. However as per MoEF&CC's Notification dated 5th Sep 2022, Raipur TPP is falling under Category "C" Non- retiring TPPs and the timelines for compliance of SO ₂ emission is up to December 2026. Accordingly, the work is under progress for compliance as per CPCB direction.

SI. No.	Conditions of EC	Compliance Status
(iv)	Stack of 275 m height shall be installed and provided with continuous online monitoring equipment's for SO _x , NO _x , PM _{2.5} & PM ₁₀ . Exit velocity of flue gases shall not be less than 22 m/sec. Mercury emissions from stack may also monitored on periodic basis.	Complied. Stack Height is 275 meters. On-line continuous emission monitoring system (CEMS) has been installed for PM, SO2 & NOx. Monitoring of Hg in stack emission is also carried out by authorized laboratory by MoEF&CC. The exit gas velocity is ensured more than 22m/sec. The latest Environment Monitoring report is enclosed herewith as Annexure – II.
(v)	High Efficiency Electrostatic Precipitators (ESPs) shall be installed followed by installation of Bag Filter and it shall be ensured that particulate emission does not exceed 50 mg/Nm ³ .	Complied. High efficiency Electrostatic Precipitators (ESP) has been considered to meet revised emission standard of <50 mg/ Nm3 for PM. The monitoring report for stack emission is enclosed in Annexure – II.
(vi)	Adequate dust extraction system such as cyclones. bag filters and water spray system in dusty areas such as in coal handling and ash handling points, transfer areas and other vulnerable dusty areas shall be provided.	Complied. Dust extraction system has been installed in coal crusher, AHP & Coal bunkers. Dust suppression system through dry fog method has been installed at coal conveyor transfer points. Water spray system has also been installed in coal yards for dust suppression.
(vii)	Sulphur and ash contents in the coal to be used in the project shall not exceed 0.5 % and 34 % respectively at any given time. In case of variation of coal quality at any point of time fresh reference shall be made to MOEF for suitable amendments to environmental clearance condition wherever necessary.	Being Complied. As per the Office Memorandum, MoEFCC dated; 11.11.2020, all the Thermal Power Plants (including Captive Power Plants) having Environmental Clearance can change the Coal Source (from imported to domestic, domestic to domestic, and domestic to imported) including Lignite, directly through e-auctions/short term linkage/long term linkage/other linkage options of Ministry of Coal or any organization recognized for allotting coal linkages, without seeking the amendment in Environmental Clearance. Intimation regarding change in Coal Source will be submitted to Ministry regularly in near future.
(viii)	Transport of coal to the plant site shall be strictly by rail. The project proponent shall therefore immediately take up the matter with the Railways. Status of implementation shall be submitted to the Regional Office of the Ministry from time to time.	Complied. The transportation through rail is started. Avenue plantation all along the road has already been done inside the plant premises. Compliance status of conditions mentioned in Environmental Clearance and it's time to time amendments is also kept in public domain at the

SI. No.	Conditions of EC	Compliance Status
		website of holding company https://www.adanipower.com/Downloads
(ix)	Existing de-generated water bodies (if any) within 5.0 Km of the site shall be regenerated at the project proponent's expenses in consultation with the state govt.	Complied. Raipur TPP has regenerated around 6 numbers of Water bodies in nearby villages including 2 numbers of ponds are deepened and beautification has been done in consultation with state government.
(x)	The proponent shall sponsor a detailed study regarding water availability in Mahanadi River for all competing sources such as drinking, agriculture, industrial, minimum flow of water in the river during the lean season etc. through institutions like IIT, Delhi/IIT Roorkee. The draft terms of reference shall be submitted within three months which shall be finalized by the Expert Appraisal Committee. The preliminary report on the above study shall be submitted within one year.	Complied. Water allocation is from Mahanadi River and maintained by WRD, Chhattisgarh. Raipur TPP has no role in regulating the water flow downstream & distribution
(xi)	The project proponent shall undertake proactive water harvesting measures and water storage for a larger period not less than 30 days storage shall be developed. The rainwater harvesting system shall be put in place before commissioning of the plant. Central Groundwater Authority. Board shall be consulted for finalization of appropriate rainwater harvesting technology design within a period of three months from the date of this clearance and details shall be furnished. The design of rainwater harvesting shall comprise of rainwater collection from the built up and open area in the plant premises. Action plan and road map for implementation shall be submitted to the Ministry within six months.	Complied. Rainwater harvesting pond established within the Plant premises of Raipur TPP and photographs of the same is enclosed as Annexure III.
(xii)	Hydrogeology in and around the project area shall be reviewed annually from an institute. organization of repute to assess impact of surface water and ground regime (especially around ash dyke). In case and deterioration is observed specific mitigation measures shall be undertaken and reports. data of water quality monitored regularly and	Complied. The Hydrogeological Investigation Report for FY 2022-23 has been carried out. Copy of the report is enclosed as Annexure IV .

SI. No.	Conditions of EC	Compliance Status
	maintained shall be submitted to the Regional Office of the Ministry.	
(xiii)	No ground water shall be extracted for use in operation of the power plant even in lean season.	Being Complied. Ground water is not used for operation of plant.
(xiv)	No water bodies (including natural drainage system) in the area shall be disturbed due to activities associated with the setting up. operation of the power plant.	Complied. No water bodies have been disturbed during construction activity & operational activity of the plant.
(xv)	Water requirement shall be optimized to around 32 MCM and shall accordingly adopt higher COC of at least not less than 5.0.	Complied. Water requirement is being restricted to 25 MCM. COC is being maintained more than 5.0.
(xvi)	Minimum required environmental flow suggested by the Competent Authority of the State Govt. shall be maintained in the Channel. Rivers (as applicable) even in lean season.	Complied. Raipur TPP has revisited and optimized water requirements by reusing and recycling system, the water allotment has been reduced from 37 to 25 MCM per annum by Water Resource Department, Government of Chhattisgarh
(xvii)	Regular monitoring of ground water level shall be carried out by establishing a network of existing wells and constructing new piezometers. Monitoring around the ash pond area shall be carried out particularly for heavy metals (Hg, Cr, As, Pb) and records maintained and submitted to the Regional Office of this Ministry. The data so obtained should be compared with the baseline data so as to ensure that the ground water quality is not adversely affected due to the project	Complied. Six nos. piezometers constructed around periphery of the ash pond for ground water monitoring. Seasonal monitoring of ground water level and quality is being done and monitoring data is being submitted to the MOEF, CPCB & CECB regularly. The ground water analysis data is attached in Annexure II.
(xviii)	Monitoring surface water quality in the region shall also be regularly conducted and records maintained. The monitored data shall be submitted to the Ministry regularly. Further, monitoring points shall be located between the plant and drainage in the direction of flow of ground water and records maintained. Monitoring for heavy metals in ground water shall be undertaken.	Complied. Seasonal monitoring of Surface water is being done. The monitored data is being submitted to MoEF&CC, CPCB & CECB regularly. The surface water analysis data is attached in Annexure II.
(xix)	Additional soil for levelling of the proposed site shall be generated within the sites (to the extent possible) so that natural drainage system of the area is protected and improved.	Complied. Excavated Soil being utilized within the project site to the extent possible.

SI. No.	Conditions of EC	Compliance Status
(xx)	The project proponent shall undertake measures and ensure that no fugitive fly ash emissions take place at any point of time.	Complied. All the preventive measures have been ensured to restrict fugitive emission from fly ash. List of Pollution Control Equipment/Devices installed to restrict fugitive as emission within prescribed limits is enclosed as Annexure V .
(xxi)	Utilization of 100% Fly Ash generated shall be made from 4th year of operation. Status of implementation shall be reported to the Regional Office of the Ministry from time to time.	Complied. Fly ash is being supplied to nearest cement industries and brick manufacturer. Fly Ash generation and utilization Status is attached as Annexure VI.
(xxii)	Fly ash shall be collected in dry form and storage facility (silos) shall be provided. Unutilized fly ash shall be disposed off in the ash pond in the form of slurry form. Mercury and other heavy metals (As, Hg, Cr, Pb etc.) will be monitored in the bottom ash as also in the effluents emanating from the existing ash pond. No ash shall be disposed off in low lying area.	 Being Complied. Fly ash is being collected in dry form and unutilized fly ash is being disposed in dedicated ash storage ponds. As per MoEF&CC Office Memorandum dated 28th August 2019, utilization of fly ash in low lying areas has been permitted and the existing condition in Environmental Clearance may stand replaced, accordingly organization has started utilization of fly ash in low lying areas and land reclamation. Mercury and heavy metals are being monitored in bottom ash. No effluent is emanated from ash pond.
(xxiii)	Ash pond shall be lined with HDPE/LDPE lining or any other suitable impermeable media such that no leachate takes place at any point of time. Adequate safety measures shall also be implemented to protect the ash dyke from getting breached.	Complied. Ash ponds is constructed with LDPE/HDPE & in the way that no leachate takes place any point of time.
(xxiv)	For disposal of Bottom Ash in abandoned mines (if proposed to be undertaken) shall be done after obtaining due permission from DGMS and after ensuring that the bottom and sides of the mined-out areas are adequately lined with clay before Bottom Ash is filled up. The project proponent shall inform the State Pollution Control Board well in advance before undertaking the activity.	Noted and Compliance assured.
(xxv)	Green Belt consisting of 3 tiers of plantations of native species around plant and at least 75 m width shall be raised. Tree density shall not	Complied. Plantation / Greenbelt development is being developed as per guidelines & in consultation with forest department for local species.

SI. No.	Conditions of EC	Compliance Status
	less than 2500 per ha with survival rate not less than 80 %.	3 rd Party Green Belt Evaluation Report is enclosed as Annexure VII.
(xxvi)	At least three nearest village shall be adopted and basic amenities like development of roads, drinking water supply, primary health centre, primary school etc shall be developed in co-ordination with the district administration.	Being complied. The Company undertakes various CSR activities as per framework of CSR Rules under the Companies Act. Community services in three nearby villages namely Raikheda, Chicholi & Gaitera is conducted with focus and Sontara, Gaurkheda and Murra village area also covered. The outreach is also expanded to other nearby villages namely Khamariya, Konari, Tulsi, Tarashiv, Bartori, Chatod and Samoda. The thematic area of work in villages is improving quality of education, access of health care and sanitation, empowerment and livelihood thought SHGs, individual income generation & community vocational training centre and community development. CSR Progress Report is enclosed (April 2023 – SEP 2023) as Annexure VIII.
(xxvii)	The project proponent shall also adequately contribute in the development of the neighbouring villages. Special package with implementation schedule for providing potable drinking water supply in the nearby villages and schools shall be undertaken in a time bound manner.	Being complied. The Company is undertaking CSR activities within 10 km radius area with focus on project affected and Railway siding villages namely Sontara, Gaurkheda, Khamariya, Konari Murra, Tulsi, Tarashiv, Bartori, Chatod located on western and northern boundary of the proposed plant. The development work in these villages is implemented in planned and time bound manner.
(xxviii)	A time bound implementation of the CSR shall be formulated within six months and submitted to the Ministry. While identifying CSR activities it shall be ensured that need based assessment for the nearby villages within study area shall be conducted to study economic measures with action plan which can help in upliftment of poor section of society. Income generating projects consistent with the traditional skills of the people shall be undertaken. Development of fodder farm, fruit bearing orchards, vocational training etc. can form a part of such programme. Company shall provide separate budget for community	Being complied. CSR Plan for the villages is made as per local need and CSR activities are identified by social work professionals employed exclusively for CSR through the company in consultation with communities and their representatives. Poorest of the poor families are identified basing village Panchayat's statistics and special interventions have been planned for their upliftment. Separate budget has been allocated for community development activities with income generation activities. Vocational training is being provided to youth for self-employment free of cost. We have started Pratibha Centre for local youths. To

SI. No.	Conditions of EC	Compliance Status
	development activities and income generating programmes. Vocational training programme for possible self-employment and jobs shall be imparted to identify villagers free of cost.	increase access of youth to educational and employment opportunities through helping them become aware of and to prepare for these. To prepare youth to become self-reliant through education and employment opportunities at Pratibha centers. CSR Progress Report with details is enclosed as Annexure VIII.
(xxix)	An amount of Rs 33.16 Crores shall be earmarked as one-time capital cost for CSR programme as committed by the project proponent. Subsequently a recurring expenditure of Rs 6.63 Crores per annum shall be earmarked as recurring expenditure for CSR activities. Details of the activities to be undertaken shall be submitted within six months along with road map for implementation.	Time bound implementation of CSR activities have been carried out & CSR budget has earmarked for CSR activities being implemented in nearby project villages. CSR Progress Report with details is enclosed as Annexure VIII.
(xxx)	It shall be ensured that in-built monitoring mechanism for the schemes identified is in place and annual social audit shall be got done from the nearest government institute of repute in the region. The project proponent shall also submit the status of implementation of the scheme from time to time	Complied. Social Audit has been carried out by Indian Institute of Social Welfare and Business Management, Kolkata. The same is submitted to ministry along with previous compliance report.
	General Conditions;	
(i)	circulated and reused within the plant. Arrangements shall be made that effluents and storm water do not get mixed.	The treated effluents conforming to the prescribed standards are being re-circulated and reused within the plant. Plant layout has been designed so that effluents and storm water do not get mixed. The ETP analysis report is enclosed as Annexure II.
(ii)	A sewage treatment plant shall be provided (as applicable) and the treated sewage shall be used for raising greenbelt plantation.	Complied. A well-equipped Sewage Treatment Plant is installed and commissioned within premises to ensure quality of sewerage.
(iii)	Adequate safety measures shall be provided in the plant area to check minimize spontaneous fires in coal yard, especially during summer season. Copy of these measures with full details along with location plant layout shall be submitted to the	Complied. Drawings & other details are already submitted to the MoEFCC, Delhi as well as Regional Office of MoEFCC.

SI. No.	Conditions of EC	Compliance Status
	Ministry as well as to the Regional Office of the ministry.	
(iv)	Storage facilities for auxiliary liquid fuel such as LDO and/ HFO/LSHS shall be made in the plant area in consultation with Department of Explosives, Nagpur. Sulphur content in the liquid fuel will not exceed 0.5%. Disaster Management Plan shall be prepared to meet any eventuality in case of an accident taking place due to storage of oil.	Complied Approval for storage facilities for auxiliary liquid fuel such as LDO/ HFO (auxiliary liquid fuel) has been obtained from Petroleum & Explosive Safety Organization (PESO) and the same has been submitted. Sulphur content in the liquid fuel well within 0.5%. Disaster Management Plan also is in place.
(v)	First Aid and sanitation arrangements shall be made for the drivers and other contract workers during construction phase.	Complied. Raipur Thermal Power Plant is fully operational. All temporary structures constructed during Project phase for facilitating contract workers are now removed.
(vi)	Noise levels emanating for turbines shall be so controlled such that the noise in the work zone shall be limited to 85 dBA from the source. For people working in the high noise area, requisite personal protective equipment like earplugs/earmuffs etc. shall be provided. Workers engaged in noisy areas such as turbine area, air compressors etc. shall be periodically examined to maintain audiometric record and for treatment for any hearing loss including shifting to non-noisy, less noisy areas.	Complied. Engineering control for noise such as acoustic enclosure, silencer have been installed in the turbine. Other than engineering controls, PPEs like earplugs, earmuffs etc. are also provided to workers in high noise area. Noise level monitoring report is enclosed as Annexure II.
(vii)	Regular monitoring of ambient air ground level concentration of SO ₂ , NOx, PM _{2.5} & PM ₁₀ and Hg shall be carried out in the impact zone and records maintained. If at any stage these levels are found to exceed the prescribed limits, necessary control measures shall be provided immediately. The location of the monitoring stations and frequency of monitoring shall be decided in consultation with SPCB. Periodic reports shall be submitted to the Regional Office of this Ministry. The data shall also be put on the website of the company.	Complied. We have installed three nos. of stationary AAQMS station at periphery of the plant for Ambient air quality monitoring. Environment Monitoring Data as part of the sixmonthly compliance is being submitted to MoEFCC and is also made available at company's website. https://www.adanipower.com/Downloads The ambient air quality monitoring report is enclosed Annexure II.

SI. No.	Conditions of EC	Compliance Status
(viii)	Provision shall be made for the housing of construction labor (as applicable) within the site with all necessary infrastructure and facilities such as fuel for cooking, mobile toilets, mobile STP, safe drinking water, medical health care, crèche etc. The housing may be in the form of temporary structures to be removed after completion of the project.	Complied during construction phase.
(ix)	The project proponent shall advertise in at least two local newspapers widely circulated in the region around the project. one of which shall be in the vernacular language of the Quality concerned within seven days from the date of this clearance letter, informing that the project has been accorded environmental clearance an copies of clearance letter are available with the State Pollution Control Board/Committee and may also be seen at Website of the Ministry of environment and Forests at http:envfor.nic.in	Complied. Copies of the advertisement published in local daily Newspapers after obtaining EC and details of the same already submitted to ministry with previous compliance reports.
(x)	A copy of the clearance letter shall be sent by the proponent to concerned Panchayat, Zilla Parisad, Municipal Corporation, urban local Body and the Local NGO, if any, from whom suggestions, representations. If any, receive while processing the proposal. The clearance letter shall also be put on the website of the Company by the proponent.	Complied. The environment clearance letter is available at website of Adani Power. https://www.adanipower.com/Downloads
(xi)	An Environmental Cell comprising of at least one expert in environmental science. engineering, occupational health and social scientist, shall be created at the project site itself and shall be headed by an officer of appropriate superiority and qualification it shall be ensured that the Head the Cell shall directly report to the head of the organization and he shall be held responsible for implementation of environmental regulations and social impact improvement, mitigation measures.	Complied. We have well-established Environment Management Dept. headed by a competent experienced Manager with relevant academic qualification supported by Environmental Engineers, Chemist & Horticulturist.
(xii)	The proponent shall upload the status of compliance of the stipulated environmental clearance conditions, including results of	Complied. Display board has been installed at main gate of TPP.

SI. No.	Conditions of EC	Compliance Status
	monitored data on their website and shall update the same periodically. It shall simultaneously be sent to the Regional Office of MOEF, the respective Zonal Office of CPCB and the SPCB. The criteria pollutant levels namely SPM, RSPM (PM2.5 & PM10), SO2, NOX (ambient levels as well as stack emissions) shall display at a convenient location near the main gate of the company in the public domain.	Recent Environment compliance report will be uploaded in company website. www.adanipower.com/Downloads
(xiii)	The environment statement for each financial year ending 31 March in Form- V as is mandated to be submitted by the project proponent to the concerned: State Pollution Control Board as prescribed under the Environment (Protection) Rules, 1986, as amended subsequently, shall also be put on the website of the company along with the status of compliance of environmental clearance conditions and shall also be sent to the respective Regional Offices at the Ministry.	Complied. The Environmental Statement Report for the period FY: 2022-23 in prescribed format (Form V) has been submitted to CECB, Raipur vide Letter No. APL/ENV/23-24/205 dated 15 th September 2023 enclosed as Annexure X.
(xiv)	The project proponent shall submit six monthly reports on the status of the implementation of the stipulated environmental safeguards to the Ministry of environment and Forests, its Regional Office, Central Pollution Control Board and State Pollution Control board. The project proponent shall upload the status of compliance of the environment of the environmental clearance conditions on their website and update the same periodically and simultaneously send the same by e-mail to the Regional Office, Ministry of Environment and Forests.	2022 to March 2023 has been submitted vide letter no. Ref:

SI. No.	Conditions of EC	Compliance Status
(xv)	Regional Office of the Ministry of Environment, forest and climate change will monitor the implementation of the stipulated conditions. A complete set of documents including environmental impact Assessment Report and Environment Management Plan along with the additional, information submitted from time to time shall be forwarded to the regional office for their use during monitoring. Project proponent will upload the compliance status in their website and update the same from time to time at least six-monthly basis Criteria pollutants levels including NOX (from stack & ambient air) shall be displayed at the main gate of the power plant.	Being Complied. EIA & EMP report with all necessary document & information are already submitted to RO, MoEF&CC and CECB.
(xvi)	Separate funds shall be allocated for implementation of environmental, protection measures along with item-wise break-up. These cost shall be included as part of the project cost. The funds earmarked for the environment protection measures shall not be diverted for other purposes and year-wise expenditure should be reported to the Ministry.	Complied. Separate fund has been already allocated for environmental protection.
(xvii)	The project authorities shall inform the Regional Office as well as the Ministry regarding the date of financial closure and final approval of the project by the concerned authorities and the date of start of land development work a commissioning of plant.	Complied. Financial Closure granted on 10 th Dec'10. The Project development started after receiving Consent to establish dated 13 th Jun'11.
(xviii)	Full cooperation shall be extended to the Scientists/Officers from the Ministry Regional Office of the Ministry at Bangalore/CPCB/SPCB who would be monitoring the compliance of environmental status.	Noted. Full co-operation will be extended.
	tions of Amended EC dated 13.06.2013	
(v)	High Efficiency Electrostatic Precipitators (ESPs) shall be installed and it shall be ensured that particulate emission does not exceed 50 mg/Nm3"	Complied. High efficiency Electrostatic Precipitators (ESP) has been considered to meet revised emission standard of <50 mg/ Nm³ for PM. The monitoring report for stack emission is enclosed as Annexure II .

SI. No.	Conditions of EC	Compliance Status
(xxxi)	The GCV of the imported coal from South Africa shall not be less than 4911 Kcal/kg and the ash and sulphur contents shall not exceed the limits stated under: Ash contents: 33.7% Sulphur contents: 0.7%	Being Complied. As per the Office Memorandum, MoEFCC dated; 11.11.2020, all the Thermal Power Plants (including Captive Power Plants) having Environmental Clearance can change the Coal Source (from imported to domestic, domestic to domestic, and domestic to imported) including Lignite, directly through e-auctions/short term linkage/long term linkage/other linkage options of Ministry of Coal or any organization recognized for allotting coal linkages, without seeking the amendment in Environmental Clearance . Intimation regarding change in Coal Source will be submitted to Ministry regularly in near future.
(xxxii)	A long-term study of radio activity and heavy metals contents on coal to be used shall be carried out through a reputed institute. Thereafter mechanism for an in-built continuous monitoring for radio activity and heavy metals in coal and fly ash (including bottom ash) shall be put in place.	Complied Radioactivity (U238 & Th232) analysis in coal and ash is being carried out by Board of Radiation and Isotope Technology (BRIT) Government of India, copy of Radioactivity Test Certificate is enclosed as Annexure IX .
(xxxiii)	Continuous monitoring for heavy metals in and around the ash pond area shall be carried out through reputed institutes like IIT, Kanpur and records/ data maintained.	Complied. Quarterly monitoring of heavy metal and other physicochemical parameters in ground water around ash pond area is being carried out regularly by 3 rd party NABL approved Environmental Laboratory. The ground water analysis report is enclosed as Annexure II.
Condit	ions of Amended EC Extension dated 18.11.20)14
(i)	The coal transportation by road shall be through mechanically covered trucks to the extent feasible, else, shall be through tarpaulin covered trucks.	Complied. The transportation through rail is being done.
(ii)	Avenue plantation of 2/3 rows all along the road shall be carried out by the project proponent at its own expenses in consultation with the State Government Authorities.	Complied. Avenue plantation all along the road has already been done inside the plant premises.
(iii)	Periodic maintenance of the road shall be done by the project proponent at its own expenses and shall facilitate the traffic	Complied The coal transportation through rail has been started.

SI. No.	Conditions of EC	Compliance Status
	control on the road in consultation with the State Government Authorities.	Avenue plantation all along the road has already been done inside the plant premises.
(iv)	The PP shall advertise in the newspaper and place on the website, the amendment issued by the Ministry for public information.	Complied. Advertisement has been published in local daily News Papers. & details submitted with previous compliance report. Original Env. Clearance along with its amendment from time to time has been kept in public domain at the website of holding company. https://www.adanipower.com/Downloads
(xxxiv)	Harnessing solar power within the premises of the plant particularly at available rooftops shall be undertaken and status of implementation shall be submitted periodically to the Regional Office of the Ministry.	Complied. The feasibility study has been done & the work is awarded to M/s Mundra Solar PV Limited (MSPVL).
(xxxv)	Green belt shall also be developed around the Ash Pond over and above the Green Belt around the plant boundary.	Complied. 3 rd Party Green Belt Evaluation Report is enclosed as Annexure VII.
(xxxvi)	The project proponent shall formulate a well-laid Corporate Environment Policy, identify, and designate responsible officers at all levels of its hierarchy for ensuring adherence to the policy and compliance with the conditions stipulated in this clearance letter and other applicable environmental laws and regulations.	Complied. Raipur TPP has implemented ISO 14001:2015 under Integrated Management System consist of Environment, Health & Safety, Quality and Energy Management Systems. We have formulated a corporate policy as per the requirement of Integrated Management System (IMS), Biodiversity Conservation Policy has already been framed and incorporated in existing IMS policy.
Condit	cions of Amended EC Extension dated 04.02.2	015
(i)	Sulphur and ash contents in the coal to be used in the project shall not exceed 0.7% and 34% respectively for at any given time. In case of variation of coal quality at any point of time, fresh reference shall be made to the Ministry for suitable amendments to environmental clearance condition wherever necessary.	Being Complied.
(ii)	The PP shall advertise in the local newspapers and place on the website, the proposed amendment for public information.	Complied. Advertisement has been published in local daily News Papers. & details submitted with previous compliance report.

SI. No.	Conditions of EC	Compliance Status
	i tions of Amended EC Extension dated 09.12.20	015
(i)	The Sulphur and ash contents in the coal shall not exceed 0.7 % and 34% respectively. In case of variation of coal quality at any point of time, fresh reference shall be made to the Ministry for consideration.	Being Complied. As per the Office Memorandum, MoEFCC dated; 11.11.2020, all the Thermal Power Plants (including Captive Power Plants) having Environmental Clearance can change the Coal Source (from imported to domestic, domestic to domestic, and domestic to imported) including Lignite, directly through e-auctions/short term linkage/long term linkage/other linkage options of Ministry of Coal or any organization recognized for allotting coal linkages, without seeking the amendment in Environmental Clearance . Intimation regarding change in Coal Source will be submitted to Ministry regularly in near future.
(ii)	The PP shall advertise in the local leading newspapers and place on the website, the proposed amendment of EC (after receipt from Ministry) for change in source of coal for public information. amendment – MoEF&CC notification vide lette	Complied. r number S.O. 1561 (E) dated 21st May, 2020
SI. No.	Condition of Notification	Compliance Status
1)	Setting up technology solution for emission norms i) Compliance of specified emission norms for Particulate Matter, as per extent notifications and instructions of Central Pollution Control Board, issued from time to time. ii) In case of washeries, middling and rejects to be utilized in FBC (Fluidised Bed Combustion) technology based thermal power plant. Washery to have linkage for middling and rejects in Fluidised Bed Combustion plants.	Noted. i) Technology solutions are being implemented for mitigating fugitive emissions of Particulate Matter. • The Dust Extraction (DE) type dust control • system is provided for controlling fugitive dust emissions from dust generation points of coal handling system. • Bag filter type dust extraction system with • reversable pulse jet cleaning arrangement • with fan, bag filter and stacks are provided at coal crusher house. • Different types of dust suppression system • and water sprinkling arrangements are already installed at various probable fugitive dust generation points. • Plain water dust suppression for wagon tippler complex. • Plain water dust suppression for Coal • stockpile.

SI. No.	Conditions of EC	Compliance Status
		 Pre-wetting system for Wagon Tripler. Dry Fog dust suppression for all Transfer points. ii) Super Thermal Power Plant.
2)	 i) The thermal power plants shall comply with conditions, as notified in the Fly Ash notifications issued from time to time, without being entitled to additional capacity of fly ash pond (for existing power generation capacity) on ground of switching from washed coal to unwashed coal. ii) Appropriate Technology solutions shall be applied to optimise water consumption for Ash management. 	Noted & being complied. i. Fly ash is being supplied to nearest cement industries and brick manufacture. Fly Ash generation and utilization is regularly submitted to MoEFCC, CPCB, CEA & CECB. Details is enclosed as Annexure VI. ii. Water requirement is being restricted to 25 MCM. Optimization of water has been incorporated as part of plant design and COC is being maintained more than 5.0 iii. Noted & being complied to meet 100% utilization of fly ash. iv. Noted & will be complied as & when fly
	 iii) The segregation of ash may be done at the Electro- Static Precipitator stage, if required, based on site specific conditions, to ensure maximum utilisation of fly ash iv) Subject to 2(i) above, the thermal power plants to dispose fly ash in abandoned or working mines (to be facilitated by mine 	ash is disposed in abandoned or working mines.
3)	owner) with environmental safeguards. Transportation i) Coal transportation may be undertaken by covered Railway wagon (railway wagons covered by tarpaulin or other means) and/or covered conveyor beyond the mine area. However, till such time enabling Rail transport/conveyer beyond infrastructure is not available, road transportation may be undertaken in trucks, covered by tarpaulin or other means. ii) It shall be ensured by the thermal power plant that	Rail siding facility has been made operational & coal is being transported through covered rail wagons.

1370 MW (2x685 MW) Coal Based Thermal Power Plant

SI. No.	Conditions of EC	Compliance Status				
	 a) Rail siding facility or conveyer facility is set up at or near the power plant, for transportation by rail or conveyor; and 	a) Rail siding facility has been made operational & coal is being transported through covered rail wagons.				
	If transportation by rail or conveyor facility is not available, ensure that the coal is transported out from the Delivery Point of the respective mine in covered trucks (by tarpaulin or other means), or any mechanized closed trucks by roads.	b) Not applicable as Rail siding facility has been made operational & coal is being transported through covered rail wagons.				

F. No. J.13012/62/2008-IA.II (T) Government of India Ministry of Environment, Forest and Climate Change (Impact Assessment Division)

2nd Floor, Vayu Block Indira Paryavaran Bhawan Aliganj, Jor Bagh Road, New Delhi – 110 003

Dated: 24th April, 2023

To,

M/s Adani Power Ltd.

Adani House, Nr Mithakhali Circle Navrangpura, Ahmedabad- 380009 (Gujarat)

Sub: 2x685 MW Super Critical Imported Coal Based Thermal Power Plant at villages Raikheda, Gaitara and Chicholi, in Tilda Block, in Raipur Distt., in Chhattisgarh - Transfer of Environmental Clearance from M/s Raipur Energen Limited to M/s Adani Power Ltd - reg.

Sir,

This has reference to your online proposal no. IA/CG/THE/297957/2023 dated 25th February, 2023 regarding transfer of the environmental clearance for the above said project from M/s Raipur Energen Limited to M/s Adani Power Ltd.

- 2. The Ministry had earlier issued environmental clearance for the project 2x685 MW Super Critical Imported Coal Based Thermal Power Plant at villages Raikheda, Gaitara and Chicholi, in Tilda Block, in Raipur Distt., in Chhattisgarh in favour of M/s GMR Energy Ltd vide letter dated 9th May, 2011, followed by amendment in EC dated 13th June, 2013, 18th November, 2014, 04th February, 2015 and 9th December, 2015. The said EC was transferred by the Ministry vide Office Order dated 5th November, 2019 in the name of M/s Raipur Energen Limited from M/s GMR Energy Ltd.
- 3. M/s Adani Power Ltd has submitted application for transfer of environmental clearance and informed that the Hon'ble NCLT vide its order dated 08th February, 2023, sanctioning the scheme of amalgamation of M/s Raipur Energen Limited with M/s Adani Power Ltd, and thus necessitating transfer of all requisite approvals in the name of M/s Adani Power Ltd. Also, it has informed that M/s Raipur Energen Limited is wholly owned subsidiary company of Adani Power Ltd.
- 4. M/s Adani Power Ltd, has submitted an affidavit to abide by the terms and conditions stipulated in the environment clearance dated 9th May, 2011, followed by amendment in EC dated 13th June, 2013, 18th November, 2014, 4th February, 2015 and 9th December, 2015 issued in the name of M/s Raipur Energen Limited.
- As per the relevant provisions of the EIA Notification, 2006, as amended, the environmental clearance granted to the project vide letter

e, la

dated 9th May, 2011 for 2x685 MW Super Critical Imported Coal Based Thermal Power Plant followed by amendment in EC dated 13th June, 2013, 18th November, 2014, 4th February, 2015 and 9th December, 2015 at villages Raikheda, Gaitara and Chicholi, in Tilda Block, in Raipur Distt., in Chhattisgarh are hereby transferred from M/s Raipur Energen Limited to M/s Adani Power Ltd on the same terms and conditions under which prior environmental clearance was initially granted.

This issues with approval of the competent authority.

(Yogendra Pal Singh) Scientist 'E'

Tele: 011-20819364

Email Id: yogendra78@nic.in

Copy to: -

- The Secretary, Ministry of Power, Shram Shakti Bhawan, Rafi Marg, New Delhi - 110 001.
- The Chairman, Central Electricity Authority, Sewa Bhawan, R.K. Puram, New Delhi – 110 066.
- The Member Secretary, Central Pollution Control Board, Parivesh Bhawan, CBD cum-Office Complex, East Arjun Nagar, Delhi – 110 032.
- The Deputy Director General of Forests (C), Integrated Regional Office, Raipur, Ground Floor, Aranya Bhawan, North Block, Sector- 19, Naya Raipur, Atal Nagar, Chhattisgarh – 492 002.
- The Principal Secretary Forest and Climate Change, Mahanadi Bhawan, Nawa Raipur, Atal Nagar, Raipur (CG)
- The Member Secretary, Chhattisgarh Environment Conservation Board, Paryavas Bhawan, North Block Sector-19, Atal Nagar Dist – Raipur (C.G.) – 492 002.
- Guard file/Monitoring file.
- Website of MoEF&CC.

(Yogendra Pal Singh) Scientist 'E'

ENVIRONMENTAL MONITORING REPORT



Submitted To:

M/s Adani Power Limited

Formerly M/s Raipur Energen Limited

Village: Raikheda, Block-Tilda, Dist.-Raipur (Chhattisgarh)

Conducted by:

M/s Vibrant Techno Lab Pvt. Ltd.

Add: SC-40, 3rd Floor, Narayan Vihar S, Ajmer Road Jaipur (Rajasthan)

PREFACE

The growing concern for environment protection and the passing of various environmental legislations have increased the responsibilities of Ministry of Environment, Forest & Climate change, Pollution Control boards in many folds. Besides enforcing the various environmental legislations MoEF&CC, CPCB & SPCB strive to propagate the necessity awareness regarding the various legal provisions and environmental protection measures in the country.

Electric Power scenario has occupied a significant place in the development program of the country Development and environment can neither be separated nor ignored. In fact, they are complimentary to each other. These issues have become a concern of the community, particularly the environment impact due to industries in the developing countries.

However, the prerequisite for sustainable development is judicious planning of environmental status, likely impacts of the approach adopted on the environment including inhabitants of the locality, availability of the eco-friendly technology, emerging waste disposal and waste utilization processes, techniques of land reclamation for the restoration of aesthetic beauty and soon.

M/s Adani Power Limited Formerly M/s Raipur Energen Limited located at Village; Raikheda, Block-Tilda, Dist. – Raipur (Chhattisgarh), India, has engaged M/s Vibrant Techno lab Pvt. Ltd. (Raj.) to provide Environmental services in respect of ambient air quality monitoring, stack emission, noise level monitoring & Sampling and Analysis of ground water quality, surface water quality, treated effluent sewage, effluent water from ETP, and soil for M/s Adani Power Limited, Raipur district of Chhattisgarh, as per guidelines of MoEF & CC an CPCB Gazette Notification.

M/s Vibrant Techno lab Pvt. Ltd. (Raj.) has deployed entirely its own personnel, facilities and expertise for doing this service, Sampling/Monitoring Stations were identified by the Environmental Officer of M/s Adani Power Limited, Raipur. The samples were analyzed Partly at site and partly at our MoEF Recognized laboratory situated a Jaipur (Rajasthan)

This report presents the data generated for the period from April 2023 to June 2023 i.e., for first quarter which includes sampling locations, Methodology, testing procedure and compilation for the Environmental parameters i.e. Air, Water, Soil & Noise with a view to evaluate the impact due to the thermal power plant activities.

During the course of our operations for the above task, the staff and management of M/s Adani Power Limited, were extremely co-operative. We are grateful to them for their invaluable support and assistance rendered to us during the course of the sampling and monitoring.

Index

S.No.	Contents	Page No.
1.0	Introduction	4
2.0	Project Profile	5
2.1	Topography and Drainage	<u> </u>
2.1	Location	<u> </u>
2.3	Climate	5
2.4	Communication	5
2.5	Location Map	6
3.0	Scope of Study and Methodology	7
3.1	Scope of Study	7
3.2	Methodology	7
3.2.1	Air Environment	7
3.2.2	Noise Environment	7
3.2.3	Water Environment	7
3.2.4	Soil	8
4.0	Sampling Location Map and Analysis Reports	9
4.1a	Ambient Air Quality Monitoring (Air, & Ash monitoring)	9-35
4.1b	Stack Monitoring Analysis Report	36-38
4.2	Noise Level Monitoring	39-47
4.3	Surface water Quality Analysis	48-66
4.4	Ground water Quality Analysis	67-97
4.5	Soil Quality Analysis	98-108
4.6a	Effluent Sample Analysis Report (ETP & STP)	109-113
4.6b	Effluent Sample Analysis Report (Cooling Tower)	114-126
5.0	Conclusion	127
5.1	Air Environment	127
5.2	Noise Environment	127
5.3	Water Environment	127

Chapter-1

INTRODUCTION

M/s Adani Power Limited, a subsidiary of Adani Power, is a power generation company based at Raipur in the State of Chhattisgarh. M/s Adani Power Limited, has commissioned its Thermal Power Plant 1370MW (2x685 MW) Unit at Village Raikheda, Block -Tilda, District- Raipur, Chhattisgarh (India).

M/s Adani Power Limited, is also committed towards the environment and the community it operates in. It has successfully implemented several community welfare schemes in the field of livelihood, infrastructure, community health and education which has so far benefited over 60,000 people from close to 75 villages.



Fig: 1 Adani Power Limited

Chapter-2

PROJECT PROFILE

2.1 Topography & Drainage

Topography of this area is generally undulating. The area is drained by Raikheda Talab approximately 2.5 km. away from plant in SW direction and Bangoli dam approximately 2 km. away from plant in SW direction. Mura Talab approximately 5 km. away from plant in South direction. Chhicholi Talab approximately 2 km. away from plant in East direction.

2.2 Location

Plant is bounded by Northern Latitudes of 21° 26' 23" to 21° 27' 48" and Eastern Longitude of 81° 50'34.6" to 81° 52'08.5". This area falls in the survey of India toposheet no. 64 G/14, 64 G/15 in parts (1:50000 Scale) The location of the Plant area is shown in Fig. No. 2.

2.3 Climate

The climate of the area is Sub-tropical type. It is in the zone of humid tropic climate where temperature and humidity of air are very high. The temperature varies from the minimum - maximum temperature range between 29.5°C - 49 °C in summer, and 8°C - 25 °C in winter. The humidity varies from 35% to 82%. The annual average rainfall in the area is about 1300 mm.

2.4 Communication

The nearest railway station is Tilda, which is at a distance of \sim 14 Km towards West direction. The area is well connected with S.H. No. 9. Nearest Airport is Raipur \sim 32 km in SW direction. Nearest village is Raikheda \sim 1.5 km. in South direction and nearest town is Raipur \sim 31 km. in SW direction.

2.5 Location Map

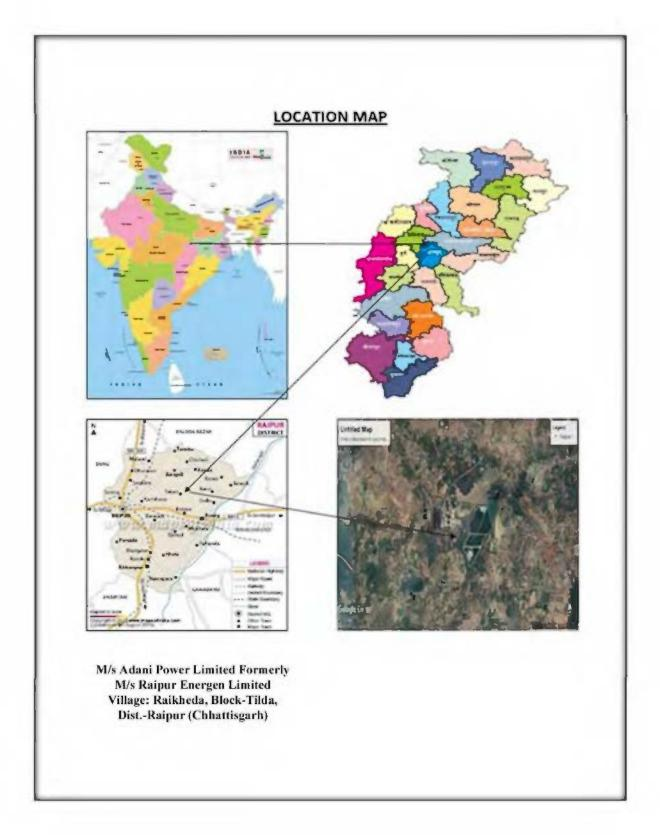


Fig: 2 Location Map

Chapter - 3.0

SCOPE OF STUDY & METHODOLOGY

3.1 Scope of Study

The scope of study includes Environmental Services in respect of ambient air quality monitoring, noise level monitoring & Sampling and Analysis of ground water quality, surface water quality, treated effluent sewage, effluent water from ETP and soil.

3.2 Methodology

As mentioned in the scope of work covering the various Environmental components monitoring and sampling and its analysis was carried out on the basis of guidelines of Ministry of Environment Forest & Climate Control of Government of India & Chhattisgarh State Pollution Control Board. Sampling procedure method reference and Analysis procedure method reference are mentioned in monitoring reports.

3.2.1 Ambient Air Quality Monitoring

The ambient air quality has been carried out at various sources of air pollution surrounding and in the Plant. The prime objective of the ambient air quality monitoring is to access the existing air quality of the area.

The ambient air quality monitoring was carried out for 24 hours at each station. At all stations SO₂, NO₂, PM₁₀, PM_{2.5}, CO and Mercury were monitored. All the samples collected were analyzed for quantitative analysis of various pollutants.

The ambient air quality sampling locations were identified by the Environmental Officer of Raipur Energen Limited.

3.2.2 Noise Environment

Sound level meter was used to know the sound levels generated due to plant activities at different locations. The measurements were taken for Equivalent sound level over a time period for day and night which is expressed in dB(A).

3.2.3 Water Environment

The ground water samples, surface water samples were collected from selected locations in two-liter sterilized plastic cans. These samples were analyzed as per IS 10500:2012. The domestic effluent and Industrial effluent samples were collected and analyzed for parameters: pH, Total suspended solids, Biochemical Oxygen Demand, Chemical Oxygen Demand and Oil & Grease.

Project Name: M/s Adani Power Limited

Formerly M/s Rainur Eneraen Limited located at Village: Raikheda. Block- Tilda. Dist.-Rainur (Chhattisaarh)

1st Quarterly Environmental Monitoring Report

3.2.4 Soil

The Soil samples were collected from selected locations. These samples were analyzed for Physio-Chemical parameters including heavy metals.

Chapter-4

SAMPLING LOCATION MAP & ANALASIS REPORT

4.1a Ambient Air Quality Monitoring



Figure No.3 Plan Showing Ambient Air Quality Map

Location Code:

- A1- Near Raw Water Area
- A2- Near Doosan
- A3- Near STP
- A4- Chicholi Village
- A5- Raikheda Village
- A6- Gaitara Village
- A7 Mura Village

Ash Monitoring

Fly Ash

Bottom ash

Pond Ash





Sample Number :

VTL/AA/01

M/s ADANI POWER LIMITED

Village- Raikheda, Block- Tilda Raipur 493225

Chhattisgarh

Report No.

: VTL/A/2306240001/A

: 7.8 F-02 Format No

Party Reference No : NIL Report Date

: 30/06/2023

Period of Analysis

: 24/06/2023-30/06/2023

Receipt Date

: 24/06/2023

Sample Description

Name & Address of the Party

: AMBIENT AIR QUALITY MONITORING

General Information:-

Sampling Location

Near Raw Water Area

Sample Collected By

VTL Team RDS/FPS

Sampling Equipment used Instrument Code

VTL/RDS/FPS/01

Coordinates

Meteorological condition during monitoring

Clear Sky 20/06/2023 To 21/06/2023

Date of Monitoring Time of Monitoring

Ambient Temperature (°C)

10:00 TO 10:00 Hrs.

Surrounding Activity

Min. 26°C Max. 30°C Human, Vehicular & Other Act.

Scope of Monitoring

Regulatory Requirment

Method of Sampling

IS:5182

Sampling Duration

24 Hrs.

Parameter Required

As per work order

S.No.	Parameters Parameters Parameters	Test Method	Results	Units	NAAQS 2009
1	Particulate Matter (as PM10)	IS:5182 (P- 23)-2006, RA. 2017	62.05	µg/m³	100
2	Particulate Matter (as PM2.5)	IS:5182 (P- 24)-2019	33.76	µg/m³	60
3	Nitrogen Dioxide (as NO2)	IS:5182 (P-6)-2006, RA.2018	19.54	µg/m³	80
4	Sulphur Dioxide (as SO2)	IS:5182 (P- 2)-2001, RA. 2018	11.71	µg/m³	80
5	Benzene (as C6H6)	IS 5182 (P-11)-2006, RA 2017	*BLQ (**LOQ 1.0)	μg/m³	5
5	Ammonia (as NH3)	Methods of air sampling and analysis,3rd ed.,1988, Method No. 401	*BLQ (**LOQ 2.0)	µg/m³	400
,	Ozone (as O3)	IS 5182 (P-9):1974, RA.2019	*BLQ (**LOQ 4.0)	μg/m³	180
3	Lead (as Pb)	IS 5182 (P-22) : 2004, RA.2019	*BLQ (**LOQ 0.02)	μg/m³	1
•	Arsenic (as As)	Methods of air sampling and analysis,3rd ed.,1988, Method No.302	*B.LQ (**LOQ 0.15)	ng/m³	6
10	Nickel (as Ni)	USEPA compendium IO-3.2,1999	*BILQ (**LOQ	ng/m³	20







RK Yadav Lab Incharge **Authorized Signatory**



Page No. 1/2

Approved & Certified EPA 1986 Recognised, ISO:9001 and OHSAS:45001 Certified





Sample Number: VTL/AA/01

Report No.

: VTL/A/2306240001/A

S.No.	Parameters Parameters	Test Method	Results	Units	NAAQS 2009
10			5.0)		
1 1	Benzo (alpha) Pyrene-Particulate Phase Only	IS:5182 (P-12):2004, RA.2019	*EiLQ (**LOQ 0.2)	ng/m³	1

^{*}BLQ-Below Limit Of Quantification, **LOQ-Limit Of Quantification









RK Yadav Lab Incharge **Authorized Signatory**



Page No. 2/2

Approved & Certified EPA 1986 Recognised, ISO:9001 and OHSAS:45001 Certified

^{***}End of Report***



Sample Number :

VTL/AA/01

M/s ADAN! POWER LIMITED

Village- Raikheda, Block- Tilda Raipur 493225

Chhattisgarh

Report No.

; VTL/A/2306240001/B

- 7.8 F-02 Format No

Party Reference No : NIL

: 30/06/2023 Report Date Period of Analysis : 24/06/2023-30/06/2023

Receipt Date

: 24/06/2023

Sample Description

Name & Address of the Party

: AMBIENT AIR QUALITY MONITORING

General Information:-

Sampling Location

Near Raw Water Area

Sample Collected By Sampling Equipment used

VTL Team RDS/FPS

Instrument Code

VTL/RDS/FPS/01

Coordinates

Meteorological condition during monitoring

Date of Monitoring

Clear Sky 20/06/2023 To 21/06/2023

Time of Monitoring

10:00 TO 10:00 Hrs.

Ambient Temperature (°C)

Min. 26°C Max. 30°C

Surrounding Activity

Human, Vehicular & Other Act. Regulatory Requirment

Scope of Monitoring Method of Sampling

IS:5182

Sampling Duration

24 Hrs.

Parameter Required

As per work order

S.No.	Parameters	Test Method	Results	Units	NAAQS 2009
1	Carbon Monoxide (as CO)	Lab SOP no. VTL/STP/02:2022, STP-08	0.46	mg/m³	4
2	Suspended Particulate Matter (as SPM)	IS:5182 (P-4) :1999, RA.2014	213.98	µg/m³	
3	Mercury (as Hg)	Methods of air sampling and analysis,3rd ed.,1988, Method No.317	*BLQ (**LOQ 0.5)	μg/m³	-

^{*}BLQ-Below Limit Of Quantification, **LOQ-Limit Of Quantification

***End of Report







RK Yadav Lab Incharge Authorized Signatory

Page No. 1/1

Approved & Certified EPA 1986 Recognised, ISO:9001 and OHSAS:45001 Certified







Sample Number :

VTL/AA/02

M/s ADANI POWER LIMITED

Village- Raikheda, Block- Tilda Raipur 493225

Chhattisgarh

Name & Address of the Party

: VTL/A/2306240002/A Report No.

Format No . 7.8 F-02 Party Reference No : NIL

Report Date : 30/06/2023

Period of Analysis : 24/06/2023-30/06/2023

Receipt Date : 24/06/2023

Sample Description

: AMBIENT AIR QUALITY MONITORING

General Information:-

Sampling Location

Sample Collected By Sampling Equipment used

Instrument Code

Coordinates

Meteorological condition during monitoring

Date of Monitoring Time of Monitoring

Ambient Temperature (°C)

Surrounding Activity Scope of Monitoring

Method of Sampling Sampling Duration Parameter Required

Near Doosan

VTL Team RDS/FPS

VTL/RDS/FPS/02

Clear Sky

20/06/2023 To 21/06/2023 10:30 TO 10:30 Hrs.

Min. 26°C Max. 30°C

: Human, Vehicular & Other Act. : Regulatory Requirment

IS:5182

: 24 Hrs.

As per work order

S.No.	Parameters	Test Method	Results	Units	NAAQS 2009
1	Particulate Matter (as PM10)	IS:5182 (P- 23)-2006, RA. 2017	57.68	μg/m³	100
2	Particulate Matter (as PM2.5)	IS:5182 (P- 24)-2019	26.47	μg/m³	60
3	Nitrogen Dioxide (as NO2)	IS:5182 (P-6)-2006, RA.2018	17.00	μg/m³	80
4	Sulphur Dioxide (as SO2)	IS:5182 (P- 2)-2001, RA. 2018	10.06	µg/m³	80
5	Benzene (as C6H6)	IS 5182 (P-11)-2006, RA 2017	'BLQ (**LOQ 1.0)	hā/w _a	5
j	Ammonia (as NH3)	Methods of air sampling and analysis, 3rd ed., 1988, Method No. 401	*BLQ (**LOQ 2.0)	µg/m³	400
,	Ozone (as O3)	IS 5182 (P-9):1974, RA.2019	*BLQ (**LOQ 4.0)	µg/m³	180
}	Lead (as Pb)	IS 5182 (P-22) : 2004, RA.2019	*BLQ (**LOQ 0.02)	μg/m³	1
)	Arsenic (as As)	Methods of air sampling and analysis,3rd ed.,1988, Method No.302	*BLQ (**LOQ 0.15)	ng/m³	6
10	Nickel (as Ni)	USEPA compendium IO-3.2,1999	*BLQ (**LQQ	ng/m³	20







RK Yadav Lab Incharge **Authorized Signatory**



Page No. 1/2

Approved & Certified EPA 1986 Recognised, ISO:9001 and OHSAS:45001 Certified



SC-40, 3rd Floor, Narayan Vihar S, Ajmer Road, Jaipur Raj. 302020

9929108691, 9810205356, 8005707098, 9549956601







Sample Number: VTL/AA/02

Report No.

: VTL/A/2306240002/A

S.No.	Parameters	Test Method	Results	Units	NAAQS 2009
10			5.0)		
	Benzo (alpha) Pyrene-Particulate Phase Only	IS:5182 (P-12):2004, RA.2019	*BLQ (**LOQ 0.2)	ng/m³	1

*BLQ-Below Limit Of Quantification, **LOQ-Limit Of Quantification

End of Report







RK Yadav Lab Incharge Authorized Signatory



Page No. 2/2

Approved & Certified EPA 1986 Recognised, ISO:9001 and OHSAS:45001 Certified

SC-40, 3rd Floor, Narayan Vihar S, Ajmer Road, Jaipur Raj. 302020

9929108691, 9810205356, 8005707098, 9549956601





Sample Number : VTL/AA/02

Name & Address of the Party

M/s ADANI POWER LIMITED

Village- Raikheda, Block- Tilda Raipur 493225

Chhattisgarh

Report No.

: VTL/A/2306240002/B

7.8 F-02 Format No Party Reference No : NIL

: 30/06/2023 Report Date

Period of Analysis : 24/06/2023-30/06/2023

Receipt Date : 24/06/2023

Sample Description

: AMBIENT AIR QUALITY MONITORING

General Information:-

Sampling Location Near Doosan Sample Collected By VTL Team Sampling Equipment used RDS/FPS Instrument Code VTL/RDS/FPS/02

Coordinates

Meteorological condition during monitoring Clear Sky

Date of Monitoring 20/06/2023 To 21/06/2023 Time of Monitoring 10:30 TO 10:30 Hrs. Ambient Temperature (°C) Min. 26°C Max. 30°C **Surrounding Activity**

: Human, Vehicular & Other Act. Scope of Monitoring Regulatory Requirment

Method of Sampling IS:5182

Sampling Duration : 24 Hrs.

Parameter Required As per work order

S.No.	Parameters	Test Method	Results	Units	NAAQS 2009
1	Carbon Monoxide (as CO)	Lab SOP no. VTL/STP/02:2022, STP-08	0.32	mg/m³	4
2	Suspended Particulate Matter (as SPM)	IS:5182 (P-4) :1999, RA,2014	196.76	µg/m³	
3	Mercury (as Hg)	Methods of air sampling and analysis,3rd ed.,1988, Method No.317	*BLQ (**LOQ 0.5)	hā/w _a	-

^{*}BLQ-Below Limit Of Quantification, **LOQ-Limit Of Quantification

***End of Report







RK Yadav Lab Incharge **Authorized Signatory**

Page No. 1/1







Sample Number: VTL/AA/03

M/s ADANI POWER LIMITED

: VTL/A/2306240003/A Report No.

Village- Raikheda, Block- Tilda Raipur 493225

Format No 7.8 F-02 Party Reference No ; NIL

Chhattisgarh

; 30/06/2023 Report Date

Name & Address of the Party

: 24/06/2023-30/06/2023 Period of Analysis

Receipt Date

: 24/06/2023

Sample Description : AMBIENT AIR QUALITY MONITORING

General Information:-

Sampling Location : Near STP Sample Collected By VTL Team Sampling Equipment used RDS/FPS Instrument Code VTL/RDS/FPS/03

Coordinates

Meteorological condition during monitoring Clear Sky

Date of Monitoring 20/06/2023 To 21/06/2023 Time of Monitoring 11:00 TO 11:00 Hrs. Ambient Temperature (°C) Min. 26°C Max. 30°C

Surrounding Activity Human, Vehicular & Other Act. Scope of Monitoring Regulatory Requirment

Method of Sampling IS:5182 Sampling Duration 24 Hrs.

Parameter Required As per work order

S.No.	Parameters	Test Method	Results	Units	NAAQS 2009
1	Particulate Matter (as PM10)	IS:5182 (P- 23)-2006, RA. 2017	64.59	µg/m³	100
2	Particulate Matter (as PM2.5)	IS:5182 (P- 24)-2019	30.93	hā/w ₃	60
3	Nitrogen Dioxide (as NO2)	IS:5182 (P- 6)-2006, RA.2018	17.64	µg/m³	80
4	Sulphur Dioxide (as SO2)	IS:5182 (P- 2)-2001, RA. 2018	11,29	μg/m³	80
5	Benzene (as C6H6)	IS 5182 (P-11)-2008, RA.2017	*BLQ (**LOQ 1.0)	µg/m³	5
6	Ammonia (as NH3)	Methods of air sampling and analysis,3rd ed.,1988, Method No. 401	*BLQ (**LOQ 2.0)	μg/m³	400
7	Ozone (as O3)	IS 5182 (P-9):1974, RA.2019	*BLQ (**LOQ 4.0)	μg/m³	180
8	Lead (as Pb)	IS 5182 (P-22) : 2004, RA.2019	*BLQ (**LOQ 0.02)	µg/m³	1
9	Arsenic (as As)	Methods of air sampling and analysis,3rd ed.,1988, Method No.302	*BLQ (**LOQ 0.15)	ng/m³	6
10	Nickel (as Ni)	USEPA compendium IO-3.2,1999	*BLQ (**LOQ	ng/m³	20







RK Yadav Lab Incharge **Authorized Signatory**



Page No. 1/2











Sample Number :

VTL/AA/03

Report No.

: VTL/A/2306240003/A

S.No.	Parameters	Test Method	Results	Units	NAAQS 2009
10			5.0)		
11	Benzo (alpha) Pyrene-Particulate Phase Only	IS:5182 (P-12):2004, RA.2019	*BLQ (**LOQ 0.2)	ng/m³	1

^{*}BLQ-Below Limit Of Quantification, **LOQ-Limit Of Quantification

End of Report









RK Yadav Lab Incharge **Authorized Signatory**



Page No. 2/2



Sample Number : VTL/AA/03

M/s ADANI POWER LIMITED

Village- Raikheda, Block- Tilda Raipur 493225

Chhattisgarh

Name & Address of the Party

Sample Description

: VTL/A/2306240003/B Report No.

. 7.8 F-02 Format No Party Reference No : NIL

: 30/06/2023 Report Date

Period of Analysis : 24/06/2023-30/06/2023

: 24/06/2023

Receipt Date : AMBIENT AIR QUALITY MONITORING

General Information:-

Sampling Location Near STP Sample Collected By VTL Team Sampling Equipment used RDS/FPS

Instrument Code VTL/RDS/FPS/03

Coordinates

Meteorological condition during monitoring Clear Sky

Date of Monitoring 20/06/2023 To 21/06/2023 Time of Monitoring 11:00 TO 11:00 Hrs. Ambient Temperature (°C) Min. 26°C Max. 30°C

Surrounding Activity : Human, Vehicular & Other Act.

Scope of Monitoring : Regulatory Requirment

Method of Sampling IS:5182 Sampling Duration : 24 Hrs.

Parameter Required : As per work order

S.No.	Parameters	Test Method	Results	Units	NAAQS 2009
1	Carbon Monoxide (as CO)	Lab SOP no. VTL/STP/02:2022, STP-08	0.96	mg/m³	4
2	Suspended Particulate Matter (as SPM)	IS:5182 (P- 4) :1999, RA.2014	233.60	µg/m³	_
3	Mercury (as Hg)	Methods of air sampling and analysis,3rd ed.,1988, Method No.317	*BLQ (**LOQ 0.5)	hā/w _a	**

^{*}BLQ-Below Limit Of Quantification, **LOQ-Limit Of Quantification

***End of Report**







RK Yadav Lab Incharge Authorized Signatory

Page No. 1/1

Approved & Certified EPA 1986 Recognised, ISO:9001 and OHSAS:45001 Certified

SC-40, 3rd Floor, Narayan Vihar S, Ajmer Road, Jaipur Raj. 302020









Sample Number :

VTL/AA/04

M/s ADANI POWER LIMITED

Village- Raikheda, Block- Tilda Raipur 493225

Chhattisgarh

Report No.

: VTL/A/2306240004/A

Format No

. 7.8 F-02

Report Date

Party Reference No : NIL : 30/06/2023

Period of Analysis

: 24/06/2023-30/06/2023

Receipt Date

: 24/06/2023

Sample Description

Name & Address of the Party

: AMBIENT AIR QUALITY MONITORING

General Information:-

Sampling Location

: Village - Chicholi (Sunil Joshi Home)

Sample Collected By

VTL Team RDS/FPS

Sampling Equipment used Instrument Code

VTL/RDS/FPS/01

Clear Sky

Coordinates

Meteorological condition during monitoring

Date of Monitoring

21/06/2023 To 22/06/2023

Time of Monitoring

11:00 TO 11:00 Hrs.

Ambient Temperature (°C)

Min. 26°C Max. 30°C

Surrounding Activity

Human, Vehicular & Other Act.

Scope of Monitoring

Regulatory Requirment IS:5182

Method of Sampling Sampling Duration

24 Hrs.

Parameter Required

As per work order

S.No.	Parameters	Test Method	Results	Units	NAAQS 2009
1	Particulate Matter (as PM10)	IS:5182 (P- 23)-2006, RA. 2017	56.64	µg/m³	100
2	Particulate Matter (as PM2.5)	IS:5182 (P- 24)-2019	22.18	μg/m³	60
3	Nitrogen Dioxide (as NO2)	IS:5182 (P- 6)-2006, RA.2018	8.76	µg/m³	80
4	Sulphur Dioxide (as SO2)	IS:5182 (P- 2)-2001, RA. 2018	6.45	μg/m³	80
5	Benzene (as C6H6)	IS 5182 (P-11)-2006, RA 2017	*BLQ (**LOQ 1.0)	µg/m³	5
3	Ammonia (as NH3)	Methods of air sampling and analysis,3rd ed.,1988, Method No. 401	*BLQ (**LOQ 2.0)	µg/m³	400
7	Ozone (as O3)	IS 5182 (P-9):1974, RA.2019	*BLQ (**LOQ 4.0)	µg/m³	180
3	Lead (as Pb)	IS 5182 (P-22) : 2004, RA.2019	*BLQ (**LOQ 0.02)	µg/m³	1
9	Arsenic (as As)	Methods of air sampling and analysis,3rd ed.,1988, Method No.302	*BLQ (**LOQ 0.15)	ng/m³	6
10	Nickel (as Ni)	USEPA compendium IO-3.2,1999	*BLQ (**LOQ	ng/m³	20







RK Yaday Lab Incharge Authorized Signatory



Page No. 1/2

EPA 1986 Recognised, ISO:9001 and OHSAS:45001 Certified

SC-40, 3rd Floor, Narayan Vihar 5, Ajmer Road, Jaipur Raj. 302020

9929108691, 9810205356, 8005707098, 9549956601

2 0141-2954638

bd@vibranttechnolab.com









Sample Number :

VTL/AA/04

Report No.

; VTL/A/2306240004/A

S.No.	Parameters	Test Method	Results	Units	NAAQS 2009
10			5.0)		
I	Benzo (alpha) Pyrene-Particulate Phase Only	IS:5182 (P-12):2004, RA.2019	*BLQ (**LOQ 0.2)	ng/m³	1

^{*}BLQ-Below Limit Of Quantification, **LOQ-Limit Of Quantification

End of Report









RK Yadav Lab Incharge Authorized Signatory



Page No. 2/2





Sample Number : VTL/AA/04

: VTL/A/2306240004/B Report No.

7.8 F-02

M/s ADANI POWER LIMITED Format No

Village- Raikheda, Block- Tilda Raipur 493225

Party Reference No ; NIL

Chhattisgarh Name & Address of the Party

: 30/06/2023 Report Date

Period of Analysis ; 24/06/2023-30/06/2023 Receipt Date : 24/06/2023

Sample Description : AMBIENT AIR QUALITY MONITORING

General Information:-

Sampling Location : Village - Chicholi (Sunil Joshi Home)

Sample Collected By VTL Team Sampling Equipment used RDS/FPS Instrument Code VTL/RDS/FPS/01

Coordinates

Meteorological condition during monitoring Clear Sky

Date of Monitoring 21/06/2023 To 22/06/2023 Time of Monitoring 11:00 TO 11:00 Hrs. Ambient Temperature (°C) Min. 26°C Max. 30°C **Surrounding Activity**

: Human, Vehicular & Other Act. Scope of Monitoring Regulatory Requirment

Method of Sampling IS:5182 Sampling Duration 24 Hrs.

Parameter Required As per work order

S.No.	Parameters	Test Method	Results	Units	NAAQS 2009
1	Carbon Monoxide (as CO)	Lab SOP no. VTL/STP/02:2022, STP-08	*BLQ (**LOQ 0.2)	mg/m³	4
2	Suspended Particulate Matter (as SPM)	IS:5182 (P-4):1999, RA.2014	160.21	μg/m³	-
3	Mercury (as Hg)	Methods of air sampling and analysis,3rd ed.,1988, Method No.317	*BLQ (**LOQ 0.5)	µg/m³	-

^{*}BLQ-Below Limit Of Quantification, **LOQ-Limit Of Quantification

End of Report







RK Yadav Lab Incharge **Authorized Signatory**

Page No. 1/1





Sample Number:

VTL/AA/05

M/s ADANI POWER LIMITED

Village- Raikheda, Block- Tilda Raipur 493225

Chhattisgarh

Report No.

: VTL/A/2306240005/A

: 7.8 F-02 Format No

Party Reference No : NIL

Report Date : 30/06/2023

Period of Analysis ; 24/06/2023-30/06/2023 **Receipt Date** : 24/06/2023

Sample Description

Name & Address of the Party

: AMBIENT AIR QUALITY MONITORING

General Information:-

Sampling Duration

Sampling Location : Village - Raikheda(Jitendra Home)

Sample Collected By VTL Team Sampling Equipment used RDS/FPS

Instrument Code VTL/RDS/FPS/02

Coordinates

Meteorological condition during monitoring Clear Sky

Date of Monitoring 21/06/2023 To 22/06/2023 Time of Monitoring 11:30 TO 11:30 Hrs. Ambient Temperature (°C) Min. 26°C Max. 30°C Surrounding Activity Human, Vehicular & Other Act.

Scope of Monitoring Regulatory Requirment Method of Sampling IS:5182

Parameter Required As per work order

S.No.	Parameters	Test Method	Results	Units	NAAQS 2009
1	Particulate Matter (as PM10)	IS:5182 (P- 23)-2006, RA. 2017	53.19	μg/m³	100
2	Particulate Matter (as PM2.5)	IS:5182 (P- 24)-2019	24.58	μg/m³	60
3	Nitrogen Dioxide (as NO2)	IS:5182 (P- 6)-2006, RA.2018	10.07	µg/m³	80
4	Sulphur Dioxide (as SO2)	IS:5182 (P- 2)-2001, RA 2018	7.13	μg/m³	80
5	Benzene (as C6H6)	IS 5182 (P-11)-2006, RA.2017	*BLQ (**LOQ 1.0)	hg/w ₃	5
6	Ammonia (as NH3)	Methods of air sampling and analysis,3rd ed.,1988, Method No. 401	*BLO (**LOQ 2.0)	hā/w²	400
7	Ozone (as O3)	IS 5182 (P-9):1974, RA.2019	*BLQ (**LOQ 4.0)	µg/m³	180
8	Lead (as Pb)	IS 5182 (P-22) : 2004, RA 2019	*BLQ (**LOQ 0.02)	hā/w ₃	1
9	Arsenic (as As)	Methods of air sampling and analysis,3rd ed.,1988, Method No.302	*BLQ (**LOQ 0.15)	ng/m³	6
10	Nickel (as Ni)	USEPA compendium IO-3.2,1999	*BLQ (**LOO	ng/m³	20

: 24 Hrs.







RK Yadav Lab Incharge Authorized Signatory



Page No. 1/2

Approved a Certified PPA 1986 Recognised, ISO:9001 and OHSAS:45001 Certified



SC-40, 3rd Floor, Narayan Vihar S, Ajmer Road, Jaipur Raj. 302020







Sample Number :

VTL/AA/05

M/s ADANI POWER LIMITED

Village- Raikheda, Block- Tilda Raipur 493225

Chhattisgarh

Report No.

: VTL/A/2306240005/B

Format No

: 7.8 F-02 Party Reference No ; NIL

Report Date

Receipt Date

: 30/06/2023

: 24/06/2023

Period of Analysis

: 24/06/2023-30/06/2023

Sample Description

Name & Address of the Party

: AMBIENT AIR QUALITY MONITORING

General Information:-

Sampling Location

: Village - Raikheda(Jitendra Home)

Sample Collected By

VTL Team

Sampling Equipment used

RDS/FPS

Instrument Code

VTL/RDS/FPS/02

Coordinates

Meteorological condition during monitoring

Clear Sky

Date of Monitoring Time of Monitoring 21/06/2023 To 22/06/2023

Ambient Temperature (°C)

11:30 TO 11:30 Hrs. Min. 26°C Max. 30°C

Surrounding Activity

: Human, Vehicular & Other Act.

Scope of Monitoring

: Regulatory Requirment

Method of Sampling

: IS:5182

Sampling Duration Parameter Required

: 24 Hrs. : As per work order

S.No.	Parameters	Test Method	Results	Units	NAAQS 2009
1	Carbon Monoxide (as CO)	Lab SOP no. VTL/STP/02:2022, STP-08	*BLQ (**LOQ 0.2)	mg/m³	4
2	Suspended Particulate Matter (as SPM)	IS:5182 (P- 4) :1999, RA.2014	155,34	μg/m³	-
3	Mercury (as Hg)	Methods of air sampling and analysis,3rd ed.,1988, Method No.317	*BLQ (**LOQ 0.5)	hā/w²	-

^{*}BLQ-Below Limit Of Quantification, **LOQ-Limit Of Quantification

End of Report





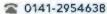


RK Yadav Lab Incharge

Authorized Signatory

Page No. 1/1

Approved & Certified PPA 1986 Recognised, ISO:9001 and OHSAS:45001 Certified







Sample Number : VTL/AA/06

M/s ADANI POWER LIMITED

Village-Raikheda, Block-Tilda Raipur 493225

Chhattisgarh

: VTL/A/2306240006/A Report No.

7.8 F-02 Format No Party Reference No ; NIL

: 30/06/2023 Report Date

Period of Analysis : 24/06/2023-30/06/2023

Receipt Date : 24/06/2023

Name & Address of the Party ;

Sample Description : AMBIENT AIR QUALITY MONITORING

General Information:-

Sampling Location Village - Gaitara Sample Collected By VTL Team Sampling Equipment used RDS/FPS Instrument Code VTL/RDS/FPS/03

Coordinates

Meteorological condition during monitoring Clear Sky

Date of Monitoring 21/06/2023 To 22/06/2023 Time of Monitoring 12:00 TO 12:00 Hrs. Ambient Temperature (°C) Min. 26°C Max. 30°C

Surrounding Activity Human, Vehicular & Other Act.

Scope of Monitoring Regulatory Requirment

Method of Sampling IS:5182 Sampling Duration 24 Hrs.

Parameter Required As per work order

S.No.	Parameters	Test Method	Results	Units	NAAQS 2009
1	Particulate Matter (as PM10)	IS:5182 (P- 23)-2006, RA. 2017	52.06	µg/m³	100
2	Particulate Matter (as PM2.5)	IS:5182 (P- 24)-2019	28.15	hâ\w _a	60
3	Nitrogen Dioxide (as NO2)	IS:5182 (P- 6)-2006, RA 2018	11.43	μg/m³	80
-	Sulphur Dioxide (as SO2)	IS:5182 (P- 2)-2001, RA, 2018	9.88	µg/m³	80
5	Benzene (as C6H6)	IS 5182 (P-11)-2006, RA.2017	*BLQ (**LOQ 1.0)	µg/m³	5
j	Ammonia (as NH3)	Methods of air sampling and analysis,3rd ed.,1988, Method No. 401	*BLQ (**LOQ 2.0)	µg/m³	400
7	Ozone (as O3)	IS 5182 (P-9):1974, RA.2019	*BLQ (**LOQ 4.0)	μg/m³	180
3	Lead (as Pb)	IS 5182 (P-22) : 2004, RA.2019	*BLQ (**LOQ 0.02)	µg/m³	1
9	Arsenic (as As)	Methods of air sampling and analysis,3rd ed.,1988, Method No.302	*BLQ (**LOQ 0.15)	ng/m³	6
10	Nickel (as Ni)	USEPA compendium IO-3.2,1999	*BLQ (**LOQ	ng/m³	20







RK Yadav Lab Incharge Authorized Signatory



Page No. 1/2

Approved & Certified EPA 1986 Recognised, ISO:9001 and OHSAS:45001 Certified



SC-40, 3rd Floor, Narayan Vihar S, Ajmer Road, Jaipur Raj. 302020









Sample Number :

VTL/AA/06

M/s ADANI POWER LIMITED

Village- Raikheda, Block- Tilda Raipur 493225

Chhattisgarh

Name & Address of the Party

Report No.

: VTL/A/2306240006/A

Format No

Party Reference No : NIL

Report Date : 30/06/2023

: 24/06/2023-30/06/2023

Period of Analysis Receipt Date

: 24/06/2023

7.8 F-02

Sample Description

: AMBIENT AIR QUALITY MONITORING

General Information:-

Sampling Location

Sample Collected By

Sampling Equipment used

Instrument Code

Coordinates

Meteorological condition during monitoring

Date of Monitoring

Time of Monitoring

Ambient Temperature (°C)

Surrounding Activity

Scope of Monitoring Method of Sampling

Sampling Duration Parameter Required : Village - Gaitara

VTL Team

RDS/FPS

VTL/RDS/FPS/03

Clear Sky 21/06/2023 To 22/06/2023

12:00 TO 12:00 Hrs.

Min. 26°C Max. 30°C

: Human, Vehicular & Other Act. : Regulatory Requirment

IS:5182

: 24 Hrs.

: As per work order

S.No.	Parameters	Test Method	Results	Units	NAAQS 2009
1	Particulate Matter (as PM10)	IS:5182 (P- 23)-2006, RA. 2017	52.06	µg/m³	100
2	Particulate Matter (as PM2.5)	IS:5182 (P- 24)-2019	28.15	μg/m³	60
3	Nitrogen Dioxide (as NO2)	IS:5182 (P- 6)-2006, RA.2018	11.43	µg/m³	80
4	Sulphur Dioxide (as SO2)	IS:5182 (P- 2)-2001, RA. 2018	9.88	μg/m³	80
5	Benzene (as C6H6)	IS 5182 (P-11)-2006, RA 2017	*BLQ (**LOQ 1.0)	hā/w _a	5
3	Ammonia (as NH3)	Methods of air sampling and analysis,3rd ed.,1988, Method No. 401	*BLQ (**LOQ 2.0)	hā\w ₂	400
7	Ozone (as O3)	IS 5182 (P-9):1974, RA.2019	*BLQ (**LOQ 4.0)	µg/m*	180
В	Lead (as Pb)	IS 5182 (P-22) : 2004, RA.2019	*BLQ (**LOQ 0.02)	µg/m³	1
9	Arsenic (as As)	Methods of air sampling and analysis,3rd ed.,1988, Method No.302	*BLQ (**LOQ 0.15)	ng/m³	6
10	Nickel (as Ni)	USEPA compendium IO-3.2,1999	*BLQ (**LOQ	ng/m³	20








ŔK Yadav Lab Incharge Authorized Signatory



Page No. 1/2











Sample Number:

VTL/AA/06

M/s ADANI POWER LIMITED

Report No. Format No

: VTL/A/2306240006/B

Village- Raikheda, Block- Tilda Raipur 493225

Party Reference No ; NIL

: 7.8 F-02

Chhattisgarh

Report Date

: 30/06/2023

Period of Analysis Receipt Date

: 24/06/2023-30/06/2023 : 24/06/2023

Sample Description

: AMBIENT AIR QUALITY MONITORING

General Information:-

Sampling Location

Village - Gaitara

Sample Collected By

VTL Team

Sampling Equipment used

RDS/FPS

Instrument Code

VTL/RDS/FPS/03

Coordinates

Name & Address of the Party

Meteorological condition during monitoring

Clear Sky

Date of Monitoring

21/06/2023 To 22/06/2023

Time of Monitoring

12:00 TO 12:00 Hrs.

Ambient Temperature (°C)

Min. 26°C Max. 30°C

Surrounding Activity

Human, Vehicular & Other Act. Regulatory Requirment

Scope of Monitoring Method of Sampling

: IS:5182

Sampling Duration

24 Hrs.

Parameter Required

: As per work order

S.No.	Parameters	Test Method	Results	Units	NAAQS 2009
1	Carbon Monoxide (as CO)	Lab SOP no. VTL/STP/02:2022, STP-08	*BLQ (**LOQ 0.2)	mg/m³	4
2	Suspended Particulate Matter (as SPM)	IS:5182 (P- 4) :1999, RA 2014	160.82	µg/m³	-
3	Mercury (as Hg)	Methods of air sampling and analysis,3rd ed.,1988, Method No.317	*BLQ (**LOQ 0.5)	µg/m³	_

^{*}BLQ-Below Limit Of Quantification, **LOQ-Limit Of Quantification







RK Yadav Lab Incharge Authorized Signatory

Page No. 1/1



[&]quot;"End of Report"





Sample Number :

VTL/AA/07

M/s ADANI POWER LIMITED

Village- Raikheda, Block- Tilda Raipur 493225

Chhattisgarh

Report No.

: VTL/A/2306240007/A

Format No

7.8 F-02

Party Reference No : NIL

Report Date

: 30/06/2023 : 24/06/2023-30/06/2023

Period of Analysis Receipt Date

: 24/06/2023

Sample Description

: AMBIENT AIR QUALITY MONITORING

General Information:-

Sampling Location

Village - Mura (Near Petrol Pump)

Sample Collected By

VTL Team

Sampling Equipment used

RDS/FPS

Instrument Code

VTL/RDS/FPS/04

Coordinates

Name & Address of the Party

Meteorological condition during monitoring

Clear Sky

21/06/2023 To 22/06/2023

Date of Monitoring Time of Monitoring

12:30 TO 12:30 Hrs.

Ambient Temperature (°C)

Min. 26°C Max. 30°C

Surrounding Activity

Human, Vehicular & Other Act.

Scope of Monitoring

Regulatory Requirment

Method of Sampling Sampling Duration

IS:5182 : 24 Hrs.

Parameter Required

: As per work order

S.No.	Parameters	Test Method	Results	Units	NAAQS 2009
1	Particulate Matter (as PM10)	IS:5182 (P- 23)-2006, RA. 2017	55.72	μg/m³	100
2	Particulate Matter (as PM2.5)	IS:5182 (P- 24)-2019	23.33	µg/m³	60
3	Nitrogen Dioxide (as NO2)	IS:5182 (P- 6)-2006, RA.2018	13.58	μg/m³	80
4	Sulphur Dioxide (as SO2)	IS:5182 (P- 2)-2001, RA. 2018	8.49	µg/m³	80
5	Benzene (as C6H6)	IS 5182 (P-11)-2006, RA 2017	*BLQ (**LOQ 1.0)	μg/m³	5
3	Ammonia (as NH3)	Methods of air sampling and analysis,3rd ed.,1988, Method No. 401	*BLQ (**LOQ 2.0)	µg/m³	400
7	Ozone (as O3)	IS 5182 (P-9):1974, RA.2019	*BLQ (**LOQ 4.0)	µg/m³	180
В	Lead (as Pb)	IS 5182 (P-22) : 2004, RA.2019	*BLQ (***LOQ 0.02)	µg/m³	1
9	Arsenic (as As)	Methods of air sampling and analysis,3rd ed.,1988, Method No.302	*BLQ (**LOQ 0.15)	ng/m³	6
10	Nickel (as Ni)	USEPA compendium IO-3.2,1999	*BLQ (**LOQ	ng/m³	20



Checked by



RK Yadav Lab Incharge Authorized Signatory



Page No. 1/2



Sample Number :

VTL/AA/07

M/s ADANI POWER LIMITED

Village- Raikheda, Block- Tilda Raipur 493225 Chhattisgarh

Report No.

: VTL/A/2306240007/B

Format No 7.8 F-02

Party Reference No : NIL

Report Date Period of Analysis

: 30/06/2023 : 24/06/2023-30/06/2023

Receipt Date

: 24/06/2023

Sample Description

: AMBIENT AIR QUALITY MONITORING

General Information:-

Sampling Location

Village - Mura (Near Petrol Pump) VTL Team

Sample Collected By Sampling Equipment used

RDS/FPS

Clear Sky

Instrument Code

VTL/RDS/FPS/04

Coordinates

Name & Address of the Party

Meteorological condition during monitoring

Date of Monitoring

21/06/2023 To 22/06/2023 12:30 TO 12:30 Hrs.

Time of Monitoring Ambient Temperature (°C)

Min. 26°C Max. 30°C

Surrounding Activity

Human, Vehicular & Other Act.

Scope of Monitoring Method of Sampling

Regulatory Requirment IS:5182

Sampling Duration

24 Hrs.

Parameter Required

: As per work order

S.No.	Parameters	Test Method	Results	Units	NAAQS 2009
1	Carbon Monoxide (as CO)	Lab SOP no. VTL/STP/02:2022, STP-08	*BLQ (**LOQ 0.2)	mg/m³	4
2	Suspended Particulate Matter (as SPM)	IS:5182 (P-4):1999, RA.2014	151.51	µg/m³	-
3	Mercury (as Hg)	Methods of air sampling and analysis,3rd ed.,1988, Method No.317	*BLQ (**LOQ 0.5)	μg/m³	

^{*}BLQ-Below Limit Of Quantification, **LOQ-Limit Of Quantification







RK Yadav

Lab Incharge

Authorized Signator

Page No. 1/1

Approved & Certified EPA 1986 Recognised, ISO:9001 and OHSAS:45001 Certified



^{***}End of Report***



Sample Number:

VTL/FA/01

Name & Address of the Party:

M/s ADANI POWER LIMITED

Village- Raikheda, Block- Tilda Raipur

493225, Chhattisgarh

Sampling Description:

FLY ASH

Report No.:

VTL/FA/2:306240001/B

Format No.:

7.8 F-01

Party Reference No.:

NIL

Report Date: Receipt Date: 30/06/2023 24-30/06/2:023

Sampling Date:

20/06/2023

TEST RESULTS

No.	Parameter	Result
	Arsenic as As (mg/kg)	0.30
	Lead as Pb (mg/kg)	0.93
	Mercury as Hg (mg/kg)	0.47
	Chromium as Cr (mg/kg)	0.73

Lab Incharge **RK Yadav**

(Authorized Signatory)



Sample Number:

Sampling Description:

VTL/BA/01

Name & Address of the Party:

M/s ADANI POWER LIMITED

Village- Raikheda, Block- Tilda Raipur

493225, Chhattisgarh

BOTTOM ASH

Report No.:

VTL/BA/2306240001/B

Format No.:

7.8 F-01

Party Reference No.:

NIL

Report Date: Receipt Date:

30/06/2023

Sampling Date:

24-30/06/2023 20/06/2023

TEST RESULTS

S. No.	Parameter	
1.	Arsenic as As (mg/kg)	Result
2.	Lead as Pb (mg/kg)	0.32
	Mercury as Hg (mg/kg)	5.61
		0.52
4.	Chromium as Cr (mg/kg)	3.31

(Checked By)

Lab Incharge

RK Yadav

(Authorized Signatory)-

Approved & Certified EPA 1986 Recognised, ISO:9001 and OHSAS:45001 Certified



Name & Address of the Party:

Sampling Description:

VTL/PA/01

POND ASH

M/s ADANI POWER LIMITED

Village- Raikheda, Block- Tilda Raipur

493225, Chhattisgarh

Report No.: Format No.:

VTL/PA/2306240001/B

7.8 F-01

Party Reference No.:

Report Date:

NIL

Receipt Date:

30/06/2023

Sampling Date:

24-30/06/2023 20/06/2023

TEST RESULTS

No.	Parameter	
1.	Arsenic as As (mg/kg)	Result
2.	Lead as Pb (mg/kg)	0.27
3.	Mercury as Hg (mg/kg)	5.10
4.	Chromium as Cr (mg/kg)	0.48
	(6)	2.98

(Checked By)

Lab Incharge **RK Yadav**

(Authorized Signatory)





Sample Number: VTL/S/01

Name & Address of the Party : M/s ADANI POWER LIMITED

Village-Raikheda, Block-Tilda Raipur 493225

ESP

OK

Chhattisgarh

: VTL/S/2306240001/A Report No.

Format No · 7.8 F-03 Party Reference No : NIL

Report Date : 30/06/2023

: 24/06/2023-30/06/2023 Period of Analysis

Receipt Date : 24/06/2023

Sample Description

: Stack Emission Monitoring

General Information:-

Stack attached to

Sampling condition

Sampling Location Stack Unit-I VTL Team Sample Collected By 21/06/2023 Date of Sampling

Sampling duration (Minutes) 33 min. (11:00 to 11:33 hrs.)

Make of stack MS Diameter of stack(m) 7.5 m Height of stack(m) 275 m Instrument calibration status Calibrated Meteorological Condition Clear Sky Ambient Temperature - Ta (°C) : 38°C Temperature of Stack Gases - Ts (°C) : 128°c Velocity of Stack Gases (m/sec.) : 21.43 Flow rate of PM (LPM) : 30 Flow rate of Gas (LPM) 2.0

Protocol used : IS 11255 & USEPA

S.No.	Parameters Parameters	Test Method	Results	Units	Limits
1	Particulate Matter (PM)	IS: 11255 (P-1) : 1985, RA 2019	38.08	mg/Nm3	50
2	Sulphur Dioxide (\$O2)	IS: 11255(P-2): 1985, RA.2019	1064.29	mg/Nm3	
3	Oxide of Nitrogen (NO2)	IS-11255 (P-7), RA 2017	270.35	mg/Nm3	
4	Mercury (Hg)	USEPA 29: 1996	*BLQ(**LOQ-0. 001)	mg/Nm3	-

*BLQ= Below Limit Of Quantification, **LOQ= Limit Of Quantification

End of Report



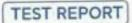




RK Yadav Lab Incharge Authorized Signatory



Page No. 1/1







Sample Number : VTL/S/02

Name & Address of the Party : M/s ADANI POWER LIMITED

Village- Raikheda, Block- Tilda Raipur 493225

Chhattisgarh

: VTL/S/2306240002/A Report No.

Format No : 7.8 F-03 Party Reference No : NIL

Report Date : 30/06/2023

Period of Analysis : 24/06/2023-30/06/2023

Receipt Date : 24/06/2023

Sample Description : Stack Emission Monitoring

General Information:-

Sampling Location Stack Unit-II VTL Team Sample Collected By **Date of Sampling** 21/06/2023

Sampling duration (Minutes) 33 min. (13:00 to 13:33 hrs.)

Stack attached to ESP Make of stack MS Diameter of stack(m) 7.5 m Height of stack(m) 275 m Instrument calibration status Calibrated Meteorological Condition Clear Sky Ambient Temperature - Ta (°C) 39°C Temperature of Stack Gases - Ts (°C) 137°c Velocity of Stack Gases (m/sec.) : 21.67 Flow rate of PM (LPM) : 30 Flow rate of Gas (LPM) 2.0 Sampling condition OK

Protocol used IS 11255 & USEPA

S.No.	Parameters	Test Method	Results	Units	Limits
1	Particulate Matter (PM)	IS: 11255 (P-1): 1985, RA 2019	41.99	mg/Nm3	50
2	Sulphur Dioxide (SO2)	IS: 11255(P- 2): 1985, RA.2019	1118.29	mg/Nm3	
3	Oxide of Nitrogen (NO2)	IS-11255 (P-7), RA 2017	286.93	mg/Nm3	
4	Mercury (Hg)	USEPA 29: 1996	*BLQ(**LOQ-0. 001)	mg/Nm3	

*BLQ= Below Limit Of Quantification, **LOQ= Limit Of Quantification

End of Report








RK Yadav Lab Incharge Authorized Signatory



Page No. 1/1

Approved & Certified EPA 1986 Recognised, ISO:9001 and OHSAS:45001 Certified



9 SC-40, 3rd Floor, Narayan Vihar S, Ajmer Road, Jaipur Raj. 302020













Sample Number : VTL/AN/01

Sample Description

Scope of Monitoring

: M/s ADANI POWER LIMITED Name & Address of the Party

Village- Raikheda, Block- Tilda Raipur 493225

: Ambient Noise Level Monitoring

Chhattisgarh

: VTL/N/2306240001/A Report No.

Calibrated

7.8 F-02 Format No

Party Reference No ; NIL

: 30/06/2023 Report Date Receipt Date : 24/06/2023

Sampling Duration : 24 Hrs.

Sample Collected : VTL Team

Calibration Status

Instrument

Protocol Used : IS 9989

Instrument Used : SLM

General Information:-

Sampling Location Near Gate No. -1 Instrument Code VTL/\$LM/01 Meteorological condition during monitoring Clear Sky

: Regulatory Requirment

20/06/2023 To 21/06/2023 Date of Monitoring Time of Monitoring 06:00 TO 06:00 Hrs. Ambient Temperature (°C) Min. 26°C Max. 30°C

Surrounding Activity Human, Vehicular & Other Act.

Parameter Required As per work order

S.No.	Test Parameters	Protocol	Test Result dB(A)	
			Day Time	Night Time
1	Leq	IS 9989 - 1981 RA:2020	53.4	51.3

Ambient Noise Quality Standards as per Noise Pollution (Regulation and Control) Rules, 2000

Area Code	Category of Area/Zone	e Limits in dB(A	
		Day Time	Night Time
A	Industrial area	75	70
В	Commercial area	65	55
С	Residential area	55	45
D	Silence Zone	50	40

^{1.} Day Time is from 6.00 AM to 10.00 PM.

Note: Mixed categories of areas be declared as one of the four above mentioned categories by the competent Authority and the corresponding standards shall apply

End of Report



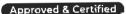




RK Yadav Lab Incharge **Authorized Signato**



Page No. 1/1





^{2.} Night Time is reckoned between 10.00 PM to 6.00 AM.

^{3.} Silence Zone is defined as an area up to 100 m around premises of Hospitals, Educational and Courts. Use of vehicle horn, Loudspeaker and bursting of crackers is banned in these zones.





Sample Number : VTL/AN/02

Sample Description

Scope of Monitoring

Protocol Used

instrument Used

Name & Address of the Party ; Ms ADANI POWER LIMITED

Village- Raikheda, Block- Tilda Raipur 493225

Chhattisgarh

: IS 9989

: SLM

: VTL/N/2306240002/A Report No.

Format No 7.8 F-02 Party Reference No.

: NIL Report Date : 30/06/2023

Receipt Date ; 24/06/2023

Sampling Duration : 24 Hrs.

Sample Collected : VTL Team

Instrument Calibrated **Calibration Status**

: Regulatory Requirment

: Ambient Noise Level Monitoring

General Information:-

Sampling Location Field Hostel Instrument Code VTL/SLM/02 Meteorological condition during monitoring Clear Sky

Date of Monitoring 20/06/2023 To 21/06/2023 Time of Monitoring 06:00 TO 06:00 Hrs. Ambient Temperature (°C) Min. 26°C Max. 30°C

Surrounding Activity Human, Vehicular & Other Act.

Parameter Required As per work order

S.No.	Test Parameters	Protocol	Test Re	sult dB(A)
			Day Time	Night Time
1	Leq	IS 9989 - 1981 RA:2020	52.7	47.3

Ambient Noise Quality Standards as per Noise Pollution (Regulation and Control) Rules, 2000

Area Code	Category of Area/Zone	Limits in dB(A) Leq*	
<u> </u>	45	Day Time	Night Time
A	Industrial area	75	70
В	Commercial area	65	55
С	Residential area	55	45
D	Silence Zone	50	40

1. Day Time is from 6.00 AM to 10.00 PM.

Night Time is reckoned between 10.00 PM to 5.00 AM.

Note: Mixed categories of areas be declared as one of the four above mentioned categories by the competent Authority and the corresponding standards shall apply

End of Report







RX Yadav Lab Incharge **Authorized Signato**



Page No. 1/1

Approved & Certified EPA 1986 Recognised, ISO:9001 and OHSA5:45001 Certified

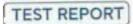


SC-40, 3rd Floor, Narayan Vihar S, Ajmer Road, Jaipur Raj. 302020





^{3.}Silence Zone is defined as an area up to 100 m around premises of Hospitals, Educational and Courts. Use of vehicle horn, Loudspeaker and bursting of crackers is banned in these zones.







Sample Number : VTL/AN/03

: M/s ADANI POWER LIMITED Name & Address of the Party

Village- Raikheda, Block- Tilda Raipur 493225

Chhattisgarh

Report No.

: VTL/N/2306240003/A

7.8 F-02 Format No

Party Reference No : NIL

Report Date

: 30/06/2023

Receipt Date

: 24/08/2023

: 24 Hrs.

Sampling Duration

Sample Collected

Calibration Status

: VTL Team

Instrument

Calibrated

Sample Description

: Ambient Noise Level Monitoring

Scope of Monitoring

: Regulatory Requirment : 15 9989

Protocol Used Instrument Used

: SLM

General Information:-

Sampling Location

Gate No.-2 (Gaitara Gate)

Instrument Code

VTL/\$LM/03

Meteorological condition during monitoring

Clear Sky

Date of Monitoring

20/06/2023 To 21/06/2023

Time of Monitoring

06:00 TO 06:00 Hrs.

Ambient Temperature (°C)

Min. 26°C Max. 30°C

Surrounding Activity

: Human, Vehicular & Other Act.

Parameter Required

As per work order

S.No.	Test Parameters	Protocol	Test Result dB(A)	
		1000000	Day Time	Night Time
1	Leq	IS 9989 - 1981 RA:2020	53.1	46.0

Ambient Noise Quality Standards as per Noise Pollution (Regulation and Control) Rules, 2000

Area Code	Category of Area/Zone	Limits	in d8(A) Leq*
		Day Time	Night Time
Α	Industrial area	75	70
В	Commercial area	65	55
С	Residential area	\$5	45
D	Silence Zone	50	40

^{1.} Day Time is from 6.00 AM to 10.00 PM.

End of Report







RK Yadav Lab Incharge Authorized Signatory



Page No. 1/1







Night Time is reckoned between 10.00 PM to 5.00 AM.

^{3.} Silence Zone is defined as an area up to 100 m around premises of Hospitals, Educational and Courts. Use of vehicle horn, Loudspeaker and bursting of crackers is banned in these zones.

Note: Mixed categories of areas be declared as one of the four above mentioned categories by the competent Authority and the corresponding standards shall apply







Sample Number: VTL/AN/04

Name & Address of the Party : M/s ADANI POWER LIMITED

Village- Raikheda, Block- Tilda Raipur 493225

Chhattisgarh

 VTL/N/2306240004/A Report No.

Format No . 7.8 F-02 Party Reference No : NIL

Report Date : 30/06/2023

Receipt Date : 24/06/2023 Sampling Duration : 24 Hrs.

Sample Collected : VTL Team

Instrument Calibration Status

Calibrated

Sample Description

: Ambient Noise Level Monitoring

Scope of Monitoring Protocol Used

: Regulatory Requirment : IS 9989

Instrument Used

: SLM

General Information:-

Sampling Location

Near Weigh Bridge Instrument Code VTL/SLM/04

Meteorological condition during monitoring

Clear Sky

Date of Monitoring

20/06/2023 To 21/06/2023

Time of Monitoring

06:00 TO 06:00 Hrs.

Ambient Temperature (°C)

Min. 26°C Max. 30°C

Surrounding Activity

Human, Vehicular & Other Act.

Parameter Required As per work order

S.No.	Test Parameters	Protocol	Test Re	sult dB(A)
			Day Time	Night Time
1	Leq	IS 9989 - 1981 RA:2020	61.1	49.3

Ambient Noise Quality Standards as per Noise Pollution (Regulation and Control) Rules, 2000

Area Code	Category of Area/Zone	Limits	in dB(A) Leq*
		Day Time	Night Time
Α	Industrial area	75	70
В	Commercial area	65	55
С	Residential area	55	45
D	Silence Zone	50	40

1. Day Time is from 6.00 AM to 10.00 PM.

2. Night Time is reckoned between 10.00 PM to 6.00 AM.

3.Silence Zone is defined as an area up to 100 m around premises of Hospitals, Educational and Courts. Use of vehicle horn, Loudspeaker and bursting of crackers is banned in these zones.

Note: Mixed categories of areas be declared as one of the four above mentioned categories by the competent Authority and the corresponding standards shall apply

End of Report







RK Yadav Lab Incharge Authorized Signator



Page No. 1/1









Sample Number: VTL/AN/05

Sample Description

Scope of Monitoring

Protocol Used

Instrument Used

: M/s ADANI POWER LIMITED Name & Address of the Party

Village-Raikheda, Block-Tilda Raipur 493225

Chhattisgarh

: IS 9989

: SLM

: VTL/N/2306240005/A Report No.

. 7.8 F-02

Party Reference No : NIL

Report Date : 30/06/2023

Receipt Date : 24/06/2023

Sampling Duration : 24 Hrs.

Sample Collected : VTL Team

Instrument Calibration Status

Format No

- Calibrated

General Information:-

Sampling Location Near Admin Building

: Regulatory Requirment

Instrument Code VTL/SLM/01 Meteorological condition during monitoring Clear Sky

Date of Monitoring 21/06/2023 To 22/06/2023 Time of Monitoring 06:00 TO 06:00 Hrs. Ambient Temperature (°C) Min. 26°C Max. 30°C

: Ambient Noise Level Monitoring

Surrounding Activity Human, Vehicular & Other Act.

Parameter Required As per work order

S.No.	Test Parameters	Protocol	Test Re	sult dB(A)
			Day Time	Night Time
1	Leq	IS 9989 - 1981 RA:2020	55.7	47.1

Ambient Noise Quality Standards as per Noise Pollution (Regulation and Control) Rules, 2000

Area Code	Category of Area/Zone	Limits	in dB(A) Leq*
		Day Time	Night Time
A	Industrial area	75	70
В	Commercial area	65	55
С	Residential area	55	45
D	Silerice Zone	50	40

^{1.} Day Time is from 6.00 AM to 10.00 PM.

Note: Mixed categories of areas be declared as one of the four above mentioned categories by the competent Authority and the corresponding standards shall apply

End of Report







RK Yadav Lab Incharge Authorized Signatory



Page No. 1/1



Approved & Certified EPA 1994 Recognised, ISO:9001 and OHSAS:45001 Certified



SC-40, 3rd Floor, Narayan Vihar S, Ajmer Road, Jaipur Raj. 302020

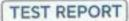






^{2.} Night Time is reckoned between 10.00 PM to 6.00 AM.

^{3.}Silence Zone is defined as an area up to 100 m around premises of Hospitals, Educational and Courts. Use of vehicle horn, Loudspeaker and bursting of crackers is banned in these zones.







Sample Number : VTL/AN/06

Sample Description

Scope of Monitoring

Protocol Used

Instrument Used

: M/s ADANI POWER LIMITED Name & Address of the Party

: Ambient Noise Level Monitoring

Village- Raikheda, Block- Tilda Raipur 493225

Chhattisgarh

: IS 9989

: SLM

: 7.8 F-02 Format No Party Reference No. : NIL

: VTL/N/2306240006/A

Calibrated

: 30/06/2023 Report Date

Receipt Date : 24/06/2023

Sampling Duration : 24 Hrs.

Sample Collected : VTL Team

Calibration Status

Instrument

Report No.

General Information:-

Sampling Location Near Mura Village Gate

: Regulatory Requirment

Instrument Code VTL/\$LM/02 Meteorological condition during monitoring Clear Sky

Date of Monitoring 21/06/2023 To 22/06/2023 Time of Monitoring 06:00 TO 06:00 Hrs. Ambient Temperature (°C) Min. 26°C Max. 30°C

Surrounding Activity Human, Vehicular & Other Act.

Parameter Required As per work order

S.No.	Test Parameters	Protocol	Test Re	sult dB(A)
			Day Time	Night Time
1	Leq	IS 9989 - 1981 RA:2020	53.4	48.3

Ambient Noise Quality Standards as per Noise Pollution (Regulation and Control) Rules, 2000

Area Code	Category of Area/Zone	Limits	In dB(A) Leq*
		Day Time	Night Time
Α	Industrial area	75	70
В	Commercial area	65	55
С	Residential area	55	45
D	Silerce Zone	50	40

^{1.} Day Time is from 6.00 AM to 10.00 PM.

Note: Mixed categories of areas be declared as one of the four above mentioned categories by the competent Authority and the corresponding standards shall apply

End of Report



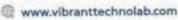




RK Yadav Lab Incharge Authorized Signatory



Page No. 1/1



^{2.} Night Time is reckoned between 10.00 PM to 6.00 AM.

^{3.}Silence Zone is defined as an area up to 100 m around premises of Hospitals, Educational and Courts. Use of vehicle horn, Loudspeaker and bursting of crackers is banned in these zones.







Sample Number : VTL/AN/08

Name & Address of the Party : M/s ADANI POWER LIMITED

Village- Raikheda, Block- Tilda Raipur 493225

Chhattisgarh

: VTL/N/2306240008/A Report No. - 7.8 F-02

Format No Party Reference No : NIL

Report Date : 30/06/2023

Receipt Date : 24/06/2023

Sampling Duration : 24 Hrs.

Sample Collected : VTL Team

Instrument **Calibration Status** Calibrated

Sample Description Scope of Monitoring

: Ambient Noise Level Monitoring

Protocol Used

: Regulatory Requirment

: IS 9989

Instrument Used : SLM

General Information:-

Sampling Location

Gate No.-3 (Bhatapora)

Instrument Code

VTL/SLM/04

Meteorological condition during monitoring

Clear Sky

Date of Monitoring

21/06/2023 To 22/06/2023

Time of Monitoring

06:00 TO 06:00 Hrs.

Ambient Temperature (°C)

Min. 26°C Max. 30°C

Human, Vehicular & Other Act.

Surrounding Activity Parameter Required

: As per work order

S.No.	Test Parameters	Protocol	Test Re	suit dB(A)
		4.3	Day Time	Night Time
1	Leq	IS 9989 - 1981 RA:2020	52.7	46.3

Ambient Noise Quality Standards as per Noise Pollution (Regulation and Control) Rules, 2000

Area Code	Category of Area/Zone	Limits	in dB(A) Leq*
		Day Time	Night Time
Α	Industrial area	75	70
В	Commercial area	65	55
С	Residential area	55	45
D	Silence Zone	50	40

^{1.} Day Time is from 6.00 AM to 10.00 PM.

***End of Report**







RK Yadav Lab Incharge **Authorized Signate**



Page No. 1/1



^{2.} Night Time is reckoned between 10.00 PM to 6.00 AM.

^{3.}Silence Zone is defined as an area up to 100 m around premises of Hospitals, Educational and Courts. Use of vehicle horn, Loudspeaker and bursting of crackers is banned in these zones.

Note: Mixed categories of areas be declared as one of the four above mentioned categories by the competent Authority and the corresponding standards shall apply





Sample Number: VTL/W/U1

M/s ADANI POWER LIMITED

Village-Raikheda, Block-Tilda Raipur 493225

Chhattisgarh

Name & Address of the Party ;

Sample Description

SURFACE WATER

Sampling Location

: Chicholi Pond Water : VTL Team

Sample Collected By Preservation

: Refrigerated

Method of sampling

: 15 3025

Report No.

: VTLW/2306240006/A

Format No

7.8 F-01

Party Reference No :

Report Date

: 30/06/2023

Period of Analysis : 24/06/2023 30/06/2023

Receipt Date

: 24/06/2023

Sampling Date Sampling Type : 22/06/2023 : Grab

Sample Quantity

: 2 Ltr

S.No. **Test Parameters Test Method** Results Unit IS : 3025 (P-11): 2022 pH value 7.56 IS: 3025 (P-10): 1984, RA 2017 5 60 NTU Turbidity Total Dissolved Solids (TDS) IS: 3025 (P-15): 1984, RA 2017 382.70 Ngm Chloride (as Cl) IS 3025 (P-32) 1988, RA 2019 92.84 4 mg/l IS: 3025 (P- 24) 1986, Sec RA 2022 28.34 5 Sulphate as (SO4) mg/l Total Alkalinity (as CaCO3) IS: 3025 (P-23): 1986, RA 2019 136.80 6 mo/ Total Hardness (CaCO3) IS: 3025 (P- 21): 2009, RA 2019 172.00 mg/l Calcium (as Ca) IS 3025 (P-40) 1991 RA 2019 50.50 mg/l IS . 3025 (P-46) . 1994, RA 2019 11.18 Magnesion (as Mg) mg/ Fluoride (as F) 10 APHA 23rd Edition, 4500D, 2017 0.52 mg/l APHA 23rd Edition, 5530C, 2017 "BLQ(**LOQ-0.001) 11 Phenolic compounds mg/i Dissa ved axygen (DO) IS: 3025 (P -38): 1989, RA 2019 5 93 mg/i Biochemical Oxygen Demand (BOD) (3 IS: 3025 (P-44): 1993, RA: 2019 13.50 13 mg/l days at 27°C) Chemical Oxygen Demand (COD) IS: 3025 (P-58): 2006 RA 2017 51.84 mg/l 15 APHA 23rd Edition, 3111B, 2017 "BLQ(""LOQ 0.1) Iron (as Fc) mg/l "BLQ(""LOQ-0.2) APHA 23rd Edition, 3030D,3113B, 15 Zinc (as Zn) mg/l 2017 APHA 23rd edition, 3111B, 2017 *BLQ(**LOQ-0.02) Copper (as Cu) mg/l APHA 23rd Edition, 3030D,3113B. *BLQ(**LOQ-0.05) 10 Manganese (as Mn) mg/l 2017 19 APHA 23rd Edition, 3030D,3113B, *BLQ(**LOQ-0.005) Lead (as Pb) mg/l 2017 APHA 23rd Edition, 3030D,3114C *BLQ(**LOQ-0.005) Arsenic (as As) mq/l 2017







RK Yadav Lab Incharge **Authorized Signatory**



Page No. 1/2

Approved & Certified EPA 1986 Recognised, ISO:9001 and OHSAS:45001 Certified



9 SC-40, 3rd Floor, Narayan Vihar S, Ajmer Road, Jaipur Raj. 302020

9929108691, 9810205356, 8005707098, 9549956601

2 0141-2954638

bd@vibranttechnolab.com





Sample Number: VTL/W/01

Report No.

: VTL/W/2306240006/A

S.No.	Test Parameters	Test Method	Results	Unit
21	Boron (as B)	APHA 23rd Edition, 4500D, 2017	"BLQ(""LOQ-5.0)	mg/l
22	Chromium (as Cr)	APHA 23rd Edition,3113B, 2017	*BLQ(**LOQ-0.02)	mg/l
23	Cadmium (as Cd)	APHA 23rd Edition,31138 ,2017	"BLQ(""LOQ-0.002)	mg/l
24	Selenium (as Se)	APHA 23rd Edition,3114C, 2017	*BLQ(**LOQ-0.005)	mg/l
25	Mercury (as Hg)	APHA 23rd Edition,3114C, 2017	*BLQ(**LOQ- 0.001)	mg/l

^{*}BLQ Blow limit of Quantification **LOQ Limit of Quantification









RK Yadav Lab Incharge Authorized Signatory



Page No. 2/2

Approved & Certified EPA 1986 Recognised, ISO:9001 and OHSAS:45001 Certified

9 SC-40, 3rd Floor, Narayan Vihar S. Ajmer Road, Jaipur Raj. 302020

9929108691, 9810205356, 8005707098, 9549956601



B bd@vibranttechnolab.com



^{***}End of Report***



Sample Number: VTL/W/01

M/s ADANI POWER LIMITED

Village-Raikheda, Block-Tilda Raipur 493225

Chhattisgarh

Name & Address of the Party ;

Sample Description

: SURFACE WATER

Sampling Location Sample Collected By : Chicholi Pond Water : VTL Team

Preservation

: Refrigerated

Method of sampling

: IS 3025

Report No.

: VTL/W/2306240006/B

Format No

7.8 F-01

Party Reference No ;

Report Date

: 30/06/2023

Period of Analysis

; 24/06/2023-30/06/2023

Receipt Date

: 24/08/2023

Sampling Date

: 22/06/2023

Sampling Type

: Grab

Sample Quantity

: 2 Ltr

S.No	Test Parameters	Test Method	Results	Unit
1	Golaur	IS: 3025 (P-4): 2021	*BLQ(**LOQ-5.0)	cu
2	Odour	IS : 3025 (P-5) : 2018	Agreeable	-
3	Cyanide (as CN)	APHA 23rd Edition, 4500D, 2017	*BLQ(**LOQ-5.0)	mg/l
4	Aluminium (as Al)	IS : 3025 : (P-55) 2003, RA 2019	*BLQ(**LOQ-0 03)	mg/l
5	Oll & Grease	IS 3025 (P-39) 1991 RA 2019	*BLQ(**LOQ-4.0)	mg/l
6	Anionic Detergents (MBAS)	APHA 23rd ed., 2017, 5530C	*BLQ(**LOQ 0.02)	mg/l

^{*}BLQ Blow limit of Quantification **LOQ Limit of Quantification.

""End of Report"







RK Yadav Lab Incharge Authorized Signatory

Page No. 1/1

Approved & Certified EPA 1986 Recognised, ISO:9001 and OHSAS:45001 Certified

SC-40, 3rd Floor, Narayan Vihar S, Ajmer Road, Jaipur Raj. 302020

9929108691, 9810205356, 8005707098, 9549956601

2 0141-2954638

B bd@vibranttechnolab.com





Sample Number: VTL/W/02

M/s ADANI POWER LIMITED

Village- Raikheda, Block- Tilda Raipur 493225

Chhattisgarh

Name & Address of the Party ;

Sample Description

SURFACE WATER : Gaitara Pond Water

Sampling Location Sample Collected By

: VTL Team

Preservation Method of sampling : Refrigerated : 1\$ 3025

: VTLW/2306240007/A Report No.

Format No 78F-01

Party Reference No :

Report Date ; 30/06/2023

Period of Analysis : 24/06/2023-30/06/2023

Receipt Date : 24/08/2023 Sampling Date : 22/06/2023

Sampling Type : Grab Sample Quantity : 2 Ltr

S.No.	Test Parameters	Test Method	Results	Unit
1	pH value	IS : 3025 (P-11) : 2022	7.61	-
ż	Turbidity	IS: 3025 (P-10): 1984, RA 2017	5,80	NTU
3	Total Dissolved Solids (TDS)	IS : 3025 (P-16) : 1984, RA 2017	485 60	mg/l
4	Chloride (as CI)	IS: 3025 (P-32): 1988; RA 2019	95 72	mg/l
5	Sulphate as (SO4)	IS 3025 (P- 24) 1986 Sec RA 2022	29 62	mg/l
6	Total Alkalinity (as CaCO3)	IS: 3025 (P- 23) : 1986, RA 2019	138.70	mg/l
7	Total Hardness (CaCO3)	IS: 3025 (P- 21): 2009 RA 2019	176.00	mg/l
8	Calcium (as Ca)	IS: 3025 (P-40): 1991 RA 2019	53 71	mg/l
9	Magnesium (as Mg)	IS : 3025 (P- 46) : 1994, RA 2019	10.21	mg/l
10	Fluoride (as F)	APHA 23rd Ed tion, 4500D, 2017	0.55	mg/(
11	Phenolic compounds	APHA 23rd Edition, 5530C, 2017	*BLQ(**LOQ-0.001)	mg/l
12	Dissolved oxygen (DO)	IS: 3025 (P-38): 1989, RA 2019	6.07	mg/l
13	Biochemical Oxygen Demand (BOD) (3 days at 27°C)	IS: 3025 (P-44) : 1993, RA : 2019	15.00	mg/l
14	Chemical Oxygen Demand (COD)	IS: 3025 (P- 58) : 2006 RA 2017	58.32	mg/l
15	Iron (as Fe)	APHA 23rd Edition,31118, 2017	*BLQ(**LOQ-0.1)	mg/l
16	Zinc (as Zn)	APHA 23rd Edition, 3030D,3113B, 2017	*BLQ(**LOQ-0.2)	mg/l
17	Copper (as Cu)	APHA 23rd edition, 31118, 2017	*BLQ(**LOQ-0.02)	mg/l
18	Manganese (as Mn)	APHA 23rd Edition, 30300,3113B, 2017	"BLQ(*"LOQ-0.05)	mg/l
19	Leed (as Pb)	APHA 23rd Edition, 3030D,3113B, 2017	*BLQ(**LOQ-0.005)	mg/l
20	Arsenic (as As)	APHA 23rd Edition, 3030D,3114C	*BLQ(**LOQ-0 005)	mg/I







RK Yadav Lab Incharge **Authorized Signatory**



Page No. 1/2

Approved & Cariffold PPA 1986 Recognised, ISO:9001 and OHSAS:45001 Certified

9 SC-40, 3rd Floor, Narayan Vihar S, Ajmer Road, Jaipur Raj. 302020

9929108691, 9810205356, 8005707098, 9549956601

2 0141-2954638

bd@vibranttechnolab.com







Sample Number: VTL/W/02

Report No.

: VTLW/2306240007/A

S.No.	Test Parameters	Test Method	Results	Unit
21	Boron (as B)	APHA 23rd Edition, 4500D, 2017	*BLQ(**LOQ-5 0)	mg/l
22	Chromicm (as Cr)	APHA 23rd Edition,3113B, 2017	*BLQ(**LOQ-0.02)	mg/l
23	Cadmium (as Cd)	APHA 23rd Edition, 3113B , 2017	*BLQ(**LOQ-0.002)	mgn
24	Selenium (as Se)	APHA 23rd Edition,3114C, 2017	*8LQ(**LOQ 0.005)	mg/l
25	Mercury (as Hg)	APHA 23rd Edition,3114C, 2017	*BLQ(**LOQ- 0 001)	uigit

^{*}BLQ Blow limit of Quantification **LOQ Limit of Quantification









RK Yadav Lab Incharge **Authorized Signatory**



Page No. 2/2

- 9 SC-40, 3rd Floor, Narayan Vihar 5, Ajmer Road, Jaipur Raj. 302020
- 9929108691, 9810205356, 8005707098, 9549956601

^{***}End of Report***





Sample Number: VTL/W/03

M/s ADANI POWER LIMITED

VIIIage- Raikheda, Block- Tilda Raipur 493225

Chhattisgarh

Name & Address of the Party

Sample Description

: SURFACE WATER

Sampling Location Sample Collected By : Raikheda Pond Water : VTL Team

Preservation

: Refrigerated

Method of sampling

: IS 3025

: VTL/W/2306240008/A Report No.

7.8 F-01 Format No

Party Reference No ;

Report Date

30/06/2023

Period of Analysis

: 24/06/2023-30/06/2023

Receipt Date Sampling Date : 24/06/2023

Sampling Type

: 22/06/2023 : Grab

Sample Quantity

: 2 Ltr

S.No.	Test Parameters	Test Method	Results	Unit
1	pH value	(S 3025 (P-11) 2022	7.48	-
2	Turbidity	IS : 3025 (P-10) : 1984, RA 2017	4,90	NTU
3	Total Disselved Solids (TDS)	IS : 3025 (P-16) : 1984, RA 2017	318.00	mg/l
4	Chloride (as CI)	IS: 3025 (P-32): 1988, RA 2019	89.02	mg/l
5	Sulphate as (SO4)	IS: 3025 (P- 24) : 1986,Sec RA 2022	27.23	mg/i
6	Total A kalinity (as CaCO3)	IS 3025 (P- 23) : 1986 RA 2019	167.20	mg/l
7	Total Hardness (CaCO3)	(S. 3025 (P- 21) : 2009, RA 2019	168.00	mg/l
8	Calcium (as Ca)	IS: 3025 (P-40): 1991 RA 2019	51.30	mg/l
9	Magnes um (as Mg)	IS : 3025 (P-46) : 1994, RA 2019	9,72	rng/l
10	Fluor de (as F)	APHA 23rd Edition, 4500D, 2017	0.49	mg/l
11	Phenolic compounds	APHA 23rd Edition, 5530C, 2017	*BLQ(**LOQ-0 001)	mg/
12	Dissolved oxygen (DO)	IS : 3025 (P -38) : 1989, RA 2019	5.80	mg/
13	Biochemical Oxygen Demand (BOD) (3 days at 27°C)	IS: 3025 (P-44): 1993, RA: 2019	7.50	mg/l
14	Chemical Oxygen Demand (COD)	IS : 3025 (P-58) : 2006 RA 2017	64.80	mg/
15	Iron (as Fe)	APHA 23rd Edition,3111B, 2017	*BLQ(**LOQ-0.1)	rng/
16	Zinc (as Zn)	APHA 23rd Edition, 3030D,3113B, 2017	*BLQ(**LOQ-0.2)	mg/
17	Copper (as Cu)	APHA 23rd edition, 3111B, 2017	*BLQ(**LOQ-0.02)	mg/
18	Manganese (as Mn)	APHA 23rd Edition, 3030D,3113B, 2017	*BLQ(**LOQ-0.05)	mg/
19	Lead (as Pb)	APHA 23rd Edition, 3030D,3113B, 2017	*BLQ(**LQQ-0.005)	mg/l
20	Arsenic (as As)	APHA 23rd Edition, 3030D,3114C, 2017	*BLQ **LOQ-0 005)	mg/





RK Yadav Lab Incharge Authorized Signatory



Page No. 1/2

EPA 1986 Recognised, ISO:9001 and OHSAS:45001 Certified

9 SC-40, 3rd Floor, Narayan Vihar S, Ajmer Road, Jaipur Raj. 302020

9929108691, 9810205356, 8005707098, 9549956601

3 0141-2954638

bd@vibranttechnolab.com





Sample Number: VTL/W/03

Report No.

: VTL/W/2306240008/A

S.No.	Test Parameters	Test Method	Results	Unit
21	Boron (as B)	APHA 23rd Edition, 4500D, 2017	*BLQ(**LOQ-5.0)	mg/l
22	Chromium (as Cr)	APHA 23rd Edition,3113B, 2017	*BLQ(**LOQ-0 02)	mg/l
23	Cadmium (as Cd)	APHA 23rd Edition,3113B 2017	*BLQ(**LOQ-0.002)	mg/l
24	Selenium (as Se)	APHA 23rd Edition 3114C, 2017	"BLQ(""LOQ-0.005)	mg/l
25	Mercury (as Ho)	APMA 23rd Edition 3114G, 2017	"BLQ(""LOQ- 0 001)	mg/l

^{*}BLQ Blow limit of Quantification **LQQ Limit of Quantification









RK Yadav Lab Incharge Authorized Signatory



Page No. 2/2



Approved & Centured EPA 1986 Recognised, ISO:9001 and OHSAS:45001 Certified

- SC-40, 3rd Floor, Narayan Vihar S, Ajmer Road, Jaipur Raj. 302020
- 9929108691, 9810205356, 8005707098, 9549956601

2 0141-2954638

bd@vibranttechnolab.com



^{***}End of Report***



Sample Number: VTL/W/03

M/s ADANI POWER LIMITED

Village- Raikheda, Block- Tilda Raipur 493225

Chhattisgarh

Name & Address of the Party

Sample Description Sampling Location

: SURFACE WATER : Raikheda Pond Water

Sample Collected By

: VTL Team : Refrigerated

Preservation Method of sampling

: IS 3025

Report No.

: VTLW/2306240008/B

Format No

: 78 F-01

Party Reference No :

Report Date

: 30/06/2023

Period of Analysis

; 24/06/2023-30/06/2023

Receipt Date Sampling Date ; 24/06/2023

Sampling Type

: 22/06/2023 : Grab

Sample Quantity

: 2 Ltr

S.No.	Test Parameters	Test Method	Results	Unit
1	Colour	IS 3025 (P-4) 2021	"BLQ(""LOQ-5 0)	CU
2	Odour	IS : 3025 (P-5) : 2018	Agreeable	-
3	Cyanide (as CN)	APHA 23rd Edition, 4500D, 2017	*BLQ(**LOQ-5.0)	mg/l
4	Aluminium (as Al)	IS: 3025: (P-55) 2003, RA 2019	*BLQ(**LOQ-0.03)	mg/l
5	Cil & Grease	IS: 3025 (P-39) 1991, RA 2019	*BLQ(**LOQ-4.0)	mg/l
6	Anionic Detergents (MBAS)	APHA 23rd ed., 2017, 5530C	*BLQ(**LOQ 0.02)	mg/l

*BLO Blow limit of Quantification **LOQ Limit of Quantification

""End of Report"







RK Yadav Lab Incharge Authorized Signatory-

Page No. 1/1

Approved & Certified EPA 1986 Recognised, ISO:9001 and OHSAS:45001 Certified

9 SC-40, 3rd Floor, Narayan Vihar S, Ajmer Road, Jaipur Raj. 302020

9929108691, 9810205356, 8005707098, 9549956601



bd@vibranttechnolab.com





Sample Number:

VTL/W/04

M/s ADANI POWER LIMITED

Village- Raikheda, Block- Tilda Raipur 493225

Chhattisgarh

Name & Address of the Party

Sample Description

SURFACE WATER : Mura Pond Water

Sampling Location Sample Collected By

: VTL Team

Preservation

: Refrigerated

Method of sampling

: 1\$ 3025

Report No.

: VTLW/2306240009/A

Format No

: 78 F-01

Party Reference No :

Report Date

; 30/06/2023

Period of Analysis ; 24/06/2023-30/06/2023

Receipt Date

: 24/06/2023

Sampling Date Sampling Type : 22/06/2023 : Grab

Sample Quantity

: 2 Ltr

S.No.	Test Parameters	Test Method	Results	Unit
1	pH value	15 3025 (P-11) 2022	7.66	-
2	Turbidity	IS: 3025 (P-10): 1984, RA 2017	5.90	NTU
3	Total Dissolved Solids (TDS)	IS : 3025 (P-16) : 1984, RA 2017	565 60	mg/l
4	Chloride (as Cl)	IS: 3025 (P-32): 1988, RA 2019	97.63	mg/l
5	Sulphate as (SO4)	IS: 3025 (P- 24) 1986,Sec RA 2022	30.73	mg/t
6	Total A kalinity (as CaCO3)	IS 3025 (P- 23) 1986. RA 2019	142.50	mg/l
7	Total Hardness (CaCO3)	IS: 3025 (P- 21): 2009, RA 2019	180.00	mg/l
8	Calcium (as Ca)	IS: 3025 (P-40): 1991 RA 2019	55,11	mg/l
9	Magnesium (as Mg)	IS : 3025 (P- 45) : 1994, RA 2019	9.72	mg/l
10	Fluoride (as F)	APHA 23rd Edition, 4500D, 2017	0.43	mg/l
11	Phenoic compounds	APHA 23rd Edition, 5530C, 2017	*BLQ(**LOQ-0 001)	mg/l
12	Dissolved oxygem (DO)	IS: 3025 (P -38) 1989, RA 2019	6 20	mg/l
13	Biochemical Oxygen Demand (BOD) (3 days at 27°C)	IS: 3025 (P 44) : 1093, RA : 2019	13.50	ing/l
14	Chemical Oxygen Demand (COD)	IS: 3025 (P-58): 2006 RA 2017	32.40	mg/l
15	Iron (as Fe)	APHA 23rd Edition,3111B, 2017	"BLQ(""LOQ-0 1)	mg/l
16	Zinc (as Zn)	APHA 23rd Edition, 3030D,3113B, 2017	*BLQ(**LOQ-0.2)	mg/l
17	Copper (as Cii)	APHA 23rd edition, 3111B, 2017	*BLQ(**LOQ-0.02)	mg/l
18	Manganese (as Mn)	APHA 23rd Edition, 3030D,3113B, 2017	*BLQ(**LOQ-0.05)	mg/l
19	Lead (as Pb)	APHA 23rd Edition, 3030D,31138, 2017	*BLQ(**LOQ-0.005)	mg/l
20	Arsenic (as As)	APHA 23rd Edition, 3030D,3114C, 2017	"BLQ(""LOQ-0.005)	mgil







RK Yadav Lab Incharge **Authorized Signatory**



Page No. 1/2

Approved & Certified EPA 1986 Recognised, ISO:9001 and OHSAS:45001 Certified

SC-40, 3rd Floor, Narayan Vihar S, Ajmer Road, Jaipur Raj. 302020

9929108691, 9810205356, 8005707098, 9549956601

2 0141-2954638

M bd@vibranttechnolab.com





Sample Number: VTL/W/04

Report No.

: VTL/W/2306240009/A

S.No.	Test Parameters	Test Method	Results	Unit
21	Boron (as B)	APHA 23rd Edition, 4500D, 2017	"BLQ(""LQQ-5.0)	mg/l
22	Chromium (as Cr,	APHA 23rd Edition,3113B, 2017	*BLQ(**LOQ-0.02)	mg/l
23	Cadmium (as Cd)	APHA 23rd Edition 3113B 2017	*BLQ(**LOQ-0.002)	mg/l
24	Selenium (as Sel	APHA 23rd Edition,3114C, 2017	*BLQ(**LOQ-0.005)	mg/l
25	Mercury (as Hg)	APHA 23rd Edition 3114C 2017	*BLQ(**LQQ- 0 001)	mg/l

^{*}BLO Blow limit of Quantification **LOO Limit of Quantification

End of Report









RK Yadav Lab Incharge Authorized Signatory



Page No. 2/2

Applica de Sentinos EPA 1986 Recognised, ISO:9001 and OHSAS:45001 Certified

- 9 SC-40, 3rd Floor, Narayan Vihar S, Ajmer Road, Jaipur Raj. 302020
- 9929108691, 9810205356, 8005707098, 9549956601

2 0141-2954638

bd@vibranttechnolab.com





Sample Number: VTLW/05

M/s ADANI POWER LIMITED

Village- Raikheda, Block- Tilda Raipur 493225

Chhattisgarh Name & Address of the Party

Sample Description

: SURFACE WATER

Sampling Location

: Bangoli Dam

Sample Collected By Preservation

: VTL Team : Refrigerated

Method of sampling

: IS 3025

Report No. : VTL/W/2306240010/A

: 7.8 F-01 Format No

Party Reference No ;

Report Date : 30/06/2023

Period of Analysis : 24/06/2023-30/06/2025

Receipt Date : 24/06/2023

Sampling Date : 22/06/2023

Sampling Type : Grap Sample Quantity :2 Lir

S No.	Test Parameters	Test Method	Results	Unit
1	pH value	IS 3025 (P-11) 2022	7.59	-
2	Turbidity	IS : 3025 (P- 10) : 1984 RA 2017	2.90	NTU
3	Total Dissolved Solids (TDS)	IS : 3025 (P-16) : 1984, RA 2017	536.00	Mg/l
4	Chloride (as Ci)	IS: 3025 (P-32) 1988, RA 2019	52.64	mg/l
5	Sulphate as (SO4)	IS: 3025 (P- 24): 1986,Sec.RA 2022	25.64	mg.1
6	Total Alka inity (as CaCO3)	IS: 3025 (P-23): 1986, RA 2019	148.20	mg/l
7	Total Hardness (CaCO3)	IS: 3025 (P-21): 2009, RA 2019	225.00	mg/l
8	Calcium (as Ca)	IS: 3025 (P-40): 1991 RA 2019	49.70	mg/l
9	Magnesium (as Mg)	IS: 3025 (P- 46): 1994, RA 2019	24.54	mg/l
10	Fluoride (as F)	APHA 23rd Edition, 4500D, 2017	0.75	mg/l
11	Prenolic compounds	APHA 23rd Edition, 5530C, 2017	*BLQ(**LOQ-0.001)	mg/l
12	Dissolved oxygen (DO)	IS 3025 (P -38) 1989, RA 2019	5.07	mg/l
13	Biochemical Oxygen Demand (BOD) (3 days at 27°C)	IS: 3025 (P-44) ; 1993, RA ; 2019	19.50	mg/l
14	Chemical Oxygen Demand (COD)	IS : 3025 (P- 58) : 2006 RA 2017	38 88	mg/l
15	Iron (as Fe)	APHA 23rd Edition,31118, 2017	*BLQ(**LOQ-0.1)	mg/l
16	Zinc (as Zn)	APHA 23rd Edition, 3030D,3113B, 2017	*BLQ(**LOQ-0.2)	mg/i
17	Copper (as Cu)	APHA 23rd edition, 3111B, 2017	*BLQ(**LOQ-0.02)	rng/l
18	Manganese (as Mn)	APHA 23rd Edition, 3030D 3113B, 2017	*BLQ(**LOQ-0.05)	mg/l
19	Lead (as Pb)	APHA 23rd Edition, 3030D 3113B 2017	*BLQ(**LOQ-0 005)	mg/l
20	Arsenic (as As)	APHA 23rd Edition, 3030D 3114C 2017	*BLQ(**LOQ-0 005)	mg/l







RK Yadav Lab Incharge Authorized Signalory



Page No. 1/2



Approved & Con Fee PA 1986 Recognised, ISO:9001 and OHSAS 45001 Certified





Sample Number: VTL/W/05

Report No.

: VTLW/2306240010/A

Test Parameters	Test Parameters Test Method		Unit
Boron (as B)	APHA 23rd Edition, 4500D, 2017	"BLQ(""LQQ-5.0)	mg/l
Chromium (as Cr)	APHA 23rd Edition,3113B 2017	*BLQ(**LOQ-0.02)	الوت
Cadmium (as Cd)	APHA 23rd Edition,3113B 2017	*BLQ(**LOQ-0,002)	rrg/l
Selenium (as Se)	APHA 23rd Edition,3114C, 2017	*BLQ(**LOQ-0.005)	mg/l
Mercury (as Hg)	APHA 23rd Edition 3114C, 2017	"BLQ[""LOQ-0.001)	mg/i
	Boron (as B) Chromium (as Cr) Cadmium (as Cd) Selenium (as Se)	Boron (as B) APHA 23rd Edition, 4500D, 2017 Chromium (as Cr) APHA 23rd Edition, 3113B, 2017 Cadmium (as Cd) APHA 23rd Edition, 3113B, 2017 Selenium (as Se) APHA 23rd Edition, 3114C, 2017	Boron (as B) APHA 23rd Edition, 4500D, 2017 "BLQ(**LOQ-5.0) Chromium (as Cr) APHA 23rd Edition,3113B, 2017 "BLQ(**LOQ-0.02) Cadmium (as Cd) APHA 23rd Edition,3113B, 2017 "BLQ(**LOQ-0.002) Selenium (as Se) APHA 23rd Edition,3114C, 2017 "BLQ(**LOQ-0.005)

^{*}BLQ Blow limit of Quantification **LOQ Limit of Quantification









RK Yadav Lab Incharge Authorized Signatory



Page No 2/2

Approved Accepting EPA 1986 Recognised, ISO:9001 and OHSAS:45001 Certified

^{***}End of Report***



Sample Number: VTL/W/05

M/s ADANI POWER LIMITED

Village-Raikheda, Block-Tilda Raipur 493225

Chhattisgarh

Name & Address of the Party

Sample Description : SURFACE WATER

Sampling Location : Bangoli Dam : VTL Team Sample Collected By

Preservation

Method of sampling

: Refrigerated : IS 3025

; VTLW/2306240010/8

Format No

: 7.8 F-01

Party Reference No :

Report Date

Report No.

; 30/06/2023

Period of Analysis

: 24/06/2023-30/06/2023

Receipt Date

; 24/06/2023

Sampling Date Sampling Type : 22/08/2023

Sample Quantity

: Grab : 2 Ltr

S.No.	Test Parameters	Test Parameters Test Method		Unit
1	Colour	IS : 3025 (P-4) ; 2021	*BLQ(**LOQ-5.0)	cu
2	Odour	IS: 3025 (P-5): 2018	Agreeable	-
3	Cyanide (as CN)	APHA 23rd Edition, 4500D, 2017	*BLQ(**LOQ-5.0)	mg/l
4	Aluminium (as Al)	IS: 3025: (P-55) 2003, RA 2019	*BLQ(**LOQ 0,03)	mg/l
5	Oil & Grease	IS: 3025 (P-39) 1991, RA 2019	*BLQ(**LOQ-4.0)	mg/l
6	Anionic Detergents (MBAS)	APHA 23rd ed., 2017, 5530C	*BLQ(**LOO 0 02)	mg/l

*BLQ Blow limit of Quantification **LOQ Limit of Quantification

"End of Report"







RK Yadav Lab Incharge Authorized Signatory

Page No. 1/1

Approved & Cartified EPA 1986 Recognised, ISO:9001 and OHSAS:45001 Certified





Sample Number:

VTLW/06

M/s ADANI POWER LIMITED

Village- Raikheda, Block- Tilda Raipur 493225

Chhattisgarh

Name & Address of the Party

Sample Description

: SURFACE WATER

Sampling Location Sample Collected By : Raw Water Reservoir : VTL Team

Preservation

: Refrigerated

Method of sampling

: IS 3025

: VTLW/2306240011/A Report No.

: 78 F-01 Format No

Party Reference No ;

Report Date : 30/06/2023

; 24/06/2023-30/06/2023 Period of Analysis

Receipt Date : 24/06/2023 Sampling Date : 22/06/2023 Sampling Type

: Grab Sample Quantity : 2 Lir

S.No.	Test Parameters	Test Method	Results	Unit
1	pH value	IS : 3025 (P-11) : 2022	7.44	-
2	Turbidity	IS 3025 (P-10) 1984 RA 2017	3.20	UTM
3	Total Dissolved Solids (TDS)	IS : 3025 (P 16) : 1984, RA 2017	152.10	l gm
4	Chloride (as Cl)	IS: 3025 (P-32) : 1988, RA 2019	47.86	mg/l
5	Sulphate as (SO4)	IS: 3025 (P- 24): 1986 Sec RA 2022	23 09	mg/l
6	Total Alka nity (as CaCO3)	IS: 3025 (F- 23) : 1986, RA 2019	142.50	mg/l
7	Total Hardness (CaCO3)	IS: 3025 (P- 21) : 2009, RA 2019	215.00	mg/l
8	Calcium (as Ca)	IS: 3025 (P-40): 1991 RA 2019	48 10	mg/l
9	Magnes um (as Mg)	IS: 3025 (P- 46) 1994, RA 2019	23.08	mg/l
10	Fluoride (as F)	APHA 23rd Edition, 4500D, 2017	0.79	mg/l
11	Phenolic compounds	APHA 23rd Edition, 5530C, 2017	*BLQ(**LOQ-0.001)	mg/l
12	Disso ved oxygen (DO)	IS: 3025 (P -38) : 1989, RA 2019	4,93	mg/l
13	Biochemical Oxygen Demand (BOD) (3 days at 27°C)	IS: 3025 (P-44): 1993, RA: 2019	22.50	mg/l
14	Chemical Oxygen Demand (COD)	IS 3025 (P-58) 2006 RA 2017	45 36	mg/l
15	Iron (as Fe)	APHA 23rd Edition,31118, 2017	*BLQ(**LOQ-0 1)	mg/l
16	Zinc (as Zn)	APHA 23rd Edition, 3030D,3113B, 2017	*BLQ(**LOQ-0 2)	mg/l
17	Copper (as Cu)	APHA 23rd edition, 3111B, 2017	'BLQ("'LOQ-0.02)	mg/l
18	Manganese (as Mn)	APHA 23rd Edition, 3030D,3113B, 2017	*BLQ(**LOQ-0.05)	mg/l
19	Lead (as Pb)	APHA 23rd Ed. on, 3030D,3113B, 2017	*BLQ (**LOQ 0 005)	mg/l
20	Arsenic (as As)	APHA 23rd Edition, 3030D,3114C, 2017	*BLQ(**LOQ-0.005)	mg/l







RK Yadav Lab Incharge Authorized Signatury



Page No. 1/2



Asserted Centrico EPA 1986 Recognised, ISO:9001 and OHSAS:45001 Certified





Sample Number: VTL/W/06

Report No.

: VTLW/2306240011/A

S.No.	Test Parameters	Test Parameters Test Method		Unit
21	Boron (as B)	APHA 23rd Edition, 4500D, 2017	*BLQ(**LQQ-5.0)	mg/l
22	Chromium (as Cr)	APHA 23rd Edition 3113B, 2017	*BLQ(**LOQ-0.02)	mg/l
23	Cadmium (as Cd)	APHA 23rd Edition,31139 ,2017	*BLQ(**LOQ-0.002)	mg/l
24	Selenium (as 5e)	APHA 23rd Edition,3114C, 2017	*BLQ(**LOQ-0.005)	mg/l
25	Mercury (as Hg)	APHA 23rd Edition,3114C, 2017	*BLQ(**LOQ- 0.001)	mg/l

^{*}BLQ Blow limit of Quantification **LOQ Limit of Quantification









RK Yadav Lab Incharge Authorized Signatury



Page No. 2/2

Approved & Certified EPA 1986 Recognised, ISO:9001 and OHSAS:45001 Certified

9 SC-40, 3rd Floor, Narayan Vihar S, Ajmer Road, Jaipur Raj. 302020

9929108691, 9810205356, 8005707098, 9549956601

2 0141-2954638

B bd@vibranttechnolab.com



^{***}End of Report***



Sample Number: VTL/W/06

M/s ADANI POWER LIMITED

Village- Raikheda, Block- Tilda Raipur 493225

Chhattisgarh

Name & Address of the Party

Sample Description

: SURFACE WATER Sampling Location : Raw Water Reservoir

Sample Collected By

: VTL Team : Refrigerated

Method of sampling

Preservation

: IS 3025

: VTL/W/2306240011/B Report No.

; 78 F-01 Format No

Party Reference No ;

Report Date : 30/08/2023

Period of Analysis : 24/06/2023-30/06/2023

Receipt Date : 24/06/2023 Sampling Date : 22/06/2023

Sampling Type : Grab Sample Quantity : 2 Ltr

S.No.	Test Parameters	Test Method	Results	Unit
1	Colour	IS : 3025 (P-4) : 2021	*BLQ(**LOQ-5.0)	cn
2	Odcur	IS : 3025 (P-5) : 2018	Agreeable	-
3	Cyanide (ss CN)	APHA 23rd Edition, 4500D, 2017	*BLQ(**LOQ-5.0)	mg/l
1	Aluminium (as Al)	IS : 3025 : (P-55) 2003, RA 2019	*BLQ(**LOQ-0 03)	mg/l
5	Oil & Grease	IS: 3025 (P-39) 1991, RA 2019	'BLQ("LOQ-4.0)	mg/l
6	Anionic Detergents (MBAS)	APHA 23rd ed , 2017, 5530C	*BLQ(**LOQ 0 02)	mg/l

^{*}BLQ Blow limit of Quantification **LQQ Limit of Quantification

End of Report







RK Yadav Lab Incharge **Authorized Signatory**

Page No. 1/1

Approved & Centilled PPA 1986 Recognised, ISO:9001 and OHSAS:45001 Certified





Sample Number: VTL/W/07

Name & Address of the Party : M/s ADANI POWER LIMITED

Village- Raikheda, Block- Tilda Raipur 493225

Chhattisgarh

Report No.

: VTL/W/2306240012/A

Format No

78F-01

Party Reference No :

Report Date

: 30/06/2023

Period of Analysis

: 24/06/2023-30/06/2023

Receipt Date

: 24/06/2023

Sampling Date

; 22/06/2023

Sampling Type

: Grab

Sample Quantity

: 2 Ltr

Sample Description

: Water Sample

Sampling Location

: Chicholi Hand Pump Water : VTL Team

Sample Collected By Preservation

: Refrigerated

Method of sampling

: IS 3025

S.No.	Test Parameters	Test Method	Results	Units	15:1050 Acceptable Limit 6:5 to 8:5 1 200 75 200 250 30 500 200 1:0	00-2012
						Permissible Limit
1	pH (at 25°C)	IS 3025 (P-11) 2022	7.62		6.5 to 8.5	No Relaxation
2	Turbidity	IS : 3025. (P-10)1984, RA 2017	1.60	NTU	.1	5
3	Total Hardness (as CaCO3)	IS: 3025 (P-21). 2009, RA 2019	276 00	mg/l	200	600
4	Calcium (as Ca)	IS: 3025 (P-40): 1991 RA 2019	76 15	mg/l	75	200
5	Total Alkalinity (as CaCO3)	IS: 3025 (P-23): 1986, RA 2019	210 90	mg/l	200	600
5	Chloride (as CI)	IS: 3025 (P-32): 1988, RA 2019	53.60	mg/l	250	1000
7	Magnesium (as Mg)	IS: 3025 (P-46): 1994, RA 2019	20.90	mg/l	30	100
8	Total Dissolved Solids	IS :3025 (P-16): 1984, RA 2017	432.70	mg/l	500	2000
9	Sulphate (as SO4)	IS: 3025 (P-24): 1986, RA 2022	19.27	mg/l	200	400
10	Fluoride (as F)	APHA 23rd Edition ,4500FD :2017	0.39	mg/l	1.0	1.5
11	Nitrate (as NO3)	IS: 3025 (P-34): 1988	11.43	mgit	45.0	No Relaxation
12	Iron (as Fe)	APHA 23rd Edition , 3111B,2017	0.23	mg/l	1.0	No Relaxation
13	Aluminium (as Al)	IS 3025 (P-55): 2003, RA 2019	*BLQ(**LQQ-0.03)	mg/l	0.03	0.2
14	Boron (as B)	APHA 23rd Edition, 4500B,2017	*BLQ(**LOQ-0 2)	mg/l	0.5	1.0
15	Zinc (as Zn)	APHA 23rd Edition,3030D, 3113 B 2017	0.39	rng/l	5,0	15.0
16	Copper (as Cu)	APHA 23rd Edition 3111B 2017	*BLQ(**LOQ-0 02)	mg/l	0.05	1.5
17	Manganese (as Mn)	APHA 23rd Edition, 3030D.	*BLQ(**LOQ-0.05)	mg/l	0.1	0.3







RK Yadav Lab Incharge **Authorized Signatory**



Page No. 1/2

Approved & Gentline EPA 1986 Recognised, ISO:9001 and OHSAS:45001 Certified

9 SC-40, 3rd Floor, Narayan Vihar S, Ajmer Road, Jaipur Raj. 302020

9929108691, 9810205356, 8005707098, 9549956601

2 0141-2954638

bd@vibranttechnolab.com







Sample Number: VTL/W/07

Report No.


: VTL/W/2306240012/A

S.No.	Test Parameters	Test Method	Results	Units	19:105	00-2012
1.7					Acceptable Limit	Permissible Limit
17		3111 B, 2017				
18	Selenium (as Se)	APHA 23rd Edition, 3114C, 2017	*BLQ(**LOQ-0.005)	mg/l	0.01	No Relaxation
19	Arsenic (as As)	APHA 23rd Edition, 3114C, 2017	*BLQ(**LOO-0.005)	mg/l	0.01	0.05
20	Total Coliform	IS: 15185; 2016	Absent	per 100 mil	Shall not be detectable in any 100 ml sample	-
21	E Coli	IS: 15185: 2016	Absent	per 100 mi	Shall not be detectable in any 100 ml sample	-
22	Sulphide	IS 3025 (P-29) :1986 RA 2019 Idometric	*BLQ(**LOQ-0.1)	mg/l	0.05	No Relaxation
23	Free Residual Chlorine	IS 3025 (P-26) 2021	*BLQ(**LOQ-0.2)	mg/l	0.2	1.0
24	Faecal Coliform	IS:1622:1981 RA 2019	Absent	MPN		

*BLQ-Below Limit Of Quantification, **LOQ- Limit of Quantification

End of Report







RK Yadav Lab Incharge Authorized Signatory



Page No. 2/2

Approved & Certified EPA 1986 Recognised, ISO:9001 and OHSAS:45001 Certified

9 SC-40, 3rd Floor, Narayan Vihar S, Ajmer Road, Jaipur Raj. 302020

9929108691, 9810205356, 8005707098, 9549956601



Sample Number: VTL/W/07

Name & Address of the Party : M/s ADANI POWER LIMITED

: Chicholl Hand Pump Water

Village- Raikheda, Block- Tilda Raipur 493225

Chhattisgarh

: Water Sample

Report No.

: VTL/W/2306240012/B

Format No

: 7.8 F-01

Party Reference No :

: 30/06/2023

Report Date Period of Analysis

: 24/06/2023-30/06/2023

Receipt Date

; 24/06/2023

Sampling Date

: 22/06/2023

Sampling Type

: Grab

Sample Quantity : 2 Ltr

Preservation Method of sampling

Sample Collected By

Sample Description

Sampling Location

: 15 3025

: VTL Team

: Refrigerated

S.No.	Test Parameters	Test Method	Results	Units	IS:10500-2012	
					Acceptable Limit	Permissible Limit
1	Colour	IS 3025 (P-4)1983, .RA 2017	'BLQ("'LOQ-5.0)	Hazen	5	15
2	Odour	IS : 3025 (P-5) : RA 2018	Agreeable		Agreeable	Agreeable
3	Taste	IS :3025 (P-8): 1984 RA 2017	Agreeable	-	Agreeable	Agreeable
4	Cyanide (as CN)	APHA 23rd Edition ,4500D,2017	*BLQ(**LOQ-5.0)	mg/l	0.05	No Relaxation
5	Mineral Oil	IS 3025 (P-39) 1989	*BLQ(**LOQ-0 05)	mg/l	0.5	No Relaxation
6	Anionic Detergents (as MBAS)	APHA 23rd Edition , 5540C 2017	*BLQ(**LOQ-0.05)	mgΛ	0.2	1.0
7	Barium as Ba	APHA 23rd Edition,3111B 2017	*BLQ(**LOQ-0.02)	mg/l	0.7	No relaxation

*BLQ Below Limit Of Quantification, "LOQ- Limit of Quantification

"End of Report"







RK Yadav Lab Incharge **Authorized Signatory**

Page No. 1/1

Approved a Certified EPA 1986 Recognised, ISO:9001 and OHSAS:45001 Certified







Sample Number: VTLW/08

Name & Address of the Party : M/s ADANI POWER LIMITED

Village- Raikheda, Block- Tilda Raipur 493225

Chhattisgarh

: Water Sample

: Gitara Hand Pump Water

Report No.

: VTLW/2306240013/A

Format No

Party Reference No :

: 78 F-01

Report Date

: 30/06/2023

Period of Analysis

: 24/06/2023-30/06/2023

Receipt Date

; 24/06/2023

Sampling Date

Sampling Type

: 22/06/2023

Sample Quantity

: Grab : 2 Ltr

Sample Collected By Preservation

Sample Description

Sampling Location

Method of sampling

: Refrigerated : IS 3025

: VTL Team

S.No.	Test Parameters	Test Method	Results	Units	IS:10500-2012	
					IS:10500 Acceptable Limit 6.5 to 8.5 1 200 75 200 250 30 500 200 1.0 45.0 1.0 0.03 0.5	Permissible Limit
1	ηΗ (at 25°C)	IS = 3025 (P-11) = 2022	7.74	-	6.5 to 8.5	No Retaxation
2	Turbidity	IS 3025. (P-10)1984, RA 2017	1.60	NTU	1	5
3	Total Hardness (as CaCO3)	IS 3025 (P-21), 2009, RA 2019	284 00	mg/i	200	600
4	Calcium (as Ca)	IS: 3025 (P- 40): 1991 RA 2019	76 95	mg/l	75	200
5	Total Alkalinity (as CaCO3)	IS 3025 (P-23): 1986, RA 2019	218 50	mg/l	200	600
6	Chloride (as Cl)	IS: 3025 (P-32): 1988, RA 2019	68 91	mg/l	250	1000
7	Magnesium (as Mg)	IS 3025 (P-46), 1994, RA 2019	22.36	mg/l	30	100
8	Total Dissolved Solids	IS :3025 (P-16): 1984, RA 2017	477.60	mg/l	500	2000
9	Sulphate (as SO4)	IS: 3025 (P-Z4): 1986, RA 2022	21 66	mg/l	200	400
10	Fluoride (as F)	APHA 23rd Edition 4500FD .2017	0.35	mg/l	1.0	1.5
11	Nitrate (as NO3)	IS. 3025 (P-34). 1988	13.10	mg/l	45.0	No Relaxation
12,	Iron (as Fe)	APHA 23rd Edition , 3111B,2017	0.26	mg/l	1.0	No Relaxation
13	Aluminium (as Al)	IS 3025 (P-55): 2003, RA 2019	*BLQ(**LQQ-0 03)	mg/l	0.03	0.2
14	Boron (as B)	APHA 23rd Edition, 4500B,2017	*BLQ(**LOQ-0 2)	mg/l	0.5	1.0
15	Zinc (as Zn)	APHA 23rd Edition,3030D, 3113 B , 2017	0.41	mg/l	50	15.0
16	Copper (as Cu)	APHA 23rd Edition 3111B 2017	*BLQ(**LOQ-0.02)	mg/l	0.05	1.5
17	Manganese (as Mn)	APHA 23rd Edition, 3030D	*BLQ(**LOQ-0.05)	mg/l	0.1	0.3







RK Yadav Lab Incharge Authorized Signatory



Page No. 1/2

Approved & Contilled EPA 1986 Recognised, ISO:9001 and OHSAS:45001 Certified





Sample Number: VTLW/08

Report No.

; VTLW/2306240013/A

S.No.	Test Parameters	Test Method	Results	Units	IS:105	IS:10500-2012	
					Acceptable Limit	Permissible Limit	
17		3111 B, 2017					
18	Selenium (as Se)	APHA 23rd Edition, 3114C 2017	*BLQ(**LOQ-0 005)	mg/l	0.01	No Relaxation	
19	Arsenic (as As)	APHA 23rd Edition, 3114C, 2017	*BLQ(**LOQ-0.005)	mg/l	0.01	0.05	
20	Total Coliform	IS : 15185 : 2016	Absent .	per 100 ml	Shall not be detectable in any 100 ml sample	-	
21	E Coli	IS: 15185: 2016	Absent	per 100 ml	Shall not be detectable in any 100 ml sample	-	
22	Sulphide	IS 3025 (P-29) :1986 RA 2019 Idometric	*BLQ(**LOQ-0_1)	mg/I	0.05	No Relaxation	
23	Free Residual Chlorine	IS 3025 (P-26):2021	*BLQ(**LOQ-0.2)	mg/l	0.2	1.0	
24	Faecal Coliform	IS:1622:1981 RA 2019	Absent	MPN	- 1	-	

*BLQ-Below Limit Of Quantification, **LOQ- Limit of Quantification

""End of Report"







RK Yadav Lab Incharge Authorized Signatory



Page No. 2/2

Approved & Centified EPA 1986 Recognised, ISO:9001 and OHSAS:45001 Certified



Sample Number: VTL/W/08

Name & Address of the Party : M/s ADAN! POWER LIMITED

Village- Raikheda, Block- Tilda Raipur 493225

APHA 23rd Edition,3111B

Chhattisgarh

: Water Sample

: VTL Team

: Gitara Hand Pump Water

Report No.

: VTLW/2306240013/B

Format No

78F-01

Party Reference No :

Report Date

: 30/06/2023

Period of Analysis

: 24/06/2023-30/06/2023

Receipt Date

: 24/06/2023

Sampling Date

; 22/06/2023

0.7

No relaxation

Sampling Type Sample Quantity : Grab : 2 Ltr

: Refrigerated

Preservation Method of sampling

Barium as Ba

Sample Collected By

Sample Description

Sampling Location

: IS 3025

S.No.	Test Parameters	Test Method	Results	Units	IS:10500-2012	
					Acceptable Limit	Permissible Limit
1	Colour	IS 3025.(P-4)1983 .RA 2017	*BLQ(**LOQ-5.0)	Hazen	5	15
2	Odour	IS : 3025 (P-5) . RA 2018	Agreeable	-	Agreeable	Agreeable
3	Taste	IS :3025 (P-8): 1984 RA 2017	Agreeable	-	Agreeable	Agreeable
4	Cyanide (as CN)	APHA 23rd Edition ,4500D,2017	*8LQ(""LOQ-5.0)	mg/l	0.05	No Relaxation
5	Mineral Oil	IS 3025 (P-39) 1989	*BLQ(**LOQ-0.05)	mg/l	0.5	No Relaxation
6	Anionic Detergents (as MSAS)	APHA 23rd Edition , 5540C 2017	*BLQ(**LOQ-0.05)	mg/l	0.2	1.0

*BLQ-Below Limit Of Quantification, **LOQ- Limit of Quantification

End of Report

*BLQ(**LOQ-0.02)

mg/l







RK Yadav Lab Incharge **Authorized Signatory**

Page No. 1/1

Approved & Committed EPA 1986 Recognised, ISO:9001 and OHSAS:45001 Certified

9 SC-40, 3rd Floor, Narayan Vihar S, Ajmer Road, Jaipur Raj. 302020

9929108691, 9810205356, 8005707098, 9549956601

2 0141-2954638

B bd@vibranttechnolab.com







Sample Number: VTL/W/09

Name & Address of the Party : M/s ADANI POWER LIMITED

Village-Raikheda, Block-Tilda Raipur 493225

Chhattisgarh

Sample Description

: Water Sample

Sampling Location

: Raikheda Tap Water : VTL Team

Sample Collected By Preservation

: Refrigerated

Method of sampling

: IS 3025

Report No.

: VTL/W/2306240014/A

Format No

7.8 F-01

Party Reference No :

Report Date

: 30/06/2023

Period of Analysis

: 24/06/2023-30/06/2023

Receipt Date

: 24/05/2023

Sampling Date

; 22/06/2023

Sampling Type

: Grab

Sample Quantity

: 2 Ltr

S.No.	Test Parameters	Test Method	Results	Units	IS:105	00-2012
					Acceptable Limit	Permissible Limit
1	pH (at 25°C)	IS . 3025 (P-11) 2022	7.88	-	6.5 to 8.5	No Relaxation
2	Turbidity	IS 3025: (P-10)1984, RA 2017	1.80	NTU	- 4	5
3	Total Hardness (as CaCO3)	IS: 3025 (P-21): 2009, RA 2019	248.00	mg/l	200	600
4	Calcium (as Ca)	IS: 3025 (P- 40): 1991 RA 2019	82 56	mg/l	75	200
5	Total Alkalinity (as CaCO3)	IS: 3025 (P-23): 1986, RA 2019	224.20	mg/l	200	600
6	Chloride (as CI)	IS: 3025 (P-32): 1988, RA 2019	62.21	mg/l	250	1000
7	Magnesium (as Mg)	IS: 3025 (P-46): 1994, RA 2019	11.66	mg/l	30	100
8	Total Dissolved Solids	IS:3025 (P-16): 1984, RA 2017	527.60	mg/l	500	2000
9	Sulphate (as SO4)	IS: 3025 (P-24): 1986, RA 2022	22.45	mg/i	200	400
10	Fluoride (as F)	APHA 23rd Edition ,4500FD :2017	0.34	mg/l	1.0	1.5
11	Nitrate (as NO3)	IS: 3025 (P-34): 1980	14.17	mg/t	45.0	No Relaxation
12	Iron (as Fe)	APHA 23rd Edition , 3111B,2017	0.28	ngri	1.0	No Relaxation
13	Aluminium (as Al)	IS 3025 (P-55): 2003, RA 2019	*BLQ(**LOQ-0 03)	mg/l	0.03	0.2
14	Boron (as B)	APHA 23rd Edition. 4500B,2017	*BLQ(**LOQ-0.2)	rng/l	ព.5	1.0
15	Zinc (as Zn)	APHA 23rd Edition,3030D, 3113 B , 2017	0.44	rmg/l	5 0	15.0
16	Copper (as Cu)	APHA 23rd Edition 3111B 2017	*BLQ(**LOQ-0 02)	mg/I	0.06	1.5
17	Manganese (as Mn)	APHA 23rd Edition, 3030D	*BLQ(**LOQ-0.05)	mg/l	0.1	0.3







RK Yadav Lab Incharge Authorized Signatory



Page No. 1/2

Approved & Certified EPA 1986 Recognised, ISO:9001 and OHSAS:45001 Certified

- 9 SC-40, 3rd Floor, Narayan Vihar 5, Ajmer Road, Jaipur Raj. 302020
- 9929108691, 9810205356, 8005707098, 9549956601





Sample Number:

VTL/W/09

Report No.

: VTLW/2306240014/A

S.No.	Test Parameters	Test Method	DH-	11-11-	10.400	00.2042
J.140.	rest Parameters	Test Metrou	Results	Units	IS:10500-2012	
					Acceptable Limit	Permissible Limit
17		3111 B, 2017				
18	Selenium (as Se)	APHA 23rd Edition, 3114C, 2017	*BLQ(**LOQ-0.005)	mg/l	0.01	No Relaxation
19	Arsenic (as As)	APHA 23rd Edition 3114C 2017	*BLQ(**LOQ-0.005)	mg/l	0.01	0.05
20	Total Coliform	IS : 15185 : 2016	Absent	per 100 ml	Shall not be detectable in any 100 ml sample	-
21	E Cali	IS 15185 2016	Absent	per 100 ml	Shall not be detectable in any 100 ml sample	-
22	Sulphide	IS 3025 (P-29) 1985 RA 2019 Idometric	*BLQ(**LOQ-0.1)	mg/l	0 05	No Relaxation
23	Free Residual Chlonne	IS 3025 (P-26):2021	"BLQ(""LOQ-0.2)	mg/l	0.2	1.0
24	Faecal Coliform	IS:1622:1981 RA 2019	Absent	MPN		-

*BLQ-Below Limit Of Quantification, **LOQ- Limit of Quantification

End of Report







NK Yadav Lab Incharge **Authorized Signatory**



Page No. 2/2

Approved and OHSAS:45001 Certified

- SC-40, 3rd Floor, Narayan Vihar S, Ajmer Road, Jaipur Raj. 302020
- 9929108691, 9810205356, 8005707098, 9549956601



Sample Number: VTLW/09

Name & Address of the Party : M/s ADANI POWER LIMITED

Report No. Format No. : VTL/W/2306240014/B

Village- Raikheda, Block- Tilda Raipur 493225

Party Reference No :

7.8 F-01

Chhattisgarh

Report Date

: 30/06/2023

Period of Analysis

: 24/06/2023-30/06/2023

Sample Description Sampling Location

: Water Sample : Raikheda Tap Water Receipt Date

: 24/08/2023

Sample Collected By

: VTL Team

Sampling Date

: 22/06/2023

Preservation

: Refrigerated

Sampling Type Sample Quantity : Grab : 2 Ur

Method of sampling

: 15 3025

S.No.	Test Parameters	Test Method	Results	Units	IS:10500-2012	
					Acceptable Limit	Permissible Limit
1	Colour	IS: 3025:(P-4)1983, :RA 2017	*BLQ(**LOQ-5.0)	Hazen	5	15
2	Odour	IS : 3025 (P-5) : RA 2018	Agreeable	_	Agreeable	Agreeable
3	Taste	IS:3025 (P-8). 1984 RA 2017	Agreeable	-	Agreeable	Agreeable
4	Cyanide (as CN)	APHA 23rd Edition ,45000,2017	*BLQ(**LOQ-5.0)	mg/f	0.05	No Relaxation
5	Mineral Oil	IS 3025 (P-39) 1989	*BLQ(**LOQ-0.05)	mg/l	0.5	No Relaxation
6	Antonic Detergents (as MBAS)	APHA 23rd Edition , 5540C 2017	*BLQ(**LOQ-0.05)	mg/l	0.2	1.0
7	Barium as Ba	APHA 23rd Edition.3111B 2017	*BLQ(**LOQ-0.02)	mg/l	0.7	No relaxation

^{*}BLQ-Below Limit Of Quantification, **LOQ- Limit of Quantification

""End of Report""







RK Yadav Lab Incharge **Authorized Signatory**

Page No. 1/1

Approved & Certified EPA 1986 Recognised, ISO:9001 and OHSAS:45001 Certified

9 SC-40, 3rd Floor, Narayan Vihar S, Ajmer Road, Jaipur Raj. 302020

9929108691, 9810205356, 8005707098, 9549956601





Sample Number: VTLW/10

Name & Address of the Party : M/s ADANI POWER LIMITED

Village- Raikheda, Block- Tilda Raipur 493225

Chhattisgarh

: VTL/W/2306240015/A Report No.

; 7.8 F-01 Format No

Party Reference No :

Report Date : 30/06/2023

Period of Analysis : 24/06/2023-30/06/2023

Receipt Date : 24/06/2023 Sampling Date : 22/06/2023

Sampling Type : Grab Sample Quantity : 2 Ltr

Sample Description Sampling Location

: Water Sample : Mura Hand Pump Water

Sample Collected By Preservation

: VTL Team : Refrigerated

Method of sampling

: IS 3025

S.No.	Test Parameters	Test Method	Results	Units	IS:10500-2012	
					Acceptable Limit	Permissible Limit
1	pH (at 25°C)	IS 3025 (P-11) 2022	7.81	-	6 5 to 8 5	No Relaxation
2	Turbidity	IS : 3025: (P-10)1984, RA 2017	*BLQ(**LOQ-1,Q)	NTU	1	5
3	Total Hardness (as CaCO3)	IS: 3025 (P-21): 2009, RA 2019	625.00	mg/l	200	600
4	Calcium (as Ca)	IS: 3025 (P- 40): 1991 RA 2019	222.44	mg/l	75	200
5	Total Alkalinity (as CaCO3)	IS: 3025 (P-23): 1986, RA 2019	231.80	mg/l	200	600
6	Chloride (as CI)	IS: 3025 (P-32): 1988, RA 2019	112.94	mg/l	250	1000
7	Magnesium (as Mg)	IS: 3025 (P-46): 1994, RA 2019	17.01	mg/l	30	100
8	Total Dissolved Solids	IS :3025 (P-16): 1984, RA 2017	832.70	mg/l	500	2000
9	Sulphate (as SO4)	IS: 3025 (P-24): 1986, RA 2022	72.61	mg/l	200	400
10	Fluoride (as F)	APHA 23rd Edition 4500FD :2017	0 29	mg/l	1.0	1.5
11	Nitrate (as NO3)	IS: 3025 (P-34): 1988	25.12	mg/t	45.0	No Relaxation
12	Iron (as Fe)	APHA 23rd Edition , 3111B,2017	0.25	ng/l	1.0	No Relaxation
13	Aluminium (as Ai)	IS 3025 (P-55): 2003. RA 2019	*BLQ(**LOQ-0 03)	mg/l	0.03	0.2
14	Boron (as B)	APHA 23rd Edition, 4500B,2017	*BLQ(**LOQ-0.2)	mg/l	0.5	1.0
15	Zinc (as Zn)	APHA 23rd Edition,3030D 3113 B . 2017	0.45	mg/l	5.0	15.0
16	Copper (as Cu)	APHA 23rd Edition 3111B 2017	*BLQ(**LOO-0.02)	mg/l	0.05	1.5
17	Manganese (as Mn)	APHA 23rd Edition 3030D	*BLQ(**LOQ-0 05)	mg/l	0.1	0.3







RK Yadav Lab Incharge Authorized Signatory



Page No. 1/2

Approved a Certation EPA 1986 Recognised, ISO:9001 and OHSAS:450D1 Certified



9 SC-40, 3rd Floor, Narayan Vihar S, Ajmer Road, Jaipur Raj. 302020

9929108691, 9810205356, 8005707098, 9549956601





Sample Number: VTL/W/10

Report No.

: VTL/W/2306240015/A

S.No.	Test Parameters	Test Method	Results	Units	IS:10500-2012	
					Acceptable Limit	Permissible Limit
17		3111 B, 2017				
18	Selenium (as Se)	APHA 23rd Edition 3114C, 2017	*DLQ(**LOQ-0.005)	mg/l	0.01	No Relaxation
19	Arsenic (as As)	APHA 23rd Edition, 3114C, 2017	*BLQ(**LOQ-0.005)	mg/l	0.01	0.05
20	Total Celiform	IS : 15185 : 2016	Absent	per 100 ml	Shall not be detectable in any 100 ml sample	-
21	E Coli	IS = 15185 = 2016	Absent	per 100 ml	Shall not be detectable in any 100 ml sample	-
22	Sulphide	IS 3025 (P-29) 1986 RA 2019 Idometric	*BLQ(**LOQ-0.1)	mg/l	0.05	No Relaxation
23	Free Residual Chlorine	IS 3025 (P-26):2021	*BLQ(**LOQ-0.2)	mg/1	0.2	1.0
24	Faecal Coliform	IS :1622 :1981 RA 2019	Absent	MPN	-	

^{*}BLQ-Below Limit Of Quantification, **LOQ- Limit of Quantification

End of Report







RK Yadav Lab Incharge Authorized Signatory



Page No. 2/2



Sample Number: VTL/W/10

Name & Address of the Party : M/s ADANI POWER LIMITED

Village- Raikheda, Block- Tilda Raipur 493225

Chhattisgarh

. Water Sample

: Mura Hand Pump Water

Report No.

: VTL/W/2306240015/B

Format No

- 7.8 F-01

Party Reference No :

Report Date

30/06/2023

Period of Analysis

: 24/06/2023-30/06/2023

Receipt Date

: 24/06/2023

Sampling Date Sampling Type ; 22/06/2023

Sample Quantity

: Grab : 2 Ltr

Sample Collected By Preservation

: VTL Team : Refrigerated

Method of sampling

Sample Description

Sampling Location

: IS 3025

S.No.	. Test Parameters	Test Method	Results .	Units	19:10500-2012	
					Acceptable Limit	Permissible Limit
1	Colour	IS 3025 (P-4)1983, RA 2017	*BLQ(**LOQ-5 0)	Hazen	5	15
2	Odour	IS : 3025 (P-5) : RA 2018	Agreeable	-	Agreeable	Agreeable
3	Taste	IS :3025 (P-8): 1984 RA 2017	Agreeable	-	Agreeable	Agreeable
4	Cyanide (as CN)	APHA 23rd Edition ,4500D,2017	*BLQ(**LOQ-5.0)	mg/l	0.05	No Relaxation
5	Mineral Oil	IS 3025 (P-39) 1989	*BLQ(**LOQ-0.05)	mg/l	0.5	No Relaxation
G	Anionic Detergents (as MDAS)	APHA 23rd Edition , 5540C 2017	*DLQ(**LOQ-0.05)	mg/l	0.2	1.0
7	Barium as Ba	APHA 23rd Edition.3111B 2017	*BLQ(**LOQ-0.02)	mg/l	0.7	No relaxation

^{*}BLQ-Delow Limit Of Quantification, **LOQ- Limit of Quantification

""End of Report"







RK Yadav Lab Incharge Authorized Signatory

Page No 1/1

Approved Recognised, ISO:9001 and OHSAS:45001 Certified

- 9 SC-40, 3rd Floor, Narayan Vihar S, Ajmer Road, Jaipur Raj. 302020
- 9929108691, 9810205356, 8005707098, 9549956601





Sample Number: VTL/W/11

Name & Address of the Party

: M/s ADANI POWER LIMITED

Village- Raikheda, Block- Tilda Raipur 493225

Chhattisgarh

: VTL/W/2306240016/A Report No.

: 7.8 F-01 Format No

Party Reference No :

: 30/06/2023 Report Date

Period of Analysis : 24/06/2023-30/06/2023

Receipt Date : 24/06/2023 Sampling Date : 22/06/2023

Sampling Type : Grab Sample Quantity : 2 Ltr

Sample Description

Sampling Location

: Water Sample : Piezometer Well No.-02 (Near Mura Gate)

Sample Collected By Preservation

: VTL Team : Refrigerated

Method of sampling

: IS 3025

S.No.	Test Parameters	Test Method	Results	Units	IS:10500-2012	
		1			Acceptable	Permissible Limit
1	pH (at 25°C)	IS: 3025 (P-11): 2022	7.51	-	65 to 85	No Relaxation
2	Turbidity	IS: 3025: (P-10)1984, RA 2017	*BLQ(**LOQ-1.0)	NTU	1	5
3	Total Hardness (as CaCO3)	IS: 3025 (P-21): 2009, RA 2019	190.00	mg/l	200	600
4	Calcium (as Ca)	IS: 3025 (P- 40): 1991 RA 2019	54.51	mg/l	75	200
5	Total Alkalinity (as CaCO3)	IS: 3025 (P-23). 1986, RA 2019	185.20	mg/l	200	600
6	Chloride (as Cl)	IS: 3025 (P-32); 1988, RA 2019	61.26	mg/l	250	1000
7	Magnesium (as Mg)	IS: 3025 (P-46): 1994, RA 2019	13.12	mg/l	30	100
8	Total Dissolved Solids	IS :3025 (P-16). 1984, RA 2017	307.60	mg/l	500	2000
9	Suiphate (as SO4)	IS: 3025 (P-24): 1986, RA 2022	19.90	mg/l	200	400
10	Fluoride (as F)	APHA 23rd Edition ,4500FD :2017	0.37	mg/l	1.0	1,5
11	Nitrate (as NO3)	IS: 3025 (P-34): 1988	12.52	mg/l	45.0	No Relaxation
12	Iron (as Fe)	APHA 23rd Edition . 3111B,2017	0.19	mg/l	1.0	No Relaxation
13	Aluminium (as Ali	IS 3025 (P-55): 2003, RA 2019	*BLQ(**LOQ-0 03)	mg/l	0.03	0.2
14	Boron (as B)	APHA 23rd Edition, 4500B,2017	*BLQ(**LOQ-0.2)	mg/l	0.5	10
15	Zinc (as Zn)	APHA 23rd Edition,3030D, 3113 B . 2017	0.38	mg/l	5.0	15.0
16	Copper (as Cu)	APHA 23rd Edition 3111B 2017	*BLQ(**LOQ-0.02)	mg/l	0.05	1,5
17	Manganese (as Mn)	APHA 23rd Edition, 3030D	*BLQ(**LOQ-0 05)	mg/I	0.1	0.3







RK Yadav Lab Incharge Authorized Signatory



Page No. 1/2

Approved & Certified EPA 1986 Recognised, ISO:9001 and OHSAS:45001 Certified

- SC-40, 3rd Floor, Narayan Vihar 5, Ajmer Road, Jaipur Raj. 302020
- 9929108691, 9810205356, 8005707098, 9549956601





Sample Number: VTL/W/11

Report No.

; VTLW/2306240016/A

S.No.	Test Parameters	Test Method	Results	Units	IS:10500-2012	
					Acceptable Limit	Permissible Limit
17		3111 B, 2017				
18	Selenium (as Se)	APHA 23rd Edition, 3114C, 2017	*BLQ(**LOQ-0 005)	rng/l	0.01	No Relaxation
19	Arsenic (as As)	APHA 23rd Edition, 3114C. 2017	*BLQ(**LOQ-0 005)	mg/l	0.01	0.05
20	Total Coliform	IS : 15185 : 2016	Absent	per 100 ml	Shall not be detectable in any 100 ml sample	_
21	E Coli	IS : 15185 : 2016	Absent	per 100 ml	Shall not be detectable in any 100 ml sample	-
22	Sulphide	IS 3025 (P-29) :1986 RA 2019	*BLQ(**LOQ-0.1)	rng/l	0.05	No Relaxation
23	Free Residual Chlorine	IS 3025 (P-26):2021	*BLQ(**LOQ-0.2)	mg/l	0.2	10
24	Faecal Coliform	IS :1622 :1981 RA 2019	Absent	MPN	-	-

*BLQ-Below Limit Of Quantification, **LOQ- Limit of Quantification

""End of Report"







RK Yadav Lab Incharge Authorized Signatory



Page No 2/2

Approved Contilled a EPA 1986 Recognised, ISO:9001 and OHSAS:45001 Certified

9 SC-40, 3rd Floor, Narayan Vihar S, Ajmer Road, Jaipur Raj. 302020

9929108691, 9810205356, 8005707098, 9549956601



Sample Number: VTL/W/11

Name & Address of the Party : M/s ADAMI POWER LIMITED

Village- Raikheda, Block- Tilda Raipur 493225

Chhattisgarh

Sample Description : Water Sample

Sampling Location : Piezometer Well No.-02 (Near Mura Gate)

Sample Collected By : VTL Team Preservation : Refrigerated Method of sampling : IS 3025

Report No. : VTL/W/2306240016/B

Format No 78 F-01

Party Reference No :

Report Date : 30/06/2023

Period of Analysis : 24/06/2023-30/06/2023

Receipt Date : 24/06/2023 Sampling Date : 22/08/2023

Sampling Type : Grab Sample Quantity : 2 Ltr

S.No.	Test Parameters	Test Method	Results	Units	IS:10500-2012	
					Acceptable Limit	Permissible Limit
1	Colour	IS: 3025:(P-4)1983, :RA 2017	*BLQ(**LOQ-5.0)	Hazen	5	15
2	Odour	IS : 3025 (P-5) : RA 2018	Agreeable		Agreeable	Agreeable
3	Taste	IS :3025 (P-8): 1984 RA 2017	Agreeable	-	Agreeable	Agreeable
4	Cyanide (as CN)	APHA 23rd Edition ,4500D,2017	*BLQ(**LOQ-5.0)	/ng/l	0.05	No Relaxation
5	Mineral Oil	IS 3025 (P-39) 1969	*BLQ(***LOQ-0.05)	mg/I	0.5	No Relaxation
6	Anionic Octorgents (as MBAS)	APHA 23rd Edition , 5540C 2017	*BLQ(**LOQ-0.05)	rng/l	0.2	1.0
7	Barium es Ba	APHA 23rd Edition,3111B 2017	*BLQ(**LOO-0.02)	mg/l	0.7	No relaxation

^{*}BLQ-Below Limit Of Quantification, **LOQ- Limit of Quantification

End of Report







RK Yadav Lab Incharge **Authorized Signatory**

Page No. 1/1

Approved & Certified PPA 1986 Recognised, ISO:9001 and OHSAS:45001 Certified







Sample Number: VTL/W/12

Name & Address of the Party : M/s ADANI POWER LIMITED

Village- Raikheda, Block- Tilda Raipur 493225

Chhattisgarh

: Water Sample

: Plezometer Well No.-03

Report No.

: VTL/W/2306240017/A

Format No

Party Reference No :

7.8 F-01

Report Date

: 30/06/2023

: 24/06/2023-30/06/2023

Period of Analysis Receipt Date

: 24/06/2023

Sampling Date

; 22/06/2023

Sampling Type Sample Quantity

: Grap : 2 Ltr

Sample Collected By Preservation Method of sampling

Sample Description

Sampling Location

: Refrigerated : IS 3025

: VTL Team

S.No.	Test Parameters	Test Method	Results	Units	IS:10500-2012	
					Acceptable Limit	Permissible Limit
1	pH (at 25°C)	IS : 3025 (P-11) : 2022	7.60	-	65 to 85	No Relaxation
2	Turbidity	IS : 3025: (P-10)1984, RA 2017	*BLQ(**LOQ-1 0)	NTU	1	5
3	Total Hardness (as CaCO3)	IS: 3025 (P-21): 2009, RA 2019	204.00	mg/l	200	600
4	Calcium (as Ca)	IS: 3025 (P- 40): 1991 RA 2019	59.32	mg/l	75	200
5	Total Alkalinity (as CaCO3)	IS: 3025 (P-23): 1986, RA 2019	193.80	mg/l	200	600
6	Chloride (as Cl)	IS: 3025 (P-32): 1988, RA 2019	63.17	mg/l	250	1000
7	Magnesium (as Mg)	IS: 3025 (P-46). 1994, RA 2019	13.61	mg/i	30	100
8	Total Dissolved Solids	IS 3025 (P-16): 1984, RA 2017	361,10	mg/l	500	2000
9	Sulphate (as SO4)	IS: 3025 (P-24): 1986, RA 2022	20.66	mg/l	200	400
10	Fluoride (as F)	APHA 23rd Edition 4500FD :2017	0.53	rmg/t	1.0	1.5
11	Nitrate (as NO3)	IS: 3025 (P-34) 1988	15.71	mg/l	45.0	No Relaxation
12	Iron (as Fe)	APHA 23rd Edition . 3111B,2017	0.20	mg/l	1.0	No Relaxation
13	Aluminium (as Al)	IS 3025 (P-55): 2003, RA 2019	*BLQ(**LOQ-0 03)	mg/l	0.03	0.2
14	Boron (as B)	APHA 23rd Edition, 4500B,2017	*BLQ **LOQ-0.2)	mg/l	0.5	10
15	Zinc (as Zn)	APHA 23rd Edition, 3030D, 3113 B , 2017	0.36	mg/l	5.0	15.0
16	Copper (as Cu)	APHA 23rd Edition 3111B 2017	*BLQ(**LOQ-0 02)	mg/l	0.05	1.5
17	Manganese (as Mn)	APHA 23rd Edition, 3030D,	"BLQ(*"LOQ-0.05)	mg/l	0.1	0.3







RK Yadav Lab Incharge Authorized Signatory



Page No. 1/2

Approved & Condition EPA 1986 Recognised, ISO:9001 and OHSAS:45001 Certified

- SC-40, 3rd Floor, Narayan Vihar S, Ajmer Road, Jaipur Raj. 302020
- 9929108691, 9810205356, 8005707098, 9549956601





Sample Number: VTL/W/12

Report No.

: VTL/W/2306240017/A

S.No.	Test Parameters	Test Method	Results	Units	IS:10500-2012	
					Acceptable Limit	Permissible Limit
17		3111 B, 2017				
18	Selenium (as Se)	APHA 23rd Edition, 3114C, 2017	*BLQ(**LOQ-0.005)	mg/I	0.01	No Relaxation
19	Arsenic (as As)	APHA 23rd Edition, 3114C, 2017	*BLQ(**LOQ-0.005)	mg/l	0.01	0.05
20	Total Coliform	IS : 15185 : 2016	Absent	per 100 ml	Shall not be detectable in any 100 ml sample	_
21	E.Coll	IS : 15185 : 2016	Absent	per 100 ml	Shall not be detectable in any 100 ml sample	_
22	Sulphide	IS 3025 (P-29) :1986 RA 2019 Idometric	*BLQ(**LOQ-0.1)	mg/I	0.05	No Relaxation
23	Free Residual Chlorine	IS 3025 (P-26):2021	*BLQ(**LOQ-0.2)	mg/t	0.2	1.0
24	Faecal Coliform	IS :1622 :1981 RA 2019	Absent	MPN	-	_

*BLQ-Below Limit Of Quantification, **LOQ- Limit of Quantification

""End of Report""









RK Yadav Lab Incharge Authorized Signatory



Page No 2/2

Approved & Certified EPA 1986 Recognised, ISO:9001 and OHSAS:45001 Certified



Sample Number: VTL/W/12

Name & Address of the Party : M/s ADANI POWER LIMITED

Village- Raikheda, Block- Tilda Raipur 493225

Chhattisgarh

: Water Sample

: Piezometer Well No -03

Report No.

: VTLW/2306240017/B

: 7.8 F-01 Format No Party Reference No :

Report Date

: 30/06/2023

Period of Analysis : 24/06/2023-30/06/2023

Receipt Date

: 24/06/2023

Sampling Date

: 22/05/2023

Sampling Type

: Grab

: VTL Team : Refrigerated

Method of sampling

Preservation

Sample Description

Sampling Location

Sample Collected By

: 15 3025

Sample Quantity : 2 LI

3.No.	. Test Parameters	Test Method	Results	Units	IS:10500-2012	
					Acceptable Limit	Permissible Limit
1	Colour	IS 3025.(P-4)1983, RA 2017	*BLQ(**LOQ-5,0)	Hazen	5	15
2	Odour	IS: 3025 (P-5) RA 2018	Agreeable	-	Agreeable	Agreeable
3	Taste	IS :3025 (P-8): 1984 RA 2017	Agreeable	-	Agreeable	Agreeable
4	Cyanide (as CN)	APHA 23rd Edition ,4500D,2017	*BLQ(**LOQ-5.0)	mg/l	0.05	No Relaxation
5	Mineral Oil	IS 3025 (P-39) 1989	*BLQ(**LOQ-0.05)	mg/l	0.5	No Relaxation
6	Anionic Detergents (as MBAS)	APHA 23rd Edition , 5540C 2017	*BLQ(**LOQ-0.05)	mg/l	0.2	1.0
7	Barium as Ba	APHA 23rd Edition,3111B 2017	*BLQ(**LOQ-0.02)	mg/l	0.7	No relaxation

*BLQ-Below Limit Of Quantification, **LOQ Limit of Quantification

End of Report







RK Yadav Lab Incharge **Authorized Signatory**

Page No. 1/1

Approved L Continue EPA 1986 Recognised, ISO:9001 and OHSAS:45001 Certified







Sample Number: VTL/W/13

Name & Address of the Party : M/s ADANI POWER LIMITED

Village Raikhoda, Block-Tilda Raipur 493225

Chhattisgarh

Report No.

: VTLW/2306240018/A

Format No

; 7 8 F-01

Party Reference No :

Report Date

: 30/06/2023

Period of Analysis

: 24/06/2023-30/06/2023

Receipt Date

; 24/06/2023

Sampling Date

: 22/06/2023

Sampling Type

: Grab

Sample Quantity

: 2 Ltr

Sample Description

Sampling Location

: Water Sample : Piezometer Wall No.-01

Sample Collected By

: VTL Team

Preservation Method of sampling : Refrigerated : IS 3025

S.No.	Test Parameters	Test Method	Results	Unita	IS:105	00-2012
			•		Acceptable Limit	Permissible Limit
1	pH (at 25°C)	IS : 3025 (P-11) . 2022	7.63		6.5 to 8.5	No Relaxation
2	Turbidity	IS: 3025; (P-10)1984, RA 2017	*BLQ(**LOQ-1.0)	NTU	1	5
3	Total Hardness (as CaCO3)	IS: 3025 (P-21), 2009, RA 2019	230.00	mg/l	200	600
4	Calcium (as Ca)	IS: 3025 (P-40): 1991 RA 2019	64.93	mg/l	75	200
5	Total Alkailnity (as CaCO3)	IS: 3025 (P-23): 1986, RA 2019	218.50	mg/l	200	600
8	Chloride (as Cl)	IS: 3025 (P-32): 1988, RA 2019	65.09	mg/l	250	1000
7	Magnesium (as Mg)	IS: 3025 (P-46): 1994, RA 2019	16.52	mg/l	30	100
8	Total Dissolved Solids	IS :3025 (P-16): 1984, RA 2017	382.70	mg/l	500	2000
9	Sulphate (as SO4)	IS: 3025 (P-24): 1986, RA 2022	22.61	mg/l	200	400
10	Fluoride (as F)	APHA 23rd Edition ,4500FD :2017	0.55	mg/l	1.0	1.5
11	Nitrate (as NO3)	IS: 3025 (P-34): 1988	19.40	mg/l	45.0	No Relaxation
12	Iron (as Fe)	APHA 23rd Edition , 3111B,2017	0.21	mg/l	1.0	No Relaxation
13	Aluminium (as Al)	IS 3025 (P-55): 2003, RA 2019	*BLQ(**LOQ-0.03)	mg/l	0.03	0.2
14	Boron (as B)	APHA 23rd Edition, 4500B,2017	*BLQ(**LOQ-0.2)	mg/l	0.5	1.0
15	Zinc (as Zn)	APHA 23rd Edition,3030D, 3113 B , 2017	0.34	mg/l	5.0	15.0
16	Copper (as Cu)	APHA 23rd Edition 3111B 2017	"BLQ(**LOQ-0 02)	mg/l	0.05	1.5
17	Manganese (as Mn)	APHA 23rd Edition, 3030D,	*BLQ(**LOQ-0.05)	mg/l	01	0.3







RK Yadav Lab Incharge Authorized Signatory



Page No. 1/2



Approved & Cortifled EPA 1986 Recognised, ISO:9001 and OHSAS:45001 Certified





Sample Number: VTLW/13

Report No.

: VTLW/2306240018/A

S.No.	Test Parameters	Test Parameters Test Method	Results	Units	IS:10500-2012	
					Acceptable Limit	Permissible Limit
17		3111 B, 2017				
18	Selenium (as Se	APHA 23rd Edition, 3114C, 2017	*BLQ(**LOQ-0 005)	mg/l	0.01	No Relaxation
19	Arsenic (as As)	APHA 23rd Edition 3114C, 2017	*BLQ(**LOQ-0.005)	mg/l	0.01	0,05
20	Total Coliform	IS : 15185 : 2016	Absent	per 100 ml	Shall not be detectable in any 100 ml sample	
21	E. Coli	IS : 15186 : 2016	Absent	per 100 ml	Shall not be detectable in any 100 ml sample	-
22	Sulphide	IS 3025 (P-29) :1986 RA 2019 Idometric	*BLQ(**LOQ-0.1)	mg/l	0.05	No Relaxation
23	Free Residual Chlorine	IS 3025 (P-26):2021	*BLQ(**LOQ-0.2)	mg/l	0.2	1.0
24	Faecal Coliform	IS:1622:1981 RA 2019	Absent	MPN		

*BLQ-Below Limit Of Quantification, **LOQ- Limit of Quantification

End of Report







RK Yadav Lab Incharge Authorized Signatory



Page No. 2/2

Approved & Certified EPA 1986 Recognised, ISO:9001 and OHSAS:45001 Certified

9 SC-40, 3rd Floor, Narayan Vihar S, Ajmer Road, Jaipur Raj. 302020

9929108691, 9810205356, 8005707098, 9549956601





Sample Number: VTL/W/13

Sample Description

Sampling Location

Preservation

Sample Collected By

Name & Address of the Party : M/s ADANI POWER LIMITED

Village Raikheda, Block-Tilda Raipur 493225

Chhattisgarh

: Water Sample

: VTL Team

: Piezometer Well No -01

Report No.

: VTLW/2306240018/B

Format No

; 7.8 F-01

Party Reference No :

Report Date

: 30/06/2023

Period of Analysis

: 24/06/2023-30/06/2023

Receipt Date

: 24/06/2023

Sampling Date

Sample Quantity

: 22/05/2023

Sampling Type

: Grab : 2 Ltr

: Refrigerated

Method of sampling : 15 3025

S.No.	Test Parameters	Test Method	Results	Units	IS:10500-2012	
					Acceptable Limit	Permissible Limit
1	Colour	IS: 3025 (P-4)1983, .RA 2017	*BLQ(**LOQ-5.0)	Hazen	5	15
2	Odour	IS: 3025 (P-5): RA 2018	Agreeable	-	Agreeable	Agreeable
3	Taste	IS :3025 (P-8): 1984 RA 2017	Agreeable	-	Agreeable	Agreeable
4	Cyanide (as CN)	APHA 23rd Edition ,4500D,2017	*BLQ(**LOQ-5.0)	mg/l	0.05	No Relaxation
5	Mineral Oil	IS 3025 (P-39) 1989	*BLQ(**LOQ-0.05)	mg/l	0.5	No Relaxation
6	Anionic Detergents (as MBAS)	APHA 23rd Edition , 5540C 2017	"BLQ(**LOQ-0.05)	mg/l	0.2	1.0
7	Barium as Ba	APHA 23rd Edition,31118 2017	"BLQ(""LOQ-0.02)	mg/l	0.7	No relaxation

^{*}BLQ-Below Limit Of Quantification, **LOQ- Limit of Quantification

"End of Report"







RK Yadav Lab Incharge Authorized Signatory

Page No. 1/1

EPA 1986 Recognised, ISO:9001 and OHSAS:45001 Certified





Sample Number: VTL/W/14

Name & Address of the Party : M/s ADANI POWER LIMITED

Village- Raikheda, Block- Tilda Raipur 493225

Chhattisgarn

Report No.

: VTLW/2306240019/A

Format No

: 78 F-01

Report Date

: 30/06/2023

Period of Analysis

Party Reference No :

: 24/06/2023-30/06/2023

Receipt Date

24/08/2023

Sampling Date

Sampling Type

Sample Quantity

: 22/06/2023 : Grab

: 2 Ltr

: VTL Team : Refrigerated

: Water Sample

: Piezometer Well No -04

Method of sampling

Preservation

Sample Description

Sampling Location

Sample Collected By

: IS 3025

S.No.	Test Parameters	Test Method	Results	Units	IS:10500-2012	
					Acceptable Limit	Permissible Limit
1	pH (at 25°C)	IS 3025 (P-11) 2022	7.69	-	65 to 85	No Relaxation
2	Turbidity	IS : 3025: (P-10)1984 RA 2017	*BLQ(**LOQ-1.0)	NTU	1	5
3	Total Hardness (as CaCO3)	IS: 3025 (P-21): 2009, RA 2019	256 00	mg/l	200	600
4	Calcium (as Ca)	IS: 3025 (P-40): 1991 RA 2019	76,15	mg/l	75	200
5	Total Alkalinity (as CaCO3)	IS: 3025 (P-23): 1986, RA 2019	235.60	mg/l	200	600
6	Chloride (as CI)	IS: 3025 (P-32): 1988, RA 2019	69.87	mg/l	250	1000
7	Magnesium (as Mg)	IS: 3025 (P-46): 1994, RA 2019	15.04	mg/l	30	100
8	Total Dissolved Solids	IS :3025 (P-16): 1984, RA 2017	565.40	mg/l	500	2000
9	Sulphate (as SO4)	IS: 3025 (P-24): 1986, RA 2022	26.91	mg/l	200	400
10	Fluoride (as F)	APHA 23rd Edition ,4500FD :2017	0.58	mg/l	1.0	1.5
11	Nitrate (as NO3)	IS: 3025 (P-34): 1988	21.07	ng/t	45.0	No Relaxation
12	Iron (as Fe)	APHA 23rd Edition , 3111B,2017	0.24	Ngm	1.0	No Relaxation
13	Aluminium (as Al)	IS 3025 (P-55): 2003, RA 2019	*BLQ(**LOQ-0 03)	mg/l	0.03	0.2
14	Boron (as 8)	APHA 23rd Edition, 4500B,2017	*BLQ(**LOQ-0,2)	mg/l	0.5	1.0
15	Zinc (as Zn)	APHA 23rd Edition,3030D, 3113 B , 2017	0.36	mg/i	5.0	15.0
16	Copper (as Cu)	APHA 23rd Edition 3111B 2017	*BLO(**LOQ-0 02)	mg/l	0.05	1.5
17	Manganese (as Mn)	APHA 23rd Edition, 3030D,	*BLQ(**LOQ-0 05)	mg/l	0.1	0.3







RK Yadav Lab Incharge Authorized Signatory



Page No. 1/2

Approved & Cartified EPA 1986 Recognised, ISO:9001 and OHSAS:45001 Certified



- 9 SC-40, 3rd Floor, Narayan Vihar S, Ajmer Road, Jaipur Raj. 302020
- 9929108691, 9810205356, 8005707098, 9549956601

2 0141-2954638





Sample Number: VTLW/14

Report No.

: VTLW/2306240019/A

S.No.	Test Parameters	rs Test Method	Results	Units	IS:10500-2012	
					Acceptable Limit	Permissible Limit
17		3111 B, 2017				
18	Selenium (as Se)	APHA 23rd Edition, 3114C, 2017	"BLQ(""LOQ-0.005)	mg/l	0.01	No Relaxation
19	Arsenic (as As)	APHA 23rd Edition, 3114C, 2017	"BLQ(**LOQ-0 005)	mg/i	0.01	0.05
20	Total Coliform	IS: 15185: 2016	Absent	per 100 ml	Shall not be detectable in any 100 ml sample	**
21	E Coli	IS : 15185 : 2016	Absent	per 100 mi	Shall not be detectable in any 100 mi sample	*
22	Sulphide	IS 3025 (P-29) :1986 RA 2019 Idometric	"BLQ(""LOQ-0.1)	mg/l	0.05	No Relaxation
23	Free Residual Chlorine	IS 3025 (P-26):2021	"BLQ(""LOQ-0.2)	mg/l	0.2	1.0
24	Faecal Coliform	IS :1622 :1981 RA 2019	Absent	MPN		-

End of Report







RK Yadav Lab Incharge **Authorized Signatory**



Page No 2/2

Approved & Gentlind EPA 1986 Recognised, ISO:9001 and OHSAS.45001 Certified

- 9 SC-40, 3rd Floor, Narayan Vihar S, Ajmer Road, Jaipur Raj. 302020
- 9929108691, 9810205356, 8005707098, 9549956601



Sample Number: VTL/W/14

Name & Address of the Party : M/s ADANI POWER LIMITED

Village- Reikheda, Block- Tilda Raipur 493225

Chhattisgarn

* Water Sample

: Piezometer Well No -04

Report No.

: VTLW/2306240019/8

Format No

: 7.6 F-01

Party Reference No : Report Date

: 30/06/2023

Period of Analysis : 24/06/2023 30/06/2023

Receipt Date

: 24/06/2023

Sampling Date

Sampling Type

: 22/06/2023

Sample Quantity

: Grab : 2 Ltr

Sample Collected By Preservation

: VTL Team : Refrigerated

Method of sampling

Sample Description

Sampling Location

: IS 3025

S.No.	Test Parameters	Test Method	Results	Units	IS:10500-2012	
					Acceptable Limit	Permissible Limit
1	Colour	IS: 3025:(P-4)1983, RA 2017	*BLQ(**LOQ-5.0)	Hazen	5	15
2	Odour	IS : 3025 (P-5) : RA 2018	Agreeable	-	Agreeable	Agreeable
3	Taste	IS :3025 (P-8): 1984 RA 2017	Agreeable	-	Agreeable	Agreeable
4	Cyanide (as CN)	APHA 23rd Edition ,4500D,2017	"BLQ(""LOQ-5.0)	mg/l	0.05	No Relaxation
5	Mineral Oil	IS 3025 (P-39) 1989	*BLQ(**LOQ-0.05)	mg/l	0.5	No Relaxation
6	Anionic Detergents (as MBAS)	APHA 23rd Edition , 5540C 2017	*BLQ(**LOQ-0.05)	mg/l	0.2	1.0
7	Barium as Ba	APHA 23rd Edition,3111B 2017	"BLQ(""LOQ-0.02)	mg/l	0.7	No relaxation

^{*}BLQ-Below Limit Of Quantification, **LOQ- Limit of Quantification

""End of Report""



Checked by



RK Yadav Lab Incharge **Authorized Signatory**

Page No. 1/1

Approved & Certified FPA 1986 Recognised, ISO:9001 and OHSAS:45001 Certified







Sample Number: VTLW/15

Name & Address of the Party : M/s ADANI POWER LIMITED

Village Raikheda, Block-Tilda Raipur 493225

Chhattisgarh

Report No.

: VTLW/2308240020/A

Format No : 7.8 F-01

Party Reference No :

Report Date : 30/06/2023

Period of Analysis : 24/06/2023-30/06/2023

Receipt Date : 24/06/2023 Sampling Date 1 22/06/2023

Sampling Type : Grab Sample Quantity :2 Lt

Sample Description

: Water Sample

Sampling Location Sample Collected By

: Prezometer Wall No -05 : VTL Team

Preservation

: Refrigerated

Method of sampling

: IS 3025

S.No.	Test Parameters	Test Method	Results	Units	IS:10500-2012	
					Acceptable Limit	Permissible Limit
1	pH (at 25°C)	IS: 3025 (P-11): 2022	7.76	-	6.5 to 8.5	No Relaxation
2	Turbidity	IS 3025 (P-10)1984, RA 2017	*BLQ(**LOQ-1.0)	NTU	1	5
3	Total Hardness (as CaCO3)	IS: 3025 (P-21): 2009, RA 2019	270.00	mg/l	200	600
4	Cálcium (as Ca)	IS: 3025 (P- 40): 1991 RA 2019	80.16	mg/l	75	200
5	Total Alkalinity (as CaCO3)	IS: 3025 (P-23): 1988, RA 2019	247.00	mg/l	200	600
6	Chloride (as Cl)	IS: 3025 (P-32): 1988, RA 2019	74.66	mg/l	250	1000
7	Magnesium (as Mg)	IS: 3025 (P-45): 1994, RA 2019	17.01	mg/l	30	100
8	Total Dissolved Solids	IS :3025 (P-16): 1984, RA 2017	579.70	mg/l	500	2000
9	Sulphate (as SO4)	IS: 3025 (P-24): 1986, RA 2022	28.34	mg/l	200	400
10	Fluoride (as F)	APHA 23rd Edition ,4500FD :2017	0.62	mg/l	1.0	1.5
11	Nitrate (as NO3)	IS: 3025 (P-34): 1988	22.14	mg/f	45.0	No Relaxation
12	Iron (as Fe)	APHA 23rd Edition , 3111B,2017	0.18	rng/l	1.0	No Relaxation
13	Aluminium (as Al)	IS 3025 (P-55): 2003, RA 2019	*BLQ(**LOQ-0.03)	mg/l	0.03	0.2
14	Boron (as B)	APHA 23rd Edition, 4500B,2017	*BLQ(**LOQ-0.2)	mg/l	0.5	1.0
15	Zinc (as Zn)	APHA 23rd Edition,3030D 3113 B , 2017	0.29	mg/l	5.0	15.0
16	Copper (as Cu)	APHA 23rd Edition 3111B 2017	*BLQ(**LOQ-0.02)	mg/l	0.05	1.5
17	Manganese (as Mn)	APHA 23rd Edition, 3030D,	*BLQ(**LOQ-0.05)	mg/l	0.1	03







RK Yaday Lab Incharge Authorized Signatory.



Page No. 1/2



Approx (1.44 Tridied) EPA 1986 Recognised, ISO:9001 and OHSAS:45001 Certified





Sample Number: VTL/W/15

Report No.

: VTL/W/2306240020/A

S No.	Test Parameters	meters Test Method	Results	Units	18:10500-2012	
					Acceptable Limit	Permissible Limit
17		3111 B, 2017				
18	Selenium (as Se)	APHA 23rd Edition, 3114C, 2017	*BLQ(**LOQ-0 005)	mg/l	0.01	No Relaxation
19	Arsenic (as As)	APHA 23rd Edition, 3114C, 2017	*BLQ(**LOQ-0.005)	mg/i	0.01	G 05
20	Total Coliform	IS : 15186 : 2016	Absent	per 100 mi	Shall not be detectable in any 100 ml sample	
21	E.Coli	IS : 15185 : 2016	Absent	per 100 ml	Shall not be detectable in any 100 ml sample	-
22	Sulphide	IS 3025 (P-29) :1986 RA 2019 Idometric	*BLQ(**LOQ-0.1)	mg/l	0.05	No Relaxation
23	Free Residual Chlorine	IS 3025 (P-26):2021	*BLQ(**LOQ-0.2)	mg/l	0.2	1.0
24	Faecal Coliform	IS :1622 :1981 RA 2019	Absent	MPN		-

"Bt.Q-Below Limit Of Quantification, **LOQ-Limit of Quantification

End of Report









RK Yadav < Lab Incharge Authorized Signatory



Page No 2/2

Approved a certified FPA 1986 Recognised, ISO:9001 and OHSAS:45001 Certified



Sample Number: VTLAV/15

Name & Address of the Party : M/s ADANI POWER LIMITED

Village- Raikheda, Block- Tilde Reipur 493225

Chhattisgarh

Report No.

: VTL/W/2306240020/B

Format No

: 7.8 F-01

Report Date

: 30/06/2023

Period of Analysis

Party Reference No :

: 24/06/2023-30/06/2023

Receipt Date

: 24/06/2023

Sampling Date

: 22/06/2023

Sampling Type

: Grati

Sample Quantity

: 2 Lt

Sample Description

Sampling Location

: Water Sample

Sample Collected By

: Piezometer Well No -05 : VTL Team

Preservation

: Refrigerated

Method of sampling

: 15 3025

S.No.	. Test Parameters	Test Method	Results	Units	IS:10500-2012	
					Acceptable Limit	Permissible Limit
1	Colour	IS 3025 (P-4)1983 RA 2017	*BLQ(**LOQ-5.0)	Hazen	5	15
2	Odour	IS : 3025 (P-5) : RA 2018	Agreeable	-	Agreeable	Agreeable
3	Taste	IS :3025 (P-8): 1984 RA 2017	Agreeable -	-	Agreeable	Agreeable
4	Cyanide (as CN)	APHA 23rd Edition ,4500D,2017	*BLQ(**LOQ-5.0)	mg/l	0.05	No Relaxation
5	Mineral Oil	IS 3025 (P-39) 1989	*BLQ(**LOQ-0.05)	mg/l	0.5	No Relaxation
6	Anionic Detergents (as MBAS)	APHA 23rd Edition , 5540C 2017	*BLQ(**LOQ-0.05)	mg/l	0.2	1.0
7	Barium as Ba	APHA 23rd Edition,3111B 2017	*BLQ(**LOQ-0.02)	mg/l	0.7	No relaxation

^{*}BLQ-Below Limit Of Quantification, **LOQ-Limit of Quantification

""End of Report""







RK Yadav Lab Incharge Authorized Signatory

Page No 1/1

Approved a Continual EPA 1986 Recognised, ISO:9001 and OHSAS:45001 Certified

Vibrant Techno Lab Pvt. Ltd.

SC-40, 3rd Floor, Narayan Vihar S, Ajmer Road, Jaipur Raj. 302020

9929108691, 9810205356, 8005707098, 9549956601

2 0141-2954638

bd@vibranttechnolab.com







Sample Number: VTLW/15

Name & Address of the Party : M/s ADANI POWER LIMITED

Village-Raikheda, Block-Tilda Raipur 493225

Chhattisgarh

: VTLW/2306240021/A Report No.

Format No : 7.8 F-01

Party Reference No :

Report Date ; 30/06/2023

Period of Analysis : 24/06/2023-30/06/2023

Receipt Date : 24/06/2023 Sampling Date : 22/06/2023

Sampling Type : Grab Sample Quantity :21h

Sample Description

: Water Sample

Sampling Location Sample Collected By

: Piezometer Well No -06 : VTL Team

Preservation

: Refrigerated

Method of sampling

: 15 3025

S.No.	Test Parameters	Test Method	Results	Units	IS:10500-2012	
					Acceptable Limit	Permissible Limit
1	pH (at 25°C)	IS : 3025 (P-11) : 2022	7.83	-	6.5 to 8.5	No Relaxation
2	Turbidity	IS : 3025: (P-10)1984, RA 2017	*BLQ(**LOQ-1.0)	NTU	1	5
3	Total Hardness (as CaCO3)	IS: 3025 (P-21): 2009, RA 2019	290.00	mg/l	200	600
4	Calcium (as Ca)	IS: 3025 (P-40): 1991 RA 2019	84.17	mg/l	75	200
5	Total Alkalinity (as CaCO3)	IS: 3025 (P-23): 1986, RA 2019	254.60	mg/l	200	600
6	Chloride (as CI)	IS: 3025 (P-32): 1988, RA 2019	77.53	mg/l	250	1000
7	Magnesium (as Mg)	IS: 3025 (P-46): 1994, RA 2019	19.44	mg/l	30	100
8	Total Dissolved Solids	IS :3025 (P-16): 1984, RA 2017	630.00	mg/l	500	2000
9	Sulphate (as SO4)	IS: 3025 (P-24): 1986, RA 2022	30.10	mg/l	200	400
10	Fluoride (as F)	APHA 23rd Edition ,4500FD :2017	0.68	mg/l	1.0	1.5
11	Nitrate (as NO3)	IS: 3025 (P-34): 1988	22.74	mg/l	45.0	No Relaxation
12	Iron (as Fe)	APHA 23rd Edition , 3111B,2017	0.16	mg/l	1.0	No Relaxation
13	Aluminium (as Al)	IS 3025 (P-55): 2003, RA 2019	"8LQ(""LOQ-0 03)	mg/l	0.03	0.2
14	Boron (as B)	APHA 23rd Edition, 4500B,2017	"BLQ(""LOQ-0 2)	mg/l	0.5	1.0
15	Zinc (as Zn)	APHA 23rd Edition,3030D, 3113 B , 2017	0.26	mg/l	5.0	15.0
16	Copper (as Cu)	APHA 23rd Edition 3111B 2017	*BLQ(**LOQ-0.02)	mg/l	0,05	1.5
17	Manganese (as Mn)	APHA 23rd Edition 3030D.	*BLQ(**LOQ 0 05)	mg/l	0.1	0.3







RK Yadav Lab Incharge Authorized Signatory



Page No. 1/2



Approved According EPA 1986 Recognised, ISO:9001 and OHSAS:45001 Certified

9 SC-40, 3rd Floor, Narayan Vihar S, Ajmer Road, Jaipur Raj. 302020

9929108691, 9810205356, 8005707098, 9549956601







Sample Number: VTL/W/16

Report No.

; VTLW/2306240021/A

S No.	Test Parameters	Test Method	Results	Units	IS:10500-2012	
					Acceptable Limit	Permissible Limit
17		3111 B, 2017				
18	Selenium (as Se)	APHA 23rd Edition, 3114C, 2017	*BLQ(**LOQ-0 005)	mg/l	0.01	No Relaxation
19	Arsenic (as As)	APHA 23rd Edition, 3114C, 2017	*BLQ(**LOQ-0.005)	mg/l	0.01	0.05
20	Total Coliform	IS : 15185 : 2016	Absent	per 100 ml	Shall not be detectable in any 100 ml sample	-
21	E Coli	IS 15185 2016	Absent	per 100 ml	Shall not be detectable in any 100 ml sample	-
22	Sulphide	IS 3025 (P-29) :1986 RA 2019 Idometric	*BLQ(**LOQ-0.1)	mg/l	0 05	No Relaxation
23	Free Residual Chlonne	IS 3025 (P-26):2021	*BLQ(**LOQ-0.2)	mg/l	0.2	1.0
24	Faecal Coliform	IS:1622:1981 RA 2019	Absent	MPN	+	

^{*}BLQ-Below Limit Of Quantification, **LOQ- Limit of Quantification

""End of Report"









RK Yadav Lab Incharge Authorized Signatory



Page No 2/2

Approved Certified EPA 1986 Recognised, ISO:9001 and OHSAS:45001 Certified



Sample Number: VTL/W/16

Name & Address of the Party : Ws ADANI POWER LIMITED

Village-Raikheda, Block-Tilda Raipur 493225

Chhattisgarh

: Water Sample

: Piezometer Well No.-06

Party Reference No ;

Report No.

Format No

Report Date : 30/06/2023

Period of Analysis

: 24/06/2023-30/06/2023

: VTLW/2306240021/B

Receipt Date

: 24/06/2023

; 7.8 F-01

Sampling Date Sampling Type : 22/05/2023

Sample Quantity

: Grab : 2 Ltr

Sample Collected By Preservation

Sample Description

Sampling Location

: VTL Team : Refrigerated

Method of sampling

: IS 3025

S No.	Test Parameters	Test Method	Results	Units	IS:10500-2012	
					Acceptable Limit	Permissible Limit
1	Colour	IS 3025 (P-4)1983, RA 2017	*BLQ(**LOQ-5.0)	Hazen	5	15
2	Odour	IS: 5025 (P-5): RA 2018	Agreeable	-	Agreeable	Agreeable
3	Taste	IS :3025 (P-8): 1984 PA 2017	Agreeable	-	Agreeable	Agreeable
4	Cyanide (as CN)	APHA 23rd Edition ,4500D,2017	*BLQ(**LOQ-5.0)	mg/l	0,05	No Relaxation
5	Mineral Oil	IS 3025 (P-39) 1989	*BLQ(**LOQ-0.05)	mg/l	0.5	No Relaxation
6	Anionic Detergents (as MBAS)	APHA 23rd Edition , 5540C 2017	*BLQ(**LOQ-0.05)	mg/l	0.2	1.0
7	Barium as 8a	APHA 23rd Edition,3111B 2017	*BLQ(**LOQ-0.02)	mg/l	0.7	No relaxation

^{*}BLQ-Below Limit Of Quantification, **LOQ-Limit of Quantification

End of Report







RK Yadav Lab Inchaige **Authorized Signatory**

Page No. 1/1

Approved a Certified EPA 1986 Recognised, ISO:9001 and OHSAS:45001 Certified

9 SC-40, 3rd Floor, Narayan Vihar S, Ajmer Road, Jaipur Raj. 302020

9929108691, 9810205356, 8005707098, 9549956601





Sample Number : VTL/S0/01

M/s ADANI POWER LIMITED

Village-Raikheda, Block-Tilda Raipur 493225

Chhattisgarh

Name & Address of the Party

Sample Description : SOIL

Sampling Location : Chicholi Village Sample Collected By : VTL Team

Parameter Required : As per work order

Method of sampling : IS 2720 Report No. ; VTL/S0/2306240001/A

Format No : 7.8 F-01

Party Reference No :

Report Date : 30/06/2023

Period of Analysis : 24/06/2023-30/06/2023

Receipt Date : 24/06/2023 Sampling Date : 22/06/2023 Sampling Type : Composite Sample Quantity : 2 Kg.

Packing Status : Temporary Sealed

S.No.	Parameters	Test Method	Results	Units
1	рН	IS : 2720 (P- 26): 1987, RA: 2021	7.76	
2	Electrical Conductivity	IS 14767: 2000, RA:2021	0.301	mS/cm
3	Bulk density	USDA:1954 (Page-121), RA: 2014	1.34	gm/c.c.
4	Chloride (as CI)	USDA:1954 Method 13 (Page-98), RA: 2010	101.39	mg/kg
5	Exchangeable Calcium (as Ca)	Lab SOP No. VTU/STP/03: 2022, STP-06	324.65	mg/kg
6	Sodium (as Na)	USEPA:3050 B:1996	156.04	mg/kg
7	Potassium (as K)	USEPA 3050 B; 1996	263.41	kg/hec.
8	Organic Matter	IS 2720 (P-22) 1972, RA:2020	0.61	%
9	Exchangeable Magnesium (as Mg)	Lab SOP No. VTL/STP/03: 2022, STP-06	170.34	mg/kg
10	Available Nitrogen (N)	IS :14684,1999 RA: 2019	254.57	kg/ha
11	Available Phosphorus (as P)	Lab SOP No. VTL/STP/03: 2022, STP-10	42.65	kg/ha
12	Zinc (as Zn)	USEPA 3050 B: 1996	31.66	mg/kg
13	Manganese (as Mn)	USEPA 3050 B: 1996	40.70	mg/kg
14	Total Lead (as Pb)	USEPA 3050 B: 1996	5.20	mg/kg
15	Total Cadmium (as Cd)	USEPA 3050 B:1996	3.17	mg/kg
16	Copper (as Cu)	USEPA 3050 B: 1996	13.34	mg/kg

End of Report







RK Yadav Lab Incharge **Authorized Signatory**



Page No. 1/1

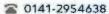


Approved & Certified EPA 1986 Recognised, ISO:9001 and OHSAS:45001 Certified



SC-40, 3rd Floor, Narayan Vihar S, Ajmer Road, Jaipur Raj. 302020

9929108691, 9B10205356, 8005707098, 9549956601



M bd@vibranttechnolab.com





Sample Number : VTL/S0/01

M/s ADANI POWER LIMITED

Village- Raikheda, Block- Tilda Raipur 493225

Chhattisgarh

Name & Address of the Party

Sample Description

: SOIL

Sampling Location

: Chicholi Village : VTL Team

Sample Collected By Parameter Required

: As per work order

Method of sampling

: IS 2720

Report No.

: VTL/S0/2306240001/B

Format No

. 7.8 F-01

Party Reference No :

Report Date

: 30/06/2023

Period of Analysis

: 24/06/2023-30/06/2023

Receipt Date

: 24/06/2023

Sampling Date

: 22/06/2023

Sampling Type

: Composite

Sample Quantity

: 2 Kg.

Packing Status

: Temporary Sealed

S.No.	Parameters	Parameters Test Method		Units	
1	Colour	USDA:1954-Reaffirmed, 2010	Reddish	-	
2	Water holding capacity	USDA:1954-Reaffirmed, 2010	37.13	%	
3	Total Chromium (as Cr)	USEPA 3050 B:1996	3.62	mg/kg	
1	Soil Texture	e iS:2720 (P-4), RA:2006		+ -	

*BLQ=Below Limit of Quantification,**LOQ=Limit of Quantification

End of Report







RK Yadav Lab Incharge

Authorized Signatory

Page No. 1/1

Approved & Certified EPA 1986 Recognised, ISO:9001 and OHSAS:45001 Certified

SC-40, 3rd Floor, Narayan Vihar S, Ajmer Road, Jaipur Raj. 302020

9929108691, 9810205356, 8005707098, 9549956601











Sample Number: VTL/\$0/03

M/s ADANI POWER LIMITED

Village- Raikheda, Block- Tilda Raipur 493225

Chhattisgarh

Name & Address of the Party

Sample Description

: SOIL Sampling Location : Raikheda Village

Sample Collected By

: VTL Team

: As per work order

Parameter Required Method of sampling

: IS 2720

Report No.

: VTL/S0/2306240003/A

Format No

- 7.8 F-01

Report Date

Party Reference No :

: 30/06/2023

Period of Analysis

: 24/06/2023-30/06/2023

Receipt Date

: 24/06/2023

Sampling Date

: 22/06/2023

Sampling Type Sample Quantity : Composite

: 2 Kg.

Packing Status

: Temporary Sealed

S.No.	Parameters	Test Method	Results	Units
1	pH	IS : 2720 (P- 26): 1987, RA: 2021	7.89	-
2	Electrical Conductivity	IS 14767: 2000, RA:2021	0.311	mS/cm
3	Bulk density	USDA:1954 (Page-121), RA: 2014	1.36	gm/c.c
4	Chloride (as Cl)	USDA:1954 Method 13 (Page-98), RA: 2010	106.07	mg/kg
5	Exchangeable Calcium (as Ca)	Lab SOP No. VTL/STP/03: 2022, STP-06	332.66	mg/kg
6	Sodium (as Na)	USEPA:3050 B:1996	162.82	mg/kg
7	Potassium (as K)	USEPA 3050 B: 1996	273.54	kg/hec
8	Organic Matter	IS 2720 (P-22) 1972, RA:2020	0.57	%
9	Exchangeable Magnesium (as Mg)	Lab SOP No. VTL/STP/03: 2022, STP-06	194.65	mg/kg
10	Available Nitrogen (N)	IS :14684,1999 RA: 2019	260.49	kg/ha
11	Available Phosphorus (as P)	Lab SOP No. VTL/STP/03: 2022, STP-10	43.66	kg/ha
12	Zinc (as Zn)	USEPA 3050 B: 1996	36.18	mg/kg
13	Manganese (as Mn)	USEPA 3050 B: 1996	46.36	mg/kg
14	Total Lead (as Pb)	USEPA 3050 B: 1996	5.43	mg/kg
15	Total Cadmium (as Cd)	USEPA 3050 B:1996	3.62	mg/kg
16	Copper (as Cu)	USEPA 3050 B: 1996	13.79	mg/kg

End of Report



Checked by



RK Yadav Lab Incharge Authorized Signatory



Page No. 1/1

Approved & Certified EPA 1986 Recognised, ISO:9001 and OHSAS:45001 Certified







Sample Number : VTL/S0/03

M/s ADANI POWER LIMITED

Village- Raikheda, Block- Tilda Raipur 493225

Chhattisgarh

Name & Address of the Party

Sample Description : SOIL

Sampling Location : Raikheda Village

Sample Collected By : VTL Team

Parameter Required : As per work order Method of sampling

: IS 2720

: VTL/S0/2306240003/B Report No.

Format No 7.8 F-01

Party Reference No :

: 30/06/2023 Report Date

Period of Analysis : 24/06/2023-30/06/2023

Receipt Date : 24/06/2023 Sampling Date : 22/06/2023 Sampling Type : Composite

Sample Quantity : 2 Kg.

Packing Status : Temporary Sealed

S.No.	Parameters Test Method		Results	Units	
1	Colour	USDA:1954-Reaffirmed, 2010	Reddish	-	
2	Water holding capacity	USDA:1954-Reaffirmed, 2010	37.26	%	
3	Total Chromium (as Cr)	USEPA 3050 B:1996	3.84	mg/kg	
4	Soil Texture	IS:2720 (P-4), RA:2006	Sandy Loam		

*BLQ=Below Limit of Quantification, **LOQ=Limit of Quantification

"End of Report"







RK Yadav ⁷Lab Incharge Authorized Signatory

Page No. 1/1

EPA 1986 Recognised, ISO:9001 and OHSAS:45001 Certified



9 SC-40, 3rd Floor, Narayan Vihar S, Ajmer Road, Jaipur Raj. 302020

9929108691, 9810205356, 8005707098, 9549956601



bd@vibranttechnolab.com







Sample Number: VTLWW/01

M/s ADANI POWER LIMITED

Village- Raikheda, Block- Tilda Raipur 493225

Chhatlisgarh

Name & Address of the Party :

Sample Description : Waste Water Sampling Location : STP Outlet Sample Collected By : VTL Team

: VTL/WW/2306240002/A Report No.

7.8 F-01 Format No

Party Reference No.

Report Date : 30/06/2023

Period of Analysis : 24/06/2023-30/06/2023

Receipt Date : 24/06/2023 Sampling Date : 22/06/2023

Parameter Required As per Work Order

S.No.	Test Parameters	Test Method	Result	Unit	Limits
1	pH	IS: 3025 (P-11): 2022	7.86	-	5.5 to 9.0
<u>, </u>	Total Suspended Solids (TSS)	IS: 3025 (P-17); 2022	16.60	mg/l	100
3	Oil & Grease	IS:3025 (P-39): 2021	*BLQ(**LOQ-4.0)	mg/l	10
- 1	Biochemical Oxygen Demand (BOD) (3 days @ 27°C)	IS: 3025 (P-44): 1993, RA: 2019	16.50	mg/l	30
5	Chemical oxygen Demand (COD)	IS: 3025 (P-58): 2005 RA: 2017	64.80	mg/l	250

*BLQ-Below Limit OF Quantification, *LOQ-Limit Of Detection

End of Report







RX Yadav Lab Incharge Authorized Signatory



Page No. 1/1

Approved & Certified EPA 1986 Recognised, ISO:9001 and OHSAS:4S001 Certified





Sample Number:

VTLWW/02

M/s ADANI POWER LIMITED

Village-Raikheda, Block-Tilda Raipur 493225

Chhattisgarh

Name & Address of the Party

Sample Description

: Waste Water

Sampling Location

: STP inlet

Sample Collected By

: VTL Team : Refrigerated

Method of sampling

Preservation

: IS 3025

Report: No.

: VTLWW/2306240003/A

Format No

: 7.8 F-01

Party Reference No

Report Date

: 30/06/2023

Period of Analysis

: 24/06/2023-30/06/2023

Receipt Date

: 24/06/2023

Sampling Date

: 22/06/2023

Sampling Type

: Grab

Sample Quantity

: 2 Ltr

S.No.	Test Parameters	Test Method	Result	Unit
1	рН	IS: 3025 (P-11): 2022	7.32	
2	Total Suspended Solids (TSS)	IS: 3025 (P-17): 2022	188.70	mg/l
3	Oil & Grease	IS 3025 (P-39): 2021	28,70	mg/l
	Biochemical Oxygen Demand (BOD) (3 days @ 27°C)	IS. 3025 (P-44): 1993, RA: 2019	61.44	mg/l
5	Chemical oxygen Demand (COD)	IS: 3025 (P-58): 2006 RA: 2017	259 20	mg/i

^{*}BLQ-Below Limit OF Quantification, **LOQ- Limit Of Detection

"End of Report"







RK Yadav Lab Incharge Authorized Signatory



Page No. 1/1

Approved & Certified EPA 1986 Recognised, ISO:9001 and OHSAS:45001 Certified

9 SC-40, 3rd Floor, Narayan Vihar S, Ajmer Road, Jaipur Raj. 302020

9929108691, 9810205356, 8005707098, 9549956601





Sample Number:

VTLWW/04

M/s ADANI POWER LIMITED

Village- Raikheda, Block- Tilda Raipur 493225

Chhattisgarh

Name & Address of the Party

Sample Description

: Waste Water

Sampling Location Sample Collected By : ETP Inlet : VTL Team

Preservation

: Refrigerated

Method of sampling

: IS 3025

Report No.

; VTLWW/2306240004/A

Format No

: 7.8 F-01

Party Reference No :

Report Date

: 30/06/2023

Period of Analysis

: 24/06/2023-30/06/2023

Receipt Date

: 24/06/2023

Sampling Date Sampling Type : 22/06/2023

: Grab

Sample Quantity

:2 Ltr

S.No.	Test Parameters	Test Method	Result	Unit
1	pH	IS: 3025 (P-11): 2022	7.30	-
2	Total Suspended Solids (TSS)	IS: 3025 (P-17): 2022	156,10	mg/i
3	Oil & Grease	IS:3025 (P-39): 2021	*BLQ(**LOQ-4.0)	mg/l
4	Biochemical Oxygen Demand (BOD) (3 days @ 27°C)	IS: 3025 (P-44): 1993, RA: 2019	41.96	mg/l
5	Chemical oxygen Demand (COD)	IS: 3025 (P-58): 2006 RA: 2017	233.28	mg/l

^{*}BLQ-Below Limit OF Quantification, **LOQ- Limit Of Detection

End of Report







RK Yadav Lab Incharge Authorized Signatory



Page No. 1/1

Approved & Certified EPA 1986 Recognised, ISO:9001 and OHSAS:45001 Certified

- SC-40, 3rd Floor, Narayan Vihar S, Ajmer Road, Jaipur Raj. 302020
- 9929108691, 9810205356, 8005707098, 9549956601





VTLWW/05 Sample Number:

M/s ADANI POWER LIMITED

Village- Raikheda, Block- Tilda Raipur 493225

Chhattisgarh

Name & Address of the Party

Sample Description : Waste Water Sampling Location : ETP Outlet Sample Collected By : VTL Team

Report No. : VTLWW/2306240005/A

7.8 F-01 Format No

Party Reference No

Report Date : 30/06/2023

Period of Analysis : 24/06/2023-30/06/2023

Receipt Date : 24/06/2023 Sampling Date : 22/06/2023

Parameter Required : As per work order

S.No.	Test Parameters	Test Method	Result	Unit	Limits
1	pH	IS: 3025 (P-11): 2022	8 20		5.5 to 9.0
2	Total Suspended Solids (TSS)	IS: 3025 (P-17): 2022	28.20	mg/I	100
3	Oil & Grease	IS:3025 (P-39): 2021	*BLQ(**LOQ-4.0)	mg/l	10
	Biochemical Oxygen Demand (BOD) (3 days @ 27°C)	IS: 3025 (P-44): 1993, RA: 2019	22.48	mg/l	30
5	Chemical oxygen Demand (COD)	IS: 3025 (P-58): 2006 RA: 2017	97.20	mg/l	250

*BLQ-Below Limit OF Quantification, **LOQ- Limit Of Detection

End of Report







RK Yadav Lab Incharge Authorized Signatory



Page No. 1/1



Approved & Certified EPA 1986 Recognised, ISO:9001 and OHSAS:45001 Certified





Sample Number: VTLWW/05

M/s ADANI POWER LIMITED

Village- Raikheda, Block- Tilda Raipur 493225

Chhattisgarh

Name & Address of the Party

Sample Description : Waste Water

Sampling Location : Cooling Tower Blow Down Inlet Unit-I

Sample Collected By : VTL Team Coordinates : NA

: VTL/WW/2306240006/A Report No.

Format No 7.8 F-01

Party Reference No.

Report Date : 30/06/2023

Period of Analysis : 24/06/2023-30/06/2023

Receipt Date ; 24/06/2023 Sampling Date : 22/06/2023 Parameter Required

: As per work order

	1101				
S.No.	Test Parameters	Test Method	Result	Unit	Limits
1	Chromium (as Cr)	APHA 23rd Edition 3113 B, 2017	*BLQ(**LOQ-0.1)	rng/l	0.2
2	Zinc (as Zn)	APHA 23rd Edition-3030D, 3113 B, 2017	*BLQ(**LOQ-0.2)	mg/l	1.0
3	Residual Free Chlorine	IS: 3025 (P-26):2021	0.42	mg/l	0.5

*BLQ-Below Limit OF Quantification, **LOQ- Limit Of Detection

End of Report









RK Yadav Lab Incharge Authorized Signatory



Page No. 1/1

Approved & Certified EPA 1986 Recognised, ISO:9001 and OHSAS:45001 Certified



SC-40, 3rd Floor, Narayan Vihar S, Ajmer Road, Jaipur Raj. 302020

9929108691, 9810205356, 8005707098, 9549956601





VTL/WW/05 Sample Number:

M/s ADANI POWER LIMITED

Village- Raikheda, Block- Tilda Raipur 493225

Chhattisgarh

Name & Address of the Party

Sample Description : Waste Water

Sampling Location : Cooling Tower Blow Down Inlet Unit-I

Sample Collected By : VTL Team Coordinates : NA

: VTL/WW/2306240006/B Report No.

Format No 7.8 F-01

Party Reference No

Report Date : 30/06/2023

Period of Analysis : 24/06/2023-30/06/2023

Receipt Date : 24/06/2023 Sampling Date ; 22/06/2023

Parameter Required : As per work order

S.No.	Test Parameters	Test Method	Result	Unit	Limits
1	Phosphate (as PO4)	IS:3025 (P-31):1988, (stannous Chloride Method) Sec.3 RA: 2022	*BLQ(**LOQ-0.2)	mg/l	5.0

BLQ-Below Limit OF Quantification, **LOQ- Limit Of Detection

End of Report







RK Yadav Lab Incharge Authorized Signatory

Page No. 1/1

Approved & Certified EPA 1986 Recognised, ISO:9001 and OHSAS:45001 Certified





S.No.

1

2

3



Sample Number: VTLWW/06

M/s ADANI POWER LIMITED

Village- Raikheda, Block- Tilda Raipur 493225

Chhattisgarh

Name & Address of the Party

Chromium (as Cr)

Residual Free Chlorine

Zinc (as Zn)

Sample Description : Waste Water

Sampling Location

Test Parameters

Sample Collected By Coordinates : NA

2017 IS: 3025 (P-26):2021

Cooling Tower Blow Down Inlet Unit-II

: VTL Team

: VTL/WW/2306240007/A Report No.

7.8 F-01 Format No

Party Reference No.

0.39

Report Date ; 30/06/2023

Period of Analysis : 24/06/2023-30/06/2023

Receipt Date : 24/06/2023 Sampling Date : 22/06/2023 Parameter Required : As per work order

Test Method	Result	Unit	Limits
APHA 23rd Edition 3113 B, 2017	*8LO(**LOQ-0.1)	mg/l	0.2
APHA 23rd Edition-3030D, 3113 B, 2017	*BLQ(**LOQ-0.2)	mg/i	1.0

mg/l

0.5

End of Report









RK Yadav Lab Incharge **Authorized Signators**



Page No. 1/1



Approved & Certified EPA 1986 Recognised, ISO:9001 and OHSAS:45001 Certified



9 SC-40, 3rd Floor, Narayan Vihar S, Ajmer Road, Jaipur Raj. 302020

9929108691, 9810205356, 8005707098, 9549956601



^{*}BLQ-Below Limit OF Quantification, **LOQ- Limit Of Detection





Sample Number : VTL/WW/06

M/s ADANI POWER LIMITED

Village- Raikheda, Block- Tilda Raipur 493225

Chhattisgarh

Name & Address of the Party

Sample Description : Waste Water

Sampling Location : Cooling Tower Blow Down Inlet Unit-II

Sample Collected By : VTL Team

Coordinates : NA

: VTL/WW/2306240007/B Report No.

7.8 F-01 Format No

Party Reference No

Report Date : 30/06/2023

Period of Analysis : 24/06/2023-30/06/2023

Receipt Date : 24/06/2023 Sampling Date : 22/06/2023

Parameter Required As per work order

S.No.	Test Parameters	Test Method	Result	Unit	Limits
1	Phosphate (as PO4)	IS:3025 (P-31):1988, (stannous Chloride Method) Sec.3 RA: 2022	*BLQ(**LOQ-0.2)	mg/l	5.0
ليبيا		11. 11. 24. 24. 24.	<u></u>		

*BLQ-Below Limit OF Quantification, **LOQ- Limit Of Detection

End of Report









RK Yadav Lab Incharge **Authorized Signatory**

Page No. 1/1

Approved & Certified EPA 1986 Recognised, ISO:9001 and OHSAS:45001 Certified

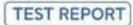


SC-40, 3rd Floor, Narayan Vihar S, Ajmer Road, Jaipur Raj. 302020

9929108691, 9810205356, 8005707098, 9549956601

20141-2954638

bd@vibranttechnolab.com







Sample Number: VTL/WW/07

M/s ADANI POWER LIMITED

Village- Raikheda, Block- Tilda Raipur 493225

Chhattisgarh

: VTL Team

Name & Address of the Party

Sample Collected By

Sample Description : Waste Water

Sampling Location : Cooling Tower Blow Down Outlet Unit-I

Coordinates : NA

Report No. : VTL/WW/2306240008/A

Format No : 7.8 F-01

Party Reference No

Report Date : 30/06/2023

Period of Analysis ; 24/06/2023-30/06/2023

Receipt Date : 24/06/2023
Sampling Date : 22/06/2023
Parameter Required : As per work

: As per work order

S.No.	Test Parameters	Test Method	Result	Unit	Limits
1	Chromium (as Cr)	APHA 23rd Edition 3113 B, 2017	*BLQ(**LOQ-0.1)	mg/l	0.2
2	Zinc (as Zn)	APHA 23rd Edition-3030D, 3113 B, 2017	*BLQ(**LOQ-0.2)	mg/l	1.0
3	Residual Free Chlorine	IS: 3025 (P-26):2021	0.21	mg/l	0.5

*BLQ-Below Limit OF Quantification, **LOQ- Limit Of Detection

End of Report







RK Yadav Lab Incharge Authorized Signatory



Page No. 1/1



EPA 1986 Recognised, ISO:9001 and OHSA5:45001 Certified

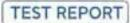
SC-40, 3rd Floor, Narayan Vihar S, Ajmer Road, Jaipur Raj. 302020

9929108691, 9810205356, 8005707098, 9549956601

2 0141-2954638

bd⊚vibranttechnolab.com







Sample Number:

VTLWW/07

M/s ADANI POWER LIMITED

Village- Raikheda, Block- Tilda Raipur 493225

Chhattisgarh

Name & Address of the Party

Sample Description

: Waste Water

: VTL Team

Sampling Location Sample Collected By : Cooling Tower Blow Down Outlet Unit-I

Coordinates

: NA

Report No.

: VTL/WW/2306240008/B

Format No

7.8 F-01

Party Reference No

Report Date

; 30/06/2023

Period of Analysis

: 24/06/2023-30/06/2023

Receipt Date

; 24/06/2023

Sampling Date

: 22/06/2023

Parameter Required

: As per work order

S.No.	Test Parameters	Test Method	Result	Unit	Limits
1	Phosphate (as PO4)	IS:3025 (P-31):1988, (stannous Chloride Method) Sec.3 RA: 2022	*BLQ(**LOQ-0.2)	mg/l	5.0

*BLQ-Below Limit OF Quantification, **LOQ- Limit Of Detection

End of Report







RK Yadav Lab Incharge Authorized Signatory

Page No. 1/1

Approved A certified EPA 1986 Recognised, ISO:9001 and OHSAS:45001 Certified

9 SC-40, 3rd Floor, Narayan Vihar S, Ajmer Road, Jaipur Raj. 302020

9929108691, 9810205356, 8005707098, 9549956601







Sample Number: VTLWW/08

M/s ADANI POWER LIMITED

Village- Raikheda, Block- Tilda Raipur 493225

Chhattisgarh

Name & Address of the Party

Sample Description : Waste Water

Sampling Location : Cooling Tower Blow Down Outlet Unit-II : VTL Team

Sample Collected By : NA Coordinates

: VTLWW/2306240009/A Report No.

Format No : 7.8 F-01

Party Reference No

Report Date : 30/06/2023

Period of Analysis : 24/06/2023-30/06/2023

Receipt Date : 24/06/2023 Sampling Date : 22/06/2023

Parameter Required : As per work order

S.No.	Test Parameters	Test Method	Result	Unit	Limits
1	Chromium (as Cr)	APHA 23rd Edition 3113 B, 2017	*BLQ(**LOQ-0.1)	mg/l	0.2
2	Zinc (as Zn)	APHA 23rd Edition-3030D, 3113 B, 2017	*BLQ(**LOQ-0.2)	mg/l	1.0
3	Residual Free Chlorine	IS: 3025 (P-26):2021	0,28	mg/l	0.5

*BLQ-Below Limit OF Quantification, **LOQ- Limit Of Detection

End of Report







RK Yadav Lab Incharge **Authorized Signatory**



Page No. 1/1

Approved to Certified EPA 1986 Recognised, ISO:9001 and OHSAS:45001 Certified



SC-40, 3rd Floor, Narayan Vihar S, Ajmer Road, Jaipur Raj. 302020

9929108691, 9810205356, 8005707098, 9549956601

2 0141-2954638

bd@vibranttechnolab.com





Sample Number : VTL/WW/08

M/s ADANI POWER LIMITED

Village- Raikheda, Block- Tilda Raipur 493225

Chhattisgarh

Name & Address of the Party

Sample Description : Waste Water

Sampling Location : Cooling Tower Blow Down Outlet Unit-II

Sample Collected By : VTL Team Coordinates : NA

; VTL/WW/2306240009/B Report No.

Format No : 7.8 F-01

Party Reference No

Report Date : 30/06/2023

Period of Analysis : 24/06/2023-30/06/2023

Receipt Date : 24/06/2023 Sampling Date : 22/06/2023

Parameter Required : As per work order

S.No.	Test Parameters	Test Method	Result	Unit	Limits
1	Phosphate (as PO4)	IS:3025 (P-31):1988, (stannous Chloride Method) Sec.3 RA: 2022	*BLQ(**LOQ-0.2)	mg/l	5.0

*BLQ-Below Limit OF Quantification, **LOQ- Limit Of Detection

End of Report







RK Yadav Lab Incharge **Authorized Signatory**

Page No. 1/1

- SC-40, 3rd Floor, Narayan Vihar S, Ajmer Road, Jaipur Raj. 302020
- 9929108691, 9810205356, 8005707098, 9549956601







Sample Number: VTL/WW/09

Name & Address of the Party

M/s ADANI POWER LIMITED

Village- Raikheda, Block- Tilda Raipur 493225

Chhattisgarh

: Waste Water

Sample Description Sampling Location

: Cooling Water Condenset Inlet unit -I

Sample Collected By

: VTL Team

Coordinates

: NA

Report No.

: VTL/WW/2306240010/A

7.8 F-01 Format No

Party Reference No.

Report Date : 30/06/2023

Period of Analysis

; 24/06/2023-30/06/2023

Receipt Date Sampling Date : 24/06/2023 ; 22/06/2023

Parameter Required : As per work order

S.No.	Test Parameters	Test Method	Result	Unit	Limits
1	рН	IS: 3025 (P-11): 2022	7.69	-	6.5 to 8.5
2	Temperature	IS: 3025 (P-9): 1984, RA 2017	25.6	°C	Shall not exceed 5°C above the receiving water temperature
3	Residual Free Chlorine	IS: 3025 (P-26):2021	*BLQ(**LOQ-0.2)	mg/l	0.5

*BLQ-Below Limit OF Quantification, **LOQ- Limit Of Detection

"End of Report"







RK Yadav Lab Incharge **Authorized Signatory**



Page No. 1/1

Approved & Certified EPA 1986 Recognised, ISO:9001 and OHSAS:45001 Certified

SC-40, 3rd Floor, Narayan Vihar S, Ajmer Road, Jaipur Raj. 302020

9929108691, 9810205356, 8005707098, 9549956601







Sample Number : VTL/WW/10

M/s ADANI POWER LIMITED

Village- Raikheda, Block- Tilda Raipur 493225

Chhattisgarh

Name & Address of the Party

Sample Description : Waste Water

Sampling Location : Cooling Water Condenset Outlet unit -1 Sample Collected By : VTL Team

Coordinates : NA

; VTL/WW/2306240011/A Report No.

7.8 F-01 Format No

Party Reference No.

Report Date : 30/06/2023

Period of Analysis : 24/06/2023-30/06/2023

Receipt Date : 24/06/2023 Sampling Date : 22/06/2023 Parameter Required

As per work order

S.No.	Test Parameters	Test Method	Result	Unit	Limits
1	pH	IS: 3025 (P-11): 2022	7.81	-	6.5 to 8.5
2	Temperature	IS: 3025 (P-9): 1984, RA 2017	25.6	°C	Shall not exceed 5°C above the receiving water temperature
3	Residual Free Chlorine	IS: 3025 (P-26):2021	*BLQ(**LOQ-0.2)	mg/l	0.5

*BLQ-Below Limit OF Quantification, **LOQ-Limit Of Detection

""End of Report""





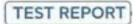


RK Yadav Lab Incharge Authorized Signator



Page No. 1/1

Approved & Certified EPA 1986 Recognised, ISO:9001 and OHSAS:4S001 Certified







Sample Number: VTLWW/11

M/s ADANI POWER LIMITED

Village- Raikheda, Block- Tilda Raipur 493225

Chhattisgarh

Name & Address of the Party

Sample Description : Waste Water

Sampling Location : Cooling Water Condenset Inlet -unit -II Sample Collected By : VTL Team

Coordinates : NA

: VTL/WW/2306240012/A Report No.

Format No 7.8 F-01 Party Reference No.

Report Date : 30/06/2023

Period of Analysis : 24/06/2023-30/06/2023

Receipt Date : 24/06/2023 Sampling Date : 22/06/2023

Parameter Required : As per work order

S.No.	Test Parameters	Test Method	Result	Unit	Limits
1	рН	IS: 3025 (P-11): 2022	7.77	-	6.5 to 8.5
2	Temperature	IS: 3025 (P-9): 1984, RA 2017	25.6	°C	Shall not exceed 5°C above the receiving water temperature
3	Residual Free Chlorine	IS: 3025 (P-26):2021	*BLQ(**LOQ-0.2)	mg/l	0.5

*BLQ-Below Limit OF Quantification, **LOQ- Limit Of Detection

End of Report***







RK Yadav Lab Incharge Authorized Signator



Page No. 1/1



Approved & Certified EPA 1986 Recognised, ISO:9001 and OHSAS:45001 Certified







Sample Number: VTLWW/12

Village- Raikheda, Block- Tilda Raipur 493225

Chhattisgarh

Name & Address of the Party

Sample Description : Waste Water

Sampling Location : Cooling Water Condenset outlet -unit -II

Sample Collected By : VTL Team : NA Coordinates

; VTLWW/2306240013/A Report No. M/s ADANI POWER LIMITED

7.8 F-01 Format No

Party Reference No.

Report Date : 30/06/2023

Period of Analysis : 24/06/2023-30/06/2023

Receipt Date : 24/06/2023 Sampling Date : 22/06/2023 Parameter Required As per work order

S.No.	Test Parameters	Test Method	Result	Unit	Limits
1	рН	IS: 3025 (P-11): 2022	7.66	•	6.5 to 8.5
2	Temperature	IS: 3025 (P-9): 1984, RA 2017	25.6	°C	Shall not exceed 5°C above the receiving water temperature
3	Residual Free Chlorine	IS: 3025 (P-26):2021	*BLQ(**LOQ-0.2)	mg/l	0.5

""End of Report"







RK Yadav Lab Incharge **Authorized Signatory**



Page No. 1/1

Approved & Certified EPA 1986 Recognised, ISO:9001 and OHSAS:45001 Certified

SC-40, 3rd Floor, Narayan Vihar S, Ajmer Road, Jaipur Raj. 302020

9929108691, 9810205356, 8005707098, 9549956601

2 0141-2954638

bd@vibranttechnolab.com







VTL/AA/01

Name & Address of the Party

M/s ADANI POWER LIMITED

Village- Raikheda, Block- Tilda Raipur 493225

Chhattisgarh

Report No. : VTL/A/2309190008/A

Format No 7.8 F-02 Party Reference No. : NIL

Report Date : 26/09/2023

Period of Analysis : 19/09/2023-26/09/2023

Receipt Date : 19/09/2023

Sample Description

: AMBIENT AIR QUALITY MONITORING

General Information:-

Sampling Location

Near Raw Water Area

Sample Collected By

VTL Team

Sampling Equipment used

RDS/FPS

Instrument Code

VTL/RDS/FPS/01

Coordinates

Meteorological condition during monitoring

Date of Monitoring

Clear Sky : 13/09/2023 To 14/09/2023

Time of Monitoring

: 12:30 TO 12:30 Hrs.

Ambient Temperature (°C) Surrounding Activity

Min. 24°C Max. 31°C

Scope of Monitoring

Human, Vehicular & Other Act. Regulatory Requirment

Method of Sampling

IS:5182 24 Hrs.

Sampling Duration Parameter Required

As per work order

5.No.	Parameters	Test Method	Results	Units	NAAQS 2009
1	Particulate Matter (as PM10)	IS:5182 (P-23)-2006, RA. 2017	61.58	µg/m³	100
2	Particulate Matter (as PM2.5)	IS:5182 (P- 24)-2019	32.85	µg/m³	60
3	Nitrogen Dioxide (as NO2)	IS:5182 (P- 6)-2006, RA.2018	17.89	µg/m³	80
4	Sulphur Dioxide (as SO2)	IS:5182 (P-2)-2001, RA. 2018	11.21	μg/m³	80
5	Benzene (as C6H6)	IS 5182 (P-11)-2006, RA.2017	*BLQ (**LOQ 1.0)	. µg/m³	5
S	Ammonia (as NH3)	Methods of air sampling and analysis,3rd ed.,1988, Method No. 401	*BLQ (**LOQ 2.0)	μg/m³	400
	Ozone (as O3)	IS 5182 (P-9):1974, RA.2019	*BLQ (**LOQ 4.0)	µg/m³	180
	Lead (as Pb)	IS 5182 (P-22) : 2004, RA.2019	*BLQ (**LOQ 0.02)	µg/m³	1
	Arsenic (as As)	Methods of air sampling and analysis,3rd ed.,1988, Method No.302	*BLQ (**LOQ 0.15)	ng/m³	6
0	Nickel (as Ni)	USEPA compendium IO-3.2,1999	*BLQ (**LOQ 5.0)	ng/m³	20
- 1	Benzo (alpha) Pyrene-Particulate Phase Only	IS:5182 (P-12):2004, RA.2019	*BLQ(**LOQ-0.2)	ng/m³	1







RK Yadav Lab Incharge **Authorized Signator**



Page No. 1/2

Approved & Certified EPA 1986 Recognised, ISO:9001 and OHSAS:45001 Certified



SC-40, 3rd Floor, Narayan Vihar S, Ajmer Road, Jaipur Raj. 302020

9929108691, 9810205356, 8005707098, 9549956601

2 0141-2954638

bd@vibranttechnolab.com







VTL/AA/01

Report No.

: VTL/A/2309190008/A

S.No. Parameters Test Method Results Units NAAQS 2009

*BLQ-Below Limit Of Quantification, **LOQ-Limit Of Quantification

End of Report









RK Yadav
Lab Incharge
Authorized Signatory



Page No. 2/2

Approved & Certified

EPA 1986 Recognised, ISO:9001 and OHSAS:45001 Certified

9 SC-40, 3rd Floor, Narayan Vihar S, Ajmer Road, Jaipur Raj. 302020

9929108691, 9810205356, 8005707098, 9549956601

2 0141-2954638

bd@vibranttechnolab.com





VTL/AA/01

. M/s ADANI POWER LIMITED

Village- Raikheda, Block- Tilda Raipur 493225

Chhattisgarh

Report No.

: VTL/A/2309190008/B

Format No · 7.8 F-02

Party Reference No : NIL

Report Date

: 26/09/2023

Period of Analysis

: 19/09/2023-26/09/2023

Receipt Date

: 19/09/2023

Sample Description

: AMBIENT AIR QUALITY MONITORING

General Information:-

Sampling Location

Near Raw Water Area

Sample Collected By Sampling Equipment used

VTL Team RDS/FPS

Instrument Code

VTL/RDS/FPS/01

Coordinates

Name & Address of the Party

Meteorological condition during monitoring

Clear Sky

Date of Monitoring Time of Monitoring Ambient Temperature (°C) : 13/09/2023 To 14/09/2023 : 12:30 TO 12:30 Hrs.

Surrounding Activity

: Min. 24°C Max. 31°C Human, Vehicular & Other Act.

Scope of Monitoring

Regulatory Requirment

Method of Sampling Sampling Duration

: (\$:5182 : 24 Hrs.

Parameter Required

: As per work order

S.No.	Parameters	Test Method	Results	Units	NAAQS 2009
1	Carbon Monoxide (as CO)	Lab SOP no. VTL/STP/02:2022, STP-08	10.44	mg/m³	4
2	Suspended Particulate Matter (as SPM)	IS:5182 (P-4):1999, RA 2014	210.05	µg/m³	
3	Mercury (as Hg)	Methods of air sampling and analysis,3rd ed.,1988, Method No.317	■BLQ(**LOQ-0.5)	µg/m³	

^{*}BLQ-Below Limit Of Quantification, **LOQ-Limit Of Quantification

End of Rieport







RK Yadav Lab Incharge Authorized Signator

Page No. 1/1



EPA 1984 Recognised, ISO:9001 and OHSAS:45001 Certified





VTL/AA/02

Name & Address of the Party

: M/s ADANI POWER LIMITED

Village- Raikheda, Block- Tilda Raipur 493225

Chhattisgarh

Report No.

: VTL/A/2309190009/A

Format No : 7.8 F-02

Party Reference No : NIL

Report Date

: 26/09/2023

Period of Analysis

: 19/09/2023-26/09/2023

Receipt Date

: 19/09/2023

Sample Description

: AMBIENT AIR QUALITY MONITORING

General Information:-

Sampling Location

: Near Old Project Doosan

Sample Collected By Sampling Equipment used : VTL Team : RDS/FPS

Instrument Code

VTL/RDS/FPS/02

Coordinates

Meteorological condition during monitoring

: Clear Sky

Date of Monitoring
Time of Monitoring

13/09/2023 To 14/09/2023

Ambient Temperature (°C)

11:30 TO 11:30 Hrs. Min, 24°C Max. 31°C

Surrounding Activity

: Human, Vehicular & Other Act.

Scope of Monitoring

: Regulatory Requirment

Method of Sampling

: IS :5182 : 24 Hrs.

Sampling Duration Parameter Required

: As per work order

S.No.	Parameters	Test Method	Results	Units	NAAQS 2009
1	Particulate Matter (as PM10)	IS:5162 (P- 23)-2006, RA. 2D17	56.89	μg/m³	100
2	Particulate Matter (as PM2.5)	IS:5182 (P- 24)-2019	26.31	µg/m³	60
3	Nitrogen Dioxide (as NO2)	IS:5182 (P- 6)-2006, RA.2018	16.85	µg/m³	80
4	Sulphur Dioxide (as \$02)	IS:5182 (P-2)-2001, RA. 2018	9.87	µg/m³	80
5	Benzene (as C6H6)	IS 5182 (P-11)-2005, RA.2017	*BLQ (**LOQ 1.0)	µg/m³	5
6	Ammonia (as NH3)	Methods of air sampling and analysis,3rd ec.,1988, Method No. 401	* 3LQ (**LOQ 2.0)	µg/m³	400
7	Ozone (as O3)	IS 5162 (P-9):1974, RA.2019	*BLQ (**LOQ 4.0)	µg/m³	180
8 .	Lead (as Pb)	IS 5182 (P-22) : 2004, RA.2019	*BLQ (**LOQ 0.02)	hā/w _a	1
9	Arsenic (as As)	Methods of air sampling and analysis,3rd ed.,1988, Method No.302	*BLQ (**LOQ 0.15)	ng/m³	6
10	Nickel (as Ni)	USEPA compendium IO-3.2,1999	*BLQ (**LOQ 5.0)	ng/m³	20
11	Benzo (alpha) Pyrene-Particulate Phase Only	IS:5182 (P-12):2004, RA.2019	*BLQ(**LOQ-0.2)	ng/m³	1





JAIPUR LAND JAIPUR LAND JAIPUR LAND JAIPUR LAND LAND JAIPUR LAND J

RK Yadav Lab Incharge Authorizet Signatory



Page No. 1/2.

Approved & Certified

ERA 1986 Recognised, ISO:9001 and CHSAS:45001 Certified

Vibrant Techno Lab Pvt. Ltd.

9 SC-40, 3rd Floor, Narayan Vihar S, Ajmer Road, Jaipur Raj. 302020

9929108691, 9810205356, 8005707098, 9549956601

2 0141-2954638

bd@vibranttechnolab.com





Sample Number: VTL/AA/02 Report No.

: VTL/A/2309190009/A

S.No. **Test Method** Results Units **NAAQS 2009 Parameters**

*BLQ-Below Limit Of Quantification, **LOQ-Limit Of Quantification

End of Report









RK Yadav Lab Incharge Authorized Signatory



Page No 272

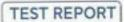
Approved & Certified EPA 1986 Recognised, ISO:9001 and OHSAS:45001 Certified

Vibrant Techno Lab Pvt. Ltd.

- 9 SC-40, 3rd Floor, Narayan Vihar S, Ajmer Road, Jaipur Raj. 302020
- 9929108691, 9810205356, 8005707098, 9549956601

2 0141-2954638

M bd@vibranttechnolab.com





Sample Number: VTL/AA/02

: M/s ADANI POWER LIMITED Name & Address of the Party

Village- Raikheda, Block- Tilda Raipur 493225

Chhattisgarh

Report No. : VTL/A/2309190009/B

. 7.8 F-02 Format No Party Reference No : NIL

Report Date : 26/09/2023

Period of Analysis ; 19/09/2023-26/09/2023

Receipt Date : 19/09/2023

Sample Description

: AMBIENT AIR QUALITY MONITORING

General Information:-

Sampling Location

Sample Collected By : VTL Team Sampling Equipment used : RDS/FPS Instrument Code : VTL/RDS/FPS/02

Coordinates

Meteorological condition during monitoring : Clear Sky

Date of Monitoring : 13/09/2023 To 14/09/2023 Time of Monitoring : 11:30 TO 11:30 Hrs. Ambient Temperature (°C) : Min. 24°C Max. 31°C **Surrounding Activity** : Human, Vehicular & Other Act.

Scope of Monitoring Regulatory Requirment

Method of Sampling : 15:5182

Sampling Duration : 24 Hrs.

Parameter Required As per work order

S.No.	Parameters	Test Method	Results	Units	NAAQS 2009
1	Carbon Monoxide (as CO)	Lab SOP no. VTL/STP/02:2022, STP-08	0.38	mg/m³	4
2	Suspended Particulate Matter (as SPM)	IS:5182 (P-4):1999, RA 2014	192.65	µg/m³	
3	Mercury (as Hg)	Methods of air sampling and analysis,3rd ed.,1988, Method No.317	*BLQ(**LOQ-0.5)	µg/m³	**

: Near Old Project Doosan

End of Report







RK Yadav Lab Incharge **Authorized Signatory**

Page No. 1/1

EPA 1986 Recognised, ISO:9001 and OHSAS:45001 Certified

Vibrant Techno Lab Pvt. Ltd.

SC-40, 3rd Floor, Narayan Vihar S, Ajmer Road, Jaipur Raj. 302020

9929108691, 9810205356, 8005707098, 9549956601

2 0141-2954638

bd@vibranttechnolab.com

^{*}BLQ-Below Limit Of Quantification, **LOQ-Limit Of Quantification





Sample Number : VTL/AA/03

. M/s ADANI POWER LIMITED Name & Address of the Party

Village- Raikheda, Block- Tilda Raipur 493225

Chhattisgarh

Report No.

: VTL/A/2309190010/A

Format No Party Reference No ; NIL

7.8 F-02

Report Date

: 26/09/2023

Period of Analysis

: 19/09/2023-26/09/2023

Receipt Date

: 19/09/2023

Sample Description

: AMBIENT AIR QUALITY MONITORING

General Information:-

Sampling Location

Sample Collected By

Sampling Equipment used

Instrument Code

Coordinates

Meteorological condition during monitoring

Date of Monitoring

Time of Monitoring

Ambient Temperature (°C)

Surrounding Activity

Scope of Monitoring Method of Sampling

Sampling Duration

Parameter Required

Near STP

VTL Team

RDS/FPS

VTL/RDS/FPS/03

Clear Sky

13/09/2023 To 14/09/2023

12:50 TO 12:50 Hrs.

Min, 24°C Max, 31°C

Human, Vehicular & Other Act.

Regulatory Requirment

IS:5182 24 Hrs.

As per work order

S.No.	Parameters	Test Method	Results	Units	NAAQS 2009
1	Particulate Matter (as PM10)	IS:5182 (P- 23)-2006, RA. 2017	65.85	µg/m³	100
2	Particulate Matter (as PM2.5)	IS:5182 (P- 24)-2019	31.14	μg/m³	60
3	Nitrogen Dioxide (as NO2)	IS:5182 (P-6)-2006, RA.2018	17.85	µg/m³	80
4	Sulphur Dioxide (as SO2)	IS:5182 (P-2)-2001, RA. 2018	11.45	µg/m³	80
5	Benzene (as C6H6)	IS 5182 (P-11)-2006, RA.2017	*BLQ (**LOQ 1.0)	hā/w ₃	5
6	Ammonia (as NH3)	Methods of air sampling and analysis,3rd ed.,1988, Method No. 401	*BLQ (**LOQ 2.0)	µg/m³	400
7	Ozone (as O3)	IS 5182 (P-9):1974, RA.2019	*BLQ (**LOQ 4.0)	hā/w ₃	180
8	Lead (as Pb)	IS 5182 (P-22) : 2004, RA.2019	*BLQ (**LOQ 0.02)	µg/m³	1
9 -	Arsenic (as As)	Methods of air sampling and analysis,3rd ed.,1988, Method No.302	*BLQ (**LOQ 0.15)	ng/m³	6
10	Nickel (as Ni)	USEPA compendium IO-3.2,1999	*BLQ (**LOQ 5.0)	ng/m³	20
11	Benzo (alpha) Pyrene-Particulate Phase Only	IS:5182 (P-12):2004, RA.2019	*BLQ(**LOQ-0.2)	ng/m³	1







RK Yadav Lab Incharge **Authorized Signatory**



Page No. 1/2

EPA 1984 Recognised, ISO:1001 and CHSAS-45001 Cartified

Vibrant Techno Lab Pvt. Ltd.

SC-40, 3rd Floor, Narayan Vihar S, Ajmer Road, Jaipur Raj. 302020

9929108691, 9810205356, 8005707098, 9549956601

C 0141-2954638

bd⊗vibranttechnolab.com







Sample Number : VTL/AA/03

Report No.

: VTL/A/2309190010/A

S.No.	Parameters	Test Method	Results	Units	NAAQS 2009
-------	------------	-------------	---------	-------	------------

*BLQ-Below Limit Of Quantification, **LOQ-Limit Of Quantification

End of Report









RK Yadav

Lab Incharge

Authorized Signatory



Page No. 2/2



EPA 1986 Recognised, ISO:9001 and OHSAS:45001 Certified



- 9 SC-40, 3rd Floor, Narayan Vihar S, Ajmer Road, Jaipur Raj. 302020
- 9929108691, 9810205356, 8005707098, 9549956601

2 0141-2954638

B bd@vibranttechnolab.com



Sample Number: VTL/AA/03

. M/s ADANI POWER LIMITED Name & Address of the Party

Village- Raikheda, Block- Tilda Raipur 493225

Chhattisgarh

Report No.

: VTL/A/2309190010/B

Format No

: 7.8 F-02

Party Reference No : NIL

Report Date Period of Analysis

: 19/09/2023-26/09/2023

Receipt Date

: 19/09/2023

; 26/09/2023

Sample Description

: AMBIENT AIR QUALITY MONITORING

General Information:-

Sampling Location Sample Collected By Sampling Equipment used

Instrument Code

Coordinates

Meteorological condition during monitoring

Date of Monitoring Time of Monitoring Ambient Temperature (°C)

Surrounding Activity Scope of Monitoring

Method of Sampling Sampling Duration

Parameter Required

: Near STP

VTL Team RDS/FPS

VTL/RDS/FPS/03

Clear Sky

13/09/2023 To 14/09/2023 12:50 TO 12:50 Hrs.

Min. 24°C Max 31°C

Human, Vehicular & Other Act.

Regulatory Requirment IS:5182

24 Hrs.


As per work order

S.No.	Parameters	Test Method	Results	Units	NAAQS 2009
1	Carbon Monoxide (as CO)	Lab SOP no. VTL/STP/02:2022, STP-08	0.91	mg/m³	4
2	Suspended Particulate Matter (as SPM)	IS:5182 (P-4):1999, RA.2014	2:36.74	µg/m³	***
3	Mercury (as Hg)	Methods of air sampling and analysis,3rd ed.,1988, Method No.317	*BLQ(**LOQ-0.5)	µg/m³	

^{*}BLQ-Below Limit Of Quantification, **LOQ-Limit Of Quantification

End of Report







RK Yadav Lab Incharte Authorized Signator

Page No. 1/1 =

ERA 1986 Recognised, ISO:19991 and OHSAS-45001 Contilled

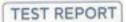
Vibrant Techno Lab Pvt. Ltd.

SC-40, 3rd Floor, Narayan Vihar S, Ajmer Road, Jaipur Raj. 302020

9929108691, 9810205356, 8005707098, 9549956601

3 0141-2954638

bd⊚vibranttechnolab.com







VTL/AA/01 Name & Address of the Party

. M/s ADANI POWER LIMITED

Village- Raikheda, Block- Tilda Raipur 493225

Chhattisgarh

Report No. : VTL/A/2310030001/A

7.8 F-02 Format No Party Reference No : NIL

Report Date : 07/10/2023

Period of Analysis : 03/10/2023-07/10/2023

Receipt Date : 03/10/2023

Sample Description

: AMBIENT AIR QUALITY MONITORING

General Information:-

Sampling Location

Village - Chicholi (Vikash Rajput House) Sample Collected By VTL Team Sampling Equipment used RDS/FPS

Instrument Code VTL/RDS/FPS/01

Coordinates

Meteorological condition during monitoring : Clear Sky

Date of Monitoring 27/09/2023 To 28/09/2023 Time of Monitoring : 12:45 TO 12:45 Hrs. Ambient Temperature (°C) : Min. 24°C Max. 31°C

Surrounding Activity : Human, Vehicular & Other Act.

Scope of Monitoring Regulatory Requirment

Method of Sampling IS:5182 Sampling Duration 24 Hrs.

Parameter Required As per work order

S.No.	Parameters	Test Method	Results	Units	NAAQS 2009
1	Particulate Matter (as PM10)	IS:5182 (P- 23)-2006, RA. 2017	52.62	μg/m³	100
2	Particulate Matter (as PM2.5)	IS:5182 (P- 24)-2019	30.69	μg/m³	60
3	Nitrogen Dioxide (as NO2)	IS:5182 (P-6)-2006, RA.2018	14.98	μg/m³	80
4	Sulphur Dioxide (as SO2)	IS:5182 (P- 2)-2001, RA. 2018	10.65	µg/m³	80
5	Benzene (as C6H6)	IS 5182 (P-11)-2006, RA.2017	"BLQ (**LOQ 1.0)	µg/m³	5
3	Ammonia (as NH3)	Methods of air sampling and analysis,3rd ed.,1988, Method No. 401	*BLQ (**LOQ 2.0)	∙ µg/m³	400
7	Ozone (as O3)	IS 5182 (P-9):1974, RA.2019	*BLQ (**LOQ 4.0)	µg/m³	180
3	Lead (as Pb)	IS 5182 (P-22) : 2004, RA.2019	*BLQ (**LOQ 0.02)	hB∖w₃	1
)	Arsenic (as As)	Methods of air sampling and analysis,3rd ed.,1988, Method No.302	*BLQ (**LOQ 0.15)	ng/m³	6
10	Nickel (as Ni)	USEPA compendium IO-3.2,1999	*BLQ (**LOQ 5.0)	ng/m³	20
11	Benzo (alpha) Pyrene-Particulate Phase Only	IS:5182 (P-12):2004, RA:2019	*BLQ(**LOQ-0.2)	ng/m³	1







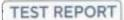
RK Yadav Lab Incharge Authorized Signator



Page No. 1/2



EDA 1986 Recognised JSO-9001 and OHSAS-45001 Cortified







Sample Number:

VTL/AA/01.

Report No.

: VTL/A/2310030001/A

S.No. **Parameters Test Method** Results Units **NAAQS 2009**

*BLQ-Below Limit Of Quantification, **LOQ-Limit Of Quantification

End of Report







RK Yadav Lab Incharge **Authorized Signator**



Page No. 2/2

(Approved & Contilled) EPA 1986 Recognised, ISO:9001 and OHSAS:45001 Certified

Vibrant Techno Lab Pvt. Ltd.

SC-40, 3rd Floor, Narayan Vihar S, Ajmer Road, Jaipur Raj. 302020

9929108691, 9810205356, 8005707098, 9549956601

2 0141-2954638

bd@vibranttechnolab.com





Sample Number : VTL/AA/01

Name & Address of the Party

: M/s ADANI POWER LIMITED

Village- Raikheda, Block- Tilda Raipur 493225

Chhattisgarh

Report No.

: VTL/A/2310030001/B

Format No

. 7.8 F-02

Party Reference No ; NIL

Report Date

: 07/10/2023

: 03/10/2023

Period of Analysis Receipt Date

: 03/10/2023-07/10/2023

Sample Description

: AMBIENT AIR QUALITY MONITORING

General Information:-

Sampling Location

: Village - Chicholi (Vikash Rajput House)

Sample Collected By

VTL Team RDS/FPS

Sampling Equipment used Instrument Code

VTL/RDS/FPS/01

Coordinates

Meteorological condition during monitoring

Clear Sky

Date of Monitoring

27/09/2023 To 28/09/2023

Time of Monitoring Ambient Temperature (°C) : 12:45 TO 12:45 Hrs.

Surrounding Activity

Min. 24°C Max, 31°C

Scope of Monitoring

Human, Vehicular & Other Act.

Method of Sampling

Regulatory Requirment

Sampling Duration

IS::5182 : 24 Hrs.

Parameter Required

: As per work order

S.No.	Parameters	Test Method	Results	Units	NAAQS 2009
1	Carbon Monoxide (as CO)	Lab SOP no. VTL/STP/02:2022, STP-08	0.44	. mg/m³	4
2	Suspended Particulate Matter (as SPM)	IS:5182 (P- 4) :1999, RA.2014	201.63	µg/m³	
3	Mercury (as Hg)	Methods of air sampling and analysis,3rd ed.,1988, Method No.317	*BLQ(**LOQ-0.5)	µg/m³	

^{*}BLQ-Below Limit Of Quantification, **LOQ-Limit Of Quantification








RK Yadav Lab Incharge **Authorized Signator**

Page No. 1/1₽

EPA 1986 Recognised, ISO:9001 and OHSAS:45001 Certified



9 SC-40, 3rd Floor, Narayan Vihar S, Ajmer Road, Jaipur Raj. 302020

9929108691, 9810205356, 8005707098, 9549956601

2 0141-2954638

bd@vibranttechnolab.com



^{***}End of Report***





Sample Number: VTL/AA/02

. M/s ADANI POWER LIMITED

Format No :

: VTL/A/2310030002/A

Name & Address of the Party

Village- Raikheda, Block- Tilda Raipur 493225

Party Reference No : NIL

: 7.8 F-02

Chhattisgarh

Report Date : (

: 07/10/2023

Period of Analysis

: 03/10/2023-07/10/2023

Receipt Date

Report No.

: 03/10/2023

Sample Description

: AMBIENT AIR QUALITY MONITORING

General Information:-

Sampling Location

: Village - Raikheda (Banjari House)

Sample Collected By Sampling Equipment used

: VTL Team : RDS/FPS

Instrument Code

VTL/RDS/FPS/02

Coordinates

.

Meteorological condition during monitoring

: Clear Sky

Date of Monitoring

25/09/2023 To 26/09/2023

Time of Monitoring Ambient Temperature (°C) 12:12 TO 12:12 Hrs.

Surrounding Activity

Min. 23°C Max. 32°C
 Human, Vehicular & Other Act.

Scope of Monitoring

Regulatory Requirment

Method of Sampling

IS :5182 24 Hrs.

Sampling Duration Parameter Required

: As per work order

S.No.	Parameters	Test Method	Results	Units	NAAQS 2009
1	Particulate Matter (as PM10)	IS:5182 (P-23)-2006, RA. 2017	58.32	µg/m³	100
2	Particulate Matter (as PM2.5)	IS:5182 (P- 24)-2019	31 26	μg/m³	60
3	Nitrogen Dioxide (as NO2)	IS:5182 (P- 6)-2006, RA.2018	15.23	µg/m³	80
1	Sulphur Dioxide (as SO2)	IS:5182 (P- 2)-2001, RA. 2018	11.23	μg/m³	80
5	Benzene (as C6H6)	IS 5182 (P-11)-2006, RA.2017	*BLQ (**LOQ 1.0)	µg/m³	5
3	Ammonia (as NH3)	Methods of air sampling and analysis,3rd ed.,1988, Method No. 401	*BLQ (**LOQ 2.0)	µg/m³	400
,	Ozone (as O3)	IS 5182 (P-9):1974, RA 2019	*BLQ (**LOQ 4.0)	µg/m³	180
3	Lead (as Pb)	IS 5182 (P-22) : 2004, RA.2019	*BLQ (**LOQ 0.02)	µg/m³	1
)	Arsenic (as As)	Methods of air sampling and analysis,3rd ed.,1988, Method No.302	*BLQ (**LOQ 0.15)	ng/m³	6
10	Nickel (as Ni)	USEPA compendium IQ-3.2,1999	*BLQ (**LOQ 5.0)	ng/m³	20
11	Benzo (alpha) Pyrene-Particulate Phase Only	IS:5182 (P-12):2004, RA 2019	*BLQ(**LOQ-0.2)	ng/m³	1







RK Yadav
Lab Incharge
Authorized Signatory



Approved & Certified

EPA 1986 Recognised, ISO:9001 and OHSAS:45001 Certified

Page No. 1/25

Vibrant Techno Lab Pvt. Ltd.

9 SC-40, 3rd Floor, Narayan Vihar S, Ajmer Road, Jaipur Raj. 302020

9929108691, 9810205356, 8005707098, 9549956601

2 0141-2954638

B bd@vibranttechnolab.com









Sample Number :

VTL/AA/02

Report No.

: VTL/A/2310030002/A

S.No. **Parameters** **Test Method**

Results Units **NAAQS 2009**

*BLQ-Below Limit Of Quantification, **LOQ-Limit Of Quantification

End of Report













Page No. 2/2

Approved & Cartilles ER4 1986 Recognised ISO:9001 and OHSAS:45001 Certified

Vibrant Techno Lab Pvt. Ltd.

9 SC-40, 3rd Floor, Narayan Vihar S, Ajmer Road, Jaipur Raj. 302020

9929108691, 9810205356, 8005707098, 9549956601

2 0141-2954638

bd@vibranttechnolab.com



Sample Number: VTL/AA/02

Name & Address of the Party

M/s ADANI POWER LIMITED

Village- Raikheda, Block- Tilda Raipur 493225

Chhattisgarh

Report No.

: VTL/A/2310030002/B

Format No

: 7.8 F-02

Party Reference No : NIL Report Date : 07/

: NIL : 07/10/2023

Period of Analysis

: 03/10/2023-07/10/2023

Receipt Date

; 03/10/2023

Sample Description

: AMBIENT AIR QUALITY MONITORING

General Information:-

Sampling Location

: Village - Raikheda (Banjari House)

Sample Collected By Sampling Equipment used VTL Team

Sampling Equipm

RDS/FPS

Instrument Code

: VTL/RDS/FPS/02

Coordinates

.

Meteorological condition during monitoring

: Clear Sky

Date of Monitoring

25/09/2023 To 26/09/2023

Time of Monitoring

: 12:12 TO 12:12 Hrs.

Ambient Temperature (°C)

Min. 23°C Max. 32°C

Surrounding Activity

: Human, Vehicular & Other Act.

Scope of Monitoring

Regulatory Requirment

Method of Sampling

: 15:5182 : 24 Hrs.

Sampling Duration Parameter Required

: As per work order

S.No.	Parameters	Test Method	Results	Units	NAAQS 2009
1	Carbon Monoxide (as CO)	Lab S()P no. VTL/STP/02:2022, STP-08	C.49	mg/m³	4
	Suspended Particulate Matter (as SPM)	IS:5182 (P-4):1999, RA.2014	210.65	. μg/m³	
3	Mercury (as Hg)	Methocs of air sampling and a naiysis,3rd ed.,1988, Method No.317	*BLQ(**LOQ-0.5)	hā/w ₃	

^{*}BLQ-Below Limit Of Quantification, **LOQ-Limit Of Quantification

End of Report





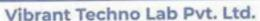


RK Yadav
Lab Incharge
Authorized Signatory

Page No. 1/1

Approved & Certified

FPA 1986 Recognised, ISO:9001 and OHSAS:45001 Certified



9 SC-40, 3rd Floor, Narayan Vihar S, Ajmer Road, Jaipur Raj. 302020

9929108691, 9810205356, 8005707098, 9549956601

3 0141-2954638

bd@vibranttechnolab.com

www.vibranttechnolab.com

n & conditions PTO





Sample Number : VTL/AA/03

Name & Address of the Party

M/s ADANI POWER LIMITED

Village- Raikheda, Block- Tilda Raipur 493225

Chhattisgarh

Report No.

: VTL/A/2310030003/A

Format No

: 7.8 F-02

Party Reference No : NIL Report Date

: 07/10/2023

Period of Analysis

: 03/10/2023-07/10/2023

Receipt Date

: 03/10/2023

Sample Description

: AMBIENT AIR QUALITY MONITORING

General Information:-

Sampling Location

Village - Gaitara (Amardas House)

Sample Collected By

VTL Team

Sampling Equipment used

RDS/FPS VTL/RDS/FPS/03

Instrument Code Coordinates

Meteorological condition during monitoring

Clear Sky

Date of Monitoring Time of Monitoring 26/09/2023 To 27/09/2023

: 12:55 TO 12:55 Hrs.

Ambient Temperature (°C)

Min. 23°C Max. 32°C

Surrounding Activity

Human, Vehicular & Other Act. Regulatory Requirment

Scope of Monitoring Method of Sampling

IS:5182 : 24 Hrs.

Sampling Duration Parameter Required

: As per work order

S.No.	Parameters	Test Method	Results	Units	NAAQS 2009
1	Particulate Matter (as PM10)	IS:5182 (₱- 23)-2006, RA. 2017	64.23	µg/m³	100
2	Particulate Matter (as PM2.5)	IS:5182 (P- 24)-2019	31.19	µg/m³	60
3	Nitrogen Dioxide (as NO2)	IS:5182 (P- 6)-2006, RA.2018	17.45	µg/m³	80
4	Sulphur Dioxide (as SO2)	IS:5182 (P- 2)-2001, RA. 2018	11.25	μg/m³	80
5	Benzene (as C6H6)	IS 5182 (P-11)-2006, RA.2017	"BLQ (**LOQ 1.0)	µg/m³	5
6	Ammonia (as NH3)	Methods of air sampling and analysis,3rd ed.,1988, Method No. 401	*BLQ (**LOQ 2.0)	µg/m³	400
7	Ozone (as O3)	IS 5182 (P-9):1974, RA.2019	*BLQ (**LOQ 4.0)	. µg/m³	180
8	Lead (as Pb)	IS 5182 (P-22) : 2004, RA.2019	*BLQ (**LOQ 0.02)	µg/m³	1
9	Arsenic (as As)	Methods of air sampling and analysis,3rd ed.,1988, Method No.302	*BLQ (**LOQ 0.15)	ng/m³	6
10	Nickel (as Ni)	USEPA compendium IO-3.2,1999	*BLQ (**LOQ 5.0)	ng/m³	20
11	Benzo (alpha) Pyrene-Particulate Phase Only	IS:5182 (P-12):2004, RA.2019	*BLQ(**LOQ-0.2)	ng/m³	1



JAIPUR

RK Yadav Lab Incharge **Authorized Signatory**



Page No. 1/2

Approve A certified EPA 1986 Recognised, ISO:9001 and OHSAS:45001 Certified



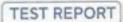
9 SC-40, 3rd Floor, Narayan Vihar S, Ajmer Road, Jaipur Raj. 302020

9929108691, 9810205356, 8005707098, 9549956601

3 0141-2954638

bd⊚vibranttechnolab.com









Sample Number :

VTL/AA/03

Report No.

: VTL/A/2310030003/A

S.No. **Parameters** **Test Method**

Results

Units

NAAQS 2009

*BLQ-Below Limit Of Quantification, **LOQ-Limit Of Quantification

End of Report









RK Yadav Lab Incharge Authorized Signatory



Page No. 2/2

Approved & Contilled) EPA 1986 Recognised, ISO:9001 and OHSAS:45001 Certified



- 9 SC-40, 3rd Floor, Narayan Vihar 5, Ajmer Road, Jaipur Raj. 302020
- 9929108691, 9810205356, 8005707098, 9549956601

2 0141-2954638

B bd@vibranttechnolab.com

www.vibranttechnolab.com



Sample Number : VTL/AA/03

Name & Address of the Party

M/s ADANI POWER LIMITED

Village- Raikheda, Block- Tilda Raipur 493225

Chhattisgarh

Report No.

: VTL/A/2310030003/B

Format No

: 7.8 F-02

Party Reference No : NIL

Report Date

: 07/10/2023

Period of Analysis

: 03/10/2023-07/10/2023

Receipt Date

: 03/10/2023

Sample Description

: AMBIENT AIR QUALITY MONITORING

General Information:-

Sampling Location

: Village - Gaitara (Amardas House)

Sample Collected By Sampling Equipment used

VTL Team RDS/FPS

Instrument Code

VTL/RDS/FPS/03

Coordinates

Meteorological condition during monitoring

Clear Sky

Date of Monitoring

26/09/2023 To 27/09/2023

Time of Monitoring

12:55 TO 12:55 Hrs.

Ambient Temperature (°C)

Surrounding Activity

Min. 23°C Max. 32°C

Scope of Monitoring

Human, Vehicular & Other Act. Regulatory Requirment

Method of Sampling

IS:5182

Sampling Duration Parameter Required

24 Hrs. As per work order

S.No.	Parameters	Test Method	Results	Units	NAAQS 2009
1	Carbon Monoxide (as CO)	Lab SOP no. VTL/STP/02:2022, STP-08	0.68	mg/m³	4
	Suspended Particulate Matter (as SPM)	IS:5182 (P-4) :1999, RA.2014	231.26	µg/m³	
3	Mercury (as Hg)	Methods of air sampling and analysis,3rd ed.,1988, Method No.317	*BLQ(**LOQ-0.5)	μg/m³	-

*BLQ-Below Limit Of Quantification, **LOQ-Limit Of Quantification

***End of Report**







RK Yadav Lab Incharge

Authorized Signatory

Page No. 1/15

Approved & Certified EPA 1986 Recognised, ISO:9001 and OHSAS:45001 Certified

Vibrant Techno Lab Pvt. Ltd.

9 SC-40, 3rd Floor, Narayan Vihar S, Ajmer Road, Jaipur Raj. 302020

9929108691, 9810205356, 8005707098, 9549956601

2 0141-2954638

bd@vibranttechnolab.com

www.vibranttechnolab.com







Sample Number: VTL/AA/04

Name & Address of the Party

M/s ADANI POWER LIMITED

Village- Raikheda, Block- Tilda Raipur 493225

Chhattisgarh

: VTL/A/2310030004/A Report No.

Format No 7.8 F-02

Party Reference No : NIL : 07/10/2023

Report Date

Period of Analysis : 03/10/2023-07/10/2023

Receipt Date : 03/10/2023

Sample Description

: AMBIENT AIR QUALITY MONITORING

General Information:-

Sampling Location

: Village - Mura (Near Petrol Pump)

Sample Collected By Sampling Equipment used

VTL Team RDS/FPS

Instrument Code

VTL/RDS/FPS/04

Coordinates

Meteorological condition during monitoring

: Clear Sky

Date of Monitoring Time of Monitoring 28/09/2023 To 29/09/2023

Ambient Temperature (°C)

12:50 TO 12:50 Hrs.

: Min, 24°C Max, 32°C

Surrounding Activity

Human, Vehicular & Other Act.

Scope of Monitoring Method of Sampling

Regulatory Requirment IS:5182

Sampling Duration

24 Hrs.

Parameter Required

: As per work order

S.No.	Parameters	Test Method	Results	Units	NAAQS 2009
1	Particulate Matter (as PM10)	IS:5182 (P- 23)-2006, RA. 2017	57.23	µg/m³	100
2	Particulate Matter (as PM2.5)	IS:5182 (P- 24)-2019	30.85	µg/m³	60
3	Nitrogen Dioxide (as NO2)	IS:5182 (P-6)-2006, RA.2018	14.58	μg/m³	80
4	Sulphur Dioxide (as SO2)	IS:5182 (P-2)-2001, RA. 2018	11.02	µg/m³	80
5	Benzene (as C6H6)	IS 5182 (P-11)-2005, RA.2017	*BLQ (**LOQ 1.0)	µg/m³	5
6	Ammonia (as NH3)	Methods of air sampling and analysis,3rd ed.,1988, Method No. 401	*BLQ (**LOQ 2.0)	µg/m³	400
7	Ozone (as O3)	IS 5182 (P-9):1974, RA.2019	*BLQ (**LOQ 4.0)	µg/m³	180
В	Lead (as Pb)	IS 5182 (P-22) : 2004, RA.2019	*BLQ (**LOQ 0.02)	µg/m³	1
9	Arsenic (as As)	Methods of air sampling and analysis,3rd ed.,1988, Method No.302	*BLQ (**LOQ 0.15)	ng/m³	6
10	Nickel (as Ni)	USEPA compendium IO-3.2,1999	*BLQ (**LOQ 5.0)	ng/m³	20
11	Benzo (alpha) Pyrene-Particulate Phase Qnly	IS:5182 (P-12):2004, RA.2019	*BLQ(**LOQ-0.2)	ng/m³	1







RK Yadav Lab Incharge **Authorized Signator**



Page No. 1/2

Approved & Certified EPA 1986 Recognised, ISO:9001 and OHSAS:45001 Certified



9 SC-40, 3rd Floor, Narayan Vihar S, Ajmer Road, Jaipur Raj. 302020

9929108691, 9810205356, 8005707098, 9549956601

2 0141-2954638

B bd@vibranttechnolab.com









: VTL/A/2310030004/A Sample Number: VTL/AA/04 Report No.

Test Method S.No. Results Units **NAAQS 2009 Parameters**

*BLQ-Below Limit Of Quantification, **LOQ-Limit Of Quantification

End of Report







RK Yadav Lab Incharge Authorized Signatory



Page No. 292

Approved & Security EPA 1986 Recognised, ISO:9001 and OHSAS:45001 Certified

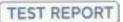
Vibrant Techno Lab Pvt. Ltd.

- 9 SC-40, 3rd Floor, Narayan Vihar S, Ajmer Road, Jaipur Raj. 302020
- 9929108691, 9810205356, 8005707098, 9549956601

2 0141-2954638

bd@vibranttechnolab.com

www.vibranttechnolab.com





Sample Number : VTL/AA/04

M/s ADANI POWER LIMITED Name & Address of the Party

Village- Raikheda, Block- Tilda Raipur 493225

Chhattisgarh

: VTL/A/2310030004/B Report No.

. 7.8 F-02 Format No Party Reference No : NIL

Report Date : 07/10/2023

Period of Analysis : 03/10/2023-07/10/2023

Receipt Date : 03/10/2023

Sample Description

: AMBIENT AIR QUALITY MONITORING

General Information:-

Sampling Location

: Village - Mura (Near Petrol Pump)

Sample Collected By Sampling Equipment used

VYL Team RDS/FPS

Instrument Code

VTL/RDS/FPS/04

Coordinates

Meteorological condition during monitoring

: Clear Sky

Date of Monitoring Time of Monitoring

28/09/2023 To 29/09/2023 12:50 TO 12:50 Hrs.

Ambient Temperature (°C)

Surrounding Activity

: Min. 24°C Max. 32°C

Scope of Monitoring

: Human, Vehicular & Other Act. Regulatory Requirment

Method of Sampling

IS:5182

Sampling Duration

24 Hrs.

Parameter Required

: As per work order

S.No.	Parameters	Test Method	Results	Units	NAAQS 2009
1	Carbon Monoxide (as CO)	Lab SOP no. VTL/STP/02:2022, STP-08	0.45	mg/m³	4
2	Suspended Particulate Matter (as SPM)	IS:5182 (P- 4) :1999, RA.2014	205.62	µg/m³	
3	Mercury (as Hg)	Methods of air sampling and analysis,3rd ed.,1988, Method No.317	*BLQ(**LOQ-0.5)	µg/m³	**

^{*}BLQ-Below Limit Of Quantification, **LOQ-Limit Of Quantification







RK Yaday Lab Incharge Authorized Signatory

Page No. 1/15

EPA 1986 Recognised, ISO:9001 and OHSAS:45001 Certified

Vibrant Techno Lab Pvt. Ltd.

9 SC-40, 3rd Floor, Narayan Vihar S, Ajmer Road, Jaipur Raj. 302020

9929108691, 9810205356, 8005707098, 9549956601

2 0141-2954638

bd@vibranttechnolab.com



^{***}End of Report***



Sample Number:

Name & Address of the Party:

VTL/FA/01

M/s ADANI POWER LIMITED

Village- Raikheda, Block- Tilda Raipur

493225, Chhattisgarh

Sampling Description:

FLY ASH

Report No.:

VTL/FA/2310030001/B

Format No.:

7.8 F-01

Party Reference No.:

NIL

Report Date: Receipt Date: 07/10/2023

Sampling Date:

03-07/10/2023 29/09/2023

TEST RESULTS

S. No.	Parameter	Result
1.	Arsenic as As (mg/kg)	0.32
2.	Lead as Pb (mg/kg)	0.89
3.	Mercury as Hg (mg/kg)	0.45
4.	Chromium as Cr (mg/kg)	0.71

(Checked By)

Lab Incharge **RK Yadav**

(Authorized Signatory)

Approved & Certified EPA 1986 Recognised, ISO:9001 and OHSAS:45001 Certified

2 0141-2954638

bd⊚vibranttechnolab.com

www.vibranttechnolab.com



Sample Number:

Name & Address of the

Sampling Description:

Party:

VTL/BA/01

M/s ADANI POWER LIMITED

Village- Raikheda, Block- Tilda Raipur 493225, Chhattisgarh

BOTTOM ASH

Report No.:

VTL/BA/2310030001/B

Format No.:

7.8 F-01

Party Reference No.:

NIL

Report Date: Receipt Date: 07/10/2023 03-07/10/2023

Sampling Date:

29/09/2023

TEST RESULTS

S. No.	Parameter	Result
1.	Arsenic as As (mg/kg)	0.29
2.	Lead as Pb (mg/kg)	5.33
3.	Mercury as Hg (mg/kg)	0.61
4.	Chromium as Cr (mg/kg)	3.12

(Checked By)

Lab Incharge

RK Yadav

(Authorized Signatory)

Approved & Certified EPA 1986 Recognised, ISO:9001 and OHSAS:45001 Certified



Sample Number:

Sampling Description:

Name & Address of the

Party:

VTL/PA/01

POND ASH

M/s ADANI POWER LIMITED

Village- Raikheda, Block- Tilda Raipur

493225, Chhattisgarh

Report No.:

VTL/PA/2310030001/B

Format No.:

7.8 F-01

Party Reference No.:

NIL

Report Date: Receipt Date: 07/10/2023 03-07/10/2023

Sampling Date:

29/09/2023

TEST RESULTS

Result
0.23
4.98
0.43
2.71

(Checked By)

Lab Incharge

RK Yadav

(Authorized Signatory)

Approved & Certified EPA 1986 Recognised, ISO:9001 and OHSAS:45001 Certified





VTL/S/01

Name & Address of the Party

: M/s ADANI POWER LIMITED

Village- Raikheda, Block- Tilda Raipur 493225

Chhattisgarh

Report No. : VTL/S/2309190001/A

7.8 F-03 Format No.

Party Reference No : NIL

Report Date : 26/09/2023 Period of Analysis : 19/09/2023-26/09/2023

Receipt Date : 19/09/2023

Sample Description

: Stack Emission Monitoring

General Information:-

Sampling Location : Stack Unit-I Sample Collected By VTL Team Date of Sampling 12/09/2023

Sampling duration (Minutes) 28 min. (12:40 to 13:08 hrs.)

Stack attached to **ESP** Make of stack MS Diameter of stack(m) : 7.5 m Height of stack(m) : 275 m Instrument calibration status : Calibrated Meteorological Condition Clear Sky Ambient Temperature - Ta (°C) 30°C Temperature of Stack Gases - Ts (°C) 126°0 Velocity of Stack Gases (m/sec.) 25.48 Flow rate of PM (LPM) 1 36 Flow rate of Gas (LPM) : 2.0 Sampling condition OK.

Protocol used IS 11255 & USEPA

Coordinates

S.No.	Parameters	Test Method	Results	Units	Limits
1	Particulate Matter (PM)	IS: 11255 (P-1) : 1985, RA 2019	39.10	mg/Nm3	50
2	Sulphur Dioxide (SO2)	IS: 11255(P- 2): 1985, RA.2019	1052.84	mg/Nm3	-
3	Oxide of Nitrogen (NO2)	IS-11255 (P-7), RA 2017	269.41	mg/Nm3	
4	Mercury (Hg)	USEPA 29: 1996	*BLQ(**LOQ0 01)	mg/Nm3	_

^{*}BLQ= Below Limit Of Quantification, **LOQ= Limit Of Quantification

End of Report







RK Yadav Lab Incharge **Authorized Signator**



Page No. 1/1

EPA 1986 Recognised, ISO:9001 and OHSAS:45001 Certified

- SC-40, 3rd Floor, Narayan Vihar S, Ajmer Road, Jaipur Raj. 302020
- 9929108691, 9810205356, 8005707098, 9549956601

2 0141-2954638

bd⊚vibranttechnolab.com







Sample Number : VTL/S/02

Name & Address of the Party

: M/s ADANI POWER LIMITED

Village- Raikheda, Block- Tilda Raipur 493225

Chhattisgarh

: VTL/S/2309190002/A Report No.

: 7.8 F-03 Format No Party Reference No ; NIL

Report Date : 26/09/2023

Period of Analysis : 19/09/2023-26/09/2023

Receipt Date : 19/09/2023

Sample Description

: Stack Emission Monitoring

General Information:-

Sampling Location : Stack Unit-II Sample Collected By VTL Team Date of Sampling 12/09/2023

Sampling duration (Minutes) 28 min. (12:02 to 12:30 hrs.)

Stack attached to **ESP** Make of stack MS Diameter of stack(m) : 7.5 m Height of stack(m) : 275 m Instrument calibration status : Calibrated Meteorological Condition Clear Sky Ambient Temperature - Ta (°C) 32°C Temperature of Stack Gases - Ts (°C) 132°c Velocity of Stack Gases (m/sec.) 25.15 Flow rate of PM (LPM) : 35 Flow rate of Gas (LPM) : 2.0 Sampling condition OK

Protocol used IS 11255 & USEPA

Coordinates

S.No.	Parameters	Test Method	Results	Units	Limits
1	Particulate Matter (PM)	IS: 11255 (P-1) : 1985, RA 2019	41.02	mg/Nm3	50
2	Sulphur Dioxide (SO2)	IS: 11255(P- 2): 1985, RA.2019	1103.65	mg/Nm3	
3	Oxide of Nitrogen (NO2)	IS-11255 (P-7), RA 2017	281.75	mg/Nm3	_
4	Mercury (Hg)	USEPA 29: 1996	*BLQ(**LOQ0 01)	mg/Nm3	-

^{*}BLQ= Below Limit Of Quantification, **LOQ= Limit Of Quantification

End of Report







RK Yadav Lab Incharge **Authorized Signatory**



Page No. 1년

Approved & Certified EPA 1986 Recognised, ISO:9001 and OHSAS:45001 Certified



9 SC-40, 3rd Floor, Narayan Vihar S, Ajmer Road, Jaipur Raj. 302020

9929108691, 9810205356, 8005707098, 9549956601

2 0141-2954638

bd@vibranttechnolab.com

www.vibranttechnolab.com





Sample Number : VTL/AN/01

: M/s ADANI POWER LIMITED Name & Address of the Party

Village- Raikheda, Block- Tilda Raipur 493225

Chhattisgarh

: VTL/N/2309190001/A Report No. : 7.8 F-04 Format No

Party Reference No ; NIL

Report Date : 26/09/2023

Receipt Date : 19/09/2023

Sampling Duration : 24 Hrs. Sample Collected : VTL Team

Instrument

Calibration Status

Calibrated

Sample Description Scope of Monitoring

.: Ambient Noise Level Monitoring

Protocol Used

: Regulatory Requirment : IS 9989

Instrument Used

: SLM

General Information:-

Sampling Location

Instrument Code

Meteorological condition during monitoring **Date of Monitoring**

Time of Monitoring Ambient Temperature (°C)

Surrounding Activity

Parameter Required

Coordinates

: Near Gate No. -1

VTL/SLM/01

: Clear Sky

16/09/2023 To 17/09/2023

06:00 TO 06:00 Hrs.

: Min. 24°C Max. 33°C Human, Vehicular & Other Act.

As per work order

S.No.	Test Parameters	Protocol	. Test Result dB(A)	
			Day Time	Night Time
1	Leq .	IS 9989 - 1981 RA:2020	52.6	49.2

Ambient Noise Quality Standards as per Noise Pollution (Regulation and Control) Rules, 2000

Area Code	Category of Area/Zone	Limits i	n dB(A) Leq*
		Day Time	Night Time
A	Industrial area	75	70
В	Commercial area	65	55
C	Residential area	55	45
D	Silence Zone	50	40

^{1.} Day Time is from 6.00 AM to 10.00 PM.

Note: Mixed categories of areas be declared as one of the four above mentioned categories by the competent Authority and the corresponding standards shall apply

End of Report







RK Yadav Lab Incharge Authorized Signatory



Page No. 1/1

Approved & Certified EPA 1986 Recognised, ISO:9001 and OHSAS:45001 Certified

Vibrant Techno Lab Pvt. Ltd.

9 SC-40, 3rd Floor, Narayan Vihar S, Ajmer Road, Jaipur Raj. 302020

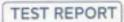
9929108691, 9810205356, 8005707098, 9549956601

2 0141-2954638

B bd@vibranttechnolab.com



^{2.} Night Time is reckoned between 10.00 PM to 6.00 AM.
3. Silence Zone is defined as an area up to 100 m around premises of Hospitals, Educational and Courts. Use of vehicle horn, Loudspeaker and bursting of crackers is banned in







VTL/AN/02

Name & Address of the Party : M/s ADANI POWER LIMITED

Village- Raikheda, Block- Tilda Raipur 493225

Chhattisgarh

: VTL/N/2309190002/A Report No.

Calibrated

4 7.8 F-04 Format No

Party Reference No : NIL Report Date

: 26/09/2023 Receipt Date : 19/09/2023

Sampling Duration : 24 Hrs.

Sample Collected : VTL Team

Instrument

Calibration Status

Sample Description

Scope of Monitoring

: Ambient Noise Level Monitoring : Regulatory Requirment

Protocol Used Instrument Used

S.No.

: IS 9989 : SLM

General Information:-

Sampling Location

Instrument Code Meteorological condition during monitoring

Date of Monitoring Time of Monitoring Ambient Temperature (°C)

Surrounding Activity

Parameter Required

Coordinates

Field Hostel

VTL/SLM/02 : Clear Sky

16/09/2023 To 17/09/2023

06:00 TO 06:00 Hrs. Min. 24°C Max. 33°C

Human, Vehicular & Other Act.

As per work order

Test Parameters Test Result dB(A) **Protocol** Day Time **Night Time** IS 9989 - 1981 RA:2020 52.2 46.8 Leq

Allic	left Noise Quality Standards as per Noise Foliation (Neguis	and and condon rates, 2000	
Area Code	Category of Area/Zone	Limits in	d8(A) Leg*
		Day Time	Night Time
A	Industrial area	75	70
В	Commercial area	65	55
С	Residential area	55	45
D	Silence Zoле	50	40

Day Time is from 6.00 AM to 10.00 PM.

Note: Mixed categories of areas be declared as one of the four above mentioned categories by the competent Authority and the corresponding standards shall apply

End of Report*







RK Yadav Lab Incharge **Authorized Signator**



Page No. 1/1₫

EPA 1986 Recognised, ISO:9001 and OHSAS:45001 Certified



9 SC-40, 3rd Floor, Narayan Vihar S, Ajmer Road, Jaipur Raj. 302020

9929108691, 9810205356, 8005707098, 9549956601

2 0141-2954638

bd⊗vibranttechnolab.com



^{2.} Night Time is reckoned between 10.00 PM to 6.00 AM.

^{3.} Silence Zone is defined as an area up to 100 m around premises of Hospitals, Educational and Courts. Use of vehicle horn, Loudspeaker and bursting of crackers is banned in





Sample Number : VTL/AN/03

; M/s ADANI POWER LIMITED Name & Address of the Party

Village- Raikheda, Block- Tilda Raipur 493225

Chhattisgarh

: VTL/N/2309190003/A Report No.

7.8 F-04 Format No

Party Reference No.

Report Date : 26/09/2023

Receipt Date : 19/09/2023

Sampling Duration : 24 Hrs. Sample Collected : VTL Team

Instrument

. Calibrated Calibration Status

Sample Description Scope of Monitoring

: Ambient Noise Level Monitoring : Regulatory Requirment

Protocol Used

: IS 9989

Instrument Used : SLM

General Information:-

Sampling Location Gate No.-2 (Gaitara Gate)

Instrument Code

VTL/SLM/03

Meteorological condition during monitoring

: Clear Sky

Date of Monitoring

16/09/2023 To 17/09/2023

Time of Monitoring

: 06:00 TO 06:00 Hrs.

Ambient Temperature (°C)

: Min. 24°C Max. 33°C

Surrounding Activity

: Human, Vehicular & Other Act.

Parameter Required

As per work order

Coordinates

S.No.	Test Parameters	Protocol	Test Result dB(A)	
			Day Time	Night Time
1	Leq	IS 9989 - 1981 RA:2020	53.6	45.7

Ambient Noise Quality Standards as per Noise Pollution (Regulation and Control) Rules, 2000

Area Code	Category of Area/Zone	Limits i	n dB(A) Leq*
		Day Time	Night Time
A	Industrial area	75	70
В	Commercial area	65	55
С	Residential area	55	45
D	Silence Zone	50	40

^{1.} Day Time is from 6.00 AM to 10.00 PM.

2. Night Time is reckoned between 10.00 PM to 6.00 AM.

Note: Mixed categories of areas be declared as one of the four above mentioned categories by the competent Authority and the corresponding standards shall apply

End of Report







RK Yadav Lab Incharge Authorized Signator



Page No. 17

EPA 1986 Recognised, ISO:9001 and OHSAS:45001 Certified

Vibrant Techno Lab Pvt. Ltd.

 SC-40, 3rd Floor, Narayan Vihar S, Ajmer Road, Jaipur Raj. 302020 9929108691, 9810205356, 8005707098, 9549956601

2 0141-2954638

★ bd@vibranttechnolab.com



^{3.} Silence Zone is defined as an area up to 100 m around premises of Hospitals, Educational and Courts. Use of vehicle horn, Loudspeaker and bursting of crackers is banned in these zones.





Sample Number ; VTL/AN/04

: M/s ADANI POWER LIMITED Name & Address of the Party

Village- Raikheda, Block- Tilda Raipur 493225

: Ambient Noise Level Monitoring

Chhattisgarh

Report No.

: VTL/N/2309190004/A

Format No

7.8 F-04

Party Reference No.

: NIL

Report Date

: 26/09/2023

Receipt Date

: 19/09/2023

Sampling Duration

: 24 Hrs.

Sample Collected

: VTL Team

- Calibrated

Instrument

Calibration Status

Sample Description

Scope of Monitoring

Protocol Used

: Regulatory Requirment : IS 9989

Instrument Used

: SLM

General Information:-

Sampling Location

: Near Weigh Bridge

Instrument Code

Meteorological condition during monitoring

Date of Monitoring

Time of Monitoring Ambient Temperature (°C)

Surrounding Activity

Parameter Required

Coordinates

: VTL/SLM/04 Clear Sky

16/09/2023 To 17/09/2023

06:00 TO 06:00 Hrs.

Min. 24°C Max. 33°C : Human, Vehicular & Other Act.

As per work order

S.No.	Test Parameters	Protocol	Test Re	sult dB(A)
			Day Time	Night Time
1	Leq	IS 9989 - 1981 RA:2020	62.8	50.1

Ambi	ent Noise Quality Standards as per Noise Pollution (Regula	tion and Control) Rules, 2000	
Area Code	Category of Area/Zone	Limits i	n dB(A) Leg*
		Day Time	Night Time
A	Inclustrial area	75	70
В	Commercial area	65	55
С	Residential area	55	45
D	Silence Zone	50	40


^{1.} Day Time is from 6.00 AM to 10.00 PM.

these zones.

Note: Mixed categories of areas be declared as one of the four above mentioned categories by the competent Authority and the corresponding standards shall apply

End of Report







RK Yadav Lab Incharge Authorized Signatory



Page No. 1/1

Approved & Certified PPA 1986 Recognised, ISO/PDO1 and CHSAS:45001 Certified



9 SC-40, 3rd Floor, Narayan Vihar S, Ajmer Road, Jaipur Raj. 302020

9929108691, 9810205356, 8005707098, 9549956601

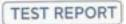
2 0141-2954638

bd⊚vibranttechnolab.com



^{2.} Night Time is reckoned between 10.00 PM to 6.00 AM.

^{3.} Silence Zone is defined as an area up to 100 m around premises of Hospitals, Educational and Courts. Use of vehicle horn, Loudspeaker and bursting of crackers is banned in







VTUAN/05

; M/s ADANI POWER LIMITED Name & Address of the Party

Village- Raikheda, Block- Tilda Raipur 493225

: Ambient Noise Level Monitoring

Chhattisgarh

: VTL/N/2309190005/A Report No.

Calibrated

7.8 F-04 Format No

Party Reference No : NIL

: 26/09/2023 Report Date Receipt Date : 19/09/2023

Sampling Duration : 24 Hrs.

Sample Collected : VTL Team

Instrument

Calibration Status

Sample Description

Scope of Monitoring

: Regulatory Requirment

Protocol Used Instrument Used : 1\$ 9989 : SLM

General Information:-

Sampling Location

Instrument Code

Meteorological condition during monitoring

Date of Monitoring Time of Monitoring

Ambient Temperature (°C)

Surrounding Activity Parameter Required

: Near Admin Building

VTUSLM/01

Clear Sky 17/09/2023 To 18/09/2023

06:00 TO 06:00 Hrs.

Min. 24°C Max. 33°C

Human, Vehicular & Other Act.

As per work order

Coordinates

S.No.	Test Parameters	Protocol	Test Res	sult dB(A)
			Day Time	Night Time
1	Leq	IS 9989 - 1981 RA:2020	55.4	47.8

Ambient Noise Quality Standards as per Noise Pollution (Regulation and Control) Rules, 2000

Area Code	Category of Area/Zone	Limits in	dB(A) Leq*
		Day Time	Night Time
A	Industriai area	75	70
В	Commercial area	65	55
C_	Residential area	55	45
D	Silence Zone	50	40

^{1.} Day Time is from 6.00 AM to 10.00 PM.

End of Report







RK Yadav Lab Incharge Authorized Signator



Page No. 1/1 2

Approved & Certified EPA 1986 Recognised, ISO:9001 and OHSAS:45001 Certified



9 SC-40, 3rd Floor, Narayan Vihar S, Ajmer Road, Jaipur Raj. 302020

9929108691, 9810205356, 8005707098, 9549956601

© 0141-2954638

bd⊗vibranttechnolab.com



^{2.} Night Time is reckoned between 10.00 PM to 6.00 AM.

^{3.} Silence Zone is defined as an area up to 100 m around premises of Hospitals, Educational and Courts. Use of vehicle horn, Loudspeaker and bursting of crackers is banned in these zones.

Note: Mixed categories of areas be declared as one of the four above mentioned categories by the competent Authority and the corresponding standards shall apply





Sample Number : VTL/AN/06

: M/s ADANI POWER LIMITED Name & Address of the Party

Village- Raikheda, Block- Tilda Raipur 493225

: Ambient Noise Level Monitoring

Chhattisgarh

: VTL/N/2309190006/A Report No.

: 7.8 F-04 Format No.

Party Reference No : NIL

: 26/09/2023

Report Date Receipt Date

: 19/09/2023

: 24 Hrs.

Sampling Duration Sample Collected

Calibration Status

: VTL Team

Instrument

Calibrated

Scope of Monitoring Protocol Used

Sample Description

: Regulatory Requirment : IS 9989

Instrument Used

: SLM

General Information:-

Sampling Location

Near Mura Village Gate

Instrument Code

VTL/SLM/02

Meteorological condition during monitoring

Clear Sky

Date of Monitoring

17/09/2023 To 18/09/2023

Time of Monitoring

06:00 TO 06:00 Hrs.

Ambient Temperature (°C)

Min. 24°C Max. 33°C

Surrounding Activity

Human, Vehicular & Other Act.

Parameter Required

Coordinates

As per work order

S.No.	Test Parameters	Protocol	Test Res	sult dB(A)
			Day Time	Night Time
Lec	q	IS 9989 - 1981 RA:2020	52.9	47.2

Ambient Noise Quality Standards as per Noise Pollution (Regulation and Control) Rules, 2000

Area Code	Category of Area/Zone	Limits i	n dB(A) Leq*
			Night Time
A	Industrial area	75	70
В	Commercial area	65	55
С	Residential area	55	45
D	Silence Zone	50	40

^{1.} Day Time is from 6.00 AM to 10.00 PM.

Note: Mixed categories of areas be declared as one of the four above mentioned categories by the competent Authority and the corresponding standards shall apply

End of Report







RK Yadav Lab Incharge Authorized Signatory



Approved & Certified EPA 1986 Recognised, ISO:9001 and OHSAS:45001 Certified

Page No. 1/1



SC-40, 3rd Floor, Narayan Vihar S, Ajmer Road, Jaipur Raj. 302020

9929108691, 9810205356, 8005707098, 9549956601







^{2.} Night Time is reckoned between 10.00 PM to 6.00 AM.

^{3.} Silence Zone is defined as an area up to 100 m around premises of Hospitals, Educational and Courts. Use of vehicle horn, Loudspeaker and bursting of crackers is banned in







VTL/AN/07 Name & Address of the Party

; M/s ADANI POWER LIMITED

Ambient Noise Level Monitoring

Village- Raikheda, Block- Tilda Raipur 493225

Chhattisgarh

: Regulatory Requirment

Format No

Report No.

: VTL/N/2309190007/A

Party Reference No

. 7.8 F-04 : NIL

Report Date

: 26/09/2023

Receipt Date

: 19/09/2023

Sampling Duration Sample Collected

: 24 Hrs. : VTL Team

· Calibrated

Instrument

Calibration Status

Sample Description

Scope of Monitoring

Protocol Used

: IS 9989 : SLM

Instrument Used

General Information:-

Sampling Location Instrument Code

Meteorological condition during monitoring

Date of Monitoring Time of Monitoring

Ambient Temperature (°C)

Surrounding Activity

Parameter Required

Coordinates

Near OHC

VTL/SLM/03

Clear Sky

17/09/2023 To 18/09/2023 06:00 TO 06:00 Hrs.

: Min. 24°C Max. 33°C

Human, Vehicular & Other Act.

As per work order

S.No.	Test Parameters	Protocol	Test Res	ult dB(A)
ì			Day Time	Night Time
1	Leq	IS 9989 - 1981 RA:2020	59.4	48.7

Ambient Noise Quality Standards as per Noise Pollution (Regulation and Control) Rules, 2000

Area Code	Category of Area/Zone	Limits	in dB(A) Leq*
		Day Time	Night Time
Α	Industrial area	75	70
В	Commercial area	65	55
c	Residential area	55	45
D	Silence Zone	50	40

^{1.} Day Time is from 6.00 AM to 10.00 PM.

End of Report







RK Yadav Lab Incharge Authorized Signatory



Approved & Certified EPA 1986 Recognised, ISO:9001 and OHSAS:45001 Certified

Vibrant Techno Lab Pvt. Ltd.

SC-40, 3rd Floor, Narayan Vihar S, Ajmer Road, Jaipur Raj. 302020

9929108691, 9810205356, 8005707098, 9549956601

2 0141-2954638

bd⊗vibranttechnolab.com



Page No. 1/1

^{2.} Night Time is reckoned between 10.00 PM to 6.00 AM.

^{3.} Silence Zone is defined as an area up to 100 m around premises of Hospitals, Educational and Courts. Use of vehicle horn, Loudspeaker and bursting of crackers is banned in these zones.

Note: Mixed categories of areas be declared as one of the four above mentioned categories by the competent Authority and the corresponding standards shall apply





Sample Number: VTL/AN/08

Sample Description

Scope of Monitoring

Protocol Used

Name & Address of the Party ; M/s ADANI POWER LIMITED

Village- Raikheda, Block- Tilda Raipur 493225

Chhattisgarh

: IS 9989

Report No. : VTL/N/2309190008/A

Format No : 7.8 F-04

Party Reference No ; NIL

Report Date : 26/09/2023

Receipt Date : 19/09/2023

Sampling Duration : 24 Hrs.

Sample Collected Instrument

Instrument Calibrated Calibration Status

: VTL Team

Instrument Used : SLM

General Information:-

Sampling Location : Gate No.-3 (Bhatapora)

: Regulatory Requirment

: Ambient Noise Level Monitoring

Instrument Code : VTL/SLM/04

Meteorological condition during monitoring : Clear Sky

Date of Monitoring : 17/09/2023 To 18/09/2023

Time of Monitoring : 06:00 TO 06:00 Hrs.

Ambient Temperature (°C) : Min. 24°C Max. 33°C

Surrounding Activity : Human, Vehicular & Other Act.

Parameter Required : As per work order

Coordinates : -

S.No.	Test Parameters	Protocol	Test Re	sult dB(A)
		The state of the s	Day Time	Night Time
1	Leq	IS 9989 - 1981 RA:2020	51.7	45.2

Ambient Noise Quality Standards as per Noise Pollution (Regulation and Control) Rules, 2000

Area Code	Category of Area/Zone	Limits i	n dB(A) Leg*
	-11.000	Day Time	Night Time
A	Industrial area	75	70
В	Commercial area	65	55
C	Residential area	55	45
D	Silence Zone	50	40

^{1.} Day Time is from 6.00 AM to 10.00 PM.

Note: Mixed categories of areas be declared as one of the four above mentioned categories by the competent Authority and the corresponding standards shall apply

End of Report







RK Yadav Lab Incharge Authorized Signatory



Page No. 1/12

Approved & Certified

EPA 1986 Recognised, ISO:9001 and OHSAS:45001 Certified



9 SC-40, 3rd Floor, Narayan Vihar S, Ajmer Road, Jaipur Raj. 302020

9929108691, 9810205356, 8005707098, 9549956601

2 0141-2954638

B bd@vibranttechnolab.com



^{2.} Night Time is reckoned between 10.00 PM to 6.00 AM.

^{3.} Silence Zone is defined as an area up to 100 m around premises of Hospitals, Educational and Courts. Use of vehicle horn, Loudspeaker and bursting of crackers is banned in these zones.





Sample Number:

Sample Description

Sampling Location

Sample Collected By

: M/s ADANI POWER LIMITED Name & Address of the Party

Village- Raikheda, Block- Tilda Raipur 493225

Chhattisgarh

: VTL Team

: SURFACE WATER

: Chicholi Pond Water

ULR No.

: TC1122723000000233F

Report No.

: VTL/W/2310030005/A

Format No

: 7.8 F-01

Party Reference No ;

Report Date

: 07/10/2023

Period of Analysis

: 03/10/2023-07/10/2023

Receipt Date

: 03/10/2023

Sampling Date

: 27/09/2023

Sampling Type

: Grab

Sample Quantity

: 2 Ltr

Coordinates

: NA

Preservation	: Refrigerated
Method of sampling	: IS 3025

S.No.	Test Parameters	Test Method	Results	Unit
1	pH value	IS: 3025 (P-11): 2022	7.61	-
2	Turbidity	IS: 3025 (P- 10): 1984, RA 2017	5.82	NTU
3	Total Dissolved Solids (TDS)	IS : 3025 (P-16) : 1984, RA 2017	561 22	mg/l
4	Chloride (as CI)	IS: 3025 (P-32) : 1988, RA 2019	98 62	mg/l
5	Sulphate as (SO4)	IS: 3025 (P= 24) : 1986,Sec.RA 2022	31.26	mg/l
6	Total Alkalinity (as CaCO3)	IS: 3025 (P- 23) : 1986, RA 2019	145.26	mg/l
7	Total Hardness (CaCO3)	IS: 3025 (P- 21) : 2009, RA 2019	180.00	mg/l
8	Calcium (as Ca)	IS: 3025 (P-40): 1991 RA 2019	56.11	mg/l
9	Magnesium (as Mg)	IS: 3025 (P- 46): 1994, RA 2019	9.72	mg/l
10	Fluoride (as F)	APHA 23rd Edition, 4500D, 2017	0.41	mg/l
11	Phenolic compounds	APHA 23rd Edition, 5530C, 2017	*BLQ(**LOQ-0.001)	mg/i
12	Dissolved oxygen (DO)	IS: 3025 (P-38): 1989, RA 2019	6.20	mg/l
13	Biochemical Oxygen Demand (BOD) (3 days at 27°C)	IS: 3025 (P-44) : 1993, RA : 2019	13.50	mg/l
14	Chemical Oxygen Demand (COD)	IS: 3025 (P- 58): 2006 RA 2017	32.40	mg/l
15	Iron (as Fe)	APHA 23rd Edition,3111B, 2017	*BLQ(**LOQ-0.1)	mg/l
16	Zinc (as Zn)	APHA 23rd Edition, 3030D,3113B, 2017	*BLQ(**LOQ-0.2)	mg/l
17	Copper (as Cu)	APHA 23rd edition, 3111B, 2017	*BLQ(**LOQ-0.02)	mg/l
18	Manganese (as Mn)	APHA 23rd Edition, 3030D,3113B, 2017	*BLQ(**LOQ-0.05)	mg/l
19	Lead (as Pb)	APHA 23rd Edition, 3030D,3113B, 2017	*BLQ(**LOQ-0.005)	mg/l
20	Arsenic (as As)	APHA 23rd Edition, 3030D,3114C, 2017	*BLQ(**LOQ-0.005)	mg/l
21	Boron (as B)	APHA 23rd Edition, 4500D, 2017	*BLQ(**LOQ-5.0)	mg/l







RK Yadav Lab Incharge **Authorized Signatory**



Page No. 122

Approved & Certified EPA 1986 Recognised, ISO:9001 and OHSAS:45001 Certified







ULR No.

: TC1122723000000233F

	e Number: VTL/W/01	Re	port No. : VTL/W/231	0030005/A
S.No.	Test Parameters	Test Method	Results	Unit
22	Chromium (as Cr)	APHA 23rd Edition,3113B, 2017	*BLQ(**LOQ-0.02)	mg/l
23	Cadmium (as Cd)	APHA 23rd Edition,3113B ,2017	*BLQ(**LOQ-0.002)	mg/l
24	Selenium (as Se)	APHA 23rd Edition,3114C, 2017	*BLQ(**LOQ-0.005)	mg/l
25	Mercury (as Hg)	APHA 23rd Edition,3114C, 2017	*BLQ(**LOQ- 0 001)	mg/l

^{*}BLQ Blow limit of Quantification **LOQ Limit of Quantification









RK Yadav Lab Incharge Authorized Signatory



Page No. 2/2



^{***}End of Report***



VTL/W/01

Sample Description

Sampling Location

Preservation

Sample Collected By

: M/s ADANI POWER LIMITED Name & Address of the Party

Village- Raikheda, Block- Tilda Raipur 493225

Chhattisgarh

: VTL Team

: Refrigerated

: SURFACE WATER

: Chicholi Pond Water

Report No.

: VTL/W/2310030005/B

Format No

. 7.8 F-01

Party Reference No :

Report Date

: 07/10/2023

Period of Analysis

: 03/10/2023-07/10/2023

Receipt Date

: 03/10/2023

Sampling Date

: 27/09/2023

Sampling Type

: Grab

Sample Quantity

: 2 Ltr

Metho	d of sampling : IS 3025	: IS 3025 Coordinates : NA		
S.No.	Test Parameters	Test Method	Results	Unit
1	Colour	IS: 3025 (P-4): 2021	*BLQ(**LOQ-5.0)	CU
2	Odour	IS: 3025 (P-5): 2018	Agreeable	_
3	Cyanide (as CN)	APHA 23rd Edition, 4500D, 2017	*BLQ(**LOQ-5.0)	mg/l
4	Aluminium (as Al)	IS: 3025: (P-55) 2003, RA 2019	*BLQ(**LOQ-0.03)	mg/l
5	Oil & Grease	IS: 3025 (P-39) 1991, RA 2019	*BLQ(**LOQ-4.0)	mg/l
6	Anionic Detergents (MBAS)	APHA 23rd ed., 2017, 5530C	*BLQ(**LOQ 0.02)	mg/l

^{*}BLQ Blow limit of Quantification **LOQ Limit of Quantification

End of Report







RK Yadav Lab Incharge **Authorized Signatory**

Page No. 1/₺





VTL/W/02 Name & Address of the Party

M/s ADANI POWER LIMITED

Village- Raikheda, Block- Tilda Raipur 493225

Chhattisgarh

: SURFACE WATER

: Gaitara Pond Water

ULR No. Report No. : TC1122723000000234F

: VTL/W/2310030006/A

Format No

: 7.8 F-01

Party Reference No :

Report Date

: 07/10/2023

Period of Analysis

: 03/10/2023-07/10/2023

Receipt Date

: 03/10/2023 : 27/09/2023

Sampling Date Sampling Type

: Grab

Sample Quantity

: 2 Ltr

· NA

Preservation	
Method of sampling	

Sample Collected By

Sample Description

Sampling Location

: VTL Team : Refrigerated

: IS 3025

Coordinates

S.No.	Test Parameters	Test Method	Results	Unit
1	pH value	IS: 3025 (P-11): 2022	7.54	- Onic
2	Turbidity	IS : 3025 (P- 10) : 1984, RA 2017	3.02	NTU
3	Total Dissolved Solids (TDS)	IS : 3025 (P-16) : 1984, RA 2017	542.10	mg/l
4 .	Chloride (as Cl)	IS: 3025 (P-32) : 1988, RA 2019	56.59	mg/l
5	Sulphate as (SO4)	IS: 3025 (P- 24) : 1986,Sec.RA 2022	28.61	mg/l
6	Total Alkalinity (as CaCO3)	IS: 3025 (P-23): 1986, RA 2019	151.26	mg/l
7	Total Hardness (CaCO3)	IS: 3025 (P-21): 2009, RA 2019	225.00	mg/l
8	Calcium (as Ca)	IS: 3025 (P-40): 1991 RA 2019	49.70	mg/l
9	Magnesium (as Mg)	IS: 3025 (P-46): 1994, RA 2019	24.54	mg/l
10	Fluoride (as F)	APHA 23rd Edition, 4500D, 2017	0.69	mg/l
11	Phenalic compounds	APHA 23rd Edition, 5530C, 2017	*BLQ(**LOQ-0.001)	mg/l
12	Dissolved oxygen (DO)	IS: 3025 (P -38): 1989, RA 2019	5.07	mg/l
13	Biochemical Охудел Demand (BOD) (3 days at 27°C)	IS: 3025 (P-44) : 1993, RA : 2019	19.50	mg/l
14	Chemical Oxygen Demand (COD)	IS: 3025 (P-58): 2006 RA 2017	38.88	mg/l
15	Iron (as Fe)	APHA 23rd Edition,3111B, 2017	*BLQ(**LOQ-0.1)	mg/l
16	Zinc (as Zn)	APHA 23rd Edition, 3030D,3113B, 2017	*BLQ(**LOQ-0.2)	mg/l
17	Copper (as Cu)	APHA 23rd edition, 3111B, 2017	*BLQ(**LOQ-0.02)	mg/l
18	Manganese (as Mn)	APHA 23rd Edition, 3030D,3113B, 2017	*BLQ(**LOQ-0.05)	mg/l
19	Lead (as Pb)	APHA 23rd Edition, 3030D,3113B, 2017	*BLQ(**LOQ-0.005)	mg/l
20	Arsenic (as As)	APHA 23rd Edition, 3030D,3114C, 2017	*BLQ(**LOQ-0.005)	mg/l
21	Boron (as B)	APHA 23rd Edition, 4500D, 2017	*BLQ(**LOQ-5.0)	mg/l







RK Yadav Lab Incharge **Authorized Signatory**



Page No. 1/2

EPA 1986 Recognised, ISO:9001 and OHSAS:45001 Certified







ULR No.

: TC1122723000000234F

Sample Number : VTL/W/02		Rej	port No. : VTL/W/2316	o. : VTL/W/2310030006/A	
S.No.	Test Parameters	Test Method	Results	Unit	
22	Chromium (as Cr)	APHA 23rd Edition,3113B, 2017	*BLQ(**LOQ-0.02)	mg/i	
23	Cadmium (as Cd)	APHA 23rd Edition,3113B ,2017	*BLQ(***LOQ-0.002)	mg/l	
24	Selenium (as Se)	APHA 23rd Edition,3114C, 2017	*BLQ(**LOQ-0.005)	mg/l	
25	Mercury (as Hg)	APHA 23rd Edition,3114C, 2017	*BLQ(**LOQ- 0.001)	mg/l	

^{*}BLQ Blow limit of Quantification **LQQ Limit of Quantification









RK Yadav Lab Incharge Authorized Signatory



Page No. 2/2

^{***}End of Report***



VTLW/02

Name & Address of the Party

Sample Description

Sampling Location

Preservation

Sample Collected By

: M/s ADANI POWER LIMITED

Village- Raikheda, Block- Tilda Raipur 493225

Chhattisgarh

: VTL Team

: Refrigerated

: SURFACE WATER

: Gaitara Pond Water

Report No.

: VTL/W/2310030006/B

Format No

: 7.8 F-01

Party Reference No :

Report Date

: 07/10/2023

Period of Analysis

: 03/10/2023-07/10/2023

Receipt Date

: 03/10/2023

Sampling Date

: 27/09/2023

Sampling Type

: Grab

Sample Quantity

: 2 Ltr

Metho	d of sampling : IS 3025	Coordinates : NA		
S.No.	Test Parameters	Test Method	Results	Unit
1	Colour	IS: 3025 (P-4): 2021	*BLQ(**LOQ-5.0)	CU
2	Odour	IS: 3025 (P-5): 2018	Agreeable	-
3	Cyanide (as CN)	APHA 23rd Edition, 4500D, 2017	*BLQ(**LOQ-5.0)	mg/l
4	Aluminium (as Al)	IS: 3025: (P-55) 2003, RA 2019	*BLQ(**LOQ-0.03)	mg/l
5	Oil & Grease	IS: 3025 (P-39) 1991, RA 2019	*BLQ(**LOQ-4.0)	mg/l
6	Anionic Detergents (MBAS)	APHA 23rd ed., 2017, 5530C	*BLQ(**LOQ 0.02)	mg/l

^{*}BLQ Blow limit of Quantification **LOQ Limit of Quantification

End of Report







RK Yadav Lab Incharge **Authorized Signatory**

Page No 1/3





Sample Number : VTL/W/03

: M/s ADANI POWER LIMITED Name & Address of the Party

Village- Raikheda, Block- Tilda Raipur 493225

Chhattisgarh

: VTL/W/2310030007/A Report No. 7.8 F-01

Format No Party Reference No :

ULR No.

Report Date : 07/10/2023

Period of Analysis : 03/10/2023-07/10/2023

: TC1122723000000235F

Receipt Date : 03/10/2023 Sampling Date : 27/09/2023

Sampling Type : Grab Sample Quantity : 2 Ltr

: NA Coordinates

Sample Description Sampling Location

: SURFACE WATER : Raikheda Pond Water

Sample Collected By

: VTL Team : Refrigerated

Preservation Method of sampling

: IS 3025

S.No.	Test Parameters	Test Method	Results	Unit
1	pH value	IS: 3025 (P-11): 2022	7,46	=-
2	Turbidity	IS: 3025 (P-10): 1984, RA 2017	3.26	NTU
3	Total Dissolved Solids (TDS)	IS: 3025 (P-16): 1984, RA 2017	468.23	mg/l
4	Chloride (as Cl)	IS: 3025 (P-32) : 1988, RA 2019	49.62	mg/l
5	Sulphate as (SO4)	IS: 3025 (P- 24) : 1986,Sec.RA 2022	25.61	mg/l
6	Total Alkalinity (as CaCO3)	IS: 3025 (P-23) : 1986, RA 2019	143.26	mg/l
7	Total Hardness (CaCO3)	IS: 3025 (P- 21) : 2009, RA 2019	215.00	mg/l
8	Calcium (as Ca)	IS: 3025 (P-40): 1991 RA 2019	48.10	mg/l
9	Magnesium (as Mg)	IS: 3025 (P- 46): 1994, RA 2019	23.08	mg/l
10	Fluoride (as F)	APHA 23rd Edition, 4500D, 2017	0.71	mg/l
11	Phenolic compounds	APHA 23rd Edition, 5530C, 2017	*BLQ(**LOQ-0.001)	mg/l
12	Dissolved oxygen (DO)	IS: 3025 (P-38): 1989, RA 2019	4.93	mg/l
13	Biochemical Oxygen Demand (BOD) (3 days at 27°C)	IS: 3025 (P-44) : 1993, RA : 2019	22.50	mg/i
14	Chemical Oxygen Demand (COD)	IS: 3025 (P-58): 2006 RA 2017	45.36	mg/l
15	Iron (as Fe)	APHA 23rd Edition,3111B, 2017	*BLQ(**LOQ-0.1)	mg/l
16	Zinc (as Zn)	APHA 23rd Edition, 3030D,3113B, 2017	*BLQ(**LOQ-0.2)	mg/l
17	Copper (as Cu)	APHA 23rd edition, 3111B, 2017	*BLQ(**LOQ-0.02)	mg/l
18	Manganese (as Mn)	APHA 23rd Edition, 3030D,3113B, 2017	*BLQ(**LOQ-0.05)	mg/l
19	Lead (as Pb)	APHA 23rd Edition, 3030D,3113B, 2017	*BLQ(**LOQ-0.005)	mg/l
20	Arsenic (as As)	APHA 23rd Edition, 3030D,3114C, 2017	*BLQ(**LOQ-0.005)	mg/l
21	Boron (as B)	APHA 23rd Edition, 4500D, 2017	*BLQ(**LOQ-5.0)	mg/l







RK Yadav Lab Incharge **Authorized Signatory**



Page No. 1/2



Approved & Certified EPA 1986 Recognised, ISO:9001 and OHSAS:45001 Certified







ULR No.

: TC1122723000000235F


Report No.

: VTL/W/2310030007/A

S.No.	Test Parameters	Test Method	Results	Unit
22	Chromium (as Cr)	APHA 23rd Edition,3113B, 2017	*BLQ(**LOQ-0.02)	mg/i
23	Cadmium (as Cd)	APHA 23rd Edition,3113B ,2017	*BLQ(**LOQ-0.002)	mg/l
24	Selenium (as Se)	APHA 23rd Edition,3114C, 2017	*BLQ(**LOQ-0.005)	mg/l
25	Mercury (as Hg)	APHA 23rd Edition,3114C, 2017	*BLQ(**LOQ- 0.001)	mg/l

^{*}BLQ Blow limit of Quantification **LOQ Limit of Quantification

VTL/W/03









RK Yadav Lab Incharge Authorized Signatory





Page No. 2/2

^{***}End of Report***





VTLW/03

Sample Description

Sampling Location

Preservation

Sample Collected By

: M/s ADANI POWER LIMITED Name & Address of the Party

Village- Raikheda, Block- Tilda Raipur 493225

Chhattisgarh

: VTL Team

.: Refrigerated

: SURFACE WATER

: Raikheda Pond Water

Report No.

: VTL/W/2310030007/B

Format No

. 7.8 F-01

Party Reference No :

Report Date

: 07/10/2023

Period of Analysis

: 03/10/2023-07/10/2023

Receipt Date

: 03/10/2023

Sampling Date Sampling Type

: 27/09/2023

: Grab

Sample Quantity

: 2 Ltr

d of sampling : IS 3025	Coordinates : NA		
Test Parameters	Test Method	Results	Unit
Colour	IS: 3025 (P-4): 2021	*BLQ(**LOQ-5.0)	СU
Odour	IS: 3025 (P-5): 2018	Agreeable	
Cyanide (as CN)	APHA 23rd Edition, 4500D, 2017	*BLQ(**LOQ-5.0)	mg/l
Aluminium (as Al)	IS: 3025: (P-55) 2003, RA 2019	*BLQ(**LOQ-0.03)	mg/i
Oil & Grease	IS: 3025 (P-39) 1991, RA 2019	*BLQ(**LOQ-4.0)	mg/l
Anionic Detergents (MBAS)	APHA 23rd ed., 2017, 5530C	*BLQ(**LOQ 0.02)	mg/l
	Test Parameters Colour Odour Cyanide (as CN) Aluminium (as Al) Oil & Grease	Test Parameters Test Method Colour IS: 3025 (P-4): 2021 Odour IS: 3025 (P-5): 2018 Cyanide (as CN) APHA 23rd Edition, 4500D, 2017 Aluminium (as Al) IS: 3025: (P-55): 2003, RA 2019 Oil & Grease IS: 3025 (P-39): 1991, RA 2019	Test Parameters Test Method Results Colour IS: 3025 (P-4): 2021 *BLQ(**LOQ-5.0) Odour IS: 3025 (P-5): 2018 Agreeable Cyanide (as CN) APHA 23rd Edition, 4500D, 2017 *BLQ(**LOQ-5.0) Aluminium (as Al) IS: 3025: (P-5) 2003, RA 2019 *BLQ(**LOQ-0.03) Oil & Grease IS: 3025 (P-39) 1991, RA 2019 *BLQ(**LOQ-4.0)

*BLQ Blow limit of Quantification **LOQ Limit of Quantification

End of Report







RX Yadav Lab Incharge **Authorized Signatory**

Page No. 1§





Sample Number:

Sample Description

Sampling Location

Preservation

Sample Collected By

VTL/W/04

Name & Address of the Party : M/s ADANI POWER LIMITED

Village- Raikheda, Block- Tilda Raipur 493225

Chhattisgarh

: SURFACE WATER

: Mura Pond Water

: VTL Team

: Refrigerated

ULR No.

: TC1122723000000236F

Report No.

: VTLW/2310030008/A

Format No

: 7.8 F-01

Party Reference No :

Report Date

: 07/10/2023

Period of Analysis

: 03/10/2023-07/10/2023

Receipt Date

: 03/10/2023

Sampling Date Sampling Type : 28/09/2023

: Grab

Sample Quantity

: 2 Ltr

	od of sampling ; IS 3025	Coordinates : NA		
S.No.	Test Parameters	Test Method	Results	Unit
1	pH value	IS: 3025 (P-11): 2022	7.65	-
2	Turbidity	IS : 3025 (P- 10) : 1984, RA 2017	5.82	NTU
3	Total Dissolved Solids (TDS)	IS : 3025 (P-16) : 1984, RA 2017	491.23	mg/i
4	Chloride (as CI)	IS: 3025 (P-32): 1988, RA 2019	98.35	mg/l
5	Sulphate as (SO4)	IS: 3025 (P-24): 1986,Sec RA 2022	31.26	mg/i
6	Total Alkalinity (as CaCO3)	IS: 3025 (P- 23) : 1986, RA 2019	135.26	mg/l
7	Total Hardness (CaCO3)	IS: 3025 (P-21): 2009, RA 2019	176.00	mg/l
8	Calcium (as Ca)	IS: 3025 (P-40): 1991 RA 2019	53,71	mg/l
9	Magnesium (as Mg)	IS: 3025 (P-46): 1994, RA 2019	10.21	mg/l
10	Fluoride (as F)	APHA 23rd Edition, 4500D, 2017	0.51	mg/l
11	Phenolic compounds	APHA 23rd Edition, 5530C, 2017	*BLQ(**LOQ-0.001)	mg/l
12	Dissolved oxygen (DO)	IS: 3025 (P-38): 1989, RA 2019	6.07	mg/l
13	Biochemical Oxygen Demand (BOD) (3 days at 27°C)	IS: 3025 (P-44) : 1993, RA : 2019	15.00	mg/l
14	Chemical Oxygen Demand (COD)	IS: 3025 (P-58): 2006 RA 2017	58.32	mg/l
15	Iron (as Fe)	APHA 23rd Edition,3111B, 2017	*BLQ(**LOQ-0,1)	mg/l
16	Zinc (as Zn)	APHA 23rd Edition, 3030D,3113B, 2017	*BLQ(**LOQ-0.2)	mg/l
17	Copper (as Cu)	APHA 23rd edition, 3111B, 2017	*BLQ(**LOQ-0.02)	mg/l
18	Manganese (as Mn)	APHA 23rd Edition, 3030D,3113B, 2017	*BLQ(**LOQ-0.05)	mg/l
19	Lead (as Pb)	APHA 23rd Edition, 3030D 3113B, 2017	*BLQ(**LOQ-0.005)	mg/l
20	Arsenic (as As)	APHA 23rd Edition, 3030D,3114C, 2017	*BLQ(**LOQ-0.005)	mg/l
21	Boron (as B)	APHA 23rd Edition, 4500D, 2017	*BLQ(**LOQ-5.0)	mg/l







RK Yadav Lab Incharge **Authorized Signatory**



Page No. 1/2



Approved According: EPA 1986 Recognised, ISO:9001 and OHSAS:45001 Certified







ULR No.

: TC1122723000000236F

Report No.

: VTL/W/2310030008/A

S.No.	Test Parameters	Test Method	Results	Unit
22	Chromium (as Cr)	APHA 23rd Edition,3113B, 2017	*BLQ(**LOQ-0.02)	mg/i
23	Cadmium (as Cd)	APHA 23rd Edition,3113B ,2017	*BLQ(**LOQ-0.002)	mg/l
24	Selenium (as Se)	APHA 23rd Edition,3114C, 2017	*BLQ(**LOQ-0.005)	mg/l
25	Mercury (as Hg)	APHA 23rd Edition,3114C, 2017	*BLQ(**LOQ- 0.001)	mg/l

^{*}BLQ Blow limit of Quantification **LOQ Limit of Quantification









RK Yadav Lab Incharge Authorized Signatory




Page No. 282



Approved & Certified PPA 1986 Recognised, ISO:9001 and OHSAS:45001 Certified

^{***}End of Report***





Sample Number: VTL/W/04

Sample Description

Sampling Location

Preservation

Sample Collected By

Method of sampling

Name & Address of the Party

: M/s ADANI POWER LIMITED

Village- Raikheda, Block- Tilda Raipur 493225

Chhattisgarh

: SURFACE WATER

: Mura Pond Water

: VTL Team

: IS 3025

: Refrigerated

Report No.

: VTL/W/2310030008/B

Format No

7.8 F-01

Party Reference No :

Report Date

: 07/10/2023

Period of Analysis

: 03/10/2023-07/10/2023

Receipt Date

; 03/10/2023

Sampling Date

: 28/09/2023

Sampling Type

: Grab

Sample Quantity

: 2 Ltr

Coordinates

: NA

S.No.	Test Parameters	Test Method	Results	Unit
1	Colour	IS: 3025 (P-4): 2021	*BLQ(**LOQ-5,0)	CU
2	Odour	IS : 3025 (P-5) : 2018	Agreeable	_
3	Cyanide (as CN)	APHA 23rd Edition, 4500D, 2017	*BLQ(**LOQ-5.0)	mg/l
4	Aluminium (as Al)	IS: 3025: (P-55) 2003, RA 2019	*BLQ(**LOQ-0.03)	mg/l
5	Oil & Grease	IS: 3025 (P-39) 1991, RA 2019	*BLQ(**LOQ-4.0)	mg/l
6	Anionic Detergents (MBAS)	APHA 23rd ed., 2017, 5530C	*BLQ(**LOQ 0.02)	mg/l

*BLQ Blow limit of Quantification **LOQ Limit of Quantification

End of Report







RK Yadav Lab Incharge **Authorized Signatory**

Page No. 121





Sample Number :

VTLW/05

Name & Address of the Party

; M/s ADANI POWER LIMITED

Village- Raikheda, Block- Tilda Raipur 493225

Chhattisgarh

: Bangoli Dam

: VTL Team

: SURFACE WATER

ULR No.

: TC1122723000000237F

Report No.

: VTL/W/2310030009/A

Format No

7.8 F-01

Party Reference No :

Report Date

: 07/10/2023

Period of Analysis

: 03/10/2023-07/10/2023

Receipt Date

: 03/10/2023

Sampling Date

: 28/09/2023

Sampling Type Sample Quantity

: Grab : 2 Ltr

: NA

		The second second	
Method	of	sampling	

Sample Collected By

Sample Description

Sampling Location

Preservation

: Refrigerated : IS 3025

Coordinates

S.No.	Test Parameters	Test Method	Results	Unit
1	pH value	IS : 3025 (P-11) : 2022	7.59	-
2	Turbidity	IS: 3025 (P-10): 1984, RA 2017	5.85	NTU
3	Total Dissolved Solids (TDS)	IS: 3025 (P-16): 1984, RA 2017	402.61	mg/l
4	Chloride (as Cl)	IS: 3025 (P-32) : 1988, RA 2019	94.56	mg/l
5	Sulphate as (SO4)	IS: 3025 (P- 24): 1986,Sec.RA 2022	29.03	mg/l
6	Total Alkalinity (as CaCO3)	IS: 3025 (P- 23) : 1986, RA 2019	138.95	mg/l
7	Total Hardness (CaCO3)	IS: 3025 (P- 21) : 2009, RA 2019	172.00	mg/l
8	Calcium (as Ca)	IS: 3025 (P-40): 1991 RA 2019	50.50	mg/l
9	Magnesium (as Mg)	IS: 3025 (P- 46): 1994, RA 2019	11,18	mg/l
10	Fluoride (as F)	APHA 23rd Edition, 4500D, 2017	0.56	mg/l
11	Phenolic compounds	APHA 23rd Edition, 5530C, 2017	*BLQ(**LOQ-0.001)	mg/i
12	Dissolved oxygen (DO)	IS: 3025 (P-38): 1989, RA 2019	5.93	mg/l
13 .	Biochemical Oxygen Demand (BOD) (3 days at 27°C)	IS: 3025 (P-44) : 1993, RA : 2019	13.50	mg/l
14	Chemical Oxygen Demand (COD)	IS: 3025 (P-58): 2006 RA 2017	51.84	mg/l
15	Iron (as Fe)	APHA 23rd Edition,3111B, 2017	*BLQ(**LOQ-0.1)	mg/l
16	Zinc (as Zn)	APHA 23rd Edition, 3030D,3113B, 2017	*BLQ(**LOQ-0 2)	mg/l
17	Copper (as Cu)	APHA 23rd edition, 3111B, 2017	*BLQ(**LOQ-0.02)	mg/l
18	Manganese (as Mn)	APHA 23rd Edition, 3030D,3113B, 2017	*BLQ(**LOQ-0.05)	mg/l
19	Lead (as Pb)	APHA 23rd Edition, 3030D,3113B, 2017	*BLQ(**LOQ-0.005)	mg/l
20	Arsenic (as As)	APHA 23rd Edition, 3030D,3114C, 2017	*BLQ(**LOQ-0.005)	mg/l
21	Boron (as B)	APHA 23rd Edition, 4500D, 2017	*BLQ(**LOQ-5.0)	mg/l







RK Yadav Lab Incharge **Authorized Signatory**



Page No. 1/2







ULR No.

: TC1122723000000237F

	e Number: VTL/W/05	Re	port No. ; VTL/W/2310	0030009/A
S.No.	Test Parameters	Test Method	Results	Unit
22	Chromium (as Cr)	APHA 23rd Edition,3113B, 2017	*BLQ(**LOQ-0.02)	mg/l
23	Cadmium (as Cd)	APHA 23rd Edition,3113B 2017	*BLQ(**LOQ-0.002)	mg/l
24	Selenium (as Se)	APHA 23rd Edition,3114C, 2017	*BLQ(**LOQ-0.005)	mg/l
25	Mercury (as Hg)	APHA 23rd Edition,3114C, 2017	*BLQ(**LOQ- 0.001)	mg/l

^{*}BLQ Blow limit of Quantification **LOQ Limit of Quantification









RK Yadav Lab Incharge Authorized Signatory



Page No. 2/2



Approved & Certified EPA 1986 Recognised, ISO:9001 and OHSAS:45001 Certified

^{***}End of Report***



Sample Number: VTLW/05

Sample Description

Sampling Location

Preservation

Sample Collected By

Method of sampling

; M/s ADANI POWER LIMITED Name & Address of the Party

Village- Raikheda, Block- Tilda Raipur 493225

Chhattisgarh

: Bangoli Dam

: VTL Team

: Refrigerated

: SURFACE WATER

Report No.

: VTL/W/2310030009/B

Format No

. 7.8 F-01

Party Reference No :

Report Date

: 07/10/2023

Period of Analysis

: 03/10/2023-07/10/2023

Receipt Date Sampling Date : 03/10/2023

Sampling Type

: 28/09/2023

Sample Quantity

: Grab

: 2 Ltr

: IS 3025

Coordinates : NA

S.No. **Test Parameters Test Method** Results Unit Colour IS: 3025 (P-4): 2021 *BLQ(**LOQ-5.0) CU 2 Odour IS: 3025 (P-5): 2018 Agreeable 3 Cyanide (as CN) APHA 23rd Edition, 4500D, 2017 *BLQ(**LQQ-5.0) mg/l Aluminium (as Al) IS: 3025: (P-55) 2003, RA 2019 *BLQ(**LOQ-0.03) mg/l Oil & Grease IS: 3025 (P-39) 1991, RA 2019 *BLQ(**LOQ-4.0) mg/l Anionic Detergents (MBAS) APHA 23rd ed., 2017, 5530C *BLQ(**LOQ 0.02) mg/l

End of Report







RK Yadav Lab Incharge

Authorized Signatory

Page No. 출1

^{*}BLQ Blow limit of Quantification **LOQ Limit of Quantification





Sample Number: VTLW/06

Sample Description

Sampling Location

Preservation

Sample Collected By

Method of sampling

: M/s ADANI POWER LIMITED Name & Address of the Party

Village- Raikheda, Block- Tilda Raipur 493225

Chhattisgarh

: VTL Team

: IS 3025

: Refrigerated

: SURFACE WATER

: Raw Water Reservoir

ULR No. : TC1122723000000238F ; VTLW/2310030010/A Report No.

: 7.8 F-01 Format No

Report Date : 07/10/2023

Period of Analysis : 03/10/2023-07/10/2023

Receipt Date

Party Reference No ;

: 03/10/2023

Sampling Date

: 28/09/2023

Sampling Type

: Grab

Sample Quantity

: 2 Ltr

Coordinates

: NA

S.No.	Test Parameters	Test Method	Results	Unit
1	pH value	IS: 3025 (P-11): 2022	7.42	844
2	Turbidity	IS: 3025 (P-10): 1984, RA 2017	4.06	NTU
3	Total Dissolved Solids (TDS)	IS: 3025 (P-16): 1984, RA 2017	329.00	mg/l
4	Chloride (as CI)	IS: 3025 (P-32) : 1988, RA 2019	91.20	mg/l
5	Sulphate as (SO4)	IS: 3025 (P- 24) : 1986,Sec.RA 2022	25.12	mg/l
6	Total Alkalinity (as CaCO3)	IS: 3025 (P- 23) : 1986, RA 2019	142.56	mg/l
7	Total Hardness (CaCO3)	IS: 3025 (P-21) : 2009, RA 2019	168.00	mg/l
8	Calcium (as Ca)	IS: 3025 (P-40): 1991 RA 2019	51.30	mg/l
9	Magnesium (as Mg)	iS: 3025 (P-46): 1994, RA 2019	9.72	mg/l
10	Fluoride (as F)	APHA 23rd Edition, 4500D, 2017	0.35	mg/l
11	Phenolic compounds	APHA 23rd Edition, 5530C, 2017	*BLQ(**LOQ-0.001)	mg/i
12	Dissolved oxygen (DO) .	IS: 3025 (P-38): 1989, RA 2019	5.80	mg/l
13	Biochemical Oxygen Demand (BOD) (3 days at 27°C)	IS: 3025 (P-44) : 1993, RA : 2019	7.50	mg/l
14	Chemical Oxygen Demand (COD)	IS: 3025 (P-58): 2006 RA 2017	32.56	mg/l
15	Iron (as Fe)	APHA 23rd Edition,3111B, 2017	*BLQ(**LOQ-0.1)	mg/l
16	Zinc (as Zn)	APHA 23rd Edition, 3030D,3113B, 2017	*BLQ(**LOQ-0.2)	mg/i
17	Copper (as Cu)	APHA 23rd edition, 3111B, 2017	*BLQ(**LOQ-0.02)	mg/l
18	Manganese (as Mn)	APHA 23rd Edition, 3030D,3113B, 2017	*BLQ(**LOQ-0.05)	mg/l
19	Lead (as Pb)	APHA 23rd Edition, 3030D,3113B, 2017	*BLQ(**LOQ-0.005)	mg/l
20	Arsenic (as As)	APHA 23rd Edition, 3030D,3114C, 2017	*BLQ(**LOQ-0.005)	mg/l
_			and the second s	



Boron (as B)





APHA 23rd Edition, 4500D, 2017

RK Yadav Lab Incharge Authorized Signatory

*BLQ(**LOQ-5.0)



mg/l

Page No. \$/2







ULR No.

: TC1122723000000238F

: VTL/W/2310030010/A

Sample Number: VTL/W/06		Report No. ; VTL/W/2310030010/A		
S.No.	Test Parameters	Test Method	Results	Unit
22	Chromium (as Cr)	APHA 23rd Edition,3113B, 2017	*BLQ(**LOQ-0.02)	mg/l
23	Cadmium (as Cd)	APHA 23rd Edition,3113B ,2017	*BŁQ(**LOQ-0.002)	mg/l
24	Selenium (as Se)	APHA 23rd Edition,3114C, 2017	*BLQ(**LOQ-0.005)	mg/l
25	Mercury (as Hg)	APHA 23rd Edition,3114C, 2017	*BLQ(**LOQ- 0.001)	mg/l

^{*}BLQ Blow limit of Quantification **LOQ Limit of Quantification









RK Yadav Lab Incharge **Authorized Signatory**



Page No. 2/22



^{***}End of Report***



Sample Number: VTL/W/06

Sample Description

Sampling Location

Preservation

Sample Collected By

: M/s ADANI POWER LIMITED Name & Address of the Party

Village- Raikheda, Block- Tilda Raipur 493225

Chhattisgarh

: VTL Team

: Refrigerated

: SURFACE WATER

: Raw Water Reservoir

Report No.

; VTL/W/2310030010/B

Format No

7.8 F-01

Party Reference No

Report Date

: 07/10/2023

Period of Analysis

: 03/10/2023-07/10/2023

Receipt Date

: 03/10/2023

Sampling Date

: 28/09/2023

Sampling Type Sample Quantity

: Grab

: 2 Ltr

Metho	d of sampling : IS 3025	Coordinates : NA		
S.No.	Test Parameters	Test Method	Results	Unit
1	Colour	IS: 3025 (P-4): 2021	*BLQ(**LOQ-5.0)	CU
2	Odour	IS: 3025 (P-5): 2018	Agreeable	-
3	Cyanide (as CN)	APHA 23rd Edition, 4500D, 2017	*BLQ(**LOQ-5.0)	mg/l
4	Aluminium (as Al)	IS: 3025: (P-55) 2003, RA 2019	*BLQ(**LOQ-0.03)	mg/l
5	Oil & Grease	IS: 3025 (P-39) 1991, RA 2019	*BLQ(**LOQ-4.0)	mg/l
6	Anionic Detergents (MBAS)	APHA 23rd ed , 2017, 5530C	*BLQ(**LOQ 0.02)	mg/l

*BLQ Blow limit of Quantification **LOQ Limit of Quantification

End of Report







RK Yadav Lab Incharge Authorized Signatory

EPA 1986 Recognised, ISO:9001 and OHSAS:45001 Certified





Sample Number : VTL/W/01

Name & Address of the Party : M/s ADANI POWER LIMITED

Village- Raikheda, Block- Tilda Raipur 493225

: Piezometer Well No.-02 (Near Mura Gate)

Chhattisgarh

: Water Sample

ULR No. Report No. : TC1122723000000223F

: VTL/W/2309190001/A

Format No

: 7.8 F-01

Party Reference No :

Report Date

: 25/09/2023

Period of Analysis

: 19/09/2023-25/09/2023

Receipt Date

: 19/09/2023

Sampling Date

: 15/09/2023

Sampling Type Sample Quantity

: Grab

: 2 Ltr

Sample Collected By
Preservation
Method of sampling

Sample Description

Sampling Location

: IS 3025

: VTL Team

: Refrigerated

Coordinates

: NA

S.No.	Test Parameters	Test Method	Results	Units	IS:10500-2012	
					Acceptable Limit	Permissible Limit
1	pH (at 25°C)	IS: 3025 (P-11): 2022	7.69	-	6.5 to 8.5	No Relaxation
2	Turbidity	IS: 3025: (P-10)1984, RA 2017	*BLQ(**LOQ-1.0)	NTU	1	5
3	Total Hardness (as CaCO3)	IS: 3025 (P-21): 2009, RA 2019	256.00	mg/l	200	600
4	Calcium (as Ca)	IS: 3025 (P- 40): 1991 RA 2019	76.15	mg/l	75	200
5	Total Alkalinity (as CaCO3)	IS: 3025 (P-23): 1986, RA 2019	237.56	mg/l	200	600
6	Chloride (as Cl)	IS: 3025 (P-32): 1988, RA 2019	70.32	mg/l	250	1000
7	Magnesium (as Mg)	IS: 3025 (P-46): 1994, RA 2019	16.04	mg/l	30	100
8	Total Dissolved Solids	IS :3025 (P-16): 1984, RA 2017	566.2	mg/l	500	2000
9	Sulphate (as SO4)	IS: 3025 (P-24): 1986, RA 2022	25.64	mg/l	200	400
10	Fluoride (as F)	APHA 23rd Edition ,4500FD :2017	0.58	mg/l	1.0	1.5
11	Nitrate (as NO3)	IS: 3025 (P-34): 1988	21.07	mg/l	45.0	No Relaxation
12	Iron (as Fe)	APHA 23rd Edition , 3111B,2017	0.24	mg/l	1.0	No Relaxation
13	Aluminium (as Al)	IS 3025 (P-55): 2003, RA 2019	*BLQ(**LOQ-0.03)	mg/l	0.03	0.2
14	Boron (as B)	APHA 23rd Edition, 4500B,2017	*BLQ(**LOQ-0.2)	mg/i	0.5	1.0
15	Zinc (as Zn)	APHA 23rd Edition,3030D, 3113 B , 2017	0.36	mg/l	5.0	15.0
16	Copper (as Cu)	APHA 23rd Edition 3111B 2017	*BLQ(**LOQ-0.02)	mg/l	0.05	1.5
17	Manganese (as Mn)	APHA 23rd Edition, 3030D, 3111 B, 2017	*BLQ(**LOQ-0.05)	mg/l	0.1	0.3







RK Yadav Lab Incharge Authorized Signatory









ULR No.

: TC1122723000000223F

: VTL/W/2309190001/A

sample	Number: VTL/W/01	Report No.		: VIDVV/2309190001/A		
S.No.	Test Parameters	Test Parameters Test Method	Results	Units	IS:10500-2012	
					Acceptable Limit	Permissible Limit
18	Selenium (as Se)	APHA 23rd Edition, 3114C, 2017	*BLQ(**LOQ-0.005)	mg/l	0.01	No Relaxation
19	Arsenic (as As)	APHA 23rd Edition, 3114C, 2017	*BLQ(**LOQ-0.005)	rng/l	0.01	0.05
20	Total Coliform	IS: 15185: 2016	Absent	per 100 ml	Shall not be detectable in any 100 ml sample	***
21	E.Coli	IS: 15185: 2016	Absent	per 100 ml	Shail not be detectable in any 100 ml sample	
22	Sulphide	IS 3025 (P-29) :1986 RA 2019 Idometric	*BLQ(**LOQ-0.1)	mg/l	0.05	No Relaxation
23	Free Residual Chlorine	IS 3025 (P-26):2021	*BLQ(**LOQ-0.2)	mg/l	0.2	1.0
24	Faecal Coliform	IS :1622 :1981 RA 2019	Absent	MPN	-	-

*BLQ-Below Limit Of Quantification, **LOQ- Limit of Quantification







RK Yadav Lab Incharge Authorized \$ignatory







VTL/W/01

Name & Address of the Party : M/s ADANI POWER LIMITED

Village- Raikheda, Block- Tilda Raipur 493225

: Piezometer Well No.-02 (Near Mura Gate)

Chhattisgarh

: Water Sample

Report No.

: VTL/W/2309190001/B

Format No

7.8 F-01

Party Reference No ;

Report Date

: 25/09/2023

Period of Analysis

; 19/09/2023-25/09/2023

Receipt Date

: 19/09/2023

Sampling Date

: 15/09/2023

Sampling Type

: Grab

Sample Quantity

: 2 Ltr

Method of sampling

Preservation

Sample Collected By

Sample Description

Sampling Location

: IS 3025

: VTL Team

: Refrigerated

: NA

Coordinates

S.No.	Test Parameters	Test Parameters Test Method	Results	Units	IS:10500-2012	
					Acceptable Limit	Permissible Limit
1	Colour	IS: 3025:(P-4)1983, :RA 2017	*BLQ(**LOQ-5.0)	Hazen	5	15
2	Odour	IS: 3025 (P-5): RA 2018	Agreeable		Agreeable	Agreeable
3	Taste	IS :3025 (P-8): 1984 RA 2017	Agreeable		Agreeable	Agreeable
4	Cyanide (as CN)	APHA 23rd Edition ,4500D,2017	*BŁQ(**LOQ-5.0)	mg/l	0.05	No Relaxation
5	Mineral Oil	IS 3025 (P-39) 1989	*BLQ(**LOQ-0.05)	mg/l	0.5	No Relaxation
6	Anionic Detergents (as MBAS)	APHA 23rd Edition , 5540C 2017	*BLQ(**LOQ-0.05)	mg/i	0.2	1.0
7	Barium as Ba	APHA 23rd Edition,3111B 2017	*BLQ(**LQQ-0.0;2)	/mg/i	0.7	No relaxation

^{*}BLQ-Below Limit Of Quantification, **LQQ- Limit of Quantification







RK Yadav Lab Incharge Authorized Signatory

Page No. 1/1 5

^{***}End of Report***





VTL/W/02 Sample Number:

Sample Description

Sampling Location

Preservation

Sample Collected By

Name & Address of the Party : M/s ADAN! POWER LIMITED

Village- Raikheda, Block- Tilda Raipur 493225

Chhattisgarh

: Water Sample

: VTL Team

: Refrigerated

: Piezometer Well No.-03

ULR No.

: TC1122723000000224F

Report No.

; VTL/W/2309190002/A

Format No

: 7.8 F-01

Party Reference No :

Report Date : 25/09/2023

Period of Analysis

: 19/09/2023-25/09/2023

Receipt Date

: 19/09/2023

Sampling Date Sampling Type : 15/09/2023

Sample Quantity

: Grab : 2 Ltr

Metho	Method of sampling : IS 3025		Coordin	Coordinates		: NA		
S.No.	Test Parameters	Test Method	Results	Units	IS:10500-2012			
					Acceptable Limit	Permissible Limit		
1	pH (at 25°C)	IS: 3025 (P-11): 2022	7.78		6.5 to 8.5	No Relaxation		
2	Turbidity	IS: 3025: (P-10)1984, RA 2017	*BLQ(**LOQ-1.0)	NTU	1	5		
3	Total Hardness (as CaCO3)	IS: 3025 (P-21): 2009, RA 2019	270.00	mg/l	200	600		
4	Calcium (as Ca)	IS: 3025 (P- 40): 1991 RA 2019	80.16	mg/i	75	200		
5	Total Alkalinity (as CaCO3)	IS: 3025 (P-23); 1986, RA 2019	251.32	mg/l	200	600		
6	Chloride (as Cl)	iS: 3025 (P-32): 1988, RA 2019	75.12	mg/l	250	1000		
7	Magnesium (as Mg)	IS: 3025 (P-46): 1994, RA 2019	17.01	mg/l	30	100		
8	Total Dissolved Solids	IS :3025 (P-16): 1984, RA 2017	581.23	mg/l	500	2000		
9	Suiphate (as SO4)	IS: 3025 (P-24): 1986, RA 2022	29.31	mg/i	200	400		
10	Fluoride (as F)	APHA 23rd Edition ,4500FD :2017	0.62	mg/l	1.0	1.5		
11	Nitrate (as NO3)	IS: 3025 (P-34): 1988	22.14	mg/l	45.0	No Relaxation		
12	Iron (as Fe)	APHA 23rd Edition , 3111B,2017	0.18	mg/l	1.0	No Relaxation		
13	Aluminium (as Al)	IS 3025 (P-55): 2003, RA 2019	*BLQ(**LOQ-0.03)	mg/l	0.03	0.2		
14	Boron (as B)	APHA 23rd Edition, 4500B,2017	*BLQ(**LOQ-0.2)	mg/l	0.5	1.0		
15	Zinc (as Zn)	APHA 23rd Edition,3030D, 3113 B , 2017	0.28	mg/l	5.0	15.0		
16	Copper (as Cu)	APHA 23rd Edition 3111B 2017	*BLQ(**LOQ-0.02)	mg/l	0.05	1.5		
17	Manganese (as Mn)	APHA 23rd Edition, 3030D, 3111 B, 2017	*BŁQ(**LOQ-0.05)	mg/l	0.1	0.3		







RK Yadav Lab Incharge Authorized Signatory



Page No. 1€2





ULR No.

: TC1122723000000224F

· VTL/W/2309190002/A

Sample	Number: VTL/W/02		Report	NO.	: VIL/VV/230918	30002/1
S.No.	Test Parameters	Test Parameters Test Method	Results	Units	IS:10500-2012	
					Acceptable Limit	Permissible Limit
18	Selenium (as Se)	APHA 23rd Edition, 3114C, 2017	*BLQ(**LOQ-0.005)	mg/l	0.01	No Relaxation
19	Arsenic (as As)	APHA 23rd Edition, 3114C, 2017	*BLQ(**LOQ-0.005)	mg/l	0.01	0.05
20	Total Coliform	· IS: 15185: 2016	Absent	per 100 ml	Shall not be detectable in any 100 ml sample	-
21	E.Coli	IS: 15185: 2016	Absent	per 100 ml	Shall not be detectable in any 100 ml sample	-
22	Sulphide	IS 3025 (P-29) :1986 RA 2019 Idometric	*BLQ(**LOQ-0.1)	mg/l	0.05	No Relaxation
23	Free Residual Chlorine	IS 3025 (P-26):2021	*BLQ(**LOQ-0.2)	mg/l	0.2	1.0
24	Faecal Coliform	IS :1622 :1981 RA 2019	Absent	MPN	-	-

*BLQ-Below Limit Of Quantification, **LOQ- Limit of Quantification

Encl of Report







RK Yadav Lab Inchaige Authorized Signatory





Sample Number : VTLW/02

Sample Description

Sample Collected By

Sampling Location

Preservation

Name & Address of the Party : M/s ADANI POWER LIMITED

Village- Raikheda, Block- Tilda Raipur 493225

Chhattisgarh

: Water Sample

: VTL Team

: Refrigerated

: Piezometer Well No.-03

Report No.

: VTL/W/2309190002/B

Format No

: 7.8 F-01

Party Reference No

Report Date

: 25/09/2023

Period of Analysis

: 19/09/2023-25/09/2023

Receipt Date

: 19/09/2023

Sampling Date

: 15/09/2023

Sampling Type

: Grab

Sample Quantity

: 2 Ltr

Method of sampling : IS 3025			pling : IS 3025 Coordinates			
S.No.	Test Parameters	Test Method	Results	Units	IS:10500-2012	
					Acceptable Limit	Permissible Limit
1	Colour	IS: 3025:(P-4)1983, :RA 2017	*BLQ(**LOQ-5.0)	Hazen	5	15
2	Odour	IS: 3025 (P-5): RA 2018	Agreeable		Agreeable	Agreeable
3	Taste	IS :3025 (P-8): 1984 RA 2017	Agreeable	-	Agreeable	Agreeable
4	Cyanide (as CN)	APHA 23rd Edition ,4500D,2017	*BLQ(**LOQ-5.0)	mg/l	0.05	No Relaxation
5	Mineral Oil	IS 3025 (P-39) 1989	*BLQ(**LOQ-0.05)	mg/l	0.5	No Relaxation
6	Anionic Detergents (as MBAS)	APHA 23rd Edition , 5540C 2017	*BLQ(**LOQ-0.05)	mg/l	0.2	1.0
7	Barium as Ba	APHA 23rd Edition,3111B 2017	*BLQ(**LOQ-0.02)	mg/l	0.7	No relaxation

^{*}BLQ-Below Limit Of Quantification, **LOQ- Limit of Quantification

End of Report







RK Yadav Lab Incharge

Authorized Signatory

Page No. 1/1 5





Sample Number : VTL/W/03

Name & Address of the Party

: M/s ADANI POWER LIMITED

Village- Raikheda, Block- Tilda Raipur 493225

Chhattisgarh

: Water Sample

: Piezometer Well No.-01

ULR No.

: TC1122723000000225F

Report No.

; VTLW/2309190003/A

Format No

: 7.8 F-01

Party Reference No : Report Date

: 25/09/2023

Period of Analysis

: 19/09/2023-25/09/2023

Receipt Date

: 19/09/2023

Sampling Date

: 15/09/2023

Sampling Type Sample Quantity : Grab : 2 Ltr

Preservation

Sample Description

Sampling Location

Sample Collected By

: VTL Team

: Refrigerated

Method of sampling : IS 3025		Coordinates			: NA		
S.No.	Test Parameters	Test Method	Results	Units	IS:10500-2012		
					Acceptable Limit	Permissible Limit	
1	pH (at 25°C)	IS: 3025 (P-11): 2022	7.89	-	6.5 to 8.5	No Relaxation	
2	Turbidity	IS : 3025: (P-10)1984, RA 2017	*BLQ(**LOQ-1.0)	NTU	1	5	
3	Total Hardness (as CaCO3)	IS: 3025 (P-21): 2009, RA 2019	290.00	mg/l	200	600	
4	Calcium (as Ca)	IS: 3025 (P- 40): 1991 RA 2019	84.17	mg/l	75	200	
5	Total Alkalinity (as CaCO3)	IS: 3025 (P-23): 1986, RA 2019	249.12	mg/l	200	600	
6	Chloride (as CI)	IS: 3025 (P-32): 1988, RA 2019	79.26	mg/l	250	1000	
7	Magnesium (as Mg)	IS: 3025 (P-46): 1994, RA 2019	19.44	mg/l	30	100	
8	Total Dissolved Solids	IS :3025 (P-15): 1984, RA 2017	635.26	mg/l	500	2000	
9	Sulphate (as SO4)	IS: 3025 (P-24): 1986, RA 2022	32.56	mg/l	200	400	
10	Fluoride (as F)	APHA 23rd Edition ,4500FD :2017	0.68	mg/l	1.0	1.5	
11	Nitrate (as NO3)	IS: 3025 (P-34): 1988	22.74	mg/l	45.0	No Relaxation	
12	Iron (as Fe)	APHA 23rd Edition , 3111B,2017	0.19	mg/l	1.0	No Relaxation	
13	Aluminium (as Al)	IS 3025 (P-55): 2003, RA 2019	*BLQ(**LOQ-0.03)	mg/l	0.03	0.2	
14	Boron (as B)	APHA 23rd Edition, 4500B,2017	*BLQ(**LOQ-0.2)	mg/i	0.5	1.0	
15	Zinc (as Zn)	APHA 23rd Edition,3030D, 3113 B , 2017	0.26	mg/l	5.0	15.0	
16	Copper (as Cu)	APHA 23rd Edition 3111B 2017	*BLQ(**LOQ-0.02)	mg/l	0.05	1.5	
17	Manganese (as Mn)	APHA 23rd Edition, 3030D, 3111 B, 2017	*BLQ(**LOQ-0.05)	mg/l	0.1	0.3	







RK Yadav Lab Incharge Authorized Signatory









ULR No.

: TC1122723000000225F

VTI AV/2309190003/A

Sample	Number: VTL/W/03		Report	No.	: VTL/W/230919	90003/A
S.No.	Test Parameters	Test Parameters Test Method Results Units	Results	Units	IS:10500-2012	
1				Acceptable Limit	Permissible Limit	
18	Selenium (as Se)	APHA 23rd Edition, 3114C, 2017	*BLQ(**LOQ-0.005)	mg/l	0.01	No Relaxation
19	Arsenic (as As)	APHA 23rd Edition, 3114C, 2017	*BLQ(**LOQ-0.005)	mg/l	0.01	0.05
20	Total Coliform	IS : 15185 : 2016	Absent	per 100 ml	Shall not be detectable in any 100 ml sample	
21	E.Coli	IS: 15185: 2016	Absent	per 100 ml	Shall not be detectable in any 100 ml sample	-
22	Sulphide	IS 3025 (P-29) :1986 RA 2019 Idometric	*BLQ(**LOQ-0.1)	mg/l	0.05	No Relaxation
23	Free Residual Chlorine	IS 3025 (P-26):2021	*BLQ(**LOQ-0.2)	mg/l	0.2	1.0
24	Faecal Coliform	IS :1622 :1981 RA 2019	Absent	MPN	-	-

*BLQ-Below Limit Of Quantification, **LOQ- Limit of Quantification

End of Report



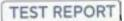




RK Yadav Lab Incharge Authorized Signatory



Page No. 222





VTL/W/03

Name & Address of the Party

: M/s ADANI POWER LIMITED

Village- Raikheda, Block- Tilda Raipur 493225

Chhattisgarh

: Water Sample

: Piezometer Well No.-01

Report No.

: VTL/W/2309190003/B

Format No

: 7.8 F-D1

Party Reference No

Report Date

: 25/09/2023

Period of Analysis

: 19/09/2023-25/09/2023

Receipt Date

: 19/09/2023

Sampling Date

: 15/09/2023

Sampling Type

: Grab

Sample Quantity

: 2 Ltr

Method of sampling

Sample Collected By

Sample Description

Sampling Location

Preservation

: IS 3025

: VTL Team

: Refrigerated

Coordinates

; NA

S.No.	Test Parameters	Fest Parameters Test Method	Results	Units	IS:10500-2012	
•					Acceptable Limit	Permissible Limit
1	Colour	IS: 3025:(P-4)1983, :RA 2017	*BLQ(**LOQ-5.0)	Hazen	5	15
2	Odour	IS: 3025 (P-5): RA 2018	Agreeable		Agreeable	Agreeable
3	Taste	IS :3025 (P-8): 1984 RA 2017	Agreeable		Agreeable	Agreeable
4	Cyanide (as CN)	APHA 23rd Edition ,4500D,2017	*BLQ(**ŁOQ-5.0)	mg/l	0.05	No Relaxation
5	Mineral Oil	IS 3025 (P-39) 1989	*BLQ(**LOQ-0.05)	mg/l	0.5	No Relaxation
6	Anionic Detergents (as MBAS)	APHA 23rd Edition , 5540C 2017	*BLQ(**LOQ-0.05)	mg/l	0.2	1.0
7	Barium as Ba	APHA 23rd Edition,3111B 2017	*BLQ(**LOQ-0.02)	mg/i	0.7	No relaxation

^{*}BLQ-Below Limit Of Quantification, **LOQ- Limit of Quantification







RK Yadav Lab Incharge Authorized Signator

^{***}End of Report***





VTL/W/04

: M/s ADANI POWER LIMITED

Village- Raikheda, Block- Tilda Raipur 493225

Chhattisgarh

: Water Sample

: Piezometer Well No.-04

ULR No.

: TC1122723000000226F

Report No.

: VTLW/2309190004/A

Format No

: 7.8 F-01

Party Reference No :

Report Date

: 25/09/2023

Period of Analysis

: 19/09/2023-25/09/2023

Receipt Date

: 19/09/2023

Sampling Date

: 15/09/2023

Sampling Type

: Grab

Sample Quantity

: 2 Ltr

Method of sampling

Sample Collected By

Sample Description

Sampling Location

Preservation

Name & Address of the Party

: IS 3025

: VTL Team

: Refrigerated

Coordinates

: NA

	u or samping : 15	3025	Coordin	ates	; IVA		
S.No.	Test Parameters	Test Parameters	Test Method	Results	Units	IS:10500-2012	
					Acceptable Limit	Permissible Limit	
1	pH (at 25°C)	IS: 3025 (P-11): 2022	7.48	-	6.5 to 8.5	No Relaxation	
2	Turbidity .	IS : 3025: (P-10)1984, RA 2017	*BLQ(**LOQ-1.0)	NTU	1	5	
3	Total Hardness (as CaCO3)	IS: 3025 (P-21): 2009, RA 2019	190.00	mg/l	200	600	
4	Calcium (as Ca)	IS: 3025 (P- 40): 1991 RA 2019	54.51	mg/l	75	200	
5	Total Alkalinity (as CaCO3)	IS: 3025 (P-23): 1986, RA 2019	192.64	mg/l	200	600	
6	Chloride (as CI)	IS: 3025 (P-32): 1988, RA 2019	63.59	mg/l	250	1000	
7	Magnesium (as Mg)	IS: 3025 (P-46): 1994, RA 2019	13.12	mg/l	30	100	
8	Total Dissolved Solids	IS :3025 (P-16): 1984, RA 2017	326.85	mg/l	500	2000	
9	Sulphate (as SO4)	IS: 3025 (P-24): 1986, RA 2022	21.63	mg/l	200	400	
10	Fluoride (as F)	APHA 23rd Edition ,4500FD :2017	0.37	mg/l	1.0	1.5	
11	Nitrate (as NO3)	IS: 3025 (P-34): 1988	11.25	mg/l	45.0	No Relaxation	
12	Iron (as Fe)	APHA 23rd Edition , 3111B,2017	0.19	mg/l	1.0	No Relaxation	
13	Aluminium (as Al)	IS 3025 (P-55): 2003, RA 2019	*BLQ(**LOQ-0.03)	mg/l	0.03	0.2	
14	Boron (as B)	APHA 23rd Edition, 4500B,2017	*BLQ(**LOQ-0.2)	mg/i	0.5	1.0	
15	Zinc (as Zn)	APHA 23rd Edition,3030D, 3113 B , 2017	0.38	mg/l	5.0	15.0	
16	Copper (as Cu)	APHA 23rd Edition 3111B 2017	*BLQ(**LOQ-0.02)	mg/l	0.05	1.5	
17	Manganese (as Mn)	APHA 23rd Edition, 3030D, 3111 B, 2017	*BLQ(**LOQ-0,05)	mg/l	0.1	0.3	







RK Yadav Lab Incharge Authorized Signatory



Page No. 1/2

(Approved & Certified) EPA 1986 Recognised, ISO:9001 and OHSAS:45001 Certified





ULR No.

: TC1122723000000226F

ample	Number: VTL/W/04		Report I	Vo.	: VTL/W/230919	90004/A	
S.No.	Test Parameters	Test Method	Results	Units	IS:1050	00-2012	
					Acceptable Limit	Permissible Limit	
18	Selenium (as Se)	APHA 23rd Edition, 3114C, 2017	*BLQ(**LOQ-0.005)	mg/l	0.01	No Relaxation	
19	Arsenic (as As)	APHA 23rd Edition, 3114C, 2017	*8LQ(**LOQ-0.005)	mg/l	0.01	0,05	
20	Total Coliform	IS: 15185: 2016	Absent	per 100 mi	Shall not be detectable in any 100 ml sample	_	
21	E.Coli	IS: 15185: 2016	Absent	per 100 ml	Shall not be detectable in any 100 mi sample		
22	Sulphide	IS 3025 (P-29) :1985 RA 2019 Idonetric	*BLQ(**LOQ-0.1)	mg/l	0.05	No Relaxation	
23	Free Residual Chlorine	IS 3025 (P-26):2021	*BLQ(**LOQ-0.2)	mg/l	0.2	1.0	
24	Faecal Coliform	IS:1622:1961 RA 2019	Absent	MPN	-		

*BLO-Below Limit Of Quantification, **LOQ- Limit of Quantification







RK Yadav Lab Inchaige Authorized Signatory





Sample Number : VTL/W/04

Name & Address of the Party

Sample Description

Sampling Location

Preservation

Sample Collected By

: M/s ADANI POWER LIMITED

Village- Raikheda, Block- Tilda Raipur 493225

Chhattisgarh

: Water Sample

: Piezometer Well No.-04

Report No.

: VTL/W/2309190004/B

Format No

: 7.8 F-01

Party Reference No :

Report Date

: 25/09/2023

Period of Analysis

: 19/09/2023-25/09/2023

Receipt Date

: 19/09/2023

Sampling Date

: 15/09/2023

Sampling Type Sample Quantity : Grab

Coordinates

: 2 Ltr : NA

: Refrigerated Method of sampling

: IS 3025

: VTL Team

S.No. **Test Parameters Test Method** Results Units IS:10500-2012 Permissible Acceptable Limit Limit *BLQ(**LOQ-5.0) Colour IS: 3025:(P-4)1983, :RA 2017 Hazen 5 15 1 Odour IS: 3025 (P-5): RA 2018 2 Agreeable Agreeable Agreeable 3 IS:3025 (P-8): 1984 RA 2017 Taste Agreeable Agreeable Agreeable Cyanide (as CN) APHA 23rd Edition *BLQ(**LOQ-5.0) 0.05 No Relaxation mg/l 4500D,2017 5 Mineral Oil IS 3025 (P-39) 1989 *BLQ(**LOQ-0.05) mg/l 0.5 No Relaxation 6 Anionic Detergents (as MBAS) APHA 23rd Edition, 5540C *BLQ(**LOQ-0.05) 0.2 1.0 mg/l 2017 APHA 23rd Edition,3111B Barium as Ba *BLQ(**LOQ-0.02) 0.7 mg/l No relaxation 2017







RK Yadav Lab Incharge Authorized Signatory

Page No. 121

^{*}BLQ-Below Limit Of Quantification, **LOQ- Limit of Quantification

^{***}End of Report***





Sample Number: VTL/W/05

Name & Address of the Party : M/s ADANI POWER LIM!TED

: Piezometer Well No.-05

Village- Raikheda, Block- Tilda Raipur 493225

Chhattisgarh

ULR No. : TC1122723000000227F
Report No. : VTLW/2309190005/A

Format No : 7.8 F-01

Party Reference No :

Report Date : 25/09/2023

Period of Analysis : 19/09/2023-25/09/2023

Receipt Date : 19/09/2023 Sampling Date : 15/09/2023

Sampling Type : Grab Sample Quantity : 2 Ltr

Coordinates : NA

Sample Description
Sampling Location

: Water Sample

Sample Collected By

: VTL Team

Preservation

Method of sampling

: Refrigerated : IS 3025

S.No.	Test Parameters	Test Method	Results	Units	IS:10500-2012	
					Acceptable Limit	Permissible Limit
1	pH (at 25°C)	IS: 3025 (P-11): 2022	7.60		6.5 to 8.5	No Relaxation
2	Turbidity	IS: 3025; (P-10)1984, RA 2017	*BLQ(**LOQ-1.0)	NTU	1	5
3	Total Hardness (as CaCO3)	IS: 3025 (P-21): 2009, RA 2019	204.00	mg/l	200	600
4	Calcium (as Ca)	IS: 3025 (P- 40): 1991 RA 2019	59.32	mg/l	75	200
5	Total Alkalinity (as CaCO3)	IS: 3025 (P-23): 1986, RA 2019	193.80	mg/l	200	600
6	Chloride (as CI)	IS: 3025 (P-32): 1986, RA 2019	63.17	mg/l	250	1000
7	Magnesium (as Mg)	IS: 3025 (P-46): 1994, RA 2019	13.61	mg/l	30	100
8	Total Dissolved Solids	IS :3025 (P-16): 1984, RA 2017	361.10	mg/i	500	2000
9	Sulphate (as SO4)	IS: 3025 (P-24): 1986, RA 2022	20.86	mg/l	200	400
10	Fluoride (as F)	APHA 23rd Edition ,4500FD :2017	0.53	mg/l	1.0	1.5
11	Nitrate (as NO3)	IS: 3025 (P-34): 1988	15.71	mg/l	45.0	No Relaxation
12	Iron (as Fe)	APHA 23rd Edition , 3111B,2017	0.20	mg/l	1.0	No Relaxation
13	Aluminium (as Al)	IS 3025 (P-55): 2003, RA 2019	*BLQ(**LOQ-0.03)	mg/l	0.03	0.2
14	Boron (as B)	APHA 23rd Edition, 4500B,2017	*BLQ(**LOQ-0.2)	mg/l	0.5	1.0
15	Zinc (as Zn)	APHA 23rd Edition,3030D, 3113 B , 2017	0.36	rng/l	5.0	15.0
16	Copper (as Cu)	APHA 23rd Edition 3111B 2017	*BLQ(**LOQ-0.02)	mg/l	0.05	1.5
17	Manganese (as Mn)	APHA 23rd Edition, 3030D, 3111 B, 2017	*BLQ(**LOQ-0.05)	mg/l	0.1	0.3







RK Yadav Lab Incharge Authorized Signatory



Page No. 1/2

ied e

EPA 1986 Recognised, ISO:9001 and OHSAS:45001 Certified







ULR No.

: TC1122723000000227F

	Number: VTL/W/05		Report No.		: VTL/W/2309190005/A	
S.No.	Test Parameters	Test Method	Results	Units	IS:10500-2012	
					Acceptable Limit	Permissible Limit
18	Selenium (as Se)	APHA 23rd Edition, 3114C, 2017	*BLQ(**LOQ-0.005)	mg/l	0.01	No Relaxation
19	Arsenic (as As)	APHA 23rd Edition, 3114C, 2017	*BLQ(**LOQ-0.005)	mg/l	0.01	0.05
20 .	Total Coliform	IS: 15185: 2016	Absent	per 100 ml	Shall not be detectable in any 100 ml sample	_
21	E.Coli	IS : 15185 : 2016	Absent	per 100 ml	Shall not be detectable in any 100 ml sample	
22	Sulphide	IS 3025 (P-29) :1986 RA 2019 Idometric	*BLQ(**LOQ-0.1)	mg/l	0.05	No Relaxation
23	Free Residual Chlorine	IS 3025 (P-26):2021	*BLQ(**LOQ-0.2)	mg/l	0.2	1.0
24	Faecal Coliform	IS :1622 :1981 RA 2019	Absent	MPN	-	-

^{*}BLQ-Below Limit Of Quantification, **LOQ- Limit of Quantification

End of Report







RK Yadav Lab Incharge Authorized Signatory







Sample Number: VTL/W/05

Name & Address of the Party : M/s ADANI POWER LIMITED

Village- Raikheda, Block- Tilda Raipur 493225

Chhattisgarh

: Water Sample

: Piezometer Well No.-05

Report No.

: VTL/W/2309190005/B

Format No

7.8 F-01

Party Reference No :

Report Date

: 25/09/2023

Period of Analysis

: 19/09/2023-25/09/2023

Receipt Date

: 19/09/2023

Sampling Date

: 15/09/2023

Sampling Type Sample Quantity

: Grab : 2 Ltr

Method of sampling

Sample Description

Sampling Location

Preservation

Sample Collected By

: IS 3025

: VTL Team

: Refrigerated

Coordinates

: NA

	to of sampling	025	Coordinates		: 11/4	
S.No.	. Test Parameters	Test Method	Results	Units	IS:10500-2012	
					Acceptable Limit	Permissible Limit
1	Colour	IS: 3025:(P-4)1983, :RA 2017	*BLQ(**LOQ-5.0)	Hazen	5	15
2	Odour	IS: 3025 (P-5): RA 2018	Agreeable	-	Agreeable	Agreeable
3	Taste	IS :3025 (P-8): 1984 RA 2017	Agreeable		Agreeable	Agreeable
4	Cyanide (as CN)	APHA 23rd Edition ,4500D,2017	*BLQ(**LOQ-5.0)	mg/l	0.05	No Relaxation
5	Mineral Oil	IS 3025 (P-39) 1989	*BLQ(**LOQ-0.05)	mg/l	0.5	No Relaxation
6	Anionic Detergents (as MBAS)	APHA 23rd Edition , 5540C 2017	*BLQ(**LOQ-0.05)	mg/i	0.2	1.0
7	Barium as Ba	APHA 23rd Edition,3111B 2017	*BLQ(**LOQ-0.02)	mg/l	0.7	No relaxation

^{* *}BLQ-Below Limit Of Quantification, **LOQ- Limit of Quantification







RK Yadav Lab Incharge **Authorized Signatory**

Page No. 121

^{***}End of Report***





Sample Number: VTLW/06

Sample Description

Sampling Location

Sample Collected By

· Name & Address of the Party : M/s ADANI POWER LIMITED

Village- Raikheda, Block- Tilda Raipur 493225

Chhattisgarh

.: Water Sample

: Piezometer Well No.-06

ULR No.

: TC11227230000000228F

Report No.

: VTL/W/2309190006/A

Format No

7.8 F-01

Party Reference No :

Report Date

: 25/09/2023

Period of Analysis

: 19/09/2023-25/09/2023

Receipt Date

: 19/09/2023

Sampling Date

: 15/09/2023

Sampling Type Sample Quantity : Grab : 2 Ltr

Coordinates

: NA

Preservation : Refrigerated Method of sampling

: IS 3025

: VTL Team

S.No.	Test Parameters	Test Method	Results	Units	IS:105	IS:10500-2012	
					Acceptable Limit	Permissible Limit	
1	pH (at 25°C)	IS: 3025 (P-11): 2022	7.68		6.5 to 8.5	No Relaxation	
2	Turbidity	IS: 3025: (P-10)1984, RA 2017	*BLQ(**LOQ-1.0)	NTU	1	5	
3	Total Hardness (as CaCO3)	IS: 3025 (P-21): 2009, RA 2019	230.00	mg/l	200	600	
4	Calcium (as Ca)	IS: 3025 (P-40): 1991 RA 2019	64.93	mg/l	75	200	
5	Total Alkalinity (as CeCO3)	IS: 3025 (P-23); 1986, RA 2019	221.34	mg/i	200	600	
6	Chloride (as Cl)	IS: 3025 (P-32): 1988, RA 2019	36.25	mg/i	250	1000	
7	Magnesium (as Mg)	IS: 3025 (P-46): 1994, RA 2019	16.52	mg/l	30	100	
8	Total Dissolved Solids	IS :3025 (P-16): 1984, RA 2017	389.45	mg/l	500	2000	
9	Sulphate (as SO4)	IS: 3025 (P-24): 1986, RA 2022	23.56	mg/l	200	400	
10	Fluoride (as F)	APHA 23rd Edition ,4500FD :2017	0.56	mg/i	1.0	1.5	
11	Nitrate (as NO3)	IS: 3025 (P-34): 1988	20.13	mg/l	45.0	No Relaxation	
12	Iron (as Fe)	APHA 23rd Edition , 3111B,2017	0.20	mg/l	1.0	No Relaxation	
13	Aluminium (as Al)	IS 3025 (P-55): 2003, RA 2019	*BLQ(**LOQ-0.03)	mg/l	0.03	0.2	
14	Boron (as B)	APHA 23rd Edition, 4500B,2017	*BLQ(**LOQ-0.2)	mg/l	0.5	1.0	
15	Zinc (as Zn)	APHA 23rd Edition,3030D, 3113 B , 2017	0.33	mg/l	5.0	15.0	
16	Copper (as Cu)	APHA 23rd Edition 3111B 2017	*BLQ(**LOQ-0.02)	mg/l	0.05	1.5	
17	Manganese (as Mn)	APHA 23rd Edition, 3030D, 3111 B, 2017	*BLQ(**LOQ-0.05)	mg/l	0.1	0.3	







RK Yadav Lab Incharge Authorized Signatory



Page No. 182









ULR No.

: TC1122723000000228F

VTLW/2309190006/A

sample	Number: VTL/W/06		Report	NO.	: VID/44/23091	AIGUUGIA
S.No.	Test Parameters	Test Method	Results	Units	IS:10500-2012	
					Acceptable Limit	Permissible Limit
18	Selenium (as Se)	APHA 23rd Edition, 3114C, 2017	*BLQ(**LOQ-0 005)	mg/l	0.01	No Relaxation
19	Arsenic (as As)	APHA 23rd Edition, 3114C, 2017	*BLQ(**LOQ-0.005)	mg/l	0.01	0.05
20	Total Coliform	IS: 15185; 2016	Absent	per 100 mi	Shall not be detectable in any 100 ml sample	-
21	E.Coli	IS: 15185: 2016	Absent	per 100 ml	Shall not be detectable in any 100 ml sample	
22	Sulphide	IS 3025 (P-29) :1986 RA 2019 Idometric	*BLQ(**LOQ-0.1)	mg/l	0.05	No Relaxation
23	Free Residual Chlorine	IS 3025 (P-26):2021	*BLQ(**LOQ-0.2)	mg/l	0.2	1.0
24	Faecal Coliform	IS:1622:1961 RA 2019	Absent	MPN		-

^{*}BLQ-Below Limit Of Quantification, **LOQ- Limit of Quantification

End of Report







RK Yadav Lab Incharg Authorized Signatory





Sample Number: VTL/W/06 -

Sample Description

Sampling Location

Preservation

Sample Collected By

Name & Address of the Party

: M/s ADANI POWER LIMITED

Village- Raikheda, Block- Tilda Raipur 493225

Chhattisgarh

: Water Sample

: VTL Team

: Refrigerated

: Piezometer Well No.-06

Report No.

: VTL/W/2309190006/B

Format No

: 7.8 F-01

Party Reference No ;

Report Date

: 25/09/2023

Period of Analysis

; 19/09/2023-25/09/2023

Receipt Date

: 19/09/2023

Sampling Date

: 15/09/2023

Sampling Type

: Grab

Sample Quantity

: 2 Ltr

Method	d of sampling : 1S 3	025	Coordinates ; NA			
S.No.	. Test Parameters	Test Method	Results	Units	IS:10500-2012	
					Acceptable Limit	Permissible Limit
1	Colour	IS: 3025:(P-4)1983, :RA 2017	*BLQ(**LOQ-5.0)	Hazen	5	15
2	Odour	IS: 3025 (P-5): RA 2018	Agreeable	-	Agreeable	Agreeable
3	Taste	IS :3025 (P-8): 1984 RA 2017	Agreeable		Agreeable	Agreeable
4	Cyanide (as CN)	APHA 23rd Edition .4500D,2017	*BLQ(**LOQ-5.0)	mg/l	0.05	No Relaxation
5	Mineral Oil	IS 3025 (P-39) 1989	*BLQ(**LOQ-0.05)	mg/l	0.5	No Relaxation
6	Anionic Detergents (as MBAS)	APHA 23rd Edition , 5540C 2017	*BLQ(**LOQ-0.05)	mg/l	0.2	1.0
7	Barium as Ba	APHA 23rd Edition,3111B 2017	*BLQ(**LOQ-0.02)	mg/l	0.7	No relaxation

^{*}BLQ-Below Limit Of Quantification, **LOQ- Limit of Quantification

End of Report







RK Yadav Lab Incharge **Authorized Signatory**

Page No. 1





Sample Number: VTL/W/01

Name & Address of the Party : M/s ADANI POWER LIMITED

Village- Raikheda, Block- Tilda Raipur 493225

Chhattisgarh

: Water Sample

: Chicholi Tap Water

ULR No.

: TC1122723000000229F

Report No.

: VTL/W/2310030001/A

Format No

: 7.8 F-01

Party Reference No

Report Date

: 07/10/2023

Period of Analysis

: 03/10/2023-07/10/2023

Receipt Date

: 03/10/2023

Sampling Date

: 26/09/2023

Sampling Type

: Grab

Sample Quantity

: 2 Ltr

: NA

Preservation
Method of sampling

Sample Collected By

Sample Description

Sampling Location

: Refrigerated : IS 3025

: VTL Team

Coordinates

HELFIO	d of sampling : 15	3025	Coordin	arez	; INA	
S.No.	. Test Parameters	Test Method	Results	Units	IS:10500-2012	
					Acceptable Limit	Permissible Limit
1	pH (at 25°C)	IS: 3025 (P-11): 2022	7.81		6.5 to 8.5	No Relaxation
2	Turbidity	IS: 3025: (P-10)1984, RA 2017	*BLQ(**LOQ-1.0)	NTU	1	5
3	Total Hardness (as CaCO3)	IS: 3025 (P-21): 2009, RA 2019	510.00	mg/l	200	600
4	Calcium (as Ca)	IS: 3025 (P- 40): 1991 RA 2019	162.12	mg/i	75	200
5	Total Alkalinity (as CaCO3)	IS: 3025 (P-23): 1986, RA 2019	232.65	mg/l	200	600
6 .	Chloride (as Cl)	IS: 3025 (P-32): 1988, RA 2019	108.65	mg/l	250	1000
7	Magnesium (as Mg)	IS: 3025 (P-46): 1994, RA 2019	25.64	mg/l	30	100
8	Total Dissolved Solids	IS :3025 (P-16): 1984, RA 2017	828.00	mg/l	500	2000
9	Sulphate (as SO4)	IS: 3025 (P-24): 1986, RA 2022	72.61	mg/l	200	400
10	Fluoride (as F)	APHA 23rd Edition ,4500FD :2017	0.29	mg/l	1.0	1.5
11	Nitrate (as NO3)	IS: 3025 (P-34): 1988	25.12	mg/l	45.0	No Relaxation
12	Iron (as Fe)	APHA 23rd Edition , 3111B,2017	0.25	mg/i	1.0	No Relaxation
13	Aluminium (as Al)	IS 3025 (P-55): 2003, RA 2019	*BLQ(**LOQ-0.03)	mg/l	0.03	0.2
14	Boron (as B)	APHA 23rd Edition, 4500B,2017	*BLQ(**LOQ-0.2)	mg/l	0.5	1.0
15	Zinc (as Zn)	APHA 23rd Edition,3030D, 3113 B , 2017	0.45	mg/l	5.0	15.0
16	Copper (as Cu)	APHA 23rd Edition 3111B 2017	*BLQ(**LOQ-0.02)	mg/l	0.05	1.5
17	Manganese (as Mn)	APHA 23rd Edition, 3030D, 3111 B, 2017	*BLQ(**LOQ-0.05)	mg/l	0.1	0.3







RK Yadav Lab Incharge Authorized Signatory



Page No. 1/2



Approved & Certified EPA 1986 Recognised, ISO:9001 and OHSAS:45001 Certified





ULR No.

: TC1122723000000229F

· VTL/W/2310030001/A

Sample	Number: VTL/W/01		Report	No.	: VIL/VV/23100	3000 I/A
S.No.	Test Parameters	Test Method	Results	Units	IS:10500-2012	
					Acceptable Limit	Permissible Limit
18	Selenium (as Se)	APHA 23rd Edition, 3114C, 2017	*BLQ(**LOQ-0.005)	mg/l	0.01	No Relaxation
19	Arsenic (as As)	APHA 23rd Edition, 3114C, 2017	*BLQ(**LOQ-0.005)	mg/l	0.01	0.05
20	Total Coliform	IS : 15185 : 2016	Absent	per 100 ml	Shall not be detectable in any 100 ml sample	-
21	E.Coli	IS: 15185: 2016	Absent	per 100 ml	Shall not be detectable in any 100 ml sample	-
22	Sulphide	IS 3025 (P-29) :1986 RA 2019 Idometric	*BLQ(**LOQ-0.1)	mg/l	0.05	No Relaxation
23	Free Residual Chlorine	IS 3025 (P-26):2021	*BLQ(**LOQ-0.2)	mg/l	0.2	1.0
24	Faecal Coliform	IS :1622 :1981 RA 2019	Absent	MPN		-

*BLQ-Below Limit Of Quantification, **LOQ- Limit of Quantification

End of Report







RK Yadav Lab Incharge Authorized Signatory





Sample Number: VTL/W/01

Name & Address of the Party : M/s ADANI POWER LIMITED

Village- Raikheda, Block- Tilda Raipur 493225

Chhattisgarh

: Water Sample

: Chicholi Tap Water

Report No.

: VTL/W/2310030001/B

Format No

: 7.8 F-01

Party Reference No

Report Date

: 07/10/2023

Period of Analysis

: 03/10/2023-07/10/2023

Receipt Date

; 03/10/2023

Sampling Date

: 26/09/2023

Sampling Type

: Grab

Sample Quantity

: 2 Ltr

Method of sampling

Sample Collected By

Sample Description

Sampling Location

Preservation

: Refrigerated : IS 3025

: VTL Team

Coordinates

: NA

S.No.	Test Parameters	Test Method	Results	Units	IS:10500-2012	
					Acceptable Limit	Permissible Limit
1	Colour	IS: 3025:(P-4)1983, :RA 2017	*BLQ(**LOQ-5.0)	Hazen	5	15
2	Odour	IS: 3025 (P-5): RA 2018	Agreeable	-	Agreeable	Agreeable
3	Taste	IS :3025 (P-8): 1984 RA 2017	Agreeable		Agreeable	Agreeable
4	Cyanide (as CN)	APHA 23rd Edition ,4500D,2017	*BLQ(**LOQ-5.0)	mg/l	0.05	No Relaxation
5	Mineral Oil	IS 3025 (P-39) 1989	*BLQ(**LOQ-0.05)	mg/l	0.5	No Relaxation
6	Anionic Detergents (as MBAS)	APHA 23rd Edition , 5540C 2017	*BLQ(**LOQ-0.05)	mg/l	0.2	1.0
7	Barium as Ba	APHA 23rd Edition,3111B 2017	*BLQ(**LOQ-0.02)	mg/l	0.7	No relaxation

^{*}BLQ-Below Limit Of Quantification, **LOQ- Limit of Quantification



Checked by



RK Yadav Lab Incharge Authorized Signatory

Page No. \$1

^{***}End of Report***





Sample Number: VTL/W/02

Sample Description

Sampling Location

Preservation

Sample Collected By

Name & Address of the Party : M/s ADANI POWER LIMITED

Village- Raikheda, Block- Tilda Raipur 493225

Chhattisgarh

: Water Sample

: VTL Team

: Refrigerated

: Raikheda Tap Water

ULR No.

: TC1122723000000230F

Report No.

: VTL/W/2310030002/A

Format No

7.8 F-01

Party Reference No :

Report Date

: 07/10/2023

Period of Analysis

: 03/10/2023-07/10/2023

Receipt Date

: 03/10/2023 : 27/09/2023

Sampling Date Sampling Type

: Grab

Sample Quantity

: 2 Ltr

Metho	d of sampling : IS:	3025	Coordin	ates	: NA	
S.No.	Test Parameters	Test Method	Results	Units	IS:10500-2012	
					Acceptable Limit	Permissible Limit
1	pH (at 25°C)	IS: 3025 (P-11): 2022	7.76		6.5 to 8.5	No Relaxation
2	Turbidity	IS: 3025: (P-10)1984, RA 2017	*BLQ(**LOQ-1.0)	NTU	1	5
3	Total Hardness (as CaCO3)	IS: 3025 (P-21): 2000, RA 2019	284.00	mg/l	200	600
4	Calcium (as Ca)	IS: 3025 (P- 40): 1991 RA 2019	76.95	mg/l	75	200
5	Total Alkalinity (as CaCO3)	IS: 3025 (P-23): 1986, RA 2019	220.03	mg/l	200	600
6	Chloride (as CI)	IS: 3025 (P-32): 1988, RA 2019	67.56	mg/i	250	1000
7	Magnesium (as Mg)	IS: 3025 (P-46): 1994, RA 2019	22.36	mg/l	30	100
8	Total Dissolved Solids	IS :3025 (P-16): 1984, RA 2017	481.23	mg/l	500	2000
9	Sulphate (as SO4)	IS: 3025 (P-24): 1986, RA 2022	21.65	mg/l	200	400
10	Fluoride (as F)	APHA 23rd Edition ,4500FD :2017	0.35	mg/l	1.0	1.5
11	Nitrate (as NO3)	IS: 3025 (P-34): 1988	13.10	mg/i	45.0	No Relaxation
12	Iron (as Fe)	APHA 23rd Edition , 3111B,2017	0.26	mg/l	1.0	No Relaxation
13	Aluminium (as Al)	IS 3025 (P-55): 2003, RA 2019	*BLQ(**LOQ-0.03)	mg/l	0.03	0.2
14	Boron (as B)	APHA 23rd Edition, 4500B,2017	*BLQ(**LOQ-0.2)	mg/l	0.5	1.0
15	Zinc (as Zn)	APHA 23rd Edition,3030D, 3113 B , 2017	0.41	mg/l	5.0	15.0
16	Copper (as Cu)	APHA 23rd Edition 3111B 2017	*BLQ(**LOQ-0.02)	mg/l	0.05	1.5
17	Manganese (as Mn)	APHA 23rd Edition, 3030D, 3111 B, 2017	*BLQ(**LOQ-0,05)	mg/l	0.1	0.3







RK Yadav Lab Incharge Authorized Signatory







ULR No.

: TC1122723000000230F

VTL/W/2310030002/A

ample	Number: VTL/W/02		Report I	No.	: VTL/W/231003	30002/A
S.No.	Test Parameters	Test Method	Results	Units	IS:10500-2012	
					Acceptable Limit	Permissible Limit
18	Selenium (as Se)	APHA 23rd Edition, 3114C, 2017	*BLQ(**LOQ-0.005)	mg/i	0.01	No Relaxation
19	Arsenic (as As)	APHA 23rd Edition, 3114C, 2017	*BLQ(**LOQ-0.005)	mg/l	0.01	0.05
20	Total Coliform	IS: 15185: 2016	Absent	per 100 m!	Shall not be detectable in any 100 ml sample	
21	E.Coli	IS : 15185 : 2016	Absent	per 100 ml:	Shall not be detectable in any 100 ml sample	
22	Suiphide	IS 3025 (P-29) :1966 RA 2019 Idometric	*BLQ(**LOQ-0.1)	mg/l	0.05	No Relaxation
23	Free Residual Chlorine	IS 3025 (P-26):2021	*BLQ(**LOQ-0.2)	mg/l	0.2	1.0
24	Faecal Coliform	IS:1622:1981 RA 2019	Absent	MPN	-	-

*BLQ-Below Limit Of Quantification, **LOQ- Limit of Quantification

Emd of Report







RK Yadav Lab Incharge Authorized Signatory





Sample Number :

Sample Description

Sampling Location

Sample Collected By

Preservation

VTL/W/02

Name & Address of the Party

: M/s ADANI POWER LIMITED

Village- Raikheda, Block- Tilda Raipur 493225

Chhattisgarh

: Water Sample

: VTL Team

: Refrigerated

: Raikheda Tap Water

Report No.

: VTL/W/2310030002/B

Format No

: 7.8 F-01

Party Reference No

Report Date

: 07/10/2023

Period of Analysis

: 03/10/2023-07/10/2023

Receipt Date

: 03/10/2023

Sampling Date

: 27/09/2023

Sampling Type

: Grab

Sample Quantity

: 2 Ltr

Method of sampling : IS 3025		Coordinates : I		; NA		
S.No.	Test Parameters	ers Test Method	Results	Units	IS:10500-2012	
					Acceptable Limit	Permissible Limit
1	Colour	IS: 3025:(P-4)1983, :RA 2017	*BLQ(**LOQ-5.0)	Hazen	5	15
2	Odour	IS: 3025 (P-5): RA 2018	Agreeable	-	Agreeable	Agreeable
3	Taste	IS :3025 (P-8): 1984 RA 2017	Agreeable	-	Agreeable	Agreeable
4	Cyanide (as CN)	APHA 23rd Edition ,4500D,2017	*BLQ(**LOQ-5.0)	mg/l	0.05	No Relaxation
5	Mineral Oil	IS 3025 (P-39) 1989	*BLQ(**LOQ-0.05)	mg/l	0.5	No Relaxation
6	Anionic Detergents (as MBAS)	APHA 23rd Edition , 5540C 2017	*BLQ(**LOQ-0.05)	mg/l	0.2	1.0
7	Barium as Ba	APHA 23rd Edition,3111B 2017	*BLQ(**LOQ-0.02)	mg/l	0.7	No relaxation

^{*}BLQ-Below Limit Of Quantification, **LOQ- Limit of Quantification







RK Yadav Lab Incharge Authorized Signatory

Page No 1/

^{***}End of Report***





Sample Number:

Sample Description

Sampling Location

Preservation

Sample Collected By

VTL/W/03

Name & Address of the Party

: M/s ADANI POWER LIMITED

: Gitara Hand Pump Water

Village-Raikheda, Block-Tilda Raipur 493225

Chhattisgarh

: Water Sample

: VTL Team

: Refrigerated

ULR No.

: TC1122723000000231F

Report No.

: VTL/W/2310030003/A

Format No

: 7.8 F-01

Report Date

Party Reference No : : 07/10/2023

Period of Analysis

: 03/10/2023-07/10/2023

Receipt Date

: 03/10/2023

Sampling Date

Sampling Type

: 27/09/2023 : Grab

Sample Quantity

: 2 Ltr

Metho	d of sampling : IS:	3025	Coordina	ates	; NA	
S.No.	Test Parameters	Test Method	Results	Units	IS:10500-2012	
					Acceptable Limit	Permissible Limit
1	pH (at 25°C)	IS : 3025 (P-11) : 2022	7.68	-	6.5 to 8.5	No Relaxation
2	Turbidity	IS: 3025: (P-10)1984, RA 2017	*BLQ(**LOQ-1.0)	NTU	1	5
3	Total Hardness (as CaCO3)	IS: 3025 (P-21): 2009, RA 2019	276.00	mg/l	200	600
4	Calcium (as Ca)	IS: 3025 (P- 40): 1991 RA 2019	76,15	mg/l	75	200
5	Total Alkalinity (as CaCO3)	IS: 3025 (P-23): 1986, RA 2019	205.62	mg/l	200	600
6	Chloride (as Cl)	IS: 3025 (P-32): 1988, RA 2019	51.26	mg/l	250	1000
7	Magnesium (as Mg)	IS: 3025 (P-46): 1994, RA 2019	20.90	mg/l	30	100
8	Total Dissolved Solids	IS :3025 (P-16): 1984, RA 2017	429.62	mg/l	500	2000
9	Sulphate (as SO4)	IS: 3025 (P-24): 1986, RA 2022	19.27	mg/l	200	400
10	Fluoride (as F)	APHA 23rd Edition ,4500FD :2017	0.39	mg/l	1.0	1.5
11	Nitrate (as NO3)	IS: 3025 (P-34): 1988	12.36	mg/l	45.0	No Relaxation
12	Iron (as Fe)	APHA 23rd Edition , 3111B,2017	0.21	mg/l .	1.0	No Relaxation
13	Aluminium (as Al)	IS 3025 (P-55): 2003, RA 2019	*BLQ(**LOQ-0.03)	mg/l	0.03	0.2
14	Boron (as B)	APHA 23rd Edition, 4500B,2017	*BLQ(**LOQ-0.2)	mg/l	0.5	1.0
15	Zinc (as Zn)	APHA 23rd Edition,3030D, 3113 B , 2017	0.39	mg/l	5.0	15.0
16	Copper (as Cu)	APHA 23rd Edition 3111B 2017	*BLQ(**LOQ-0.02)	mg/l	0.05	1,5
17	Manganese (as Mn)	APHA 23rd Edition, 3030D, 3111 B, 2017	*BLQ(**LOQ-0.05)	mg/l	0.1	0,3







RK Yadav Lab Incharge Authorized Signatory



Page No. 1/2

Approved & Certified EPA 1986 Recognised, ISO:9001 and OHSAS:45001 Certified







ULR No.

: TC1122723000000231F

V/TI AM/2310030003/A

Sample	Number: VTL/W/03		Report	No.	: VTL/W/23100	30003/A
S.No.	Test Parameters	est Parameters Test Method	Results	Units	IS:10500-2012	
					Acceptable Limit	Permissible Limit
18	Selenium (as Se)	APHA 23rd Edition, 3114C, 2017	*BLQ(**LOQ-0.005)	mg/l	0.01	No Relaxation
19	Arsenic (as As)	APHA 23rd Edition, 3114C, 2017	*BLQ(**LOQ-0 005)	mg/l	0.01	0.05
20	Total Coliform	IS: 15185: 2016	Absent	per 100 ml	Shall not be detectable in any 100 ml sample	-
21	E.Coli	IS: 15185: 2016	Absent	per 100 ml	Shall not be detectable in any 100 ml sample	••
22	Sulphide	IS 3025 (P-29):1986 RA 2019 Idometric	*BLQ(**LOQ-0.1)	mg/i	0.05	No Relaxation
23	Free Residual Chlorine	IS 3025 (P-26):2021	*BLQ(**LOQ-0.2)	mg/l	0.2	1.0
24	Faecal Coliform	IS:1622:1981 RA 2019	Absent	MPN	-	

*BLQ-Below Limit Of Quantification, **LOQ- Limit of Quantification

End of Report



Checked by



RK Yadav Lab Incharge Authorized Signatory





Sample Description

Sampling Location

Preservation

Sample Collected By

VTL/W/03

Name & Address of the Party

: M/s ADANI POWER LIMITED

Village- Raikheda, Block- Tilda Raipur 493225

: Gitara Hand Pump Water

Chhattisgarh

: Water Sample

: VTL Team

: Refrigerated

Report No.

: VTL/W/2310030003/B

Format No

7.8 F-01

Report Date

: 07/10/2023

Period of Analysis

Party Reference No :

: 03/10/2023-07/10/2023

Receipt Date

: 03/10/2023

Sampling Date

: 27/09/2023

Sampling Type

: Grab

Sample Quantity

: 2 Ltr

Method of sampling : IS 3025		Coordin	ates	: NA		
S.No.	. Test Parameters	st Parameters Test Method	Results	Units	IS:10500-2012	
					Acceptable Limit	Permissible Limit
1	Colour	IS: 3025.(P-4)1983, :RA 2017	*BLQ(**LOQ-5.0)	Hazen	5	15
2	Odour	IS: 3025 (P-5): RA 2018	Agreeable	-	Agreeable	Agreeable
3	Taste	IS :3025 (P-8): 1984 RA 2017	Agreeable	-	Agreeable	Agreeable
4	Cyanide (as CN)	APHA 23rd Edition ,4500D,2017	*BLQ(**LOQ-5.0)	mg/l	0.05	No Relaxation
5	Mineral Oil	IS 3025 (P-39) 1989	*BLQ(**LOQ-0.05)	mg/l	0,5	No Relaxation
6	Anionic Detergents (as MBAS)	APHA 23rd Edition , 5540C 2017	*BLQ(**LOQ-0.05)	mg/l	0.2	1.0
7	Barium as Ba	APHA 23rd Edition,3111B 2017	*BLQ(**LOQ-0.02)	mg/l	0.7	No relaxation

^{*}BLQ-Below Limit Of Quantification, **LOQ- Limit of Quantification







RK Yadav Lab Incharge **Authorized Signatory**

Page No. 151

^{***}End of Report***





Sample Number: VTL/W/04

: M/s ADANI POWER LIMITED Name & Address of the Party

Village- Raikheda, Block- Tilda Raipur 493225

Chhattisgarh

: Water Sample

: Mura Hand Pump Water

ULR No.

: TC1122723000000232F

Report No.

: VTL/W/2310030004/A

Format No

7.8 F-01

Party Reference No :

Report Date

: 07/10/2023

Period of Analysis

: 03/10/2023-07/10/2023

Receipt Date

: 03/10/2023

Sampling Date

: 28/09/2023

Sampling Type

: Grab

Sample Quantity

: 2 Ltr

Coordinates

: NA

Method of sampling	
--------------------	--

Sample Collected By

Sample Description

Sampling Location

Preservation

: IS 3025

: VTL Team

: Refrigerated

IS:10500-2012 Units Results S.No. **Test Parameters Test Method**

				a sammery		
					Acceptable Limit	Permissible Limit
1	pH (at 25°C)	IS: 3025 (P-11): 2022	7.84		6.5 to 8.5	No Relaxation
2	Turbidity	IS: 3025: (P-10)1984, RA 2017	*BLQ(**LOQ-1.0)	NTU ·	1	5
3	Total Hardness (as CaCO3)	IS: 3025 (P-21): 2009, RA 2019	248.00	mg/l	200	600
4	Calcium (as Ca)	IS: 3025 (P- 40): 1991 RA 2019	82.56	mg/l	75	200
5	Total Alkalinity (as CaCO3)	S: 3025 (P-23): 1986, RA 2019	210.67	mg/l	200	600
6	Chloride (as CI)	S: 3025 (P-32): 1988, RA 2019	68.26	mg/l	250	1000
7	Magnesium (as Mg)	S: 3025 (P-46): 1994, RA 2019	11.66	mg/l	30	100
8	Total Dissolved Solids	IS :3025 (P-16): 1984, RA 2017	542.61	mg/l	500	2000
9	Sulphate (as SO4)	IS: 3025 (P-24): 1986, RA 2022	25.46	mg/l	200	400
10	Fluoride (as F)	APHA 23rd Edition ,4500FD :2017	0.34	mg/l	1.0	1.5
11	Nitrate (as NO3)	IS: 3025 (P-34): 1988	15.23	mg/l	45.0	No Relaxation
12	Iron (as Fe)	APHA 23rd Edition , 3111B,2017	0.28	mg/l	1.0	No Relaxation
13	Aluminium (as Al)	IS 3025 (P-55): 2003, RA 2019	*BLQ(**LOQ-0.03)	mg/l	0.03	0.2
14	Boron (as B)	APHA 23rd Edition, 4500B,2017	*BLQ(**LOQ-0.2)	mg/l	0.5	1.0
15	Zinc (as Zn)	APHA 23rd Edition,3030D, 3113 B , 2017	0.44	mg/l	5.0	15.0
16	Copper (as Cu)	APHA 23rd Edition 3111B 2017	*BLQ(**LOQ-0.02)	mg/l	0.05	1.5
17	Manganese (as Mn)	APHA 23rd Edition, 3030D, 3111 B, 2017	*BLQ(**LOQ-0.05)	mg/l	0.1	0.3







RK Yadav Lab Incharge Authorizer Signatory



Page No. 1/2



Approved a Commer EPA 1986 Recognised, ISO:9001 and OHSAS:45001 Certified





ULR No.

: TC1122723000000232F

: VTL/W/2310030004/A

Sample	Number: VTL/W/04		Report	No.	: VILIVIZSTOO.	30004/A
S.No.	Test Parameters	Test Parameters Test Method	Results	Units	IS:10500-2012	
					Acceptable Limit	Permissible Limit
18	Selenium (as Se)	APHA 23rd Edition, 3114C, 2017	*BLQ(**LOQ-0.005)	rng/l	0.01	No Relaxation
19	Arsenic (as As)	APHA 23rd Edition, 3114C, 2017	*BLQ(**LOQ-0.005)	mg/l	0.01	0.05
20	Total Coliform	IS: 15185: 2016	Absent	per 100 ml	Shall not be detectable in any 100 ml sample	-
21	E.Coli	IS: 15185: 2016	Absent	per 100 ml	Shall not be detectable in any 100 ml sample	_
22	Sulphide	IS 3025 (P-29) :1986 RA 2019 Idometric	"BLQ(""LOQ-0.1)	mg/l	0.05	No Relaxation
23	Free Residual Chlorine	IS 3025 (P-26):2021	*BLQ(**LOQ-0.2)	mg/l	0.2	1.0
24	Faecal Coliform	IS :1622 :1981 RA 2019	Absent	MPN		-

*BLQ-Below Limit Of Quantification, **LOQ- Limit of Quantification

End of Report







RK Yadav Lab Incharge Authorized Signatory







VTL/W/04

Name & Address of the Party

Sample Description

Sampling Location

Preservation

Sample Collected By

Method of sampling

Barium as Ba

: M/s ADANI POWER LIMITED

Village- Raikheda, Block- Tilda Raipur 493225

2017 APHA 23rd Edition,3111B

2017

Chhattisgarh

: Water Sample

: VTL Team

: IS 3025

: Refrigerated

: Mura Hand Pump Water

Report No.

: VTL/W/2310030004/B

Format No

: 7.8 F-01

Party Reference No :

Report Date

: 07/10/2023

Period of Analysis

: 03/10/2023-07/10/2023

Receipt Date

: 03/10/2023

Sampling Date

: 28/09/2023

0.7

mg/l

No relaxation

Sampling Type

: Grab

Sample Quantity

: 2 Ltr

Coordinates

: NA

S.No.	. Test Parameters	Test Parameters Test Method	Results	Units	IS:10500-2012	
					Acceptable Limit	Permissible Limit
1	Colour	IS: 3025:(P-4)1983, :RA 2017	*BLQ(**LOQ-5.0)	Hazen	5	15
2	Odour	IS : 3025 (P-5) : RA 2018	Agreeable	-	Agreeable	Agreeable
3	Taste	IS :3025 (P-8): 1984 RA 2017	Agreeable		Agreeable	Agreeable
4	Cyanide (as CN)	APHA 23rd Edition .4500D,2017	*BLQ(**LOQ-5.0)	mg/l	0.05	No Relaxation
5	Mineral Oil	IS 3025 (P-39) 1989	*BLQ(**LOQ-0.05)	mg/i	0.5	No Relaxation
6	Anionic Detergents (as MBAS)	APHA 23rd Edition , 5540C	*BLQ(**LOQ-0.05)	mg/i	0.2	1.0

*BLQ(**LOQ-0.02)







RK Yadav Lab Incharge Authorized Signatory

Page No. 121

^{*}BLQ-Below Limit Of Quantification, **LOQ- Limit of Quantification

^{***}End of Report***





VTL/S0/01 Sample Number:

M/s ADANI POWER LIMITED

Village- Raikheda, Block- Tilda Raipur 493225

Chhattisgarh

Name & Address of the Party

Sample Description

: SOIL

Sampling Location Sample Collected By : Chicholi Village : VTL Team

Parameter Required

: As per work order

Method of sampling

: IS 2720

ULR No.

: TC112272300000001F

Report No.

: VTL/S0/2310030001/A

Format No

7.8 F-01

Party Reference No :

: 07/10/2023

Report Date Period of Analysis

: 03/10/2023-07/10/2023

Receipt Date

: 03/10/2023

Sampling Date

: 27/09/2023

Sampling Type Sample Quantity

: Composite

Packing Status

: 2 Kg. : Temporary Sealed

Coordinates

: NA

S.No.	Parameters	Test Method	Results	Units
1	рН	IS : 2720 (P- 26): 1987, RA: 2021	7.71	
2	Electrical Conductivity	IS 14767: 2000, RA:2021	0.298	mS/cm
3	Bulk density	USDA:1954 (Page-121), RA: 2014	1.36	gm/c.c
4	Chloride (as CI)	USDA:1954 Method 13 (Page-98), RA: 2010	98.36	mg/kg
5	Exchangeable Calcium (as Ca)	Lab SOP No. VTL/STP/03: 2022, STP-06	321.07	mg/kg
6	Sodium (as Na)	USEPA:3050 B:1996	151.72	mg/kg
7	Potassium (as K)	USEPA 3050 B: 1996	259.32	kg/hec.
8	Organic Matter	IS 2720 (P-22) 1972, RA:2020	0.60	%
9	Exchangeable Magnesium (as Mg)	Lab SOP No. VTL/STP/03: 2022, STP-06	169.34	mg/kg
10	Available Nitrogen (N)	IS :14684,1999 RA: 2019	251.32	kg/ha
11	Available Phosphorus (as P)	Lab SOP No. VTL/STP/03: 2022, STP-10	41.97	kg/ha
12	Zinc (as Zn)	USEPA 3050 B: 1996	31,02	mg/kg
13	Manganese (as Mn)	USEPA 3050 B: 1996	39.97	mg/kg
14	Total Lead (as Pb)	USEPA 3050 B: 1996	10 △ E 5.11	mg/kg
15	Total Cadmium (as Cd)	USEPA 3050 B:1996	3.14	mg/kg
16	Copper (as Cu)	USEPA 3050 B: 1996	12.67	mg/kg

End of Report







RK Yadav Lab Incharge

Authorized Signatory



Approved & Certified EPA 1986 Recognised, ISO:9001 and OHSAS:45001 Certified

Page No. 171

Vibrant Techno Lab Pvt. Ltd.

9 SC-40, 3rd Floor, Narayan Vihar S, Ajmer Road, Jaipur Raj. 302020

9929108691, 9810205356, 8005707098, 9549956601

2 0141-2954638

M bd@vibranttechnolab.com







Sample Number:

VTL/S0/01

M/s ADANI POWER LIMITED

Village- Raikheda, Block- Tilda Raipur 493225

Chhattisgarh

Name & Address of the Party

Sample Description

: SOIL

Sampling Location

: Chicholi Village

: As per work order

Sample Collected By

: VTL Team

Parameter Required Method of sampling

11 IS 2720

Report No.

: VTL/S0/2310030001/B

Format No

- 7.8 F-01

Party Reference No

Report Date

: 07/10/2023 : 03/10/2023-07/10/2023

Period of Analysis Receipt Date

Sampling Date

: 03/10/2023

; 27/09/2023

Sampling Type

: Composite

Sample Quantity Packing Status

: 2 Kg.

: Temporary Sealed

Coordinates

: NA

S.No.	Parameters	Test Method	Results	Units
1	Colour	USDA:1954-Reaffirmed, 2010	Reddish- Brown	-
2 ·	Water holding capacity	USDA:1954-Reaffirmed, 2010	36.67	%
3	Total Chromium (as Cr)	USEPA 3050 B:1996	3.59	mg/kg
4	Soil Texture	IS:2720 (P-4), RA:2006	Sandy Loam	

*BLQ=Below Limit of Quantification, **LOQ=Limit of Quantification

""End of Report""







Lab Incharge Authorized Signatory

Page No. 4/1

Approved & Certified EPA 1986 Recognised, ISO:9001 and OHSAS:45001 Certified

Vibrant Techno Lab Pvt. Ltd.

SC-40, 3rd Floor, Narayan Vihar S, Ajmer Road, Jaipur Raj. 302020

9929108691, 9810205356, 8005707098, 9549956601

2 0141-2954638

bd⊚vibranttechnolab.com

www.vibranttechnolab.com







VTL/S0/02 Sample Number:

M/s ADANI POWER LIMITED

Village- Raikheda, Block- Tilda Raipur 493225

Chhattisgarh

Name & Address of the Party

Sample Description

: SOIL

Sampling Location

: Gaitara Village : VTL Team

Sample Collected By Parameter Required

: As per work order

Method of sampling

: IS 2720

ULR No.

: TC112272300000002F

Report No.

: VTL/S0/2310030002/A

Format No

: 7.8 F-01

Party Reference No

Report Date : 07/10/2023

Period of Analysis

: 03/10/2023-07/10/2023

Receipt Date Sampling Date : 03/10/2023

: 27/09/2023

Sampling Type

: Composite

Sample Quantity **Packing Status**

: 2 Kg. : Temporary Sealed

Coordinates

: NA

S.No.	Parameters	Test Method	Results	Units
1	рН	IS : 2720 (P- 26): 1987, RA: 2021	7.43	
2	Electrical Conductivity	IS 14767: 2000, RA:2021	0.296	mS/cm
3	Bulk density	USDA:1954 (Page-121), RA: 2014	1.33	gm/c.c
4	Chloride (as Cl)	USDA:1954 Method 13 (Page-98), RA: 2010	96.94	mg/kg
5	Exchangeable Calcium (as Ca)	Lab SOP No. VTL/STP/03: 2022, STP-06	312.61	mg/kg
6	Sodium (as Na)	USEPA:3050 B:1996	139.62	mg/kg
7	Potassium (as K)	USEPA 3050 B: 1996	246.32	kg/hec
8	Organic Matter	IS 2720 (P-22) 1972, RA:2020	0.63	%
9	Exchangeable Magnesium (as Mg)	Lab SOP No. VTL/STP/03: 2022, STP-06	156.32	mg/kg
10	Available Nitrogen (N)	IS :14684,1999 RA: 2019	246.71	kg/ha
11	Available Phosphorus (as P)	Lab SOP No. VTL/STP/03: 2022, STP-10	39.71	kg/ha
12	Zinc (as Zn)	USEPA 3050 B: 1996	26.14	mg/kg
13	Manganese (as Mn)	USEPA 3050 B: 1996	37.16	mg/kg
14	Total Lead (as Pb)	USEPA 3050 B: 1996	4.55	mg/kg
15	Total Cadmium (as Cd)	USEPA 3050 B:1996	2.91	mg/kg
16	Copper (as Cu)	USEPA 3050 B: 1996	12.01	mg/kg

End of Report







RK Yadav Lab Incharge Authorized Signatory



Approved & Certified EPA 1986 Recognised, ISO:9001 and OHSAS:45001 Certified

Page No. 1/1

Vibrant Techno Lab Pvt. Ltd.

SC-40, 3rd Floor, Narayan Vihar S, Ajmer Road, Jaipur Raj. 302020

9929108691, 9810205356, 8005707098, 9549956601

2 0141-2954638

M bd@vibranttechnolab.com

www.vibranttechnolab.com



Sample Number:

VTL/S0/02

M/s ADANI POWER LIMITED

Village- Raikheda, Block- Tilda Raipur 493225

Chhattisgarh

Name & Address of the Party

Sample Description

: SOIL

Sampling Location

: Gaitara Village : VTL Team

Sample Collected By Parameter Required

: As per work order

Method of sampling

: IS 2720

Report No.

: VTL/S0/2310030002/B

Format No

7.8 F-01

Party Reference No ;

Report Date

: 07/10/2023

Period of Analysis

: 03/10/2023-07/10/2023

Receipt Date

: 03/10/2023

Sampling Date

Sampling Type

: 27/09/2023

Sample Quantity

: Composite : 2 Kg.

Packing Status

: Temporary Sealed

Coordinates

: NA

S.No.	Parameters	Test Method	Results	Units
1	Colour	USDA:1954-Reaffirmed, 2010	Reddish - Brown	-
2	Water holding capacity	USDA:1954-Reaffirmed, 2010	39.21	%
3	Total Chromium (as Cr)	USEPA 3050 B:1996	3.10	mg/kg
4	Soil Texture	IS:2720 (P-4), RA:2006	Sandy Loam	**

*BLQ=Below Limit of Quantification, **LOQ=Limit of Quantification

End of Report







RK Yadav Lab Incharge

Authorized Signatory

Page No. 171

Approved & Certified EPA 1986 Recognised, ISO:9001 end OHSAS:45001 Certified

Vibrant Techno Lab Pvt. Ltd.

9 SC-40, 3rd Floor, Narayan Vihar S, Ajmer Road, Jaipur Raj. 302020

9929108691, 9810205356, 8005707098, 9549956601

2 0141-2954638

bd⊚vibranttechnolab.com

www.vibranttechnolab.com







Sample Number:

VTL/S0/03

M/s ADANI POWER LIMITED

Village- Raikheda, Block- Tilda Raipur 493225

Chhattisgarh

Name & Address of the Party

Sample Description

: SOIL

Sampling Location

: Raikheda Village : VTL Team

Sample Collected By Parameter Required

: As per work order

Method of sampling

: IS 2720

ULR No.

: TC112272300000003F

Report No.

: VTL/S0/2310030003/A

Format No

7.8 F-01

Party Reference No

Report Date

: 07/10/2023

Period of Analysis

: 03/10/2023-07/10/2023

Receipt Date Sampling Date : 03/10/2023

: 27/09/2023

Sampling Type

: Composite

Sample Quantity

: 2 Kg.

Packing Status

: Temporary Sealed

: NA Coordinates

S.No.	Parameters	Test Method	Results	Units
1	рН	IS : 2720 (P- 26): 1987, RA: 2021	7.86	
2	Electrical Conductivity	IS 14767: 2000, RA:2021	0.308	mS/cm
3	Bulk density	USDA:1954 (Page-121), RA: 2014	1.37	gm/c.c.
4	Chloride (as Cl)	USDA:1954 Method 13 (Page-98), RA: 2010	104.71	mg/kg
5	Exchangeable Calcium (as Ca)	Lab SOP No. VTL/STP/03: 2022, STP-06	328.67	mg/kg
6	Sodium (as Na)	USEPA:3050 B:1996	159.32	mg/kg
7	Potassium (as K)	USEPA 3050 B: 1996	271.62	kg/hec.
8 .	Organic Matter	IS 2720 (P-22) 1972, RA:2020	0.56	%
9	Exchangeable Magnesium (as Mg)	Lab SOP No. VTL/STP/03: 2022, STP-06	191.71	mg/kg
10	Available Nitrogen (N)	IS :14684,1999 RA: 2019	258.07	kg/ha
11	Available Phosphorus (as P)	Lab SOP No. VTL/STP/03: 2022, STP-10	42.16	kg/ha
12	Zinc (as Zn)	USEPA 3050 B: 1996	35.57	mg/kg
13	Manganese (as Mn)	USEPA 3050 B: 1996	45.31	mg/kg
14	Total Lead (as Pb)	USEPA 3050 B: 1996	5.33	mg/kg
15	Total Cadmium (as Cd)	USEPA 3050 B:1996	3.58	mg/kg
16	Copper (as Cu)	USEPA 3050 B: 1996	13.69	mg/kg

End of Report







RK Yadav Lab Incharge Authorized Signatory



EPA 1986 Recognised, ISO:9001 and OHSAS:45001 Certified

Page No. 1/1

Vibrant Techno Lab Pvt. Ltd.

SC-40, 3rd Floor, Narayan Vihar S, Ajmer Road, Jaipur Raj. 302020

9929108691, 9810205356, 8005707098, 9549956601

2 0141-2954638

M bd@vibranttechnolab.com







Sample Number: VTL/S0/03

M/s ADANI POWER LIMITED

Village- Raikheda, Block- Tilda Raipur 493225

Chhattisgarh

: VTL Team

Name & Address of the Party

Sample Description

: SOIL Sampling Location : Raikheda Village

Sample Collected By

Parameter Required

: As per work order : IS 2720

Method of sampling

Report No.

: VTL/S0/2310030003/B

Format No

7.8 F-01

Party Reference No

Report Date : 07/10/2023

Period of Analysis

: 03/10/2023-07/10/2023

Receipt Date

: 03/10/2023

Sampling Date

Sampling Type

: 27/09/2023

Sample Quantity

: Composite

: 2 Kg.

Packing Status

: Temporary Sealed

Coordinates

:NA

S.No.	Parameters	Test Method	Results	Units
1	Colour	USDA:1954-Reaffirmed, 2010	Reddish - Brown	
2	Water holding capacity	USDA:1954-Reaffirmed, 2010	36.92	%
3	Total Chromium (as Cr)	USEPA 3050 B:1996	3.81	mg/kg
4	Soil Texture	IS:2720 (P-4), RA:2006	Sandy Loam	-

*BLQ=Below Limit of Quantification, **LOQ=Limit of Quantification

End of Report







RK Yadav Lab Incharge **Authorized Signatory**

Page No. 1/1

Approved & Certified EPA 1986 Recognised, ISO:9001 and OHSAS:45001 Certified

Vibrant Techno Lab Pvt. Ltd.

SC-40, 3rd Floor, Narayan Vihar S, Ajmer Road, Jaipur Raj. 302020

9929108691, 9810205356, 8005707098, 9549956601

2 0141-2954638

bd@vibranttechnolab.com

@ www.vibranttechnolab.com







Sample Number: VTL/S0/03

M/s ADANI POWER LIMITED

Village- Raikheda, Block- Tilda Raipur 493225

Chhattisgarh

Name & Address of the Party

Sample Description

: SOIL

Sampling Location

: Mura Village

: As per work order

Sample Collected By Parameter Required

: VTL Team

Method of sampling

: IS 2720

ULR No.

: TC112272300000004F

Report No.

VTL/S0/2310030004/A

Format No

7.8 F-01

Party Reference No Report Date

: 07/10/2023

Period of Analysis

: 03/10/2023-07/10/2023

Receipt Date

: 03/10/2023

Sampling Date

: 27/09/2023

Sampling Type

: Composite

Sample Quantity

: 2 Kg.

Packing Status

: Temporary Sealed

Coordinates

: NA

S.No.	Parameters	Test Method	Results	Units
1	рН	IS : 2720 (P- 26): 1987, RA: 2021	7.91	-
2	Electrical Conductivity	IS 14767: 2000, RA:2021	0.314	mS/cm
3	Bulk density	USDA:1954 (Page-121), RA: 2014	1.32	gm/c.c
4	Chloride (as CI)	USDA:1954 Method 13 (Page-98), RA: 2010	108.19	mg/kg
5	Exchangeable Calcium (as Ca)	Lab SOP No. VTL/STP/03: 2022, STP-06	338.71	mg/kg
6	Sodium (as Na)	USEPA:3050 B:1996	165.07	mg/kg
7	Potassium (as K)	USEPA 3050 B: 1996	281.71	kg/hec
8	Organic Matter	IS 2720 (P-22) 1972, RA:2020	0.57	%
9 .	Exchangeable Magnesium (as Mg)	Lab SOP No. VTL/STP/03: 2022, STP-06	181.71	mg/kg
10	Available Nitrogen (N)	IS :14684,1999 RA: 2019	264,71	kg/ha
11	Available Phosphorus (as P)	Lab SOP No. VTL/STP/03: 2022, STP-10	42.64	kg/ha
12	Zinc (as Zn)	USEPA 3050 B: 1996	37.17	mg/kg
13	Manganese (as Mn)	USEPA 3050 B: 1996	46.17	mg/kg
14	Total Lead (as Pb)	USEPA 3050 B: 1996	5.19	mg/kg
15	Total Cadmium (as Cd)	USEPA 3050 B:1996	3.65	mg/kg
16	Copper (as Cu)	USEPA 3050 B: 1996	14.01	mg/kg

End of Report







RK Yadav Lab Incharge

Authorized Signatory



Approved & Certified EPA 1986 Recognised, ISO:9001 and OHSAS:45001 Certified

Page No. 1/1

Vibrant Techno Lab Pvt. Ltd.

SC-40, 3rd Floor, Narayan Vihar S, Ajmer Road, Jaipur Raj, 302020

9929108691, 9810205356, 8005707098, 9549956601

2 0141-2954638

bd@vibranttechnolab.com





Sample Number: VTL/S0/03

M/s ADANI POWER LIMITED

Village- Raikheda, Block- Tilda Raipur 493225

Chhattisgarh

Name & Address of the Party

Sample Description

: SOIL

Sampling Location Sample Collected By : Mura Village : VTL Team

Parameter Required

: As per work order

Method of sampling

: IS 2720

Report No.

: VTL/\$0/2310030004/B

Format No

7.8 F-01

Party Reference No

Report Date

: 07/10/2023

Period of Analysis

: 03/10/2023-07/10/2023

Receipt Date

: 03/10/2023

Sampling Date

: 27/09/2023

Sampling Type

Sample Quantity

: Composite : 2 Kg.

Packing Status

: Temporary Sealed

Coordinates

: NA

			-	
S.No.	Parameters	Test Method	Results	Units
1	Colour	USDA:1954-Reaffirmed, 2010	Reddish - Brown	-
2	Water holding capacity	USDA:1954-Reaffirmed, 2010	35.01	%
3 .	Total Chromium (as Cr)	USEPA 3050 B:1996	3.92	mg/kg
4	Soil Texture	IS:2720 (P-4), RA:2006	Sandy Loam	

*BLQ=Below Limit of Quantification,**LOQ=Limit of Quantification

End of Report







RK Yadav Lab Incharge

Authorized Signatory

Approved & Certified EPA 1986 Recognised, ISO:9001 and OHSAS:45001 Certified

2 0141-2954638

bd⊚vibranttechnolab.com

Page No. 1/1

www.vibranttechnolab.com

Vibrant Techno Lab Pvt. Ltd.

9 SC-40, 3rd Floor, Narayan Vihar S, Ajmer Road, Jaipur Raj. 302020

9929108691, 9810205356, 8005707098, 9549956601







Sample Number: VTL/S0/04

M/s ADANI POWER LIMITED

Village- Raikheda, Block- Tilda Raipur 493225

Chhattisgarh

Name & Address of the Party

Sample Description

: SOIL

Sampling Location

: Near Field Hostel

: As per work order

Sample Collected By Parameter Required

: VTL Team

Method of sampling

: IS 2720

ULR No.

: TC112272300000005F

Report No.

: VTL/S0/2310030005/A

Format No

Report Date

7.8 F-01

Party Reference No :

; 07/10/2023

Period of Analysis

: 03/10/2023-07/10/2023

Receipt Date

: 03/10/2023

Sampling Date

: 28/09/2023

Sampling Type

: Composite

Sample Quantity

: 2 Kg.

Packing Status

: Temporary Sealed

Coordinates

: NA

S.No.	Parameters	Test Method	Results	Units
1	рН	IS : 2720 (P- 26): 1987, RA: 2021	7.41	
2	Electrical Conductivity	IS 14767: 2000, RA:2021	0.281	mS/cm
3	Bulk density	USDA:1954 (Page-121), RA: 2014	1.34	gm/c.c.
4	Chloride (as CI)	USDA:1954 Method 13 (Page-98), RA: 2010	92.61	mg/kg
5	Exchangeable Calcium (as Ca)	Lab SOP No. VTL/STP/03: 2022, STP-06	301.71	mg/kg
6	Sodium (as Na)	USEPA:3050 B:1996	133.07	mg/kg
7	Potassium (as K)	USEPA 3050 B: 1996	226.09	kg/hec.
8	Organic Matter	IS 2720 (P-22) 1972, RA:2020	0.65	%
9	Exchangeable Magnesium (as Mg)	Lab SOP No. VTL/STP/03: 2022, STP-06	141.08	mg/kg
10	Available Nitrogen (N)	IS :14684,1999 RA: 2019	241.07	kg/ha
11	Available Phosphorus (as P)	Lab SOP No. VTL/STP/03: 2022, STP-10	34.07	kg/ha
12	Zinc (as Zn)	USEPA 3050 B: 1996	23.07	mg/kg
13	Manganese (as Mn)	USEPA 3050 B: 1996	35.52	mg/kg
14	Total Lead (as Pb)	USEPA 3050 B: 1996	4.37	mg/kg
15	Total Cadmium (as Cd)	USEPA 3050 B:1996	2.62	mg/kg
16	Copper (as Cu)	USEPA 3050 B: 1996	11.03	mg/kg

*BLQ=Below Limit of Quantification, **LOQ=Limit of Quantification

End of Report







RK Yadav Lab Incharge **Authorized Signatory**



Approved & Certified EPA 1986 Recognised, ISO:9001 and OHSAS:45001 Certified

Page No. 1/1

Vibrant Techno Lab Pvt. Ltd.

SC-40, 3rd Floor, Narayan Viher S, Ajmer Road, Jaipur Raj. 302020

9929108691, 9810205356, 8005707098, 9549956601

2 0141-2954638

bd@vibranttechnolab.com



Sample Number:

VTU/S0/04

M/s ADANI POWER LIMITED

Village- Raikheda, Block- Tilda Raipur 493225

Chhattisgarh

Name & Address of the Party

Sample Description

: SOIL

Sampling Location

: Near Field Hostel

Sample Collected By

Parameter Required

: VTL Team : As per work order

Method of sampling

: IS 2720

Report No.

: VTL/S0/2310030005/B

Format No

: 7.8 F-01

Party Reference No

Report Date

: 07/10/2023

Period of Analysis

: 03/10/2023-07/10/2023

Receipt Date

: 03/10/2023

Sampling Date

: 28/09/2023

Sampling Type

: Composite

Sample Quantity

: 2 Kg.

Packing Status

: Temporary Sealed

Coordinates

: NA

S.No.	Parameters	Test Method	Results	Units
1	Colour	USDA:1954-Reaffirmed, 2010	Reddish - Brown	-
2	Water holding capacity	USDA:1954-Reaffirmed, 2010	37.07	%
3	Total Chromium (as Cr)	USEPA 3050 B:1996	2.61	mg/kg
4	Soil Texture	IS:2720 (P-4), RA:2006	Sandy Loam	-

*BLQ=Below Limit of Quantification,**LOQ=Limit of Quantification

End of Report







RK Yadav Lab Incharge Authorized Signatory

Page No. 1/1

Approved & Certified EPA 1986 Recognised, ISO:9001 and OHSAS:4S001 Certified

Vibrant Techno Lab Pvt. Ltd.

SC-40, 3rd Floor, Narayan Vihar S, Ajmer Road, Jaipur Raj. 302020

9929108691, 9810205356, 8005707098, 9549956601

2 0141-2954638

M bd@vibranttechnolab.com







Sample Number:

VTL/WW/01

M/s ADAN! POWER LIMITED

Village- Raikheda, Block- Tılda Raıpur 493225

Chhattisgarh

Name & Address of the Party

Sample Description : Waste Water Sampling Location : STP Outlet

Sample Collected By : VTL Team

: NA Coordinates

ULR No.

: TC1122723000000211F

: VTL/WW/2309270001/A Report No.

: 7.8 F-01 Format No

Party Reference No.

Report Date : 03/10/2023

Period of Analysis : 27/09/2023-03/10/2023

: 27/09/2023 Receipt Date Sampling Date : 23/09/2023

Parameter Required : As per work order

S.No.	Test Parameters	Test Method	Result	Unit	Limits
1	рН	IS 3025 (P-11): 2022	7.81	-	5.5 to 9.0
2	Total Suspended Solids (TSS)	IS: 3025 (P-17): 2022	15.90	mg/l	100
3	Oil & Grease	IS:3025 (P-39). 2021	*BLQ(**LOQ-4.0)	mg/l	10
	Biochemical Oxygen Demand (BOD) (3 days @ 27°C)	IS: 3025 (P-44): 1993, RA: 2019	15.00	mg/l	30
5	Chemical oxygen Demand (COD)	IS: 3025 (P-58): 2006 RA: 2017	62.51	mg/l	250

*BLQ-Below Limit OF Quantification, **LOQ- Limit Of Detection

End of Report***







RK Yadav Lab Incharge **Authorized Signatory**



Page No. 1/1

Approved & Certified PPA 1986 Recognised, ISO:9001 and OHSAS:45001 Certified



- 9 SC-40, 3rd Floor, Narayan Vihat S, Ajmer Road, Jalpur Raj. 302020
- 9929108691, 9810205356, 8005707098, 9549956601

2 0141-2954638









Unit

· Sample Number : VTL/WW/02

Sample Description

Sampling Location

Preservation

Sample Collected By

Method of sampling

Name & Address of the Party : M/s ADANI POWER LIMITED

Village- Raikheda, Block- Tilda Raipur 493225

Chhattisgarh

: Waste Water

: STP Inlet

: VTL Team

: Refrigerated

ULR No.

: TC1122723000000212F

Report No.

: VTL/WW/2309270002/A

Format No

: 7.8 F-01 Party Reference No :

Report Date

: 03/10/2023

Period of Analysis

: 27/09/2023-03/10/2023

Receipt Date

; 27/09/2023

Sampling Date

: 23/09/2023

Sampling Type

: Grab

Sample Quantity

: 2 Ltr : NA

Metho	od of sampling : IS 3025		Coordinates : NA
S.No.	Test Parameters	Test Method	Result
1	pH	IS 3025 (P-11) 2022	7,35
2	Total Suspended Solids (TSS)	IS 3025 (P-17) 2022	182 65
3	Oil & Grease	IS 3025 (P-39) 2021	27 50

2	Total Suspended Solids (TSS)	IS 3025 (P-17) 2022	182.65	mg/l
3	Oil & Grease	IS 3025 (P-39) 2021	27.59	mg/l
4	Biochemical Oxygen Demand (BOD) (3 days @ 27°C)	IS: 3025 (P-44): 1993, RA: 2019	60.24	mg/l
5	Chemical oxygen Demand (CCD)	iS: 3025 (P-58): 2006 RA: 2017	256 85	mg/ī

*BLQ-Below Limit OF Quantification, **LOQ- Limit Of Detection

End of Report







RK Yadav Lab Incharge Authorized Signatory



Approved & Certified EPA 1986 Recognised, ISO:9001 and OHSAS:45001 Certified

Page No. 17

Vibrant Techno Lab Pvt. Ltd.

9 SC-40, 3rd Floor, Narayan Vihar S, Ajmer Road, Jaipur Raj. 302020

9929108691, 9810205356, 8005707098, 9549956601

2 0141-2954638

bd@vibranttechnolab.com







Sample Number : VTLWW/02

Sample Description

Sampling Location

Sample Collected By

Method of sampling

Preservation

Name & Address of the Party : M/s ADANI POWER LIMITED

Chhattisgarh

: Waste Water

: ETP Inlet

: VTL Team

: Refrigerated

Village- Raikheda, Block- Tilda Raipur 493225

Party Reference No

ULR No.

Report No.

Format No

Report Date : 03/10/2023

Period of Analysis : 27/09/2023-03/10/2023

: TC1122723000000213F

; VTL/WW/2309270003/A

Receipt Date

: 27/09/2023

: 7.8 F-01

Sampling Date

: 23/09/2023

Sampling Type

: Grab

Sample Quantity

: 2 Ltr

	d of sampling : S 3025	Coc	ordinates : NA	
S.No.	Test Parameters	Test Method	Result	Unit
1	pH	IS: 3025 (P-11): 2022	7.34	
2	Total Suspended Solids (TSS)	IS: 3025 (P-17): 2022	151.23	mg/l
3	Oil & Grease	IS 3025 (P-39): 2021	*BLQ(**LOQ-4.0)	mg/l
	Biochemical Oxygen Demand (BOD) (3 days @ 27°C)	IS 3025 (P-44): 1993, RA 2019	44.56	mg/l
5	Chemical oxygen Demand (COD)	IS 3025 (P-58) : 2006 RA: 2017	241.56	mg/l

*BLQ-Below Limit OF Quantification, **LOQ- Limit Of Detection

""End of Report""







RK Yadav Lab Incharge **Authorized Signstory**



Approved & Cortified EPA 1986 Recognised, ISO:9001 and OHSAS:45001 Certified

Page No. 171

Vibrant Techno Lab Pvt. Ltd.

9 SC-40, 3rd Floor, Narayan Vihar S, Ajmer Road, Jaipur Raj. 302020

9929108691, 9810205356, 8005707098, 9549956601

2 0141-2954638

bd@vibranttechnolab.com







Sample Number: VTL/WW/03

M/s ADANI POWER LIMITED

Village- Raikheda, Block- Tilda Raipur 493225

Thugo running

Chhattisgarh

Name & Address of the Party

Sample Description : Waste Water
Sampling Location : ETP Outlet
Sample Collected By : VTL Team

Coordinates : NA

ULR No. : TC1122723000000214F

Report No. ; VTL/WW/2309270004/A

Format No : 7 8 F-01
Party Reference No :

Report Date : 03/10/2023

Period of Analysis : 27/09/2023-03/10/2023

Receipt Date : 27/09/2023
Sampling Date : 23/09/2023
Parameter Required : As per work order

Unit Limits

S.No.	Test Parameters	Test Method	Result	Unit	Limits
1	рН	IS: 3025 (P-11) 2022	8 26		5.5 to 9 0
2	Total Suspended Solids (TSS)	IS 3025 (P-17) 2022	26.56	mg/l	100
3	Oil & Grease	1S:3025 (P-39): 2021	*BLQ(**LOO-4 0)	mg/l	10
4	Biochemical Oxygen Demand (BOD) (3 days @ 27°C)	IS: 3025 (P-44): 1993, RA: 2019	20.50	mg/l	30
5	Chemical oxygen Demand (COD)	IS: 3025 (P-58): 2006 RA: 2017	92.56	mg/l	250

*BLQ-Below Limit OF Quantification, **LOQ- Limit Of Detection

End of Report







RK Yadav Lab Incharge Authorized Signatory



Page No. 1/1

Approved & Cofffied PPA 1986 Recognised, ISO:9001 and OHSAS:45001 Certified



9 SC-40, 3rd Floor, Narayan Vihar S, Ajmer Road, Jaipur Raj. 302020

9929108691, 9810205356, 8005707098, 9549956601

2 0141-2954638

■ bd@vibranttechnolab.com





VTLWW/04 Sample Number:

ULR No.

: TC1122723000000215F

M/s ADAN! POWER LIMITED

: VTL/WW/2309270005/A Report No.

Village- Raikheda, Block- Tilda Raipur 493225

7.8 F-01 Format No

Party Reference No

: 03/10/2023

Name & Address of the Party

Report Date

: 27/09/2023-03/10/2023

Sample Description

: Waste Water

Chhattisgarh

Period of Analysis Receipt Date Sampling Date

: 27/09/2023

Sampling Location Sample Collected By : Cooling Tower Blow Down Inlet Unit-I

: VTL Team

: 23/09/2023

Coordinates

: NA

Parameter Required : As per work order

S.No.	Test Parameters	Test Method	Result	Unit	Limits
1	Chromium (as Cr)	APHA 23rd Edition 3113 B, 2017	*BLQ(**LOQ-0.1)	mg/l	0.2
2	Zinc (as Zn)	APHA 23rd Edition-3030D, 3113 B, 2017	*BLQ(**LOQ-0.2)	mg/l	1.0
3	Residual Free Chlorine	IS: 3025 (P-26):2021	0.41	mg/l	0.5

*BLQ-Below Limit OF Quantification, **LOQ- Limit Of Detection

End of Report







RK Yadav Lab Incharge **Authorized Signatory**



Approved & Certified EPA 1986 Recognised, ISO:9001 and OHSAS:45001 Certified

Page No. 1/1

Vibrant Techno Lab Pvt. Ltd.

9 SC-40, 3rd Floor, Narayan Vihar S, Ajmer Road, Jaipur Raj. 302020

9929108691, 9810205356, 8005707098, 9549956601

2 0141-2954638

bd⊚vibrenttechnolab.com



VTLWW/04 Sample Number:

M/s ADANI POWER LIMITED

Village- Raikheda, Block- Tilda Raipur 493225

Chhattisgarh

Name & Address of the Party

Sample Description : Waste Water

Sampling Location

: Cooling Tower Blow Down Inlet Unit-I

Sample Collected By

: VTL Team

Coordinates

: NA

: VTL/WW/2309270005/B Report No.

: 7.8 F-01 Format No

Party Reference No.

Report Date : 03/10/2023

Period of Analysis : 27/09/2023-03/10/2023

Receipt Date : 27/09/2023 Sampling Date : 23/09/2023

Parameter Required

: As per work order

S.No.	Test Parameters	Test Method	Result	Unit	Limits
1	Phosphate (as PO4)	IS-3025 (P-31):1988, (stannous Chloride Method) Sec.3 RA: 2022	*BLQ(**LOQ-0.2)	mg/l	5.0

*BLQ-Below Limit OF Quantification, **LOQ- Limit Of Detection

End of Report









RK Yadav Lab Incharge

Authorized Signatory

Page No 1/1

Approved & Certified EPA 1986 Recognised, ISO:9001 and OHSAS:45001 Certified

Vibrant Techno Lab Pvt. Ltd.

O SC-40, 3rd Floor, Narayan Vihar S, Ajmer Road, Jaipur Raj. 302020

9929108691, 9810205356, 8005707098, 9549956601

2 0141-2954638

■ bd@vibranttechnolab.com





VTLWW/05

M/s ADANI POWER LIMITED

Village- Raikheda, Block- Tilda Raipur 493225

Chhattisgarh

Name & Address of the Party

Sample Description : Waste Water

Sampling Location Sample Collected By : Cooling Tower Blow Down Inlet Unit-II

Coordinates

: NA

: VTL Team

ULR No.

: TC1122723000000216F

Report No.

: VTL/WW/2309270006/A

Format No Party Reference No

Report Date

: 03/10/2023

: 7.8 F-01

Period of Analysis

: 27/09/2023-03/10/2023

Receipt Date

: 27/09/2023

Sampling Date

: 23/09/2023

Parameter Required

: As per work order

S.No.	Test Parameters	Test Method	Result	Unit	Limits
1	Chromium (as Cr)	APHA 23rd Edition 3113 B, 2017	*BLQ(**LOQ-0.1)	mg/l	0.2
2	Zinc (as Zn)	APHA 23rd Edition-3030D, 3113 B, 2017	*BLQ(**LQQ 0.2)	mg/l	1.0
3	Residual Free Chlorine	IS: 3025 (P-26) 2021	0.42	mg/l	0.5

*BLQ-Below Limit OF Quantification, **LOQ- Limit Of Detection

End of Report









RK Yadav Lab Incharge **Authorized Signator**



Page No. 1/1

Approved & Certified EPA 1986 Recognised, ISO:9001 and OHSAS:45001 Certified

Vibrant Techno Lab Pvt. Ltd.

SC-40, 3rd Floor, Narayan Vihar S, Ajmer Road, Jaipur Raj. 302020

9929108691, 9810205356, 8005707098, 9549956601

3 0141-2954638

■ bd@vibranttechnolab.com



VTLWW/05 Sample Number:

M/s ADANI POWER LIMITED

Village- Raikheda, Block- Tilda Raipur 493225

Chhattisgarh

Name & Address of the Party

Sample Description

: Waste Water : Cooling Tower Blow Down Inlet Unit-II Sampling Location

Sample Collected By

: NA

: VTL Team

: VTLWW/2309270006/B Report No.

7.8 F-01 Format No

Party Reference No.

: 03/10/2023 Report Date

: 27/09/2023-03/10/2023 Period of Analysis

Receipt Date : 27/09/2023 Sampling Date : 23/09/2023

Parameter Required : As per work order

S.No.	Test Parameters	Test Method	Result	Unit	Limits
1	Phosphate (as PO4)	IS:3025 (P-31):1988, (stannous Chloride Method) Sec.3 RA: 2022	*BLQ(**LOQ-0.2)	mg/l	5

*BLQ-Below Limit OF Quantification, **LOQ- Limit Of Detection

End of Report









RK Yadav Lab incharge **Authorized Signatory**

(Approved & Certified) EPA 1986 Recognised, ISO:9001 and OHSAS:45001 Certified

Vibrant Techno Lab Pvt. Ltd.

SC-40, 3rd Floor, Narayan Vihar S, Ajmer Road, Jaipur Raj. 302020

9929108691, 9810205356, 8005707098, 9549956601

2 0141-2954638

≥ bd@vibranttechnolab.com

aww.vibranttechnolab.com

Page No. 1/1







Sample Number: VTL/WW/06

Name & Address of the Party

Sample Description

Sampling Location

ULR No.

: TC1122723000000217F

Report No.

: VTL/WW/2309270007/A

M/s ADANI POWER LIMITED

Village- Raikheda, Block- Tilda Ralpur 493225

: Cooling Tower Blow Down Outlet Unit-I

Format No

Party Reference No

Report Date

: 03/10/2023

7.8 F-01

Period of Analysis

: 27/09/2023-03/10/2023

Receipt Date

: 27/09/2023

Sampling Date

: 21/09/2023

Dampining Date

: 23/09/2023

Parameter Required

: As per work order

Sample Collected By

: NA

Chhattisgarh

: Waste Water

: VTL Team

S.No.	Test Parameters	Test Method	Result	Unit	Limits
1	Chromium (as Cr)	APHA 23rd Edition 3113 B, 2017	*BLQ(**LQQ-0.1)	mg/l	0.2
2	Zinc (as Zn)	APHA 23rd Edition-3030D, 3113 B, 2017	*BLQ(**LOQ-0.2)	mg/l	1.0
3	Residual Free Chlorine	IS: 3025 (P-26) 2021	0.19	mg/l	0.5

*BLQ-Below Limit OF Quantification, **LOQ-Limit Of Detection

End of Report







RK Yadav Lab Incharge Authorized Signatory



Page No. 171

Approved & Certified EPA 1986 Recognised, ISO:9001 and OHSAS:45001 Certified

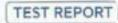
Vibrant Techno Lab Pvt. Ltd.

SC-40, 3rd Floor, Narayan Vihar S, Ajmer Road, Jaipur Raj. 302020

9929108691, 9810205356, 8005707098, 9549956601

3 0141-2954638

M bd@vibranttechnolab.com





VTL/WW/06 Sample Number :

M/s ADANI POWER LIMITED

Village- Ralkheda, Block- Tilda Raipur 493225

Chhattisgarh

Name & Address of the Party

Sample Description

: Waste Water

Sampling Location : Cooling Tower Blow Down Outlet Unit-I

: VTL Team Sample Collected By

Coordinates : NA

: VTL/WW/2309270007/B Report No.

: 7.8 F-01 Format No

Party Reference No.

Report Date : 03/10/2023

Period of Analysis : 27/09/2023-03/10/2023

Receipt Date ; 27/09/2023 Sampling Date : 23/09/2023

Parameter Required : As per work order

S.No.	Test Parameters	Test Method	Result	Unit	Limita
1	Phosphate (as PO4)	IS:3025 (P-31):1988, (stannous	*BLQ(**LOQ-0.2)	mg/l	5.0
		Chloride Method) Sec.3 RA: 2022			

*BLQ-Below Limit OF Quantification, **LOQ- Limit Of Detection

End of Report









RK Yadav Lab Incharge **Authorized Signatory**

Page Not 1/1

Approved & Certified EPA 1986 Recognised, ISO:9001 and OHSAS:45001 Certified

Vibrant Techno Lab Pvt. Ltd.

9 SC-40, 3rd Floor, Narayan Vihar S, Ajmer Road, Jaipur Raj. 302020

9929108691, 9810205356, 8005707098, 9549956601

2 0141-2954638

B bd@vibranttechnolab.com







Sample Number : VTL/WW/07

M/s ADANI POWER LIMITED

Village- Raikheda, Block- Tilda Raipur 493225

Chhattisgarh

Name & Address of the Party

Sample Description : Waste Water

Sampling Location : Cooling Tower Blow Down Outlet Unit-II

Sample Collected By : VTL Team ULR No. : TC1122723000000218F

Report No. : VTLWW/2309270000/A

7.8 F-01 Format No Party Reference No

Report Date : 03/10/2023

Period of Analysis : 27/09/2023-03/10/2023

Receipt Date : 27/09/2023 Sampling Date ; 23/09/2023 Parameter Required : As per work order

Coord	inates - NA				
S.No.	Test Parameters Test Method		Result	Unit	Limits
1	Chromium (as Cr)	APHA 23rd Edition 3113 B, 2017	*BLQ(**LQQ-0 1)	mg/l	0.2
2	Zinc (as Zn)	APHA 23rd Edition-3030D, 3113 B, 2017	*BLQ(**LOQ-0.2)	mg/l	1.0
3	Residual Free Chlorine	IS: 3025 (P-26):2021	0.26	mg/l	0.5

^{*}BLQ-Below Limit OF Quantification, **LOQ- Limit Of Detection

End of Report









RK Yadav Lab incharge **Authorized Signatory**



Approved & Cartified EPA 1986 Recognised, ISO:9001 and OHSAS:45001 Certified

Page No. 1/1

Vibrant Techno Lab Pvt. Ltd.

9 SC-40, 3rd Floor, Narayan Vihar S, Ajmer Road, Jaipur Raj. 302020

9929108691, 9810205356, 8005707098, 9549956601

2 0141-2954638

bd@vibranttechnolab.com





Sample Number: VTLWW/07

M/s ADANI POWER LIMITED

Village- Raikheda, Block- Tilda Raipur 493225

Chhattisgarh

Name & Address of the Party ;

Sample Description : Waste Water

Sampling Location : Cooling Tower Blow Down Outlet Unit-II

Sample Collected By : VTL Team

Coordinates : NA Report No. ; VTL/WW/2309270008/B

Format No 7.8 F-01

Party Reference No.

Report Date : 03/10/2023

Period of Analysis : 27/09/2023-03/10/2023

Receipt Date : 27/09/2023 Sampling Date : 23/09/2023

Parameter Required : As per work order

S.No.	Test Parameters	Test Method	Result	Unit	Limits
1	Phosphate (as PO4)	IS:3025 (P-31):1988, (stannous Chloride Method) Sec.3 RA: 2022	*BLQ(**LOQ-0.2)	mg/l	5.0

*BLQ-Below Limit OF Quantification, **LOQ- Limit Of Detection

End of Report









RK Yadav Lab Incharge

Authorized Signatory

Page No. T/1

Approved & Certified EPA 1986 Recognised, ISO:9001 and OHSAS:45001 Certified

Vibrant Techno Lab Pvt. Ltd.

SC-40, 3rd Floor, Narayan Vihar S, Ajmer Road, Jaipur Raj. 302020

9929108691, 9810205356, 8005707098, 9549956601

3 0141-2954638





VTL/WW/01

M/s ADANI POWER LIMITED

Village- Raikheda, Block- Tilda Raipur 493225

Chhattisgarh

Name & Address of the Party

Sample Description : Waste Water

Sampling Location : Cooling Water Condenset Inlet unit -I

Sample Collected By : VTL Team : NA Coordinates

ULR No. : TC1122723000000219F : VTLWW/2310030001/A Report No.

Format No : 7.8 F-01

Party Reference No

Report Date : 07/10/2023

Period of Analysis : 03/10/2023-07/10/2023

: 03/10/2023 Receipt Date Sampling Date : 27/09/2023

Parameter Required : As per work order

S.No.	Test Parameters	Test Method	Result	Unit	Limits	
1	рН	IS: 3025 (P-11): 2022	7.52		6 5 to 8.5	
2	Temperature	IS: 3025 (P-9): 1984, RA 2017	25.4	°C	Shall not exceed 5°C above the receiving water temperature	
3	Residual Free Chlorine	IS: 3025 (P-26):2021	*BLQ(**LOQ-0.2)	mg/l	0.5	

*BLQ-Below Limit OF Quantification, **LOQ- Limit Of Detection

End of Report









RK Yadav Lab Incharge Authorized Signator



Page No. 1/

(Approved & Certified) EPA 1986 Recognised, ISO:9001 and OHSAS:45001 Certified

Vibrant Techno Lab Pvt. Ltd.

SC-40, 3rd Floor, Narayan Vihar S, Ajmer Road, Jaipur Raj. 302020

9929108691, 9810205356, 8005707098, 9549956601

2 0141-2954638







ULR No. : TC1122723000000220F

: VTL/WW/2310030002/A Report No.

7.8 F-01 Format No

Party Reference No

Report Date : 07/10/2023

Period of Analysis : 03/10/2023-07/10/2023 Receipt Date : 03/10/2023

Sampling Date : 27/09/2023 Parameter Required : As per work order

VTLWW/02

M/s ADANI POWER LIMITED

Village- Raikheda, Block- Tilda Raipur 493225 Chhallisgarh

Name & Address of the Party

Sample Description : Waste Water

Sampling Location : Cooling Water Condenset Outlet unit -I

Sample Collected By : VTL Team

Coordinates

S.No.	Test Parameters	Test Method	Result	Unit	Limits
1	рН	IS: 3025 (P-11): 2022	7.78	-	6.5 to 8.5
2	Temperature	perature IS: 3025 (P-9): 1984, RA 2017		*C	Shall not exceed 5°C above the receiving water temperature
3	Residual Free Chlorine	IS: 3025 (P-26):2021	*BLQ(**LOQ-0.2)	mg/l	0.5

"BLQ-Below Limit OF Quantification, ""LOQ- Limit Of Detection

End of Report









RK Yadav Lab Incharge Authorized Signator



Page No. 1/1

Approved & Certified EPA 1986 Recognised, ISO:9001 and OHSAS:45001 Certified

SC-40, 3rd Floor, Narayan Vihar S, Ajmer Road, Jaipur Raj. 302020

9929108691, 9810205356, 8005707098, 9549956601

2 0141-2954638







Sample Number:

VTLWW/03

M/s ADANI POWER LIMITED

Village- Raikheda, Block- Tilda Raipur 493225

Chhattisgarh

Name & Address of the Party

Sample Description : Waste Water

Sampling Location Sample Collected By

: Cooling Water Condenset Inlet unit -II

: VTL Team

Coordinates

: NA

ULR No.

: TC1122723000000221F

Report No.

: VTL/WW/2310030003/A

Format No

Party Reference No

Report Date

: 07/10/2023

: 7.8 F-01

Period of Analysis

: 03/10/2023-07/10/2023

Receipt Date

: 03/10/2023

Sampling Date

: 27/09/2023

Parameter Required

: As per work order

S.No.	Test Parameters	Test Method	Result	Unit	Limits
1	рН	IS 3025 (P-11): 2022	7.69		6.5 to 8.5
2	Temperature	IS: 3025 (P-9): 1984, RA 2017	25.4	°C	Shall not exceed 5°C above the receiving water temperature
3	Residual Free Chlorine	IS: 3025 (P-26):2021	*BLQ(**LOQ-0.2)	mg/l	0.5

End of Report









RK Yadav Lab Incharge Authorized Signatory



Page No. 1/1

Approved & Certified EPA 1986 Recognised, ISO:9001 and OHSAS:45001 Certified



SC-40, 3rd Floor, Narayan Vihar S, Ajmer Road, Jaipur Raj. 302020

9929108691, 9810205356, 8005707098, 9549956601

3 0141-2954638







VTL/WW/04

M/s ADANI POWER LIMITED

Village- Raikheda, Block- Tilda Raipur 493225

Chhattisgarh

Name & Address of the Party

Sample Description : Waste Water

Sampling Location : Cooling Water Condenset Outlet unit -II

Sample Collected By : VTL Team Coordinates : NA

ULR No. : TC1122723000000222F : VTLWW/2310030004/A Report No.

Format No . 7.8 F-01

Party Reference No

Report Date : 07/10/2023

Period of Analysis : 03/10/2023-07/10/2023

Receipt Date : 03/10/2023 Sampling Date : 27/09/2023

Parameter Required : As per work order

S.No.	Test Parameters	Test Method	Result	Unit	Limits
1	рН	IS: 3025 (P-11): 2022	7 63	-	6.5 to 8.5
1 pH 2 Temperature		erature IS: 3026 (P-9): 1984, RA 2017		°C	Shall not exceed 5°C above the receiving water temperature
3	Residual Free Chlorine	IS: 3025 (P-26):2021	*BLQ(**LOQ-0.2)	mg/l	0.5

*BLQ-Below Limit OF Quantification, **LOQ-Limit Of Detection

End of Report









RK Yadav Lab Incharge **Authorized Signatory**



Page No. 1/15

Approved & Certified EPA 1986 Recognised, ISO:9001 and OHSAS:45001 Certified

SC 40, 3rd Floor, Narayan Vihar S, Ajmer Road, Jaipur Raj. 302020

9929108691, 9810205386, 8008707098, 9549956601

2 0141-2954638

bd⊚vibranttechnolab.com

2nd Quarterly Environmental Monitoring Report

Chapter-5 CONCLUSION

M/s Adani Power Limited., authorities have been taken successful steps in controlling environmental pollution in and around the project. This fact is clear from analytical results of different environmental parameters. A brief conclusion is as follows:

S.No.	Environmental Parameters	Conclusion					
1.	Air Environment	After analysis of the samples from seven different					
		locations it is observed that both the individuals and					
		average concentration of air pollutants in respect of SO_2 ,					
		NO ₂ , PM ₁₀ , PM _{2.5} , CO and Mercury are well within the					
		prescribed limits of NAAQM standards. People of					
		township and of surrounding villages do not have any					
		problems regarding the air quality and have no					
		grievances because of Thermal Power Plant activities.					
2.	Noise Environment	The observations taken at 8 different locations during day					
		and night time shows that the noise level is well within					
		prescribed limits of CPCB. Hence there is no possibility					
		of any adverse effect of noise generated due to Thermal					
		Power Plant activities on peoples of Surrounding areas.					
3.	Water Environment	The analytical result of the samples from the ground					
		water of villages, surface water from river, and domestic					
		& industrial effluent after treatment shows that the					
		concentrations of different water parameters are well					
		within prescribed limits and will not cause any adverse					
		impact on human health and on surrounding area. People					
		of surrounding areas express satisfaction about the water					
		quality of that area.					

All the above details show that Thermal Power Plant of M/s Adani Power Limited is not causing any adverse impact on the human health and ecological balance.

Rainwater Harvesting Ponds at APL, Raipur Site

Annexure - III





HYDROGEOLOGICAL INVESTIGATION REPORT

IN AND AROUND RAIKHEDA VILLAGE,
BLOCK- TILDA
DISTRICT - RAIPUR (C.G.)

M/S RAIPUR ENERGEN LIMITED



PREPARED BY

ENVIBA ENVIRONMENTAL SERVICES

EW-19, INDRAPRASTHA COLONY, RAIPURA, RAIPUR, CHHATTISGARH

Ph-09617160900 (M), 09711718234 (M)

 ${\bf Email: enviba. enviro@gmail. com}$

CONTENTS

SR.NO.	PARTICULARS	PAGE NO.
1.	INTRODUCTION	2
2.	GENERAL DESCRIPTION OF THE AREA	5
3.	GEOLOGY	21
4.	HYDROGEOLOGY	26
5.	ANALYSIS OF WATER LEVELS	38
6.	SURFACE GEOPHYSICAL SURVEY	60
7.	GROUND WATER RESOURCES	76
8.	ARTIFICIAL RECHARGE AND RAIN WATER HARVESTING	79
9.	GROUND WATER QUALITY	89
10.	IMPACT ASSESSMENT OF THE STUDY AREA	99
11.	CONCLUSION	98

1. INTRODUCTION

Adani Power Limited (APL), India's largest private sector thermal power producer, announced the completion of acquisition of Raipur Energen Limited, which owns and operates a 1,370 MW (2 X 685 MW) Supercritical power plant at Raikheda village, in Raipur District of Chhattisgarh.

The Raikheda power plant, which utilizes Boiler and Turbine Generator equipment supplied by Doosan Heavy Industries, S. Korea, is situated close to the coal bearing areas of Chhattisgarh. The addition of 1,370 MW capacity, along with the recently concluded acquisition of the 600 MW Korba West Power Co. Ltd., solidifies APL's position as India's largest private sector thermal power producer, with aggregate operating capacities of 12,450 MW and gives it a strong presence in India's leading power generating as well as power consuming regions.

With these developments, APL is now uniquely poised to contribute to the forthcoming growth phase of India's electricity sector, driven by a robust economic growth, as well as an increase in the market size led by reforms under the Government's ambitious "Power For All" vision. APL now has a healthy mix of open capacities as well as capacities tied up in long term PPAs, which provide it long term visibility while allowing it to tap into real growth opportunities. The Adani Group, with its established Pit-to-Plug presence, is confident of leveraging its strengths to achieve its long term goals, and contributing significantly to nation building.

This pre-eminent position of APL will be further consolidated upon completion of the 1,600 MW (2 X 800 MW) Ultra-supercritical power project, which is being constructed in Godda District of Jharkhand for supply of power to Bangladesh, and take the aggregate generation capacity to 14,050 MW.

About The Adani Group

Adani Power (APL), a part of the diversified Adani Group, is the largest private thermal power producer in India. The company has an installed thermal power capacity of 12,450 MW spread across four power plants in Gujarat, Maharashtra, Karnataka and Rajasthan. With the help of a world-class team of experts in every field of power, Adani Power is on course to achieve its growth potential. The company is harnessing technology and innovation to transform India into a power-surplus nation, and provide quality and affordable electricity for all.

1.1 OBJECTIVE AND SCOPE OF WORK

1.1.1 Objective and Scope

The broad objective of the present study is to establish the hydrogeological environment of the project area and study the impact on ground water and suggest strategies for mitigation.

The scope of work includes following points

- Conducting comprehensive hydrogeological studies, pumping test, chemical analysis of ground and surface water samples from the buffer zone of 10 km radius and particularly downstream side of ash dyke and its impact on the water regime for REL, TPP 2 X 685 NW,Raikheda, Block-Tilda, District-Raipur, Raipur Energen Limited.
- 2. Survey and hydrological data collection of 30 key wells of 10km radius are from the boundary of plant (buffer zone) of existing open wells/bore wells/piezometers and determine and record for each location including extermination of coordinates of the points by GPS and its plotting on map and water levels, pre & post monsoon levels. Yields, use, aquifer tapped etc.
- 3. Comprehensive hydrogeological assessment studies of the buffer zone discussing its geomorphology, digitized elevation model, geology, nature of water bearing formation sand depth to water table, long term ground water recharge, present ground water exploitation and present status of ground water development.
- 4. Conducting a pump test any existing plant/private bore well along with recuperation test. The pump test is required to find out the aquifer parameters like K,T and S. Interpretation of pump test data by software is included conducting pump test on any open well and its recovery test to find out aquifer parameters.
- 5. Collection of samples of ground water and few surface samples from the buffer zone and more from the downstream side of ash dyke for determination of 23 constituents and parameters comprising pH, Color, EC, TDS, Chloride, Sulphate, Calcium, Magnesium, Fluoride, Nitrate, Bicarbonate, Carbonate, Total Hardness, Total alkalinity and all the heavy and toxic elements including Hg (which are generally present in bottom ash).
- 6. Preparation of ground water quality report of 10 km radius area of buffer zone based the results of chemical analysis and its different maps showing the different contour maps on important constituents.
- 7. Hydrological and drainage studies of buffer zone, delineation of micro watersheds, its

- catchment area, catchment yields, particularly of watershed covering the ash dyke.
- 8. Preparation of ground water contour map of 10 km radius area showing the Ground water flow direction and hydraulic gradient.
- 9. Submission of draft report covering the findings of the investigations, original data and recommendations for future monitoring.
- 10. Submission of final report after incorporation of user observations.
- 11. The monitoring is to be carried out four times in a year i.e. January, May, August and November", ground water regime monitoring has been carried out under the present study. The study envisages regular monitoring of water level at select locations to observe the changes in ground water regime in time and space. The detailed hydro-geological study, already submitted forms base for the present monitoring work. The present report describes the behavior of ground water regime between **January 2019 and November 2022**, elucidates the analysis of ground water monitoring data and further depict overall picture of ground water regime along with changes in storage in time domain due to continuous abstraction of groundwater.

1.1.2 Approach and Methodology

To fulfill the above objectives, especially Hydrogeological study in the area, following approach has been adapted as given below:

- A detailed Hydrogeological investigation was carried out in & around Plant within 10 km of radius for both Core & Buffer Zone for evaluating the impact of project activity on ground water storage in the area.
- 2. Collection and collation of supplementary data viz. soils, geology, geomorphology, drainage etc. for interpretation.
- 3. Establishment of observation stations for water level measurements in different seasons as well as water sample collection for determining the quality aspects.
- 4. Pumping test data & its interpretation for knowing the hydrogeological parameters, etc.
- 5. Ground water resources have been estimated based on the norms recommended by GEC'97.
- 6. Evaluation of present ground water scenario as well as future course of action for protecting the natural environment.

2. GENERAL DESCRIPTION OF THE AREA

2.1 LOCATION

M/S Raipur Energen Limited is a1,370 MW (2 X 685 MW) Supercritical power plant at Village: Raikheda, Taluka: Tilda, Dist: Raipur, Chhattisgarh.

The co-ordinates of the Plant are 21°26′23" N - 21°27′48" N latitudes and 81°50′34.6" E to 81°52′08.5" E longitudes. For the present study, an area of 10 km of radius has been demarcated which lies between 21°21′46.77" N - 21°32′34" N latitudes and 81°45′22.87" Eto81°56′58.41" E longitudes and falls under the Survey of India Top sheet No. 64 G/14 and G/15in parts (1:50000 scale). The location map of the project site and toposheet of study area is given in **Fig. 2.1, 2.2** and the Satellite image map of the area is given in **Fig. 2.3**.

2.2 ACCESSIBILITY

The area is well connected by metaled and un-metaled road as well as Rail networks. Tilda Railway station, on Mumbai- Howrah Broad Gauge main line of the South-Eastern-Central Railway is situated around 14 kms western direction from plant site. Raipur is nearest Airport and is about 65 km from the study area which is also approachable by road and rail. The block head quarter is Tilda.

2.3 DEMOGRAPHY

There are 59 villages within 10 km radius of plant area. The total population as per 2011 Census is **90074** (for 10 km radius buffer zone). Scheduled Caste population of the study area (10km) is 18462 and Scheduled Tribe is 5212, Percentage of literacy is 65%. The workers those actually engaged in occupation are 40921 Main workers are around 15201 while marginal workers are 33952. Rest of the total population, are considered as non-workers. A population detail is presented in table 2.1.

Table 2.1 Population details as per census 2011

Name	NoHH	TOT_P	TOT_M	TOT_F	P_SC	M_SC	F_SC	P_ST	M_ST	F_ST
Nilja	463	2476	1250	1226	25	13	12	655	322	333
Mangasa	186	914	469	445	88	47	41	0	0	0
Mauhagaon	256	1255	628	627	893	442	451	8	3	5
Amlitalab	114	528	275	253	313	165	148	0	0	0
Bahesar	343	1694	847	847	593	301	292	25	14	11
Bangoli	438	1898	956	942	192	87	105	123	68	55

Name	NoHH	TOT_P	TOT_M	TOT_F	P_SC	M_SC	F_SC	P_ST	M_ST	F_ST
Baronda	419	2033	994	1039	556	278	278	13	7	6
Bartori	272	1202	606	596	465	227	238	76	41	35
Bartori 2	285	1573	769	804	2	0	2	125	66	59
Bharuwadih Kala	172	825	412	413	118	63	55	152	67	85
BharuwadihKhurd	151	738	373	365	361	185	176	0	0	0
Bhibhauri	290	1446	726	720	72	34	38	69	35	34
Changori	86	407	212	195	407	212	195	0	0	0
ChhachhanPahri	98	463	232	231	237	125	112	0	0	0
Chhadia	320	1518	746	772	548	289	259	0	0	0
Chhapora	240	1187	589	598	339	181	158	0	0	0
Chhataud	461	2219	1070	1149	231	103	128	40	18	22
Chicholi	236	1103	539	564	472	238	234	11	5	6
Deogaon	281	1245	613	632	388	201	187	84	34	50
Deori	294	1376	711	665	86	43	43	0	0	0
Dhansuli 1	254	1241	607	634	310	151	159	13	7	6
Gaitra	199	892	456	436	427	226	201	29	14	15
Ganiyari	393	2045	1022	1023	162	80	82	2	1	1
Gaurkheda	163	853	425	428	77	41	36	24	11	13
Jalso	200	932	478	454	20	11	9	87	44	43
Janjgira	219	1265	614	651	431	198	233	260	132	128
Kathiya 1	493	2410	1203	1207	541	283	258	326	158	168
Keotara	297	1469	758	711	674	352	322	151	77	74
Khamhariya	264	1252	612	640	80	38	42	287	139	148
Khapri	117	597	303	294	7	4	3	7	4	3
KhauliDabri	89	422	202	220	226	112	114	22	11	11
Khauna	786	3745	1894	1851	933	465	468	176	94	82
Khudmudi	200	969	506	463	235	120	115	0	0	0
Kodawa	290	1382	697	685	446	223	223	22	12	10
Konari	154	772	403	369	8	4	4	0	0	0
Kundru	916	4016	2071	1945	411	210	201	205	104	101
Kurra 1	251	1271	628	643	197	99	98	7	4	3
Madhi	506	2530	1231	1299	87	42	45	396	183	213
Math	453	2501	1434	1067	584	320	264	243	126	117
Mohrenga	525	2555	1275	1280	256	118	138	11	6	5
Mudpar 1	245	1189	573	616	192	98	94	0	0	0
Mura	531	2359	1188	1171	625	311	314	20	10	10

Name	NoHH	TOT_P	TOT_M	TOT_F	P_SC	M_SC	F_SC	P_ST	M_ST	F_ST
Nahardih	156	847	424	423	102	54	48	21	13	8
NaktiKhapri	152	735	365	370	368	180	188	0	0	0
NaktiKumhari	249	1215	599	616	175	83	92	47	23	24
Pachari	381	2112	1045	1067	987	501	486	268	133	135
Pachdeori	88	394	188	206	139	65	74	0	0	0
Paraswani	78	427	209	218	35	16	19	15	8	7
PatharaKundi	77	359	188	171	314	167	147	0	0	0
Pikaridih	256	1067	543	524	268	136	132	0	0	0
Raikheda	696	3541	1734	1807	52	25	27	305	139	166
Rajiya	199	906	435	471	277	139	138	20	10	10
Sirwe	232	1172	580	592	153	75	78	277	136	141
Sontara	227	1084	543	541	459	240	219	0	0	0
Tarasiw	322	1460	726	734	64	33	31	0	0	0
TekariParswani	430	1743	901	842	332	166	166	43	24	19
Tildadih	226	1009	532	477	365	188	177	0	0	0
Kharora (NP)	1961	9236	4632	4604	1057	521	536	547	270	277
Total	18680	90074	45241	44833	18462	9329	9133	5212	2573	2639

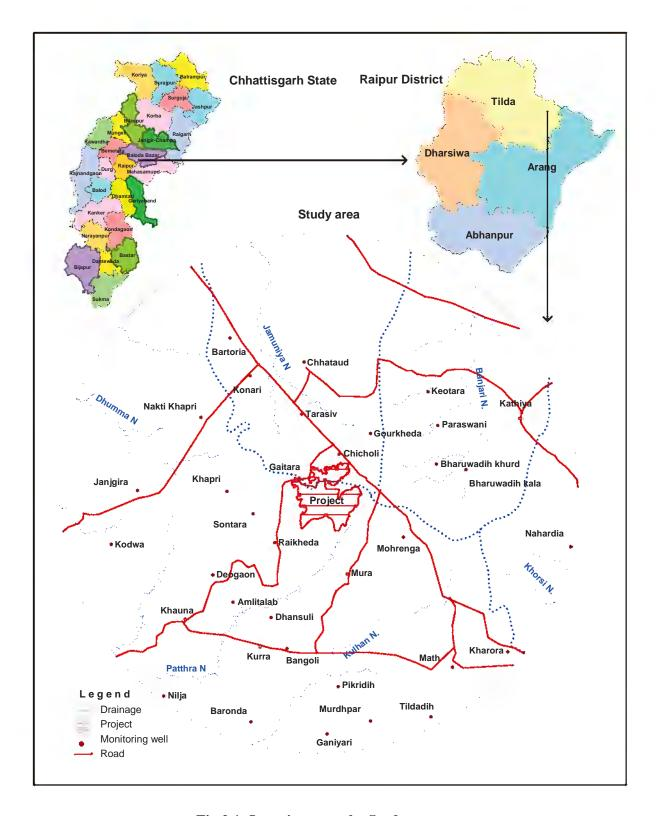


Fig 2.1: Location map the Study area

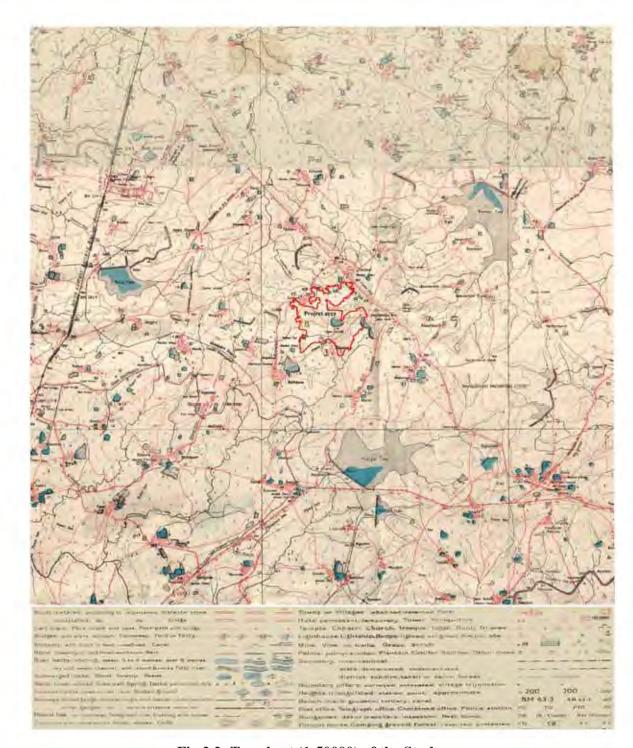


Fig 2.2: Top sheet (1:50000) of the Study area



Fig 2.3: Satellite of the Study area

2.4 LAND USE

In the study area, nearly 3239 ha is covered by irrigated area, 18626 ha is covered by non-irrigated area. Cultivable waste land area comes around 303 ha while 276 ha area is covered by area not available for cultivation. Details of land use pattern of the study area are presented in **Table 2.2** below and **Fig 2.4**.

Table 2.2: Land use Pattern of the Study Area (10 km radius from the Project site)

Sno.	Crop type	Area in Sqkm	Percentage to total		
		- 4	arca		
1	Rabi Crop	15.8699	5.05		
2	Kharif Crop	186.264	59.31		
3	Double Crop	16.5283	5.26		
4	Land Without Scrub	54.3982	17.32		
5	Land With Scrub	13.562	4.32		
6	Scrub forest	0.793647	0.25		
7	Fallows	2.76988	0.88		
8	Settlement	3.03294	0.97		
9	Water	16.1558	5.14		
10	Plant area	4.67	1.49		
		314.0447	100.00		

Source: Satellite Imagery

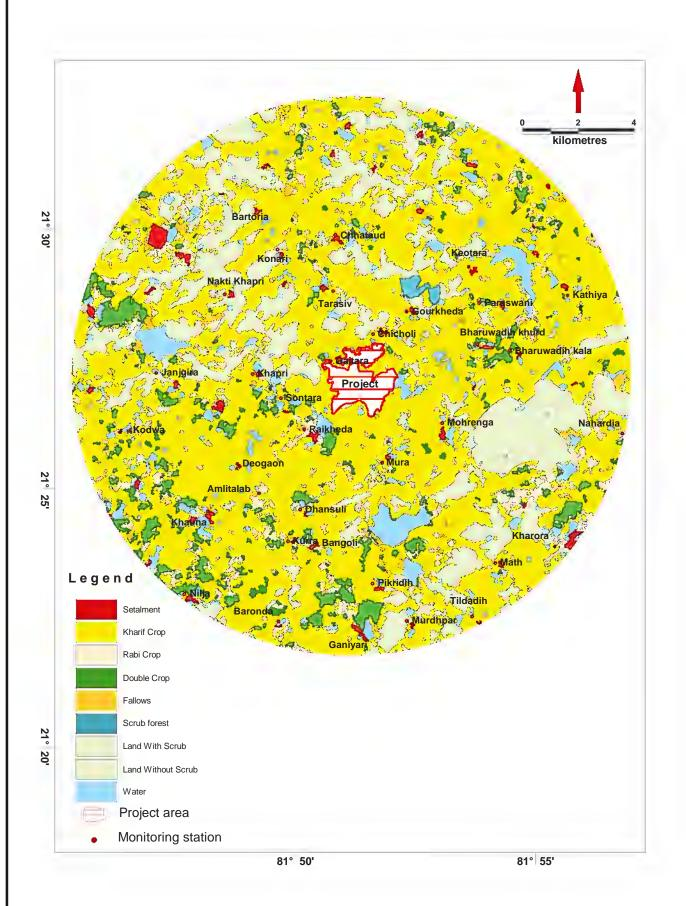


Fig 2.4: Land use map the Study area

2.5 CROPPING PATTERNOF THESTUDYAREA

The study area represents agricultural plain and Green fields and lot of agricultural activities in the surroundings of villages are noticed. Base line data collected from Agriculture Department, Raipur and observed that majority of the area around the 10 Km. radius from the project site is distributed with following crops:

Kharif Crops: - Peddy, Cotton, Wheat, Maize, Jowar, Moong, Sunflower, Soyabean, Groundnut.

Rabi Crops- Gram Wheat, Jow, Tarameera, Sarson, Bhindi, Channa, Pea, Tomato, Palak, Raddish.

Cropping pattern of the area depends upon the climatological conditions and need of the local population of the area. Sometimes cropping pattern may get changed during construction and operational phase because of particular requirement of specified anthropogenic activities.

The study area shows typical agro climatic conditions. In spite of the agriculture being depend mainly on monsoon and underground water, cultivation is the major occupation of this region. The land is mono culture in nature besides the above-mentioned crops, banana, papaya, bar, ginger, methi, tomato, carrots, soya beans etc. are also grown in the area. The growth season of major crops are as shown in table 2.3.

Table 2.3: Growth seasons of major crops

S.NO.	NAMEOFCROP	PLANTATION MONTH	HARVEST SEASON		
1.	PEDDY	JUNE-JULY	OCTOBER		
2.	WHEAT	JAN.	MAY		
3.	JOWAR	JULY	OCTNOV.		
4.	COTTON	APRIL	JULY-AUGUST		

Most of the crops are grown on small farms (located near the village wells) where generally the work is done manually. A very little mechanized (with tractor) cultivation is also seen at times in certain areas.

2.6 CLIMATE AND SOILS

2.6.1 Climate:

The area enjoys tropical climate with hot summer followed by well-distributed rainfall through South-West monsoon season. The winter commences from December and last till the end of February. The period from March to the end of May is hot season. The monsoon season starts from the middle of June and last till the end of September. The average daily annual normal temperature for the area is 32° C. During the summer Season humidity is lowest i.e. about 32% and is highest during the South-West Monsoon period i.e. about 80%. The rainfall increases generally from the north-west to the south-east. About 94 percent of the annual rainfall is received during the period June to October, July and August being the rainiest months. The variation in annual rain fall from year to year is very large on an average the reared 50-60 rainy days in a year. There is only one observatory located in Raipur which is about 65 km away from the study area maintained by Indian Meteorology Department. The monthly average of different parameters of weather for the period 1980 to 2020 is presented in **Table-2.4** below.

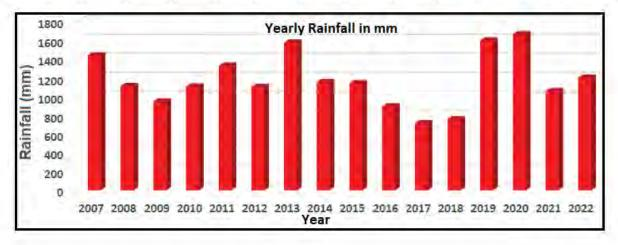
Table-2.4. Climatological data of Observatory station at Raipur, IMD

Month	Month Mean Temp.(°C)		Relative	Wind Velocity	Rainfall	EPT(mm)
	Max	Min	Humidity (%)	(Km/Hr)	(mm)	
January	27	13	50	5	6.2	114
February	30.8	16	39	6	12	132
March	35	20	32	6.9	19	185
April	40	26	30	8.4	13	221
May	42	28.2	31.6	10.4	19	258
June	37	26	58	122.1	205	195
July	30	23	80.1	11.8	392	125
August	30	23	80.1	10	358	122
September	31	23.8	75	7	221	125
October	31	26.1	64	6	57	144
November	29	16.1	53	4	7	114
December	27	13.1	52	4.1	3	104
Avg./Total	32.5	21.2	53.7	16.8	1312.2	153

2.6.2 Rainfall

During the Year 2007 to 2022 the maximum rainfall recorded 1593.85 mm in the year 2019 and minimum rainfall 716.41 mm had been recorded in the year 2017. Details are as shown in **Table 2.5**. In this year very low rainfall recorder, although ground water of this area falls under safe zone as well as forest is very dense, but precipitation was comparably too less. The average rainfall for last eleven year is average1174.85 mm. Out of the total annual rainfall about 90% of the takes place during the South West Monsoon i.e. among the months June to September. Only 8% of the rainfall takes place during the Winter Season from October to February while only 2% of the rainfall takes place during summer Season.

	Table 2.5: Rainfall (mm) data (2007-2022) of Raipur District, IMD												
Year	Jan	Feb	Mar	Apr	May	Jun	Jul	Aug	Sep	Oct	Nov	Dec	Total
2007	0	19.5	0.2	0.2	4.1	525.2	320.1	284.6	238	28.3	14	0	1434.2
2008	6.5	10.1	2.6	1	5.8	262.8	233.1	279.5	289.7	23.4	0	0	1114.5
2009	0	0	0	2.1	4.9	25.8	571.8	246.4	66.4	20.1	10.5	0.3	948.3
2010	3.4	1	0	1.7	5	53.8	462.4	225	273.8	47.7	23.3	12	1109.1
2011	0	3.7	0.3	116.6	8.6	197.7	293.4	363.8	334.6	4.1	0.1	0	1322.9
2012	0	26.1	7.86	0	3.2	154.9	363.8	349.7	184.7	4.1	8.16	3.72	1106.5
2013	0	64.2	4.9	15.3	4.1	283.1	387.1	433.8	289	89.4	0	0	1570.8
2014	0	64.1	24.4	11.9	15.1	53.4	485.9	217.6	240.1	45.4	0	0	1157.9
2015	15.1	6.4	19.26	43.36	9	331.3	273.8	280.2	158.5	2.44	0	5.44	1144.7
2016	0	8.13	13	14.91	10.42	129.77	299.49	132.09	259.49	28.11	0	0	895.41
2017	0	0	0.5	0	17.3	177.7	170	148.4	111.5	91.45	0	0	716.41
2018	0	11.32	1.1	13.16	27.4	128.9	233.5	221.3	64.36	0	0	57.16	758.09
2019	0	64.2	4.9	15.3	4.1	283.1	387.1	433.8	289	89.4	23	0	1593.8
2020	28.6	77	38.4	22.9	40.4	298.3	216.6	580.6	285.8	72.6			1661.2
2021	12.8	4.8	10		39.6	220.4	315.8	71.4	295.6	25.2	25.2	39	1059.8
2022	10.2	2.4		5.4	6.8	225.4	296.2	460	132.2	65.2			1203.8
Ave.	4.78	22.68	8.49	17.58	12.86	209.5	331.8	295.5	219.5	39.80	7.4	8.40	1174.85



2.7 SOILS

Two main soil categories are present in the study area namely Ultisols and Vertisols, Soil map mop of the study area is presented in **Fig 2.5**.

2.7.1: Ultisols

The Indian equivalent of this soil found in study area is Lateritic and red yellow soil. It is exposed in south-east-north western part& central part in the area. It is the ultimate product of continuous weathering of minerals in a humid climate. This is a highly weathered and leached acid soil with high levels of clay below top layer. They are characterized by a humus-rich surface horizon and by a layer of clay that has migrated below the surface horizon. This soil has variety of clay minerals but in many cases the dominant mineral is Kaolinite. This clay has good bearing capacity and no shrink-swell property. They are red to yellow in color and are quite acidic having pH less than 5. The red and yellow color results from the accumulation of iron oxide which is highly insoluble in water.

2.7.2 : Vertisols

Indian equivalent of this soil is found in the area namely Medium black soil. They are exposed in north east to south western part of the study area. They are characterized by a high content of expanding and shrinking clay known as montmorillonite. They may also be characterized by salinity and well-defined layers of calcium carbonate or gypsum. Vertisols typically form from highly basic rocks such as basalts and are found typically on level or mildly sloping topography in climatic zones that have distinct wet and dry seasons. Depending on the parent material and the climate, they can range from grey or red to the more familiar deep black. Vertisols contain high level of plant nutrients, but, owing to their high clay content, they are not well suited to cultivation without painstaking management. Vertisols are especially suitable for rice because they are almost impermeable when saturated. Rain fed farming is very difficult because vetisols can be worked only under a very narrow range of moisture conditions as they become very hard when dry and become very sticky when wet. Deep black Soil of Vertisols is found in small patches of sounthern side of the study area.

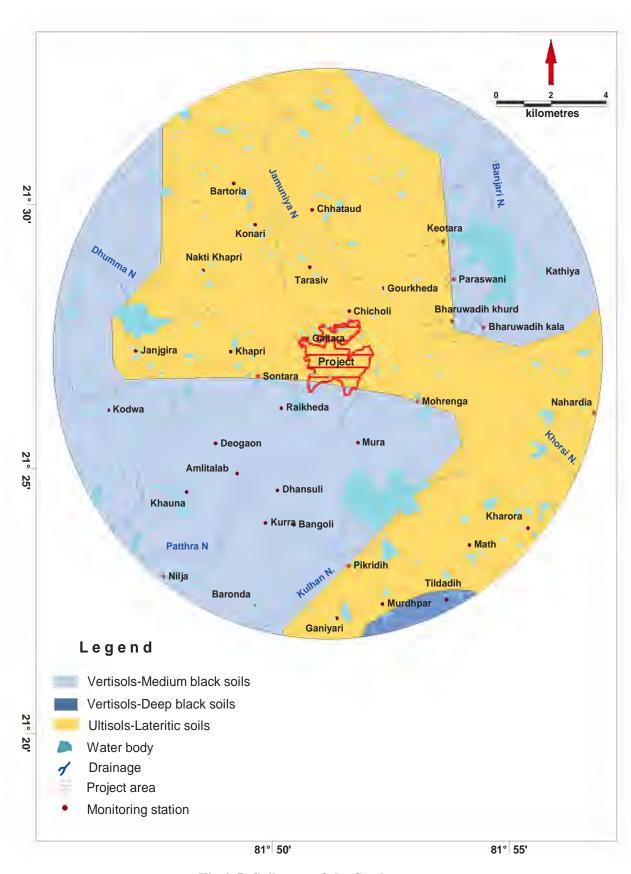


Fig 2.5: Soil map of the Study area

2.8. DRAINAGE AND GEOMORPHOLOGY

2.8.1 Drainage

The area is drained by tributaries of Seonath River especially by Banjari River and Khorsi nala. Banjari River is north flowing tributary to Seonath River and flows in the northern while Khorsi nala flows in the east of project area. Thus, the project area is in the interfluves zone of Banjari & Khorsi and Kulhan. Seonath River is a perennial river while these three tributaries are ephemeral in nature. This tributary system comes under Mahanadi basin. The drainage pattern in the area is sub-parallel and dendritic in nature with medium drainage density indicating the formations in the area are moderately porous& permeable in nature and are having moderate surface run-off. The drainage density in the central part near to project area is low as compare to remaining area. The drainage map of the study area is presented in **Fig 2.6**.

The study area is characterized by flat undulating terrain with regional slope to the north-east. The average elevation in the southern portion is around 270 m while in the central parts is 310 m amsl. The average land slope of the area is works out about 4m per km from top sheets (1:50000 scale), Survey of India.

Drainage network are universal feature of landscape on the earth. Various environmental factors such as climate, relief, lithology, and vegetation play a considerable role in the development of drainage basin. Watershed geomorphology helps in understanding the physical and hydrological behavior of the river regime.

2.8.2 Geomorphology:

Geo-morphologically the study area comes under Pediplain/pediment & Valleys. The Physiography of the basin is controlled by geological formations namely limestone, shale, and laterite.

The rocks were exposed to renewed post depositional activities and were subjected to intensive and extensive sedimentation, peneplanation and denudation during Pre-Quaternary and Quaternary time. In response to lithology of rocks, the alchemical composition, the irrelative deposition, tectonic setup, they were chiseled into various geomorphic and hydro-geomorphic surfaces; in this case Pediplain/pediment and valley fill. This unit is controlled by fractures, joints and lineaments. Flood Plain is also developed along the river courses. It is formed by extensive deposition of alluvium by major river system. This unit is normally flat/gently undulating land surface and located along river courses. This is primarily composed of of Khorsi and Banjari nala. The geomorphic features in the study area are shown in **Fig 2.7.**

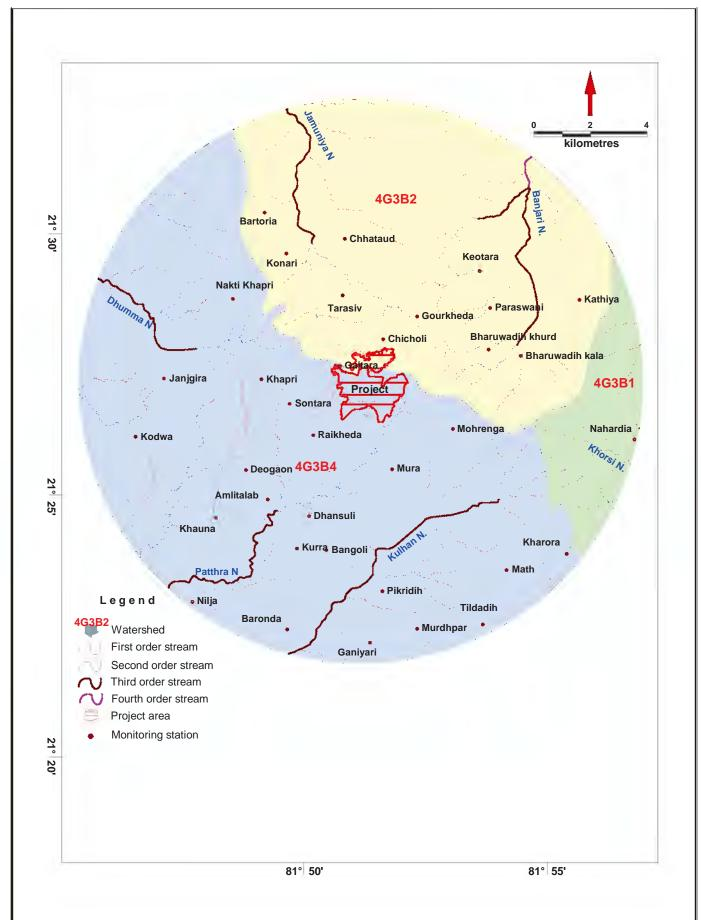


Fig 2.6: Drainage and watershed map of the Study area

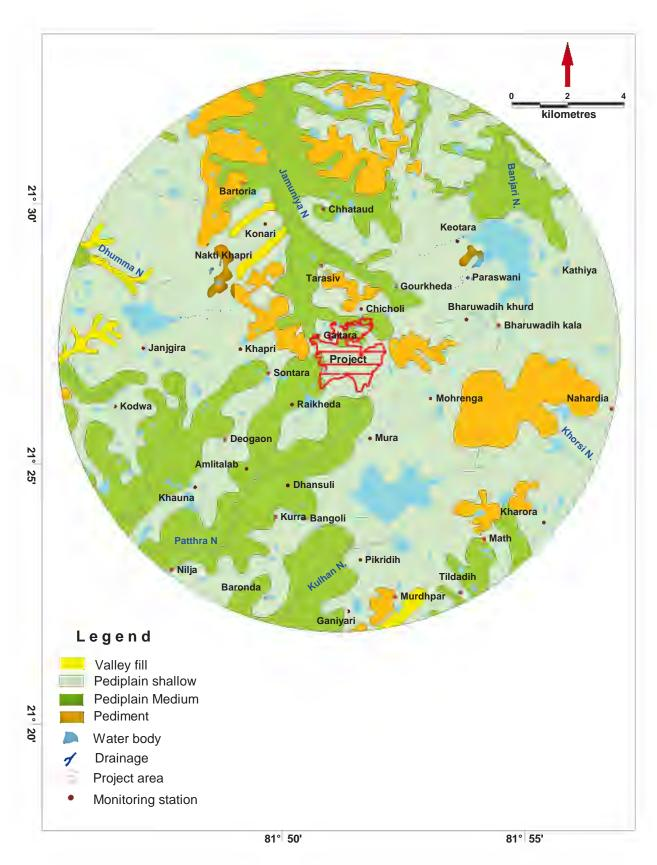


Fig 2.7: Geomorphological map the Study area

3. GEOLOGY

The rocks of the Chhattisgarh super group represented by limestone and shale. A thin layer of alluvium/ laterite belonging to Quaternary period is found on the top surface. The generalized stratigraphic sequence of formation in and around the area is given in **Table 3.1** below.

Table-3.1 Generalized stratigraphic sequence of Raipur District

Age	Supergroup	Group	Formation	Lithology					
QUATERNARY	Recent to		Alluvium and	Sand, Silt, Clay and					
	sub-recent		Laterite	lateritic Soil					
			Maniyarifm	Gypsiferous Shale					
			Hirrifm	Dolomitic limestone					
		Raipur Group	Tarengafm	Shale & Dolomite					
	Chhattisgarh	Kaipui Group	Chandifm	Limestone & Shale					
	Supergroup		Gunderdehifm	Shale					
PROTEROZOIC			Charmuriafm	Limestone & Shale					
ROTEROZOIC		Chandrapur	Kanspatharfm	Sandstone, Siltstone Shale					
		Group	Choparadihfm	&Conglomerate					
		Oroup	Lohardifm						
		Bilari group	Intrusive,	Quartz veins, basic					
		Sonakhan gr	lakhadabri,	dyke ,Meta basalt Schist &					
		Baya group	Jonk&Chikhali	Gneisses					
ARCHAEAN	Basement crystallines- Granite, gneisses ,granulite and Amphibolite								

3.1.1 Basement Crystalline:

The basement crystalline belongs to Archaean age mainly consists of Granite, gneisses, granulite, phyllites and amphibolites. At places it is intruded by quartz veins. The overlying sedimentaries belongs to Chhattisgarh Super group of rocks. The contact between the Achaeans and the sedimentaries is faulted along the western margin of the basin.

3.1.2 Chhattisgarh Super group:

The crescent shaped Chhattisgarh basin within the Central Indian Craton can be subdivided into a small Baradwarproto-basin in the east and main Hirriproto-basin in the west. The entire succession of Chhattisgarh super group is divided into three groups. Lowermost Pairi group consists of sandstone, conglomerate, limestone and shale overlies unconformably on crystalline group and developed in the Baradwarproto-basin. The middle Chandrapur group un- conformably overlying

the Singhora group or older basement and consists of arenite formations and third is Raipur group at the top, comprising argillite-carbonate suite of rock.

3.1.2.1 Chandrapur group:

The sequence of Chandrapur group shows a variable thickness ranging from 20 m to as much as 90 m. The maximum thickness is attained in SE part of the basin, thinning westward as well as NE side and directly overlying the crystalline basement.

3.1.2.2 Raipur group:

The Raipur group comprising of predominantly argillite sequence conformably overlies the Chandrapur group with a gradational contact. The group has been subdivided into six sub-division representing three cycles of carbonate-argillite sediments as follows:

- **Charmuria formation** dominantly carbonates sequence and is conformably overlain by Gunderdehi formation.
- **Gunderdehi formation** dominantly a calcareous argillite purple colored shale with intercalated limestone is dominant member.
- **Chandi formation** comprise a major stromatolytic limestone sequence developed around southern side of Hirri sub-basin as arcuate outcrop pattern and is medium to course grained dolomitic limestone.
- **Tarenga formation** conformably overlies the Chandi formation and comprises cherty shale, calcareous shale and argillaceous dolomite, green and white clay.
- **Hirri formation** conformably overlies the Tarenga formation in south and Pandariaformation(coalesce of Charmuria, Gunderdehi, Chandi and tarenga formation) in the north. At places intra-formational conglomerate, dolomite and black shale contained gypsum as layer parallel to bedding.
- **Maniyari formation** named after the river along which the rock is best developed. It represents the closing phase of deposition in Chhattisgarh basin and consists of lower gypsiferous grey siltstone and shale followed by reddish brown calcareous and non-calcareous shale with limestone and dolomite.

3.1.3 Recent to sub-recent:

3.1.3.1 Laterite:

Insitu and rolled laterite occurs at many places in isolated patches. These are blanket deposits and few centimeters to few meters in thickness. The ferruginous rock formations of Chhattisgarh Supergroup are responsible for the formation of thin capping of laterite due to leaching and concentration of iron oxide from sandstone of Chandrapur group and also of limestone and shale of Raipur group.

3.1.3.2 Alluvium:

The alluvium consists of sand, silt and clay. The sands are fine to coarse grained and poorly sorted. The alluvial soils are mostly of residual in nature and are the weathered products f shale and limestone. The thickness of soil varies from few centimeters to over 10m in places.

3.2 LOCAL GEOLOGY:

The area is underlain by thin layer alluvial/laterite belonging to Quaternary period. Thick pile of rocks belonging to Raipur group of Younger Proterozoic period consisting of limestone and shale, underlie the alluvial sediments (**Fig 3.1**). The formation have general strike in NE-SW direction with very low dips of 2° to 3° due NW. Two sets of vertical joints trending in N50°E- S50°W and NE-SW direction are prominent in the area. The gap between joint plain is large from few centimeters to 5meters and are mostly interconnected. The lithological characters of various formations present in the study area are described as follows:

3.2.1 Soil/Laterite:

The major part of the area is underlain by alluvial residual soil covers which are loam and sandy loam. Laterites occur as capping associated with limestone and shale. The thickness of overburden varies from 2 to 6 m.

3.2.2 Grey shale:

Shale is softer in nature and do not outcrop in the area and lies below thin soil cover. It is buff grey in color and calcareous in nature. It splits easily along the bedding plains. They are generally horizontally laid. At places have low dips of 2 to 3 degrees towards North-west.

3.2.3 Dolomite:

Outcrops of dolomite exhibit typical 'Elephant Skin' weathering. It is dirty yellowish to brown in color. It is compact, hard, and massive. Outcrops of dolomite occur mainly in the western part of

the deposit and form a distinct zone. The dolomite occurs overlying the limestone and varies in thickness from 0.5m to as much as 24.0m.

3.2.4 Limestone:

Limestone forms the dominant rock type in the area. It is compact, fine grained, massive and chocolate brown to purple grey to grey in color. Analytical data shows that the limestone is thick and quite uniform in quality both laterally and vertically. Thickness of limestone in general is about 30m. Limestone forms a sharp boundary with dolomite occurring in the area. Shaly patches do occur within the limestone but its thickness is quite less.

3.2.5 Magnesium Limestone:

Limestone in the area is followed by fine grained, massive and compact magnesium limestone having a thickness of about 20m. Exploration data shows that the magnesium limestone occurs at a depth of about 235 amsl.

In order to understand the geological sequence fully well in the project site geological map of study area is **Fig 3.1.**

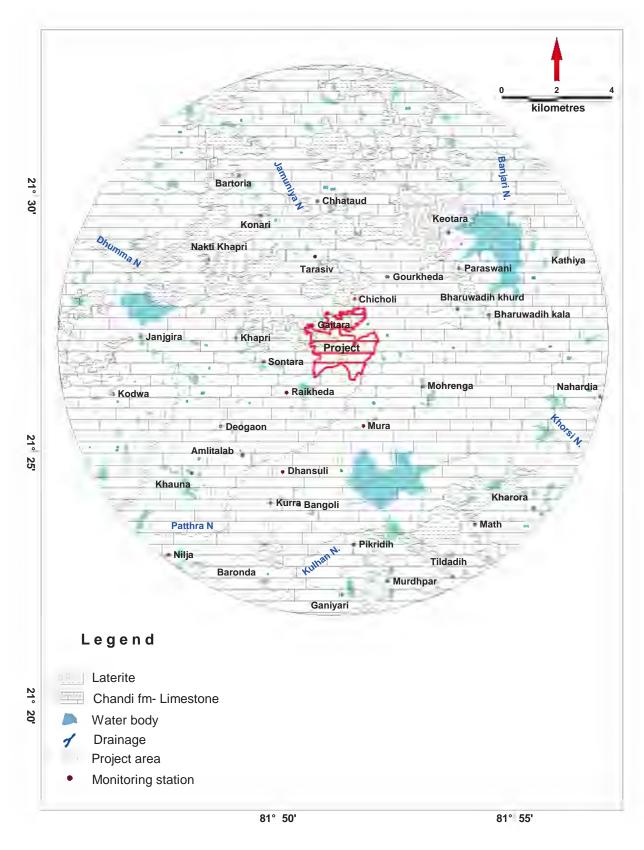


Fig 3.1: Geological map of the Study area

4. HYDROGEOLOGY

4.1 INTRODUCTION

Ground water occurrence is highly influenced by underlying geological formations and their hydrogeological characteristic. Weathered and fractured zones present in the rocks or formation provides scope of ground water occurrence, storage and its movement. Hydrogeology of the area broadly describes the disposition of aquifers, occurrence of ground water its movement, yield potential of water bearing formations, groundwater regime conditions in space and time etc. Detailed hydro-geological investigation has been carried out in and around the project area for elucidating the hydrogeology and establishing the interrelationships between various hydraulic parameters.

4.2 GROUND WATER OCCURRENCE AND AQUIFER SYSTEMS

In the study area, ground water occurs under phreatic or unconfined condition in weathered portion of rocks and semi-confined to confined conditions in fractures/cavernous part of rocks i.e. limestone and shale at depths. The shallow aquifers occur within an average depth of 20m. The configuration of water table in the shallow aquifer follows the topography due to which the ground water movement is generally towards valleys or topographic low. The water bodies such as tanks, canals and streams also influence the occurrence and movement of ground water in shallow aquifers. The shallow aquifers of the area are mostly developed by way of dug wells in the area with depth ranges from 7 to 16 m. In general, the yield of dug wells ranges from 25 to $40 \, \mathrm{m}^3/\mathrm{day}$. Deeper aquifer in the area mainly formed of Raipur group of rocks constituted of Chandi formation comprising limestone and shale. The deeper aquifers of the area are mostly developed by way of bore wells with depth range from 50 to 80 m. In general, the yield of bore wells ranges from 1 to 5 lps.

4.3 WATER TABLE CONFIGURATION AND FLOW DIRECTION

The flow direction is of two directions i.e. in western, central and northern part of the study area it is towards north-west and in southern part of the study area it is in south direction indicating the surface water divide in the central portion of the study area near to project area.

A local variation in flow direction is also observed which indicates the flow towards the mine pit in all directions. The Jamunia and Banjari nala flowing to north over the north-eastern part and Kulhan—

Pathra nala flowing westerly over western part of the study area are effluent in nature. The water table elevation in the study area ranges between 270 to 300 mamsl indicating more or less the plain terrain. North-western part of the area is having low altitude of water table elevation i.e. 270 mamsl while water table elevation increases to central& is maximum i.e. 300 mamsl. The gradient of water table is variable. In the area the yield ranges between 1 to 5 lps in central & eastern indicating the area is covered by stromatolitic limestone while in major part of the area it is 1 to 3 lps which is covered with shale & flaggy limestone. Hydrogeological map is given at **Fig.4.1 and 4.2.**

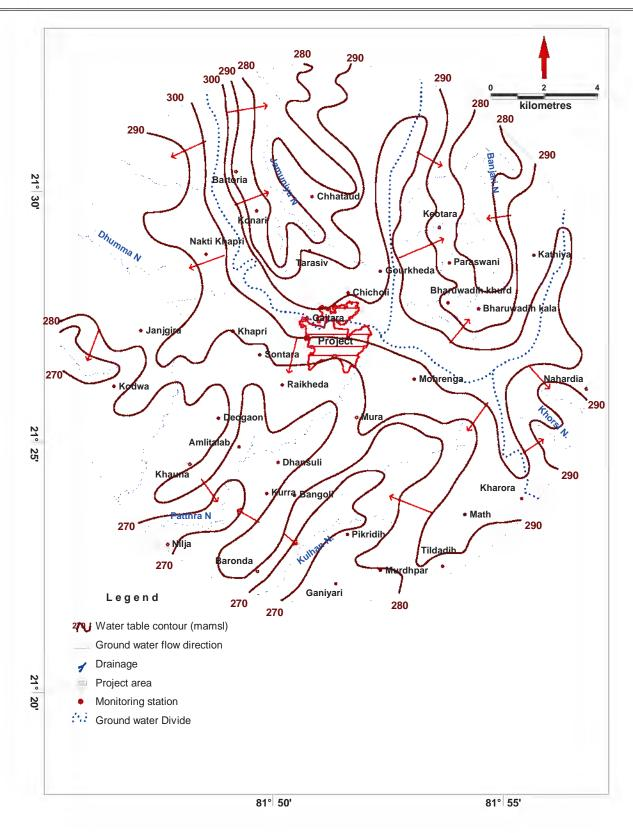


Fig 4.1 Water table contour and ground water flow direction

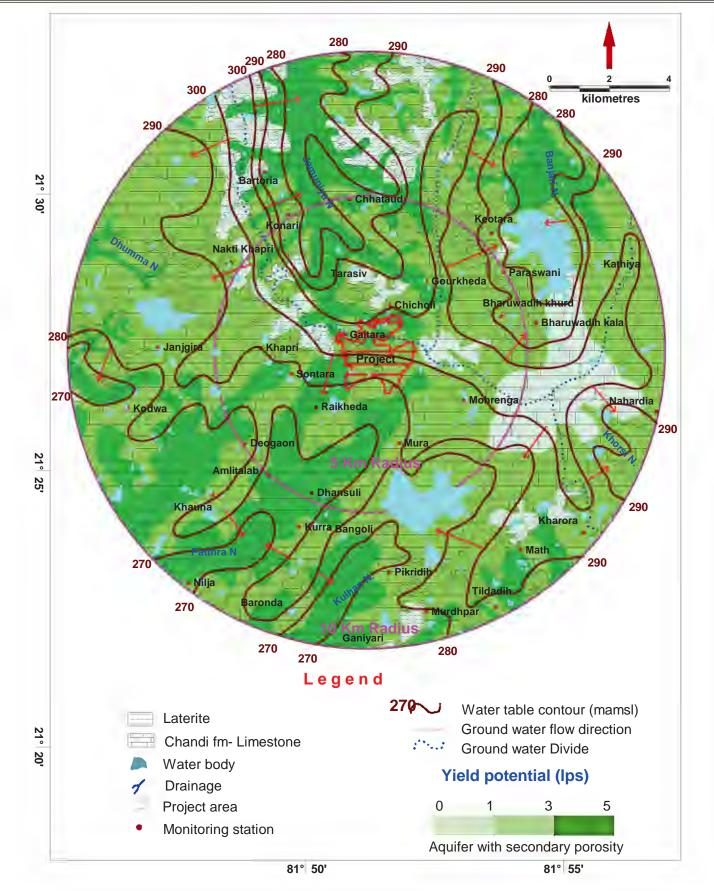


Fig 4.2 Hydrogeological map of the Study area


4.4 GROUND WATER REGIME MONITORING

The monitoring of ground water regime is of immense help in management of the water resources as well as protecting the ground water storage. Such study envisages regular monitoring of water level at selected locations to observe the changes in ground water level and variation in ground water quality with respect to time and space. It is pertinent to say that any development of ground water resources in a particular area would bring changes in ground water regime if input to the ground water system is not balanced with output from the same system.

The study aims to observe the changes in ground water levels and quality with respect to the ground water development, which in turn would help in identifying the appropriate measures to be adopted for artificial recharge to ground water and neutralize the impact of the excessive ground water development. In the present report, the monitored data has been presented and the overall picture of ground water regime behavior due to continuous abstraction of ground water has been analyzed for the year 2022. Ground water regime monitoring was carried out four times in a year i.e. January May, August and November. The water level data of the month of May and November are taken as levels of pre-monsoon and post-monsoon respectively, Data presented and analysed for pre and postmonsoon water level data. The photographs of some monitoring stations are indicated in **plate: I**, which was taken during the collection of water level of ground water in all four seasons.






























4.4.1 Distribution of monitoring stations

To study the change in ground water regime in and around study area, total of 35 monitoring wells were established at different locations for regular monitoring of ground water level. The basic details of these monitoring wells are presented in **Table 4.1** and their distribution is presented in **Fig 4.3**.

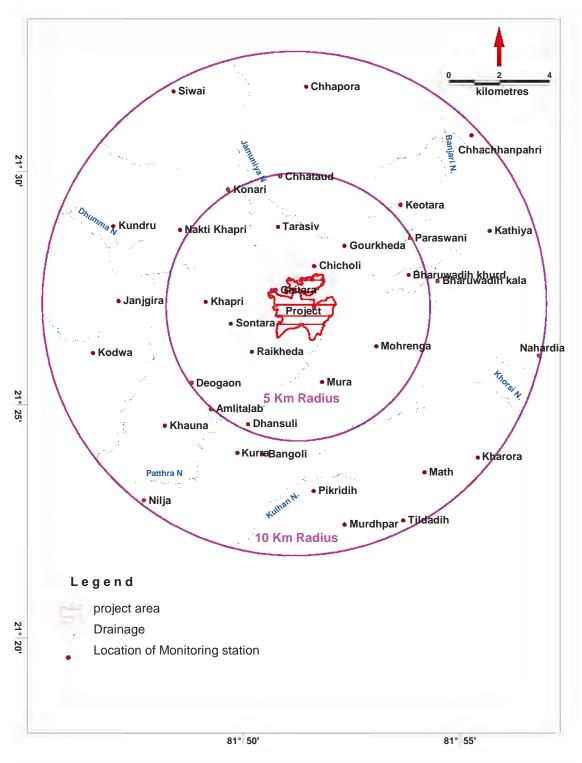


Fig 4.3: location of monitoring wells of the Study area

Table 4.1: Basic details of established monitoring wells

Sn	Village	GP	Block	RL Of	Dia (m)	Lat (X)	Long
	-			ground			(Y)
				level			
1	Amlitalab	Devgaon	Tilda	279	5.2	81.8211	21.4153
2	Bharuwadih khurd	Bharuwadih	Tilda	295	2.7	81.8967	21.4631
	C1.1 1	Kala	TP'1 1	205	2.0	01.0475	21 4002
3	Chhataud	Chhataud	Tilda	295	2.8	81.8475	21.4983
4	Chicholi	Chicholi	Tilda	310	1.85	81.8606	21.4664
5	Deogaon	Devgaon	Tilda	282	2.9	81.8136	21.4247
6	Dhansuli	Dhansuli	Tilda	276	2.7	81.8353	21.41
7	Gaitara	Gaitra	Tilda	300	4.4	81.8458	21.4578
8	Gourkheda	Chicholi	Tilda	305	2.45	81.8722	21.4736
9	Khapri	Khapri	Tilda	295	1.75	81.8189	21.4536
10	Mohrenga	Mohrenga	Tilda	300	1.85	81.8844	21.4378
11	Mura	Mura	Tilda	292	2.1	81.8636	21.425
12	Paraswani	Nakti Kumhari	Tilda	295	7.95	81.8972	21.4764
13	Raikheda	Raikheda	Tilda	290	4.5	81.8367	21.4358
14	Sontara	Sontara	Tilda	293	3.9	81.8286	21.4458
15	Tarasiv	Tarasiw	Tilda	295	2.3	81.8467	21.4803
16	Bangoli	Bangoli	Tilda	282	2.05	81.8411	21.3992
17	Bharuwadih kala	Bharuwadih	Tilda	291	2.5	81.9078	21.4611
		Kala		ļ		ļ	
18	Chhachhanpahri		Tilda	285	0.6	81.9209	21.513
19	Chhapora		Tilda	295	0.3	81.8575	21.5303
20	Janjgira	Janjgira	Tilda	290	3.8	81.7856	21.4539
21	Kathiya	Katiya	Tilda	296	2.4	81.9278	21.4789
22	Keotara	Kevtara	Tilda	292	4.25	81.8936	21.4881
23	Kharora	Kharora	Tilda	304	3.9	81.9233	21.3981
24	Khauna	Khauna	Tilda	280	2.25	81.8033	21.4094
25	Kodwa	Kodwa	Tilda	283	4.5	81.7758	21.4353
26	Konari	Khamriya	Tilda	293	2.9	81.8275	21.4936
27	Kundru		Tilda	283	0.7	81.7836	21.4806
28	Kurra	Kurra	Tilda	278	1.4	81.8311	21.3997
29	Math	Math	Tilda	304	3.2	81.9028	21.3928
30	Murdhpar	Mudhpar	Tilda	292	1.55	81.8722	21.3742
31	Nahardia	Chhadiya	Tilda	305	2.7	81.9467	21.4344
32	Nakti Khapri	Jalso	Tilda	299	2.7	81.8092	21.4792
33	Nilja	Nilja	Dharsiwa	272	2.9	81.7953	21.3828
34	Pikridih	Pikridih	Tilda	285	1.7	81.8603	21.3861
35	Siwai		Tilda	295	0.6	81.8067	21.5286
36	Tildadih	Tildadih	Tilda	291	3.1	81.8947	21.3756

5. ANALYSIS OF WATER LEVELS

5.1 INTRODUCTION

Ground water levels or piezometric heads is resultant of all input and output to ground water system with defined boundaries. Ground water is a dynamic system. The parameters required to be monitored during ground water regime monitoring are ground water level or piezometric heads and chemical quality. These are subject to change due to natural and or anthropogenic causes with respect to dime and space. Rainfall, natural recharge to ground water, ground water draft and seepage from surface water bodies plays important roles in changes in ground water level fluctuations. The quality of water is being recharge, nature of host rock and dilution/concentration of ground water impacts the changes in ground water quality. Monitoring of ground water quality and temperature are one of the essential components for ground water regime monitoring. The monitored data is analyzed in time and space to assess the changes and a relationship is established to determine the impact of ground water development and recharge to the system.

5.2 GROUND WATER LEVELS:

The configuration of the water table depends upon by topography, geology, climate, water yielding and water bearing properties of rocks in the zones of aeration and saturation, which control ground water recharge. The upper surface of the zone of saturation is the water table. In case of wells penetrating confined aquifers, the water level represents the pressure or piezometric head at that point. Ground water monitoring network planning is basic step for ground water regime monitoring and further, for assessment of groundwater resources and planning for development and management programs. The groundwater, being hidden resource can only be analyzed through its signatures in the form of water level fluctuations. The systematic and regular monitoring of groundwater levels can bring out the changes taking place in the regime. The data so generated are of immense help for regional groundwater flow modeling for planning and management of ground water resources and its sustainability. Modeling provides necessary information to the user agencies to frame contingency plans in case of unfavorable groundwater recharge situation.

The data have also immense utility in implementing the legal provisions of groundwater regulation, and to substantiate expert advice in legal issues arising out of conflicting interests of ground water users. Ground water regime data of different seasons have been collected for the year 2022, analyzed for every set of measurements and discussed with maps in following sections.

5.2.1 Analysis of water levels (2022)

The water level data collected four times during the year 2022 from the observation wells in core zone as well as buffer zone is presented in **Table 5.1.**

Table 5.1: Depth to water levels monitored in the study area (during 2022)

Sn	Village	Depth to	Depth to	Depth to	Depth to	Fluctu	RL Pre
		water	water	water	water	ation (m)	monsoon
		level	level	level	level		water level
		(mbgl)	(mbgl)	(mbgl)	(mbgl)		(mamsl)
		Jan-22	May-22	Aug-22	Nov-22		
1	Amlitalab	2.98	5.20	1.00	2.10	3.10	273.80
2	Bharuwadih khurd	9.30	11.20	3.30	5.30	5.90	285.64
3	Chhataud	6.92	8.36	2.10	4.60	3.76	286.64
4	Chicholi	6.56	7.89	1.40	2.50	5.39	302.11
5	Deogaon	5.30	6.79	2.10	3.80	2.99	275.21
6	Dhansuli	2.21	3.78	1.10	2.00	1.78	272.22
7	Gaitara	4.50	6.84	1.39	2.90	3.94	293.16
8	Gourkheda	4.33	5.64	1.60	2.10	3.54	298.77
9	Khapri	3.12	4.90	1.30	2.50	2.40	290.10
10	Mohrenga	2.70	3.69	1.10	2.10	1.59	296.31
11	Mura	3.10	4.69	1.21	1.80	2.89	287.31
12	Paraswani	6.48	8.88	2.40	3.34	5.54	285.30
13	Raikheda	3.70	4.63	1.80	2.80	1.83	285.37
14	Sontara	5.33	6.70	2.60	3.80	2.90	286.77
15	Tarasiv	4.08	5.78	1.28	2.00	3.78	289.22
16	Bangoli	7.30	9.60	2.10	4.20	5.40	272.40
17	Bharuwadih kala	9.80	12.70	2.80	5.54	7.16	277.31
18	Chhachhanpahri	7.20	10.60	4.00	4.90	5.70	274.98
19	Chhapora	6.40	7.56	2.20	3.45	4.11	288.99
20	Janjgira	7.30	10.40	2.30	5.60	4.80	279.60
21	Kathiya	5.30	7.63	0.90	1.30	6.33	288.37
22	Keotara	6.20	8.03	1.30	4.50	3.53	283.04
23	Kharora	4.30	6.35	1.02	2.50	3.85	297.65
24	Khauna	6.55	8.77	2.11	5.27	3.50	270.30
25	Kodwa	4.35	6.00	1.08	2.00	4.00	277.00
26	Konari	6.14	7.50	1.01	1.30	6.20	285.50
27	Kundru	7.10	9.80	1.80	4.60	5.20	273.20
28	Kurra	9.56	11.47	2.10	5.61	5.86	266.53
29	Math	3.72	5.12	1.08	2.00	3.12	298.88
30	Murdhpar	5.70	7.23	0.98	2.30	4.93	284.77

31	Nahardia	6.21	8.47	2.40	5.20	3.27	296.53
32	Nakti Khapri	9.80	12.60	2.90	7.70	4.90	286.40
33	Nilja	3.12	5.70	1.06	2.01	3.69	266.30
34	Pikridih	5.21	7.56	1.10	2.70	4.86	277.44
35	Siwai	6.30	8.66	2.70	4.81	3.85	286.34
36	Tildadih	3.41	5.71	1.06	2.80	2.91	285.29

5.2.1.1 Pre-monsoon Depth to Water level (May' 2022)

The depth to water level map has been prepared based on ground water monitoring data of May 2022. From the perusal of Table 5.1, it is observed that the overall depth to water level remains between 3.69 to 12.7 meters below ground level. The pre-monsoon depth to water levels ranges between 5 and 10 mbgl in 5 km radius 60% of the villages, water levels more than 10 mbgl are observed in the villages namely Bharuwadih khurd villages and less than 5 observed in 33% villages. In 10 km radius depth to water levels ranges between 5 and 10 mbgl observed in 76% of the villages, water levels more than 10 mbgl are observed in remaining 24 % villages of buffer zone. Water level less than 5 mbgl. recorded at Mohrenga, Dhansuli, Raikheda, Murra and Khapri villages in 5 km radius, shown in **Fig 5.1**.

5.2.1.2 Post-monsoon Depth to Water level (November' 2022)

The depth to water level map has been prepared based on ground water monitoring data of Nov 2022. On perusal of the data and map given at **Fig.5.2**, it is observed that the overall depth to water level remains between 1.3 and 7.7 meters below ground level. The post-monsoon depths to water level range of 0 to 3 mbgl are observed in 66% villages of core zone (5 km Radius), about 26% villages shows water level in the range of 3 to 5 mbgl and more than 5 mbgl at Bharuwadih khurd village. In the area of 10 km radius ground water levels less than 3 mbgl are observed in the 42% villages, about 29% villages shows water level in the range of 3 to 5 mbgl and more than 5 in 29% villages.

5.2.1.3 Seasonal water level fluctuation (May 2022 Vs Nov. 2022)

Based on the pre-monsoon & post-monsoon data water level fluctuation in the study area is calculated & respective map (as shown in Fig 5.3) has also been prepared. It is observed that in the study area water level fluctuation varies from 1.59 to 7.16 meters. Lower range of water level fluctuation is also observed along the river course followed by > 6.4 to 6, & 2 to 4.

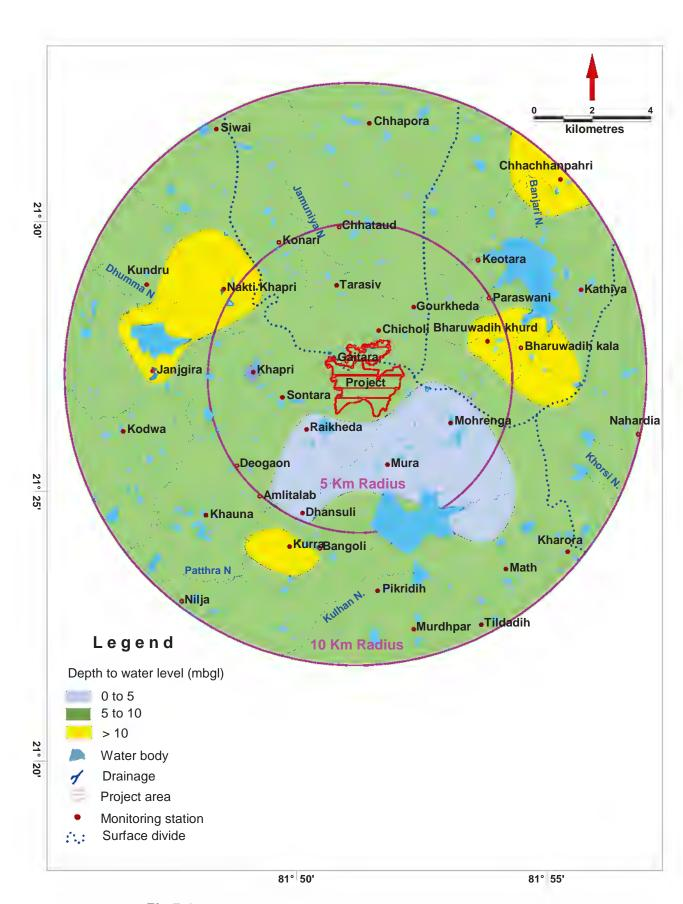


Fig.5.1: Pre-monsoon Depth to Water level map (May'2022)

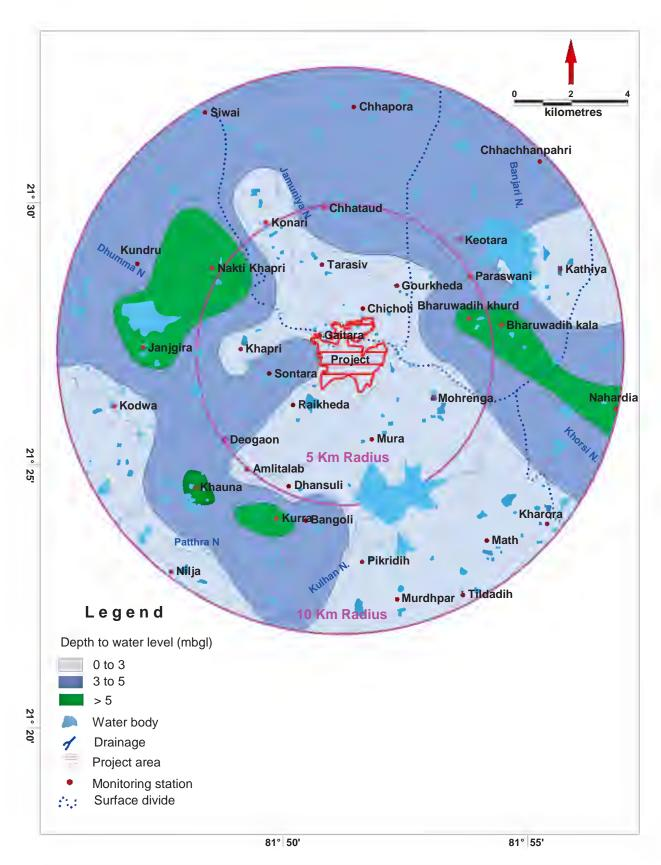
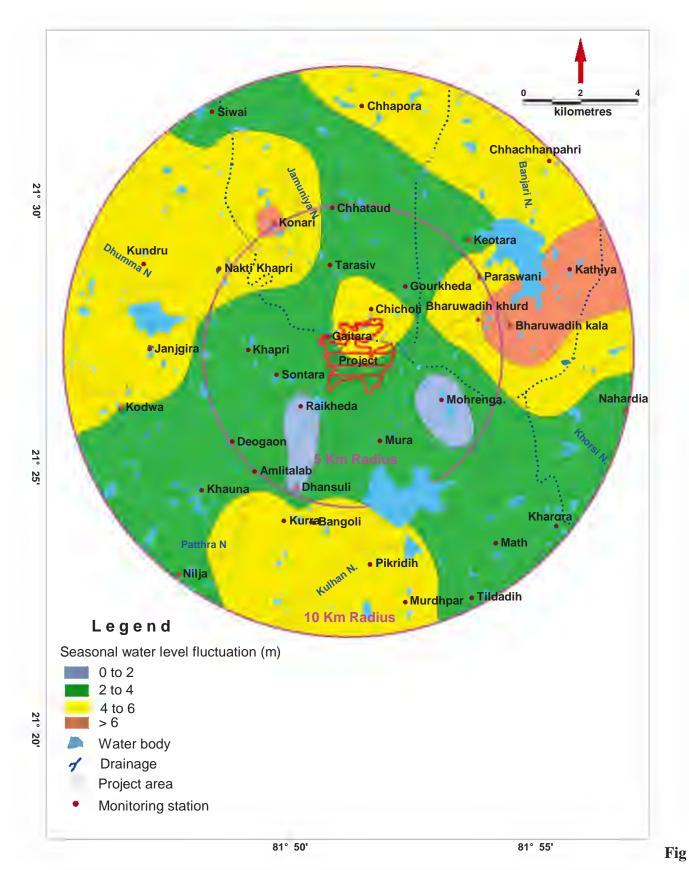


Fig.5.2: Post-monsoon Depth to Water level map (Nov.'2022)



5.3: Seasonal Water Level Fluctuation map (Nov.' 2022 Vs May' 2022)

5. 3 COMPARISONS OF WATER LEVELS OVER THE YEARS

The ground water levels in the area have been monitored 4 times in a year as mentioned earlier. Mean water level (2019-2021) has been compared with water levels of year 2022, for pre-monsoon and post-monsoon period separately in core and buffer zones, to assess the change in ground water levels over the years. Keeping this in view, the water level data of last twelve years has been analysed to assess the change in water level behaviour. The said water levels of year 2019-2021 (mean) compared with respect to year 2022 both for pre-monsoon and post-monsoon period separately for core and buffer zones are presented in **Table 5.2**.

5.3.1 WATER LEVEL CHANGES

The water level data for last four years have been analysed to assess decline or rise in the ground water level through fluctuation in water level within the study area. Ground water level data for year 2022 has been analysed for core and buffer zones and changes in water levels through fluctuation with respect to the mean water levels (2019-2021) for different seasons is observed and presented in **Table 5.2**.

5.3.1.1 PRE-MONSOON DEPTH TO WATER LEVEL TREND

While comparing mean pre-monsoon average water levels of (2019-2021) with that of 2022 (Table 5.2), it is found that all the villages in core zone (5 Km Radius) which are considered for analysis showing decline in the range of -0.2 to -0.8 m. except Gaukheda and Paraswani villages (Fig 5.5) which are showing rise of water level in the ranges of 0.16 to 0.18 m and 57 % of the villages in buffer zone (10 Km Radius) are showing decline in range of -0.1 to -0.8 m while 43 % villages are showing rising in water level in the range of 0.02 to 4.96 m as shown in Fig 5.6. The area showing falling trend more than 20 cm/yr are of considerable significance which is attributed to increase in draft in selective patches. In conclusion, if the decline per year is more than 0.20 m then for the period of four years it will be more than 0.8 m which is considered as significant but in the present scenario all the villages of core zone and buffer zone considered for analysis shows decline less than 0.8 m over the period of four years, so it is evident that in there is a marginal decline in water level trend in pre-monsoon period over the period of four years (Fig 5.4).

Table 5.2: Comparisons of water levels (2019-2021) with reference to water levels of the year 2022.

Sn	Village	Mean pre- monsoon (May' 2011 - May 21) (mbgl)	Mean post- monsoon (Nov' 2011 -Nov 21) (mbgl)	DTW May' 2022 (mbgl)	DTW Nov ¹ 2022 (mbgl	Change(m) Pre- monsoon	Change (m) post- monsoon
	•	•	5 Km Radiu	IS	•		
1	Amlitalab	4.40	1.60	5.20	2.10	-0.80	-0.50
2	Bharuwadih khurd	10.43	5.68	11.20	5.30	-0.77	0.38

3	Chhataud	7.80	3.86	8.36	4.60	-0.56	-0.74
4	Chicholi	7.20	1.72	7.89	2.50	-0.69	-0.78
5	Deogaon	6.03	3.07	6.79	3.80	-0.76	-0.73
6	Dhansuli	3.30	1.28	3.78	2.00	-0.48	-0.72
7	Gaitara	6.30	2.25	6.84	2.90	-0.54	-0.65
8	Gourkheda	5.80	2.33	5.64	2.10	0.16	0.23
9	Khapri	4.70	1.70	4.90	2.50	-0.20	-0.80
10	Mohrenga	2.99	1.51	3.69	2.10	-0.70	-0.59
11	Mura	4.20	1.20	4.69	1.80	-0.49	-0.60
12	Paraswani	9.06	4.34	8.88	3.34	0.18	1.00
13	Raikheda	4.01	2.01	4.63	2.80	-0.62	-0.79
14	Sontara	6.50	3.08	6.70	3.80	-0.20	-0.72
15	Tarasiv	5.01	1.92	5.78	2.00	-0.77	-0.08
	I		10 KM Radi	us			
16	Bangoli	9.62	4.70	9.60	4.20	0.02	0.50
17	Bharuwadih kala	12.34	6.44	12.70	5.54	-0.36	0.90
18	Chhachhanpahri	9.80	4.30	10.60	4.90	-0.80	-0.60
19	Chhapora	6.80	3.68	7.56	3.45	-0.76	0.23
20	Janjgira	10.02	4.89	10.40	5.60	-0.38	-0.71
21	Kathiya	8.45	2.95	7.63	1.30	0.82	1.65
22	Keotara	8.22	3.74	8.03	4.50	0.19	-0.76
23	Kharora	5.90	1.80	6.35	2.50	-0.45	-0.70
24	Khauna	9.04	5.54	8.77	5.27	0.27	0.27
25	Kodwa	6.20	2.10	6.00	2.00	0.20	0.10
26	Konari	7.80	2.98	7.50	1.30	0.30	1.68
27	Kundru	9.70	4.80	9.80	4.60	-0.10	0.20
28	Kurra	11.05	5.91	11.47	5.61	-0.42	0.30
29	Math	4.55	1.65	5.12	2.00	-0.57	-0.35
30	Murdhpar	12.19	5.80	7.23	2.30	4.96	3.50
31	Nahardia	8.02	4.51	8.47	5.20	-0.45	-0.69
32	Nakti Khapri	12.01	6.90	12.60	7.70	-0.59	-0.80
33	Nilja	5.90	2.05	5.70	2.01	0.20	0.04

34	Pikridih	6.89	1.91	7.56	2.70	-0.67	-0.79
35	Siwai	8.50	4.90	8.66	4.81	-0.16	0.09
36	Tildadih	5.80	2.05	5.71	2.80	0.09	-0.75

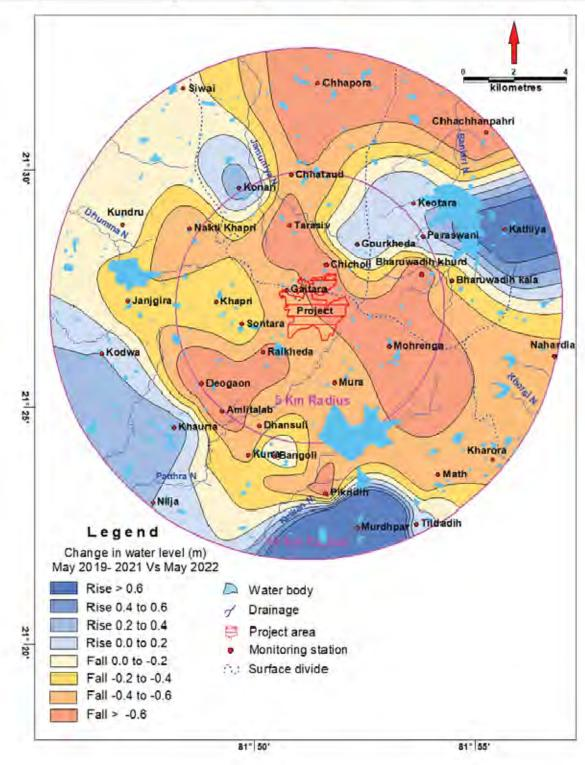
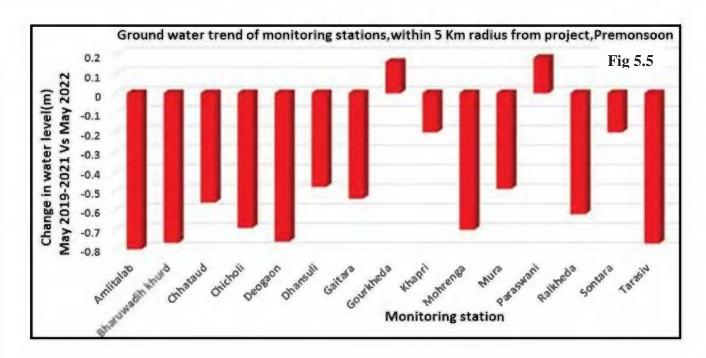
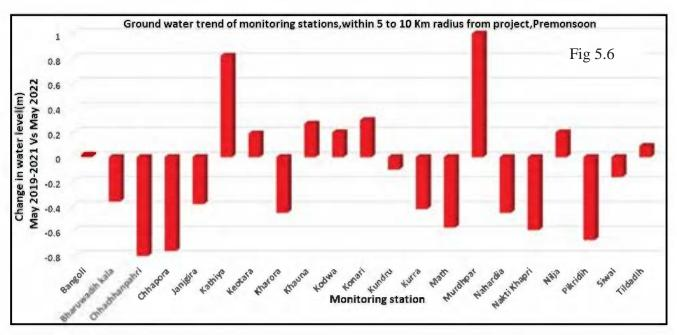


Fig 5.4: Pre-monsoon water level change (May'2019-2021 Vs May'2022)





5.3.1.2 POST-MONSOON DEPTH TO WATER LEVEL TREND

While comparing mean post-monsoon average water levels of (2019-2021) with that of 2022 (Table 5.2), it is found that 80% the villages in core zone (5 Km Radius) which are considered for analysis showing decline in the range of -0.08 to -0.8 m. remaining 40% of wells are showing rising water level in the range of 0.23 to 1.0 m. 43% village are showing decline in water level of -0.35 to -0.8 m. and remaining 57% village are showing rise in water level of 0.04 to 3.5 m. (Fig 5.7, Fig 5.8 and Fig 5,9). The area showing falling trend more than 20 cm/yr are of considerable significance which is attributed to increase in draft in selective patches.

In conclusion, if the decline per year is more than 0.20 m then for the period of four years it will be more than 0.8 m which is considered as significant but in the present scenario all the villages of core zone and buffer zone considered for analysis shows decline less than 0.8 m over the period of four years, so it is evident that in there is a marginal decline in water level trend in post-monsoon period over the period of four years.

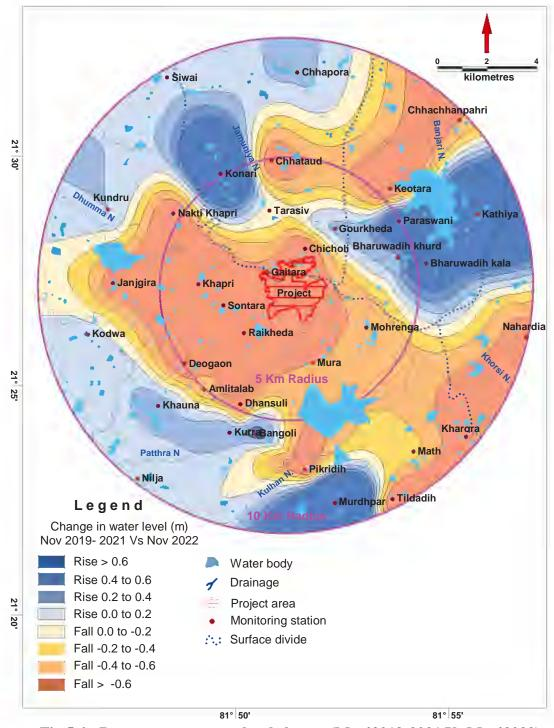
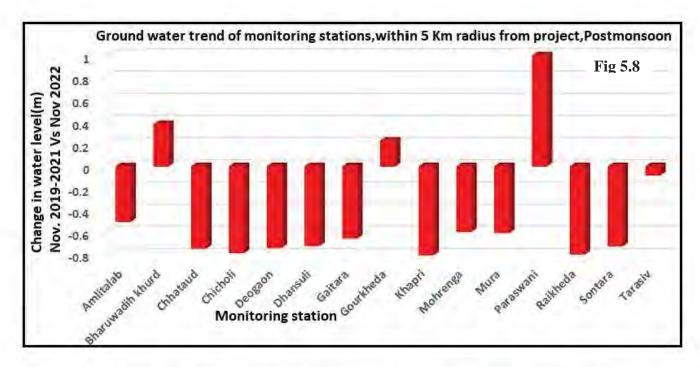
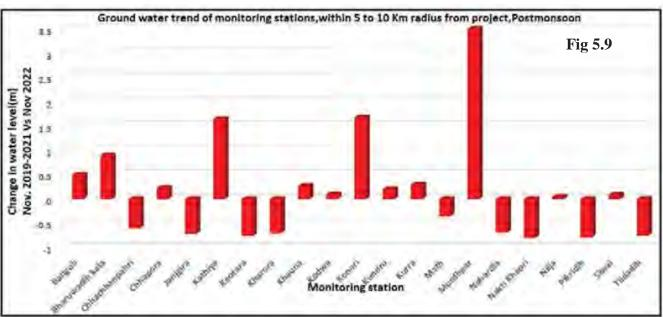


Fig 5.4: Post-monsoon water level change (May'2019-2021 Vs May'2022)





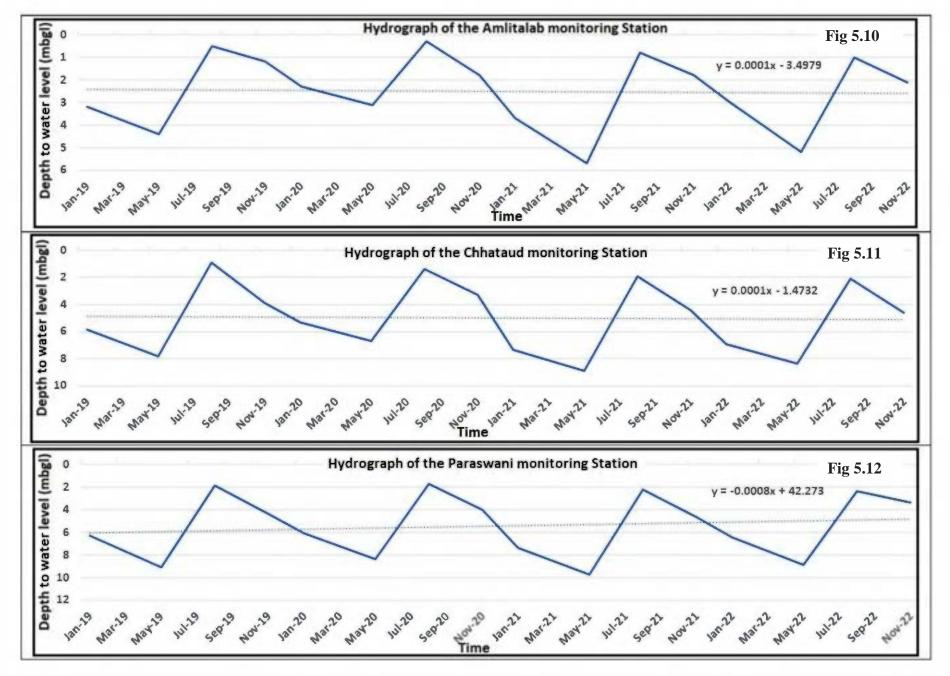
Overall, from the comparison of mean water levels of the year 2019 to 2021 with respect to the years 2022 in pre-monsoon period it is found that all the villages in core zone which are considered for analysis showing decline in the range of -0.2 to -0.8 m. except Gaukheda and Paraswani villages which are showing rise of water level in the ranges of 0.16 to 0.18 m and 57 % of the villages in buffer zone(10 Km Radius) are showing decline in range of -0.1 to -0.8 m while 43 % villages are showing rising in water level in the range of 0.02 to 4.96 m. In post-monsoon period, it is found that 80% the villages in core zone (5 Km Radius) which are considered for analysis showing decline in the range of -0.08 to -0.8 m. remaining 40% of wells are showing rising water level in the range of 0.23 to 1.0 m.ln Buffer zone abour 43% village are showing

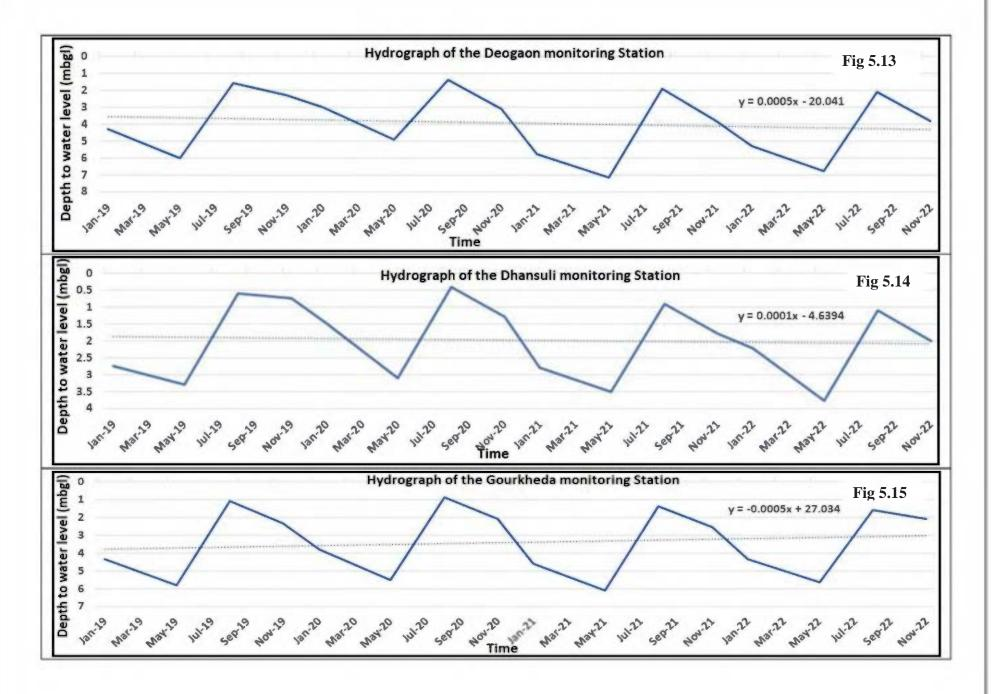
decline in water level of -0.35 to -0.8 m. and remaining 57% village are showing rise in water level of 0.04 to 3.5 m. The area showing falling trend more than 20 cm/yr are of considerable significance which is attributed to increase in draft in selective patches.

In conclusion, if the decline per year is more than 0.20 m then for the period of four years it will be more than 0.8 m which is considered as significant but in the present scenario all the villages of core zone and buffer zone considered for analysis shows decline less than 0.8 m over the period of four years, so it is evident that in there is a marginal decline in water level trend in pre and post-monsoon period over the period of four years.

5.4 HYDROGRAPHS:

The variation in ground water level recorded systematically for a longer period can be plotted in the form of graph (hydrograph). This trend is also depicted from the individual hydrographs of monitoring stations. Some representative hydrographs are given below for core and buffer zone for the period of January'2019 to November'2022 in **Fig 5.10 to Fig 5.15.** These representative hydrographs presented here also shows the decline in water levels over the period of observation. The decline rate is more in core zone and comparatively low in buffer zone.





5.4 AQUIFER PARAMETERS:

The aquifer parameters are essentially required for the estimation of mine seepage as well as planning the ground water withdrawal for open cast mining. Accordingly, pumping test has been carried out for determination of aquifer parameters accurately. The aquifer parameters of study area covered by limestone are described below.

The transmissivity values of phreatic aquifer tapped in open well in general varies from 4 to 8.5 m²/day while specific capacity ranges from 15 to 40 lpm/m/day. However, for deep aquifer the transmissivity ranges from 15-32 m²/day and at places it ranges up to 40 m²/day. The potential fractures for boreholes up to 100 mbgl depth in the area are recorded at various depths i.e. 40-45, 60-65, 75-80, 90-95 mbgl and are 4 to 5 in numbers.

To verify the aquifer parameters of the aquifer present in the area pumping test has been carried out on a private /public bore well at Raikeda and Mohrenga village (close to Project). The results and data interpretation is discussed below

Raikheda
Tilda
Raipur
Chattisgarh
28/11/2019
1000 minutes
5 hp
45 m.
10
0.8
6.5
5

	Table 5.3: Pumping Data observation well												
Sl.no.	Time since pumping started	1	Reading n)	DTW (mbmp)	Draw Down	Remarks							
	(min)	Hold Cut		(momp)	(m)								
1	1	20	13.50	6.50	0.00								
2	2	20	13.30	6.70	0.20								
3	3	20	13.10	6.90	0.40								
4	4	20	13.00	7.00	0.50								

5	5	20	12.95	7.05	0.55
6	6	20	12.70	7.30	0.80
7	7	20	12.55	7.45	0.95
8	8	20	12.40	7.60	1.10
9	9	20	12.20	7.80	1.30
10	10	20	12.00	8.00	1.50
11	12	20	11.60	8.40	1.90
12	14	20	11.50	8.50	2.00
13	16	20	11.20	8.80	2.30
14	18	20	11.01	8.99	2.49
15	20	20	10.80	9.20	2.70
16	25	20	10.50	9.50	3.00
17	30	20	10.20	9.80	3.30
18	40	20	10.00	10.00	3.50
19	50	20	9.68	10.32	3.82
20	60	20	9.30	10.70	4.20
21	80	20	9.10	10.90	4.40
22	100	20	8.80	11.20	4.70
23	200	20	8.30	11.70	5.20
24	300	20	7.80	12.20	5.70
25	400	20	7.50	12.50	6.00
26	500	20	7.35	12.65	6.15
27	600	20	7.22	12.78	6.28
28	700	20	7.09	12.91	6.41
29	800	20	7.00	13.00	6.50
30	900	20	6.90	13.10	6.60
31	1000	20	6.88	13.12	6.62

The pumping test data has been analyzed by Jacob's straight line method of the pumping data of the observation well. The calculation is given below.

Formulae: $T=2.3Q/4\pi\Delta s$

K==T/b &

$$S = 2.25 \ T \ t_o / r^2$$

Where,

 $T = kD = Transmissivity, m^2/day$

K =Permeability

B= Thickness of aquifer

 $Q = Discharge m^3/day$

r = Distance (m) between PW & OW

 $\Delta s = Slope$ of straight line per log cycle of time

S = Storage coefficient

to= time in days at zero drawdown

On the basis of above formulae, the calculated parameters are as follows.

$$T=30.42 \text{ m}^2/\text{day}, K=2.3765 \text{ m/day } \&$$

$$S = 7.041 \text{ X} 10^{-5}$$

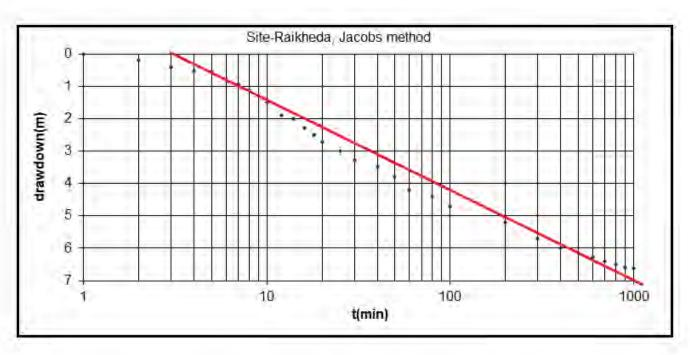


	Table 5.3: Recuperation Data													
Time since pumping started in min(t)	Time since pumping stopped in min (t')	t/t'	Tape rea Hold	ding (m) Cut	DTW (mbmp)	RDD (m)	Remarks							
1001	1	1001.00	20	6.88	13.12	6.62								
1002	2	501.00	20	7	13	6.5								

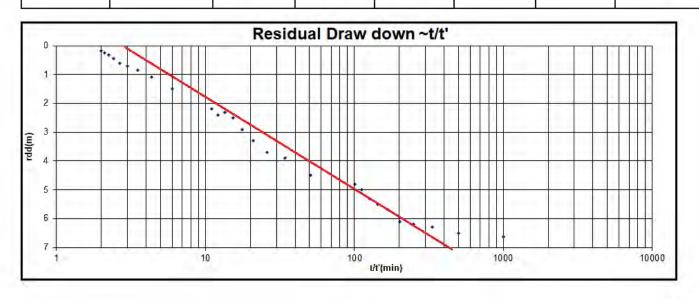
1003	3	334.33	20	7.1	12.9	6.4	
1004	4	251.00	20	7.29	12.71	6.21	
1005	5	201.00	20	7.4	12.6	6.1	
1006	6	167.67	20	7.5	12.5	6	
1007	7	143.86	20	7.66	12.34	5.84	
1008	8	126.00	20	7.89	12.11	5.61	
1009	9	112.11	16	4.1	11.9	5.4	
1010	10	101.00	16	4.5	11.5	5	
1020	20	51.00	16	5	11	4.5	
1030	30	34.33	16	5.6	10.4	3.9	
1040	40	26.00	16	5.8	10.2	3.7	
1050	50	21.00	16	6.2	9.8	3.3	
1060	60	17.67	16	6.6	9.4	2.9	
1070	70	15.29	16	6.99	9.01	2.51	
1080	80	13.50	16	7.18	8.82	2.32	
1090	90	12.11	16	7.1	8.9	2.4	
1100	100	11.00	16	7.3	8.7	2.2	
1200	200	6.00	16	8	8	1.5	
1300	300	4.33	16	8.4	7.6	1.1	
1400	400	3.50	16	8.64	7.36	0.86	
1500	500	3.00	16	8.8	7.2	0.7	
1600	600	2.67	16	8.9	7.1	0.6	
1700	700	2.43	16	9.05	6.95	0.45	
1800	800	2.25	16	9.18	6.82	0.32	
1900	900	2.11	16	9.26	6.74	0.24	
2000	1000	2.00	16	9.32	6.68	0.18	

Formulae:

$$T=2.3Q/4\pi\Delta s$$
, $K=T/b$

On the basis of above formulae, the calculated parameters are as follows.

$$T=30.42 \text{ m}^2/\text{day}, K=2.3765 \text{ m/day}$$



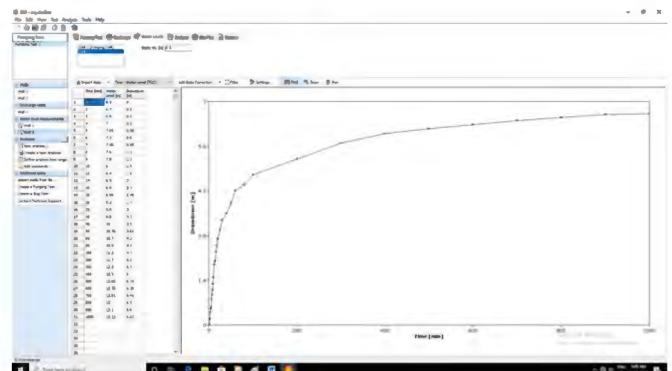


Fig 5.4: Pumping water level data plot in Aquifer test soft ware

Village			Mohrenga		
Block			Tilda		
District			Raipur		
State			Chattisgarh		
Date			26-11-2022		
Duration			300 minutes		
Capacity	of pump		3 hp		

Distance of	of OW from	pump well		30 m.				
Thickness	of the aqui	ifer		20				
MP(magl)				0.8				
SWL(mbm				9				
Discharge				4.8				
3.	Pumpir	ng Data			Recupe	ration Da	ta	
Sl.no.	Time since pumping started (min)	DTW (mbmp)	Draw Down (m)	Time since pumping started in min(t)	Time since pumping stopped in min (t')	t/t'	DTW (mbmp)	RDD (m)
1	1	9.1	0.1	301	1	301	15.4	6.4
2	2	9.5	0.5	302	2	151	14.3	5.3
3	3	9.8	0.8	303	3	101	13.7	4.7
4	4	10	1	304	4	76	13.3	4.3
5	5	10.2	1.2	305	5	61	13.2	4.2
6	6	10.45	1.45	306	6	51	13	4
7	7	10.6	1.6	307	7	43.86	12.9	3.9
8	8	10.78	1.78	308	8	38.5	12.8	3.8
9	9	10.9	1.9	309	9	34.33	12.67	3.67
10	10	11	2	310	10	31	12.6	3.6
11	12	11.3	2.3	312	12	26	12.2	3.2
12	14	11.56	2.56	314	14	22.43	11.9	2.9
13	16	11.7	2.7	316	16	19.75	11.7	2.7
14	18	11.89	2.89	318	18	17.67	11.4	2.4
15	20	11.97	2.97	320	20	16	11.1	2.1
16	25	12.3	3.3	325	25	13	11	2
17	30	12.7	3.7	330	30	11	10.9	1.9
18	40	13	4	335	35	9.57	10.7	1.7
19	50	13.2	4.2	340	40	8.5	10.5	1.5
20	60	13.37	4.37	350	50	7	10.2	1.2
21	80	13.6	4.6	360	60	6	10	1
22	100	13.8	4.8	370	70	5.29	9.9	0.9
23	120	13.9	4.9	380	80	4.75	9.8	0.8
24	140	14	5	390	90	4.33	9.7	0.7
25	160	14.09	5.09	400	100	4	9.6	0.6
26	180	14.21	5.21	450	150	3	9.51	0.51
27	200	14.3	5.3	500	200	2.5	9.39	0.39
28	250	14.9	5.9	550	250	2.2	9.27	0.27
29	300	15.3	6.3	600	300	2	9.2	0.2

The pumping test data has been analyzed by Jacob's straight line method of the pumping data of the observation well. The calculation is given below.

Formulae:

 $T=2.3Q/4\pi\Delta s$,K==T/b & S=2.25 T t_o/r^2

Where,

 $T = kD = Transmissivity, m^2/day, K = Permeability.D = Thickness of aquifer$

 $Q = Discharge m^3/day$

r = Distance (m) between PW & OW

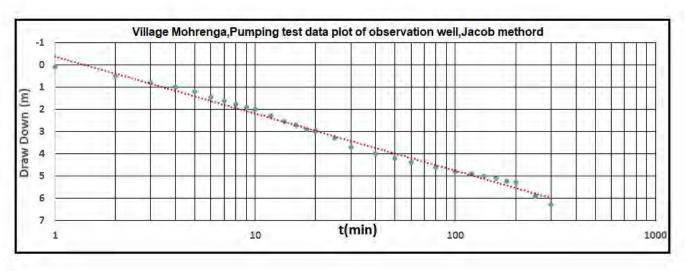
 Δs = Slope of straight line per log cycle of time

S = Storage coefficient

 $t_o \!\!=\! time$ in days at zero drawdown

On the basis of above formulae, the calculated parameters are as follows.

$$T=38.33 \text{ m}^2/\text{day}, K=1.91 \text{ m/day} \& S=3.83 \text{ X}10^{-5}$$

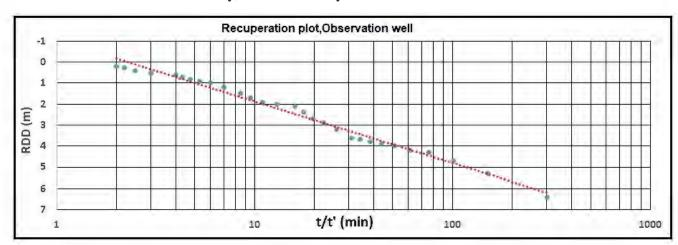


Formulae:

$$T=2.3Q/4\pi\Delta s$$
, $K=T/b$

On the basis of above formulae, the calculated parameters are as follows.

$$T = 34.37 \text{ m}^2/\text{day}, K = 1.718 \text{ m/day}$$



6. SURFACE GEOPHYSICAL SURVEY

Surface geophysical survey comprised of Ten Vertical Electrical Sounding (VES) have been conducted at ten different locations after S1 during the period 01.07.2020 to 11.07.2020 & 10.11.2022 to 15.11.2022 to know the subsurface condition in parts of Tilda block, Raipur district, Raipur, Chhattisgarh. The VES location is given in Fig No: 6.1.

6.1 Resistivity Survey:

Using Ohm's law electrical resistivity of sub-surface geologic formation is determined through artificially energizing the subsurface and carrying measurements on the ground surface. Contrast in resistivity value of an individual layer with the surrounding or effective presence (dependent of its relative resistivity and thickness) makes it detectable.

In the electrical resistivity method, a known amount of electrical current (I) is sent into the ground through a pair of electrode (called current electrodes) and the potential (δV) developed because of the resistance offered by the subsurface due to the passage of this current is measured across another pair of electrodes (potential electrodes) planted into the ground. The ratio between the potential measured and the corresponding current sent into the ground yields the resistance 'R' of the ground to a depth depending upon the spacing between the two current electrodes. Through the multiplication of this value of 'R' by a geometric factor a parameter called the apparent resistivity " ρ_a " is computed. Both the parameters, apparent resistivity ' ρ_a ' and the resistance 'R' contain the information on the geoelectric characteristics of the subsurface. In practice, there exist several configurations but most commonly used are the Wenner and Schlumberger configurations.

In this survey microprocessor based resistivity meter CRM-500 was used. For the present study Vertical Electrical Sounding (VES) have been carried out using Schlumberger configuration. Maximum spreads were 200m (AB) for sounding.

6.2 Vertical Electrical Sounding (VES)

VES is a process by which the depth investigation is made. In this, the center is fixed and the measurements are made by successively increasing the electrode spacing. The apparent resistivity values obtained with increasing values of electrode separations are used to estimate the thickness and resistivity's of the subsurface formations. In Schlumberger sounding arrangement (Figure-6), all the four electrodes are kept in a line symmetrically over a point '0', with inner (Potential) electrodes kept closer. For increasing the depth of investigation the current electrodes C_1 and C_2 are moved apart

symmetrically from the centre point '0' keeping the potential electrodes fixed. The separation between the potential electrodes is changed only when the potential between them drops to allow value during the course of sounding. The apparent resistivity for each electrode separation is calculated by multiplying the resistance 'R' with Schlumberger configuration factor 'K' (which is called as geometrical factor).

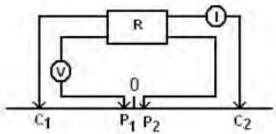


Fig 6.2 (A): Schlumberger electrode configuration

The formula is: $\rho_a = \pi R \{(C_1C_2/2)^2 - (P_1P_2/2)^2\} / P_1P_2 \text{ or } \rho_a = KR$

Where 'K' is the geometric factor for Schlumberger configuration,

C₁C₂ is current electrode spacing

P₁P₂ is potential electrode spacing

Equipment

The geophysical methods are useful in constructing a picture of the subsurface hydrogeological conditions in totally virgin areas. It is based upon measurement of earth electrical properties. In the present study the resistivity surveys have been carried out by using Aquameter CRM 500 an indigenous microprocessor based Resistivity Meter (Fig.-6.2 B).

Aquameter CRM 500 is a high power version (40 Watt) which is useful for any type of soil specially preferred for low resistivity soil of the coastal region. It can penetrate current down to 500 meters. It is

a popular instrument, because of its single button operation deep penetration, accurate and reliable result, even in adverse field conditions. The instrument has a facility to measure self-potential (SP) which is useful in mineral prospecting and environmental studies.

Fig 6.2 (B): Aquameter CRM 500



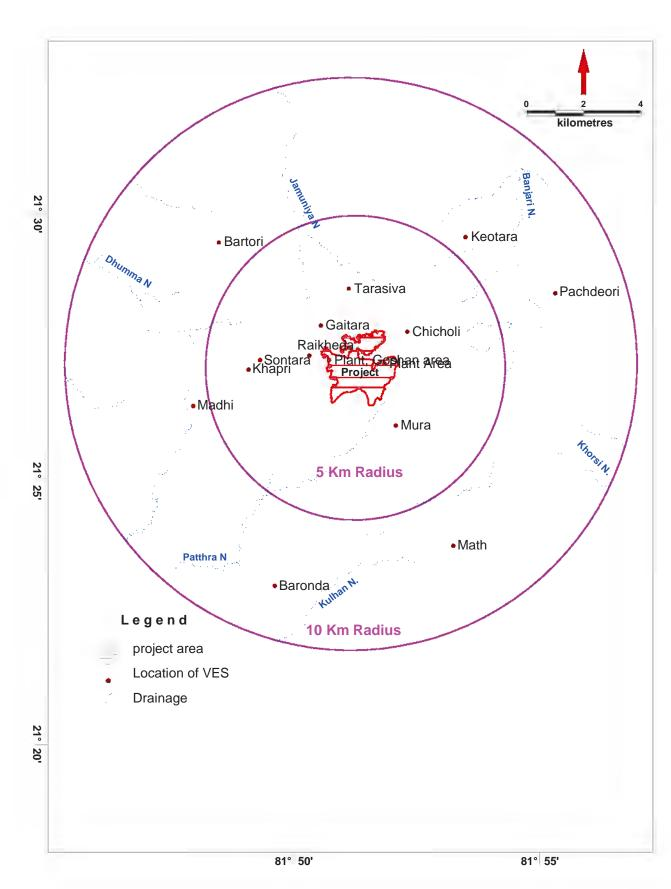


Fig-6.1: Location of VES

6.3 Data Analysis and Interpretation

Surface geophysical survey comprised of nine Vertical Electrical Sounding (VES) has been conducted at ten different locations during the period 01.07.2020 to 11.07.2020 & 10.11.2022 to 15.11.2022 to identify the subsurface condition of the study area. The observed resistance values from the instrument have been multiplied with geometric factor (K) to get the apparent resistivity values for each electrode spacing. The apparent resistivity values for different potential dipole were brought to single common potential dipole. The field apparent resistivity data were plotted on log-log graph paper against the half current electrode separation to get the VES curves (X axis- $C_1C_2/2$ value and Y axis apparent resistivity value).

These data of $C_1C_2/2$ and apparent resistivity were interpreted with the help of two layer master curve by curve matching technique and further checked with the help of IPI2WIN software. The final results were corroborated with the known hydrogeological conditions existing in the area. The geoelectric layer parameters (layer resistivity and layer thickness) were obtained for each VES. The interpreted results are given in the table 6.3. The field curves of VES are given in Fig 6.3, 6.4, 6.5 6.12 and the field data of VES are shown in Table 6.1 and 6.2.

6.4 Discussion of result

A total 15 numbers of VES has been carried out at various villages of the study area (Details of locations is given in fig.6.1). Aquameter CRM 500 Resistivity meter has been used for conducting the VES. Schlumberger and half Schlumberger configurations have been used for conducting the VES survey. The maximum current electrode spread for conducting VES was 240m (AB). Location of VES points are given below in fig.-6.1.

The data is plotted on double logarithmic graph paper and matched with standard curves to know the true resistivity and thickness of various layers. The data is also interpreted by Computer using IPI2WIN software to verify the results of partial curve matching. From interpreted results of VES the resistivity and thickness of different layers are given in table 6.3.

VES-1:

It is a HA type curve and it has four layer. The topmost layer having resistivity value of 112 Ω -m may be laterite whereas the second layer may be weathered limestone with resistivity of 23.5 Ω -m. The third layer may be fractured limestone with resistivity of 110 Ω -m while, the last layer may be massive

limestone having resistivity of 1405 Ω -m. The thickness of topmost layer was 1.7 m and the second layer & third layer thickness were 5.4 and 4.8 m respectively.

VES-2:

It is also a HA type curve and it has four layer. The topmost layer having resistivity value of 50 Ω -m may be top soil whereas the second layer may be weathered limestone with resistivity of 10.5 Ω -m. The third layer may be highly fractured limestone with resistivity of 28 Ω -m while, the last layer may be massive limestone having resistivity of 235 Ω -m. The thickness of topmost layer was 1.5 m and the second layer & third layer thickness were 18 and 16 m respectively.

VES-3:

It is also a HA type curve and it has four layer. The topmost layer having resistivity value of 215 Ω -m is lateritic soil whereas the second layer is weathered limestone with resistivity of 30 Ω -m. The third layer may be fractured limestone with resistivity of 125 Ω -m while, the last layer may be massive limestone having resistivity of 550 Ω -m. The thickness of topmost layer is 2.1 m and the second layer & third layer thickness were 14.3 and 10.4 m respectively.

VES-4:

It is QH type curve and it has four layers. The topmost layer having resistivity value of 175Ω -m is lateritic soil whereas the second layer is weathered limestone with resistivity of 62Ω -m. The third layer may be highly fractured limestone with resistivity of 16.5Ω -m while, the last layer may be massive limestone having resistivity of 175Ω -m. The thickness of topmost layer is 1.3 m and the second layer & third layer thickness were 5 and 32 m respectively.

VES-5:

It is also a QH type curve and it has four layer. The topmost layer having resistivity value of 170 Ω -m is lateritic soil whereas the second layer is weathered limestone with resistivity of 30 Ω -m. The third layer may be highly fractured limestone with resistivity of 14 Ω -m while, the last layer may be massive limestone having resistivity of 165 Ω -m. The thickness of topmost layer is 1.5 m and the second layer & third layer thickness were 4 and 16.5 m respectively.

VES-6:

It is also a QH type curve and it has four layers. The topmost layer having resistivity value of 105 Ω -m is lateritic soil whereas the second layer is weathered limestone with resistivity of 23 Ω -m. The third layer may be highly fractured limestone with resistivity of 13 Ω -m while, the last layer may be massive limestone having resistivity of 105 Ω -m. The thickness of topmost layer is 1.8 m and the second layer & third layer thickness were 2 and 18 m respectively.

VES-7:

It is also a QH type curve and it has four layers. The topmost layer having resistivity value of 245 Ω -m is lateritic soil whereas the second layer is weathered limestone with resistivity of 78 Ω -m. The third layer may be highly fractured limestone with resistivity of 19 Ω -m while, the last layer may be massive limestone having resistivity of 220 Ω -m. The thickness of topmost layer is 1.8 m and the second layer & third layer thickness were 3.5 and 16 m respectively.

VES-8:

It is a HA type curve and it has four layer. The topmost layer having resistivity value of 115 Ω -m is lateritic soil whereas the second layer is weathered limestone with resistivity of 17 Ω -m. The third layer may be fractured limestone with resistivity of 120 Ω -m while, the last layer may be massive limestone having resistivity of 285 Ω -m. The thickness of topmost layer is 1.5 m and the second layer & third layer thickness were 8.5 and 11.3 m respectively.

VES-9:

It is also a HA type curve and it has four layer. The topmost layer having resistivity value of 50 Ω -m is top soil whereas the second layer is weathered limestone with resistivity of 22.5 Ω -m. The third layer may be fractured limestone with resistivity of 30 Ω -m while, the last layer may be limestone having resistivity of 65 Ω -m. The thickness of topmost layer is 1.3 m and the second layer & third layer thickness were 10.6 and 21.2 m respectively.

VES-10:

It is also a QH type curve and it has four layers. The topmost layer having resistivity value of 75 Ω -m is lateritic soil whereas the second layer is weathered limestone with resistivity of 38 Ω -m. The third layer may be highly fractured limestone with resistivity of 12.5 Ω -m while, the last layer may be massive limestone having resistivity of 160 Ω -m. The thickness of topmost layer is 2.8 m and the second layer & third layer thickness were 2.5 and 8.2 m respectively.

65|P a g e

6.5 Conclusions & Recommendations

From the interpretation of resistivity survey we got the following outcome.

The thickness of lateritic topsoil varies from 1.3 meter to 2.8 meters with resistivity range from 50 Ω -m to 245 Ω -m.

The thickness of weathered formation varies from 2.0 meter to 14.3 meters and the resistivity range is $10.5 \ \Omega$ -m to $78 \ \Omega$ -m.

Third layer mostly indicates fracture zones and the thickness of this layer varies from 4.8 meters to 23.2 meters and resistivity range is 13Ω -m to 125Ω -m.

The last layer is massive formation which shows high electrical resistivity with the range of 65 Ω -m to 550 Ω -m.

	Table-6.1: VES Data													
VI	ES 1	VI	ES 2	VES 3		V	VES 4		VES 5					
Loca	ation:	Location:		Loca	ation:	Loc	cation:	Lo	cation:					
M	ura	Chi	choli	Bai	Bartori Tarsiva Bar		ronda							
Lati	tude:	Lati	tude:	Lati	tude:	Lat	itude:	La	atitude:					
N21°20	6' 17.52"	N21°27' 46.93"		N 21° 2	9' 27.83"	N 21° 2	28' 35.50"	N 21°	23' 04.37"					
Long	gitude:	Long	gitude:	Long	gitude:	Lon	gitude:	Lo	ngitude:					
E 81° 5	2' 04.72"	E 81° 5	2' 19.08"	E 81° 4	8' 29.82"	E 81° 5	51' 08.38"	E 81°	49' 37.50"					
D	ate:	D	ate:	Date:		Г	Date:		Date:					
Altitude: 303 m		Altitud	e: 314m	Altitud	e: 299m	Altitude: 310m		Altit	ude: 286m					
AB/2	App. R	AB/2	App. R	AB/2	App. R	AB/2	App. R	AB/2	App. R					
2	98.69	2	37.57	2	205.53	2	268.75	2	224.69					
3	74.32	3	34.38	3	153.85	3	179.55	3	174.34					
4	58.50	4	26.14	4	121.97	4	127.57	4	131.31					
5	47.81	5	19.52	5	94.65	5	92.70	5	102.46					
6	38.02	6	15.49	6	76.03	6	70.40	6	76.03					
8	32.60	8	12.54	8	52.67	8	45.14	8	42.64					
10	35.30	10	11.77	10	43.14	10 62.76		10	23.53					
12	39.68	12	11.70	12	35.78	5.78 12 4		12	15.25					
14	44.12	14	11.77	14	35.53	14	36.38	14	11.77					
16	48.26	16	11.23	16	33.31	16	31.04	16	10.30					

18	53.93	18	12.48	18	36.66	18	30.31	18	11.77
20	57.64	20	11.03	20	38.38	20	26.26	20	12.94
25	66.60	25	13.84	25	49.25	25	23.53	25	15.65
30	68.64	30	14.98	30	55.27	30	16.98	30	18.91
35	77.90	35	15.40	35	67.37	35	19.62	35	23.34
40	80.94	40	16.85	40	77.37	40	21.39	40	26.26
45	81.14	45	18.40	45	77.20	45	22.17	45	27.79
50	80.33	50	20.12	50	86.85	50	24.70	50	30.57
60	96.70	60	23.71	60	112.90	60	24.77	60	40.84
70	92.30	70	27.12	70	119.75	70	31.08	70	46.66
80	94.23	80	30.40	80	136.21	80	34.26	80	52.90
90	102.56	90	34.84	90	159.66	90	37.29	90	60.10
100	116.34	100	38.45	100	148.19	100	41.02	100	67.08

Table-6.2: VES Data

VES	S 6	VE	S 7	VI	ES 8	VE	S 9	VES 10	
Locat	tion:	Loca	tion:	Loc	ation:	Loca	tion:	Loc	ation:
Raikł	neda	Ma	ath	Sor	ntara	Plant	Area	Plan	t Area
						(Pump House)		(Gosha	an Area)
Latitu	ude:	Latit	ude:	Lati	itude:	Latitude:		Lat	itude:
N 21° 27	" 19.50"	N 21° 23	3' 44.91"	N 21° 2	7' 15.25"	N 21° 27	7' 10.55"	N 21° 2	27' 15.19'
Longi	tude:	Long	itude:	Long	gitude:	Long	itude:	Long	gitude:
E 81° 50	' 20.11"	E 81° 53	3' 14.98"	E 81° 4	19' 20.11'	E 81° 51' 50.69"		E 81° 5	60' 43.66"
Dat	Date:		Date:		Date:		ıte:	D	ate:
Altitude	: 311m	Altitude	e: 302m	Altitud	le: 301m	Altitude	e: 305m	Altituc	le: 308m
AB/2	App.	AB/2	App.	AB/2	App.	AB/2	App.	AB/2	App. R
2	171.12	2	211.86	2	232.99	2	33.80	2	72.88
3	134.06	3	169.14	3	143.43	3	26.74	3	69.46
4	102.06	4	143.13	4	98.95	4	25.51	4	67.83
5	72.21	5	121.00	5	63.43	5 24.40		5	58.55
6	50.69	6	101.38	6	45.06	6 25.34		6	52.10
8	27.59	8	67.72	8	35.11	8	27.59	8	40.13
10	19.61	10	50.99	10	39.22	10	27.46	10	35.30

12	14.79	12	36.15	12	37.01	12	26.69	12	28.96
14	16.23	14	28.33	14	41.53	14	28.29	14	26.47
16	15.98	16	24.17	16	45.42	16	28.39	16	25.10
18	14.88	18	21.24	18	49.99	18	33.28	18	26.96
20	17.02	20	21.32	20	57.10	20	30.33	20	27.30
25	19.25	25	23.82	25	59.70	25	25.21	25	28.54
30	20.20	30	28.42	30	79.67	30	26.08	30	34.32
35	20.52	35	31.89	35	84.98	35	27.18	35	39.22
40	22.44	40	36.74	40	97.20	40	26.76	40	41.18
45	23.94	45	43.11	45	101.17	45	26.83	45	45.76
50	25.39	50	48.23	50	116.43	50	28.03	50	48.53
60	29.54	60	59.11	60	133.82	60	28.77	60	58.42
70	34.73	70	69.09	70	157.82	70	29.06	70	63.73
80	36.15	80	81.91	80	177.55	80	30.16	80	62.74
90	39.92	90	91.63	90	201.04	90	32.67	90	66.39
100	44.46	100	101.13	100	209.26	100	33.46	100	65.72

Table-6.3: Interpreted Results of VES													
VES	La	yer Resistivi	ity(in Ohm-	Layer Thickness(in m)									
No	ρ1	ρ2	ρ3	ρ ₄	h ₁	\mathbf{h}_2	h ₃						
VES-1	112	23.5	110	140	1.7	5.4	4.8						
VES-2	50	10.5	28	235	1.5	18.0	16.0						
VES-3	215	30	125	550	2.1	14.3	10.4						
VES-4	175	62	16.5	175	1.3	5.0	32.0						
VES-5	170	30	14	165	1.5	4.0	16.5						
VES-6	105	23	13	105	1.8	2.0	18.0						
VES-7	245	78	19	220	1.8	3.5	16.0						
VES-8	115	17	120	285	1.5	8.5	11.3						
VES-9	50	22.5	30	65	1.3	10.6	21.2						
VES-10	75	38	12.5	160	2.8	2.5	8.2						

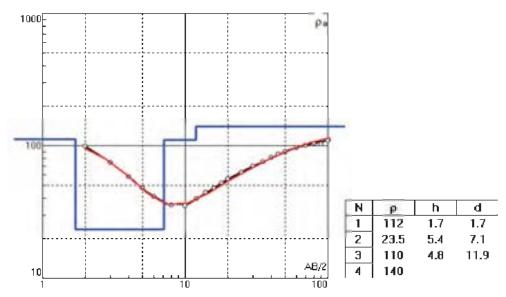


Fig-6.3: VES Curve and interpreted results at Mura (VES 1) $\,$

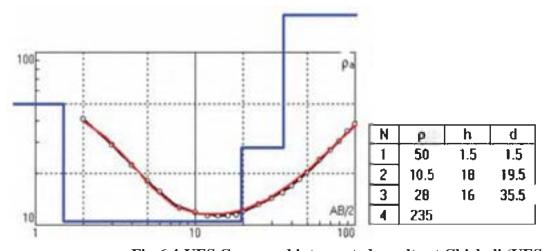


Fig-6.4:VES Curve and interpreted results at Chicholi (VES 2)

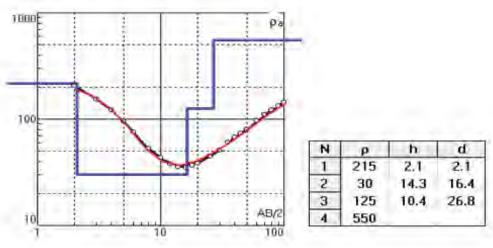


Fig-6.5: VES Curve and interpreted results at Bartori (VES 3)

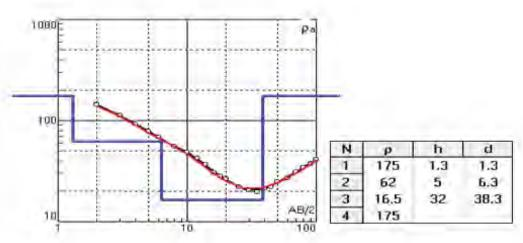


Fig-6.6: VES Curve and interpreted results at Tarsiva (VES 4)

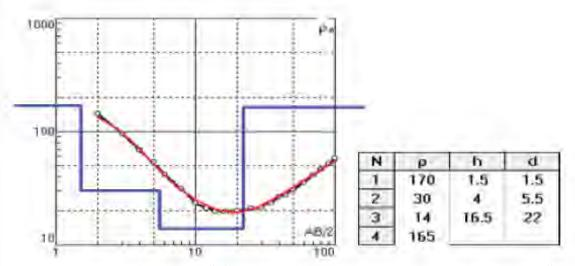


Fig 6.7: VES Curve and interpreted results at Baronda - (VES 5)

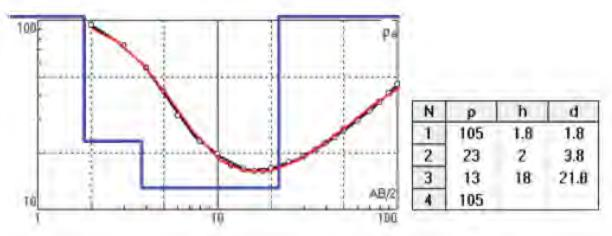


Fig-6.8: VES Curve and interpreted results at Raikheda - (VES 6)

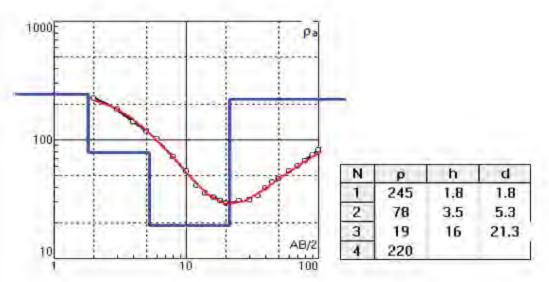


Fig-6.9: VES Curve and interpreted results at Math(VES 7)

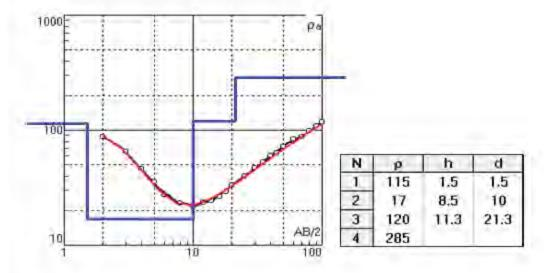


Fig-6.10: VES Curve and interpreted results at Sontara(VES8)

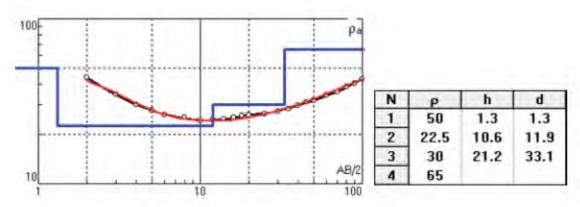


Fig-6.11: VES Curve and interpreted results at Plant Area (Pump House)(VES 9)

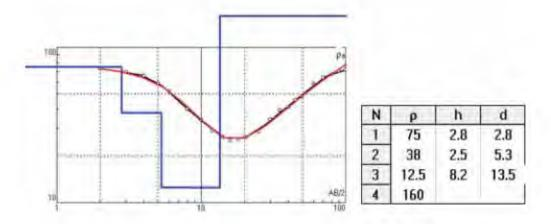


Fig-6.12: VES Curve and interpreted results at Plant Area (Goshan Area) (VES10)

FIG 6.13: PHOTOGRAPHS OF GEOPHYSICAL SURVEY IN VARIOUS VILLAGES IN STUDY AREA

















7. GROUND WATER RESOURCES

The ground water resources for the study area were assessed as per methodology recommended by ground water estimation committee'2015. The resources were calculated by Infiltration method due to non-availability of long term water level data and fluctuation in the area. The rain fall recharge was calculated by Rainfall Infiltration method. Domestic water requirement has been estimated based on population as per Census 2011 by taking the average per capita consumption as 60 liter per day by considering 100% dependence of total population on ground water. The ground water draft for irrigation was calculated from number of ground water abstraction structure.

7.1: GROUND WATER RECHARGE:

- a) Total geographical area in ha. = 31400
- **b**) Area not suitable for ground recharge in ha. =Nil
- c) Area suitable for ground recharge in ha. =31400
- **d)** Average water level:

Pre-monsoon = 6.81mbgl.

Post-monsoon = 1.88mbgl.

- e) Normal annual rain fall = 1.04 m.
- f) Normal monsoon rain fall = 0.88 m.
- g) Normal non monsoon rain fall = 0.16 m
- h) Ground Water Recharge by rain fall infiltration method The rain fall infiltration factors for different formations have been taken as those recommended by GEC 2015. The equation used for computation of recharge is

$$R_{rf} = NAR \times A \times RFI$$

Where,

 R_{rf} = Recharge from rainfall

NAR = Normal annual rain fall

A = Area of the unit in ha

RIF = Rain fall infiltration factor

Recharge from rainfall = $1.04 \times 31400 \times 0.06$

= 1959.36 ham.

Return seepage from surface water irrigation

Crop	Area	Average depth	Irrigation water	Water	Seepage	Seepage
type	irrigated	of water applied	applied (ham)	delivered at	factor	(ham)
	(ha)	(m)		80% efficiency		16

i) Seepage from tanks/ ponds

No of tanks = 278

Total water spreaded area in ha = 1570

Seepage factor (m/year) = 0.6

Total non monsoon seepage (ham) = 942

j) Annual ground water recharge =

Rainfall recharge + Seepage from irrigation + Recharge from tanks/ponds = 1959.36 + 647.8 + 942

= 3549.16 ham

K) Annual Extractable Ground Water Recharge

Annual Extractable Ground Water Rechargehas been computed by deducting the unaccounted natural discharge from the total annual recharge as per the criteria recommended by GEC'2015. In the study area 10% of replenishable ground water is considered to deduct from total recharge as it goes as base flow.

Annual Extractable Ground Water Recharge= Total annual recharge- Base flow

= 3549.16 ham - 354.9 ham

= 3194.26 ham

7.2: ANNUAL GROUND WATER EXTRACTION:

7.2.1: Domestic purposes:

Water draft has been estimated based on population. The average per capita consumption has been taken as 60 liters per day by considering 100% dependence on the ground water. The total annual demand is calculated as follows

Total annual demand in ham = Population \times 60 \times 365 /1000 \times 1000

$$= 90074 \times 60 \times 365 / 1000 \times 1000$$

= 197.26 ham

7.2.2: Ground water draft for irrigation:

Ground water draft for irrigation was calculated from number of ground water abstraction structures present in the area.

Ground water structure	No of G W structure	Unit draft in ham	Gross extraction
			in ham
Dug wells	520	1.0	520
Tube wells	500	2.0	1000

7.3: Ground water balance (ham):

= Annual Extractable Ground Water Recharge – Gross ground water extraction

= 3194.26 ham-1717.26 ham

= 1477.0 ham

From the above it may be seen that the balance ground water resources in the area is of the order of 1477 ham

7.4: Stage of ground water Extraction:

= Gross ground water extraction × 100/Annual extractable ground water recharge

= 1717.26 *100/3194.26= **53.76 %**

According to recommended methodology stage of ground water extraction below 70% is considered safe under all circumstances whereas stage of extraction up to 90% is considered safe, if the long-term water levels do not show any declining trends. So the present study area is come in "SAFE" category.

8. ARTIFICIAL RECHARGE AND RAIN WATER HARVESTING

Artificial recharge to ground water through scientifically designed structures has been proven as a viable option for augmentation of ground water resources. It also provides an opportunity to utilize the surplus monsoon run-off which otherwise lost to sea unutilized.

Artificial recharge aims at augmenting the natural replenishment of ground water storage by some method of construction, spreading of water, or by artificially changing natural conditions. It is useful for reducing overdraft, conserving surface run-off, and increasing available ground water supplies. Recharge may be incidental or deliberate, depending on whether or not it is a by-product of normal water utilization. Artificial recharge is becoming increasingly necessary to ensure sustainable ground water supplies to satisfy the needs of a multi-pronged demand. The benefits of artificial recharge can be both tangible and intangible.

The concept of rainwater harvesting involves 'tapping the rainwater where it falls'. A major portion of rainwater that falls on the earth's surface runs off into streams and rivers and finally into the sea. The technique of rainwater harvesting involves collecting the rain from localized catchment surfaces such as roofs, plain/sloping surfaces etc., either for direct use or to augment the ground water resources depending on local conditions. Construction of small barriers across small streams to check and store the running water also can be considered as water harvesting.

During monsoon season, whatever rainwater is collected in the premises of project area, i.e. through, Building/roof area, Road/Paved area, Green belt area and Open land will be utilized to recharge the ground water. It is proposed to implement rain water harvesting structures at feasible, viable and sustainable location, catchment wise by diverting the runoff that is generated from the roof area, paved area, roads and green belt area for recharging into the specified recharge structure for putting into ground water system. The runoff generated from the two catchments needs to be suitably diverted through storm water drains to the recharge structures in order to augment the ground water. Overflow water from recharge structures is to be stored into two proposed ponds to be constructed at the western fringe of the plant area as a water conservation measures. Special care needs to be taken for locating the recharge structures and water conservation storage ponds so that the ground water augmentation as well as conservation is optimal. Implementation of water conservation structures and recharge mechanism shall ensure the balance between the discharge vis-à-vis recharge relationships of the aquifer system and provide the sustainable ground water supply. Based on the site plan and the land

use pattern of the project area, the computation of runoff for each unit has been worked out and the details are tabulated below.

Total Area available for recharge – 3439950 sq.m.

Rainfall – 1145 mm. (60-65 rainy days)

Formations –Laterite and Limestrone.

A. Runoff Available for Recharge:

S. N.	Land use type	Area (m ²)	Rainfall (m)	Amount of water that received Through Rain (Cub meter)	Co- efficient of runoff	Quantity of Rainwater (m³)
1.	Building/ sheds	1719975	1.14	1960771.5	0.85	1666655.77
2.	Green belt area Approx.	1133160	1.14	1291802.4	0.15	193770.36
3.	Open land area	343995	1.14	392154.3	0.20	78430.86
4.	Road area	242820	1.14	276814.8	0.65	179929.62
5.	Total Area	3439950				2118786.61
6.	Assuming 10% is not Suitable for recharge, hence available quantum of Rain water for Recharge is about 1906907.95m³ [90% 2118786.61 m³]					

From the above, it is observed that a total potential of **1906907.95** cum of rainfall runoff can be harvested at feasible, viable and sustainable location annually.

B. Estimation of Peak Rain fall Runoff:

Sr. No.	Type of land-use	Area [in m²]	Peak Rainfall [in m/ hour]	Coefficient of runoff	Rain water collected [in m³/ hour]	Runoff for 15 min peak intensity (Cu.Mtr)
1.	Building/ sheds	1719975	0.035	0.85	51169.25	12792.31
2.	Green belt area	1133160	0.035	0.15	5949.09	1487.27
3.	Open land area	343995	0.035	0.20	2407.96	601.99
4.	Road area	242820	0.035	0.65	5524.15	1381.03
5.	Total Area	3439950				16262.6
6.	Assuming 10% is not suitable for recharge, hence available quantum of Rain water for recharge is about 14636.34 m ³ [90% of 16262.6 m ³]					

Details of Rain water Harvesting Structure Implemented in plant Premises:

SI No	Name of Structure	Length (In Mtr)	Width (In Mtr)	Depth (In Mtr)	Total Area (In M³)
1	Recharge Pond	70	55	10	38500
2	Recharge Pond	48	46	10	22080

Total recharge potential is received from plant premises is diverted to Recharge pond to recharge the ground water level in the plant premises.

Plant Complex area:

The main interest in rainwater harvesting methods is the collecting and conserving rainwater at an early stage in the water cycle to ensure the best use of rainfall before it runs away into rivers and groundwater, or disappears as evaporation. The appropriate choice of rainwater harvesting and artificial recharge techniques depends on the amount of rainfall and its distribution, land topography, soil type, vadose zone thickness and its hydraulic characteristics, depth and type of aquifers, hydraulic parameters of aquifer systems, source and quality of recharge water, and socio-economic factors, among others; these factors tend to be location specific.

Thus, the selection of water harvesting structures and artificial recharge methods strongly depends on local conditions, which calls for proper scientific investigations prior to the design and execution of artificial recharge and/or rainwater harvesting schemes. Water harvesting methods include such widely differing practices as 'roof top water harvesting', 'land surface water harvesting' and 'groundwater harvesting'. On the other hand, a variety of methods have been developed to artificially recharge groundwater and mostly of combinations of direct surface, direct subsurface or indirect recharge techniques. Commonly used artificial recharge techniques, however, are through drainage canals, from surface water bodies like ponds and lakes, recharge through pits/shafts and tube wells/ bore wells etc.

The increasing stress on ground water needs, preventive measures like rain water harvesting structures and recharge measures are to be taken. It has been found that the plant areas of M/S Raipur Energen Limited offers enough scope and options for rain water harvesting and recharge measures. In view of this, detailed topographical, hydro-geological and hydrological study has been undertaken in the area, so as to formulate a comprehensive recharge plan outlining measures with recommended site specific designs for rain water conservation and recharge measures along with the implementing modalities.

Since, the selection and design of artificial recharge and water harvesting structures are highly dependent on the local feasible and suitable conditions and the availability of local materials for their construction. A successful design of artificial recharge and rain water harvesting structures necessitates proper understanding of hydrology and hydro-geology of the project area.

percolation pits may be with dimension as 1 m (length) x 1 m (width) x 2 m (depth) with 8" dia. injection well of 90 m depth having 8" plain pipe up to 6 m depth Thereafter, 7" dia. necked borehole

in rock may be made up to 84 m depth by DTH drilling machine. Each structure made at minimum spacing of 100 m may be made capable of recharging 195 m³/day by each pit. The inlet of the structure may be kept 1 m above pond bed leaving, 1 m water column for settlement of silt/dust etc. The annual cleaning/ removal of silt/ dust from the pond bed are suggested before monsoon for efficient working of system. We have already two no's of Recharge pond to recharge the ground water of the study area.

Photographs of Rain water harvesting Structure in Plant Premises:

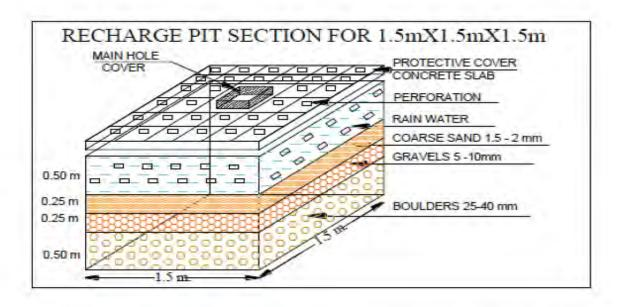








RECHARGE PIT: On the bed of recharge pit of 1.5 m x 1.5 m x 1.50 m will be constructed as per design of pit given in **Figure 8.1.**



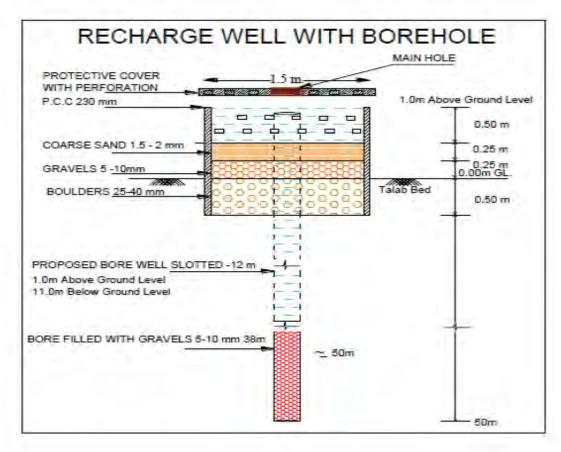


Fig 8.1 Recharge pit with bore well

BOREWELLDESIGN:

The depth of each new bore well will be 90m. The depth of bore well will be 90m below ground level and one meter above ground level that is pit bed. The diameter of bore well will be 150 mm. The cased portion will be top 06 meter and remaining 84 m will be uncase filled with gravel.

The casing of bore wells are slotted down to the depth of 6.00 m. the upper portion of casing above bottom of recharge pit is only 1.00m. This portion will be circumference with coir rope so that entry of fine sand and sl it can be avoided. The top of casing should be capped with stain less steel wire mesh so that clear water can be recharged directly without any floating particle. The relevant design is placed **Figure 8.2**

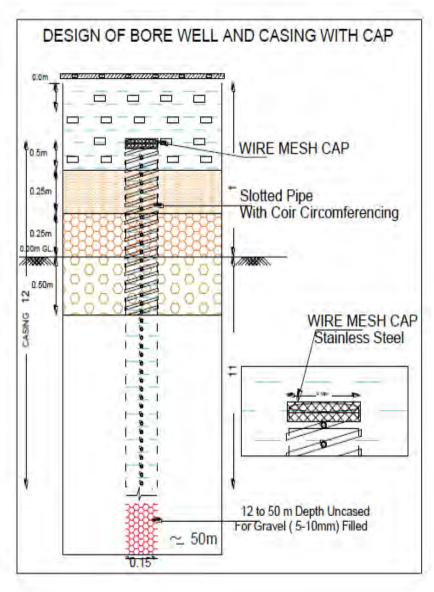


Fig 8.2: Bore well design

COVER TO RECHARGE PIT:

The cover for recharge pit is essential. The rain water harvesting is proposed to catch monsoon months. The recharge pit cover also safe guards the external pollutant like leaf and other local material. It is strongly recommend covering recharge pit by concrete slab with perforation. The design of recharge pit cover is exhibited in design at **Figure No 8.3.**

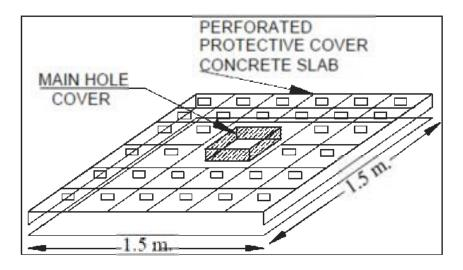


Fig 8.3 Design of recharge pit cover

SIDEWELLOFRECHARGEPIT:

The all four side wall of recharge pit will be perforated down to the depth of 0.50 m from top. The area occupied by perforated portion is in clear water above filter media filling. The design of recharge pit wall is given in **Figure 8.4**

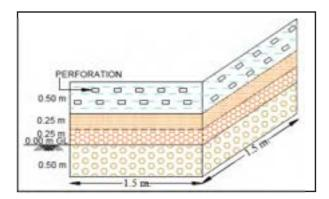


Fig 8.4 Perforation in side wall of recharge pit

9. GROUND WATER QUALITY

The suitability of ground water for drinking/irrigation/industrial purposes is determined keeping in view the effects of various chemical constituents present in water on the growth of human being, animals, and various plants and also on industrial requirement. However, many ions are very essential for the growth of plants and human body but when present in excess, have an adverse effect on health and growth. For estimation of the quality of ground water, 15 ground water & Surface Water samples have been collected from 10 k.m. radius area. The ground water samples were analyzed for major as well as heavy chemical constituents. The ranges of different chemical constituents present in ground water are given in Table 9.1 and details are given in **Annexure I** and location of water sampling is given in **fig 9.1**.

Table 9.1: Aquifer wise ranges of chemical constituents

SN	Parameters	Prescribed limit 2012	s as per IS 10500	Observed value		
		Desirable limit	Permissible limit	Min	Max	
1	PH Value	6.5-8.5	No relaxation	6.98	7.98	
2	Turbidity (NTU)	1	5	0.22	6.3	
3	Total Disolved Solid (mg/l)	500	2000	100	700	
4	Total Hardness (as Caco3) (mg/l)	200	600	108	512	
5	Calcium (Ca) (mg/l)	75	200	33.66	147.49	
6	magnesium (As mg) (mg/l)	30	100	0.97	58.32	
7	chloride (As CI) (mg/l)	250	1000	20.27	141.94	
8	Fluride (as F) (mg/l)	1	1.5	0.05	2.98	
9	Sulphate as So4	200	400	3	115	
10	Iron as Fe	0.3	No relaxation	<0.1	0.03	
11	Nitrate (As No3) (mg/l)	45	No relaxation	<1	2.2	
12	Sodium (Na) (mg/l)	1		4	28	
13	Potasium (K) (mg/l)			1	12	

SN	Parameters	Prescribed limits 2012	s as per IS 10500	Observed value		
		Desirable limit	Permissible limit	Min	Max	
14	manganese as Mn	0.1	0.3	<0.1	<0.1	
15	Barium as Br	0.7	No relaxation	<0.7	<0.7	
16	Copper (as Cu) (mg/l)	0.05	1.5	<0.05	<0.05	
17	Aluminium as Al	0.03	0.2	<0.03	<0.03	
18	Lead as Pb	0.01	No relaxation	<0.01	<0.01	
19	Silver as Ag	0.1	No relaxation	<0.1	<0.1	
20	Boron as B			<0.1	<0.1	
21	Arsenic as As			<0.1	<0.1	
22	Chromium as Cr			<0.1	<0.1	
23	Carbonate Hardness			27.306	235.06	
24	Bi-carbonate as Hardness			40.262	349.72	

According to above table, majority of chemical constituent of all samples are within permissible limit and suitable for drinking, irrigation and industrial use, fluoride contamination is observed only at Bottom Ash Pond 02, Plant Area may be due to ash, and Iron concentration is slightly higher in all sample due to leaching of iron from laterite. Higher concentration of Mn observed at Mohrenga village and Mg contamination observed at Mura. Rest of the parameters is within permissible limit.

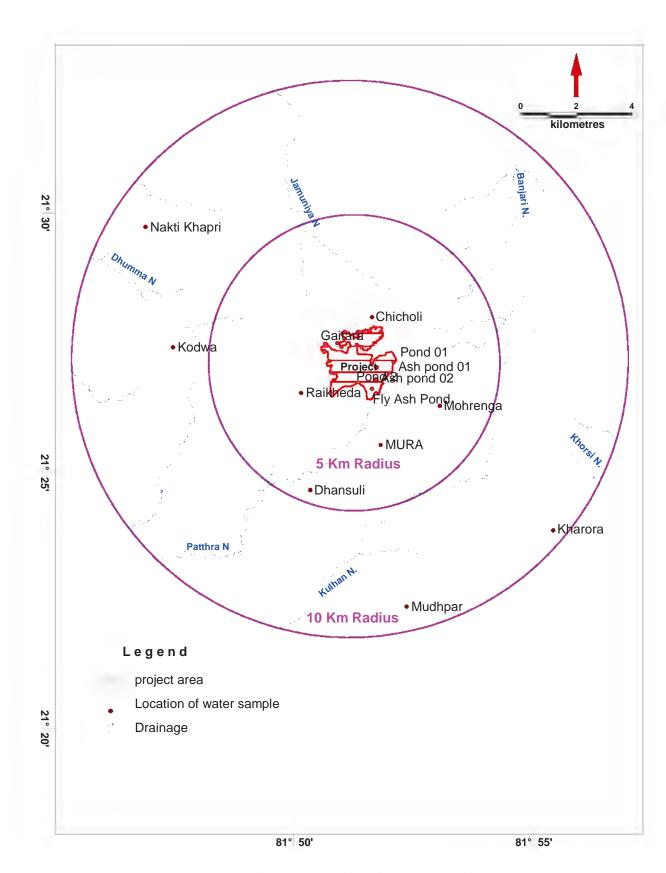


Fig-9.1: Location of water sampling

9.1 GEOCHEMICAL CLASSIFICATION OF GROUND WATER

The geochemical classification of ground water, of study area has been carried out by using Piper Diagrams the ground water is of Ca/Mg/Na-HCO₃ Cl type. The analysis of ground water samples collected from the area suggests that type of water in the major part is bicarbonate dominating type, **Table 9.2.** The type of ground water found in each ground water sample collected is given in the **Table 9.2**.

Table 9.2: The type of ground water

S.	Sample	Village	X	Y	Elevation	Water Type
N	ID				(m(asl)	
1	SW1	Reservoir Pond 01	81.86806	21.45194	295	Ca-HCO3-Cl
2	SW2	Reservoir Pond 2	81.86194	21.45027	296	Mg-Ca-HCO3-Cl
3	SW3	Ash pond 01	81.86222	21.45028	298	Ca-Mg-HCO3-Cl
4	SW4	Ash pond 02	81.86195	21.44639	299	Ca-Mg-Cl-HCO3-SO4
5	SW5	Fly Ash Pond	81.86056	21.44333	293	Ca-Mg-Cl-SO4
6	SW6	Raikheda	81.83593	21.44197	290	Ca-Mg-HCO3
7	SW7	Chicholi	81.8606	21.4664	310	Ca-Mg-HCO3-Cl
8	SW8	Dhansuli	81.83915	21.41056	276	Ca-Mg-HCO3
9	SW9	Gaitara	81.84848	21.45809	300	Mg-Ca-HCO3
10	SW10	Nakti Khapri	81.78195	21.49554	299	Ca-Mg-Cl-HCO3
11	SW11	Kharora	81.92344	21.39763	304	Ca-Mg-HCO3-Cl
12	SW12	Kodwa	81.79152	21.45681	283	Ca-Mg-HCO3
13	SW13	Mohrenga	81.88416	21.43777	300	Ca-Mg-HCO3-Cl
14	SW14	Mudhpar	81.87262	21.37294	292	Ca-Cl-HCO3
15	SW15	MURA	81.86354	21.42523	292	Mg-Ca-HCO3-Cl

9.2 SUITABILITY OF GROUND WATER FOR DRINKING AND IRRIGATION PURPOSE

9.2.1 The suitability of ground water for drinking purpose

The suitability of ground water for drinking purpose is determined keeping in view the effects of various chemical constituents present in water on the biological system of human being. The standards

proposed by the Bureau of Indian Standards (BIS) for drinking water (BIS-2003, revised) were used to decide the suitability of ground water that occur in study area for drinking purpose. The classification of ground water samples falling below desirable limit (DL), between desirable & maximum permissible limit (DL-MPL) and above maximum permissible limit (MPL) for drinking water purpose limit is shown in the following **Table 9.3**

Table 9.3: Classification of Ground Water Samples for Drinking Purposes.

Parameters	Drinking water Standards (IS-10500-91, Revised 2003)		Total No. of GW	Samples (< DL)		Samples (DL-MPL)		Samples (>MPL)	
	Desirable Limit (DL)	Maximum Permissible Limit (MPL)	Samples	No.	0/0	No.	%	No.	%
PH	6.5-8.5	No relaxation	15	0	0	15	100	0	0
TDS (mg/L)	500	2000	15	8	53.33	7	46.67	0	0
TH (mg/L)	300	600	15	6	40	9	60	0	0
Ca (mg/L)	75	200	15	5	33.33	10	66.67	0	0
Mg (mg/L)	30	100	15	9	60	6	40	0	6.67
Cl (mg/L)	250	1000	15	15	100	0	0	0	0
SO ₄ (mg/L)	200	400	15	15	100	0	0	0	0
NO ₃ (mg/L)	45	-	15	15	100	0	0	0	0

It is observed from the above **table 9.3**, that than 100% of samples are suitable for drinking purposes. It is also observed that only 39% of samples show the PH,TH, Mg and Ca concentration above the Desirable Limit but below maximum permissible limit of BIS Standards. Therefore, it is concluded that the portability of ground water in major part of study area.

9.2.2 The suitability of ground water for Irrigation purpose

Water is one of the most important constituents, which is required for plant growth, which not only provides the liquid for food processing of the plants but also provides important nutrients for the growth of the plants. But when concentration of ions, are found in excess in the water, it affects the plant growth and reduces the plant yield. Therefore, it is necessary to know the quality of the water before applying in the field, so that the maximum crop yield can be obtained.

Sodium Adsorption Ratio (SAR)

SAR is an expression pertaining to action makes up of water and soil solution and is used for characterizing the sodium hazard of irrigation water. The main problem with high sodium concentration is its effect on soil permeability & water irrigation. Sodium also contributes directly to the total salinity of the water and may be toxic to sensitive crops such as fruit trees. SAR is calculated from the following equation-

SAR =
$$\frac{Na^{+}}{\sqrt{(Ca^{2+} - Mg^{2+})/2}}$$

Where the concentration of cations are expressed in meq/L.

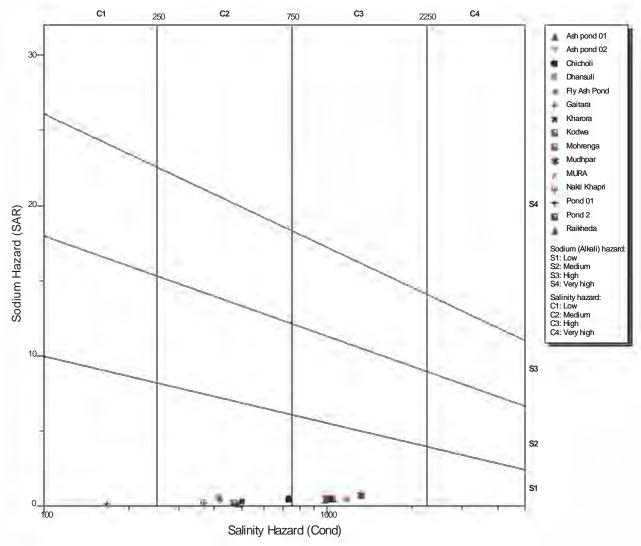


Fig 9.2 Wilcox Diagram

Residual Sodium Carbonate (RSC)

Water containing carbon dioxide on way gets saturated with carbon dioxide and forms bicarbonates. The excess bicarbonates of Mg and Ca are precipitated out as carbonates. This produces impermeability to the top soil. Bicarbonate concentration of water has been suggested as additional criteria of suitability of irrigation water. Residual sodium carbonate is determined by using the following formula.

$$RSC = (CO3 + HCO3) - (Ca + Mg)$$

The suitability of ground water of study area for irrigation purpose was considered on the basis of U. S Salinity diagram in which electrical conductivity value in μS/cm at 25°C upto 5000 μS/cm at 25°C is plotted on one axis and the SAR values upto 30 on the other. The electrical conductivity and the corresponding SAR & RSC values of each ground water sample collected from the study area is given in the **Table 9.4**, and the EC and SAR values are plotted in **Wilcox Diagram (Fig 9.2)** and **Piper (Fig 9.3)**.

The number of ground water samples based on Sodium Absorption Ratio (SAR) characteristics falling under Good, Good to Permissible, Doubtful & Bad (Unsuitable) categories is shown in the following **Table 9.4.**

Table 9.4	: Classification o	f ground water fo	or irrigation ba	sed on SAR	values	
EC			SAR V	alue		
microsiemens/cm		<10 (S1)	10-18 (S2)	18-26 (S3)	>26 (S4)	
at 25°C	Quality	Good	Good to	Doubtful	Bad	
1,5			Permissible		(Unsuitable)	
	Total No. of	No. of	No. of	No. of	No. of	
	GW Samples	samples	samples	samples	samples	
< 100	-	-	-	-	-	
100-250 (C1)	1	1	-	-	-	
250-750 (C2)	7	7	-	-	-	
750-2250 (C3)	7	7		-	-	
2250-5000 (C4)						
> 5000						
Total	15	15				
Overall Pe	rcentage	100%				

From the Table 9.4, it is observed that 100% of samples show SAR values below 10 and falling in the Low Sodium (alkali) Hazard Zone (S1). Such type of water can be used for irrigation on almost all soils with little danger of development of sodium exchangeable problem. Out of 15 samples collected from study area is having EC above $< 2250 \,\mu\text{S/cm}$ at 25°.

The High Salinity Water (C3) cannot be used on soils with poor drainage. Even with adequate drainage, special management for salinity control may be required and plants with good salt tolerance should be selected.

The Very High Salinity Water (C4) is not at all suitable for irrigation under ordinary conditions, but may be used occasionally if the soil is permeable by providing adequate drainage and irrigation water must be applied in excess to provide considerable leaching and very salt tolerant crops should be selected.

Based on above **table 9.4**, ground water samples are classified with respect to salinity and sodium hazard is presented in **Table 9.5**.

Table 9.5: Classificati	Table 9.5: Classification of ground water samples with respect to salinity and sodium hazards						
Type of Classification	Characteristics	No. of samples falling	%				
C1S1		1	8				
C1S2							
C2S1	Medium salinity and low sodium water	7	46				
C3S1	High salinity and low sodium water	7	46				
C4S1	Very high salinity and low sodium water						
Total		15	100				

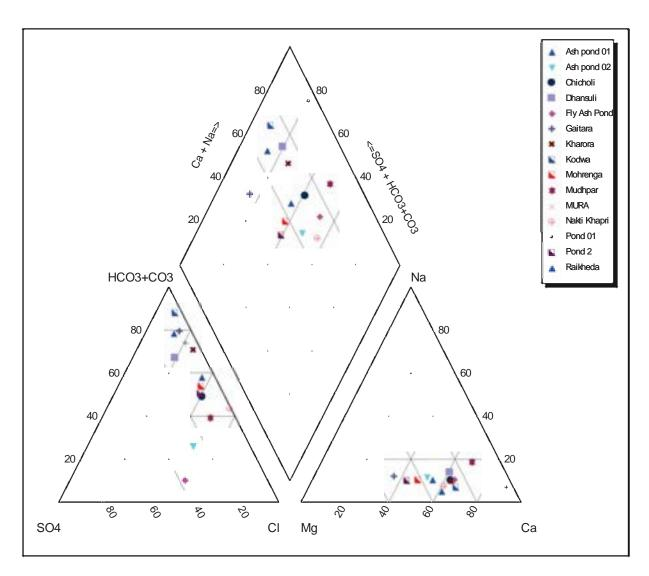


Fig 9.3: Trainer piper diagram

10. IMPACT ASSESSMENT OF THE STUDY AREA

10.1: IMPACT ON THE GROUND WATER REGIME

The REL occupies a small part of Tilda Block of Raipur district. The total area of Tilda Block is 740 sq km (Dynamic Ground Water Resource Estimation as on 2022). The stage of Ground water extraction in Tilda Block is 53.76%, as discussed earlier. The block has been categorized as "Safe". There is an improvement in category of the block as compared to 2020 categorization.

from the comparison of mean water levels of the year 2019 to 2021 with respect to the years 2022 in pre-monsoon period it is found that all the villages in core zone which are considered for analysis showing decline in the range of -0.2 to -0.8 m. except Gaukheda and Paraswani villages which are showing rise of water level in the ranges of 0.16 to 0.18 m and 57 % of the villages in buffer zone (10 Km Radius) are showing decline in range of -0.1 to -0.8 m while 43 % villages are showing rising in water level in the range of 0.02 to 4.96 m. In post-monsoon period, it is found that 80% the villages in core zone (5 Km Radius) which are considered for analysis showing decline in the range of -0.08 to -0.8 m. remaining 40% of wells are showing rising water level in the range of 0.23 to 1.0 m. In Buffer zone about 43% village are showing decline in water level of -0.35 to -0.8 m. and remaining 57% village are showing rise in water level of 0.04 to 3.5 m. The area showing falling trend more than 20 cm/yr are of considerable significance which is attributed to increase in draft in selective patches.

In conclusion, if the decline per year is more than 0.20 m then for the period of four years it will be more than 0.8 m which is considered as significant but in the present scenario all the villages of core zone and buffer zone considered for analysis shows decline less than 0.8 m over the period of four years, so it is evident that in there is a marginal decline in water level trend in pre and post-monsoon period over the period of four years.

10.2: IMPACT ON SURFACE WATER SOURCES

- In the study area around the REL, ground water occurs in the weathered and the cavernous part of the formation and also the fractured zones in the area. The top soil and shallow aquifer existing down to the depth of about 20 metres below ground level generally supports the dugwells which is used for domestic purpose only.
- There are several water bodies including ponds and tanks, which are natural water conservation structures and also augment the ground water resources through natural recharge. Presence of river and

canals running from north to south are additional water sources in the area. The availability of surface water through rivers and ponds etc, release the stress on ground water resources.

• Thus, a good annual rainfall along with favourable features such as landuse, water bodies, rivers, canals etc. makes the area excellent repository of ground as well as surface water sources.

As per the water level trend analysis from the year 2019-2022 in the study area indicates that the decline in water levels over the period of observation. The decline rate is more in core zone and comparatively low in buffer zone.

10.3: IMPACT ON WATER QUALITY

From the water testing report of the study area 100% of samples are suitable for drinking purposes. It is also observed that only 39% of samples show the PH,TH, Mg and Ca concentration above the Desirable Limit but below maximum permissible limit of BIS Standards. Therefore, it is concluded that the portability of ground water in major part of study area.

The chemical analysis of water samples for major parameters indicates that there is no visible or significant adverse impact on groundwater quality of buffer zone due to Plant activities. All the parameters are under permissible limit of as per drinking water norms IS: 10500 from chemical analysis of ground water collected in the study area it is evident that ground water quality is well within permissible limits for domestic as well as irrigation purposes

10.4: MITIGATION MEASURES

From the well inventory data, it can be clearly established that most of the villages have good ground water source and the water level is also shallow. In general, the hydrogeological condition varies depending on the geological and climatological setting of the project site. Hydrogeological consequences of plant area are governed by the nature and duration of rainfall. And it can be seen from the hydrographs that there is a declining trend which creates the potential zone for recharging. The industry has to adopt measures for recharging ground water within the premises and adopting suitable water conservation techniques such as recycling and reuse. Through RWH recharging the rainwater in to aquifer has been undertaken in the premises of the plant. During monsoon rain water in the plant is stored, used and recirculated for industrial use. Since, plant is operating above water table and zero discharge; there will not be any adverse effect on local water body due to plant activity.

10. CONCLUSIONS & SUMMARY

Adani Power Limited (APL), India's largest private sector thermal power producer, announced the completion of acquisition of Raipur Energen Limited, which owns and operates a 1,370 MW (2 X 685 MW) Supercritical power plant at Raikheda village, in Raipur District of Chhattisgarh.

The area is drained by tributaries of Seonath River especially by Banjari River and Khorsi nala. Banjari River is north flowing tributary to Seonath River and flows in the western part of the project area while Khorsi nala flows in the east of project area.

The study area is characterized by flat undulating terrain with regional slope to the north-east and south west. The average elevation in the southern portion is around 280m while in the north is 275 mamsl. The average land slope of the area is works out about 4 per km from toposheets (1:50000scale), Survey of India.

Geomorphologically the study area is represented by Pediment, Pediplain, Buried plain and Flood Plain. The Pediplain is developed in the major parts of the study area. They are also control by fractures and joints. They are having gently sloping smooth surface of erosional bed rock.

In the area, ground water occurs under phreatic or unconfined condition in weathered portion of rocks and semi-confined to confined conditions in fractures/cavernous part of rocks i.e. limestone & shale at depths.

The depth to water level on ground water of May 2022, it is observed that the overall depth to water level remains between 3.69 to 12.7 meters below ground level. The pre-monsoon depth to water levels ranges between 5 and 10 mbgl in 5 km radius 60% of the villages, water levels more than 10 mbgl are observed in the villages namely Bharuwadih khurd villages and less than 5 observed in 33% villages. In 10 km radius depth to water levels ranges between 5 and 10 mbgl observed in 76% of the villages, water levels more than 10 mbgl are observed in remaining 24 % villages of buffer zone. Water level less than 5 mbgl. recorded at Mohrenga, Dhansuli, Raikheda, Murra and Khapri villages.

The depth to water level of Nov 2022 remains between 1.3 and 7.7 meters below ground level. The post-monsoon depths to water level range of 0 to 3 mbgl are observed in 66% villages of core zone (5 km Radius), about 26% villages shows water level in the range of 3 to 5 mbgl and more than 5 mbgl at Bharuwadih khurd village. In the area of 10 km radius ground water levels less than 3 mbgl are observed in the 42% villages, about 29% villages shows water level in the range of 3 to 5 mbgl and more than 5 in 29% villages.

Seasonal ground water level fluctuation in the study area is varies from 1.59 to 7.16 meters. Lower range of water level fluctuation is also observed along the river course followed by > 6. 4 to 6, & 2 to 4.

Overall, from the comparison of mean water levels of the year 2019 to 2021 with respect to the years 2022 in pre-monsoon period it is found that all the villages in core zone which are considered for analysis showing decline in the range of -0.2 to -0.8 m. except Gaukheda and Paraswani villages which are showing rise of water level in the ranges of 0.16 to 0.18 m and 57 % of the villages in buffer zone(10 Km Radius) are showing decline in range of -0.1 to -0.8 m while 43 % villages are showing rising in water level in the range of 0.02 to 4.96 m. In post-monsoon period, it is found that 80% the villages in core zone (5 Km Radius) which are considered for analysis showing decline in the range of -0.08 to -0.8 m. remaining 40% of wells are showing rising water level in the range of 0.23 to 1.0 m.ln Buffer zone abour 43% village are showing decline in water level of -0.35 to -0.8 m. and remaining 57% village are showing rise in water level of 0.04 to 3.5 m. The area showing falling trend more than 20 cm/yr are of considerable significance which is attributed to increase in draft in selective patches.

In conclusion, if the decline per year is more than 0.20 m then for the period of four years it will be more than 0.8 m which is considered as significant but in the present scenario all the villages of core zone and buffer zone considered for analysis shows decline less than 0.8 m over the period of four years, so it is evident that in there is a marginal decline in water level trend in pre and post-monsoon period over the period of four years.

In the study area, the ground water flow direction is towards north-east and north- west. However, in the core zone, the flow direction is North-West and South-East. A local variation in flow direction is also observed, the mining lease is located in the zone of surface water divide.

In the major portion of the area the yield ranges between 1 to 5 lps indicating the area is covered by flaggy limestone and cavernous while in rest of the area it is 1 to 3 lps covered with shale.

In the study area both shallow and deep aquifer occurs. The shallow aquifers of the study area occur within an average depth of 20 m. In general, the yield of dug wells ranges from 40 to 60 m /day. Deep aquifer system in the area mainly formed by the Raipur group of rocks mainly Chandi formation which comprises of limestone and shale. The deep aquifers of the area are mostly developed by way of bore wells in the area whose depth varies from 60 to 80m. Tarenga formation in the area is more productive & yield around 1 to 8 lps, while limestone in the area along & nearby river courses yield 1 to 5 lps of water.

The aquifer parameters of the study area covered by limestone for deep aquifer the transmissivity values of phreatic aquifer tapped in open well in general varies from 4 to 8.5m^2 /day while specific capacity ranges from 15 to 40 lpm/m/day. However, for deep aquifer the transmissivity ranges from 15-32 m²/day and at places it ranges up to 40m^2 /day. The potential fractures for boreholes up to 100 mbgl depth in the area are recorded at various depths i.e. 40-45, 60-65, 75-80, 90-95 mbgl and are 4 to 5 in numbers.

The ground water resources within 10 km of radius estimated on the basis of norms as per GEC'2015 indicate that the total ground water resource of the present study area is of the order of 3549.16 Ham while the total extractable ground water resources in the area are of the order of 3194.26 Ham. Gross ground water extraction in the area is around 1717.26 Ham while Balance ground water resources are1477 Ham. The stage of ground water extraction in the area is around 53.6 % which comes in "SAFE" category.

Total recharge potential of **1906907.95** cum of rainfall runoff can be harvested at feasible, viable and sustainable location annually, based on hydrogeological condition trench and recharge pits use for ground water artificial recharge.

percolation pits may be with dimension as 1 m (length) x 1 m (width) x 2 m (depth) with 8" dia. injection well of 90 m depth having 8" plain pipe up to 6 m depth Thereafter, 7" dia. necked borehole in rock may be made up to 84 m depth by DTH drilling machine. Each structure made at minimum spacing of 100 m may be made capable of recharging 195 m³/day by each pit. The inlet of the structure may be kept 1 m above pond bed leaving, 1 m water column for settlement of silt/dust etc. The annual cleaning/ removal of silt/ dust from the pond bed are suggested before monsoon for efficient working of system. We have already two no's of Recharge pond to recharge the ground water of the study area.

RESERVOIR POND) and 9 villages of buffer zone for non-metallic ingredients like pH, Turbidity, TDS, TSS, CaCO3, Ca, Cl, Mg, SO4 & SiO2 and metallic ingredients like Pb, Hg, Ag,Mn,Zn, Fe, & Cr etc. were done in-2020. The data indicates that the ground water quality is improved in downstream for most of metallic and non-metallic ingredients and most of the ingredients are in permissible limit as per IS:10500-2012.

The detailed chemical analysis for water samples drawn at six locations at plant area (Ash Dyke ponds

The majority of chemical constituent of all samples are within permissible limit and suitable for drinking, irrigation and industrial use, fluoride contamination is observed only at Bottom Ash Pond 02, Plant Area may be due to ash, and Iron concentration is slightly higher in all sample due to leaching of

iron from laterite. Higher concentration of Mn observed at Mohrenga village and Mg contamination observed at Mura. Rest of the parameters is within permissible limit.

The geochemical classification of ground water, of study area has been carried out by using Piper Diagrams the ground water is of Ca/Mg/Na-HCO₃ Cl type. The analysis of ground water samples collected from the area suggests that type of water in the major part is bicarbonate dominating type, The suitability of ground water of study area for irrigation purpose was considered on the basis of U. S Salinity diagram in which electrical conductivity value in μ S/cm at 25°C upto 5000 μ S/cm at 25°C is plotted on one axis and the SAR values upto 30 on the other. The electrical conductivity and the corresponding SAR & RSC values of each ground water sample collected from the study area.

It is observed that 100% of samples show SAR values below 10 and falling in the Low Sodium (alkali) Hazard Zone (S1). Such type of water can be used for irrigation on almost all soils with little danger of development of sodium exchangeable problem. Out of 15samples collected from study area is having EC above $< 2250 \,\mu\text{S/cm}$ at 25°.

The High Salinity Water (C3) cannot be used on soils with poor drainage. Even with adequate drainage, special management for salinity control may be required and plants with good salt tolerance should be selected.

The Very High Salinity Water (C4) is not at all suitable for irrigation under ordinary conditions, but may be used occasionally if the soil is permeable by providing adequate drainage and irrigation water must be applied in excess to provide considerable leaching and very salt tolerant crops should be selected.

The present study reveals that there is no adverse impact of Ash Dyke Ponds on ground water regime of the area both on water levels as well as water quality.

List of Pollution Control Equipment/Devices

Sr. No.	Plant Activities	Pollution Control Measures		
1	Coal Yard	Dust Suppression System		
2	Coal Handling system:			
	Wagon TipplerCrusher HouseCoal BunkerCoal Transfer House	Dust Suppression System Dust Extraction & Dry fog diffusion systems Dust Extraction System Dry Fog diffusion system		
3	Boilers	Electrostatic Precipitators (ESPs)		
4	DM Plant	ETP & Neutralization Pit.		
5	Domestic Effluent	Sewage Treatment Plant (STP)		
6	Fly Ash Storage Silos	Dust Extraction System (Bag Filters)		
7	Fly Ash & Bottom Ash Disposal	Ash Pond /Dyke		
8	Vehicle Movement	Concrete Road & Road Sweeping Water Sprinkling System in Ash Dike Area.		
9	Dispersion of Emission	275 m Height Chimney		
10	Reduction of Gaseous Emission	Low NOx Burners FGD for SO2 removal (proposed)		
11	Flue Gas Desulphurization System (FGD)	As per MoEF&CC's Notification dated 31st March 2021, Raipur TPP is falling under Category "C" Non- retiring TPPs and the timelines for compliance of SO2 emission is up to December 2026. Accordingly, the work is under progress		

			F	ly Ash Generati	on & Utilizatio	n Details - A	PL, Raipur, 2	2023-24			
	Ash Generation and Utilization (in MT)						Mode of Ash Utilization and Utilization in each Mode (in MT)				
SI. No.	Month	Fly Ash Generation	Bottom Ash Generation	Total Ash Generation	Ash Utilization	% age Utilization	In making of Fly Ash based Bricks / Blocks / Tiles etc.	In construction of Portland Pozzolana Cement	In construction of Highways & Roads including Flyovers	In Reclamation of Low Lying Area	In Mine Filing
1	April-23	190137	47534	237671	245629	103.35	476	112381	1203	66217	65352
2	May-23	150743	37686	188429	183430	97.35	1476	96708	1336	58278	25633
3	June-23	169623	42406	212028	209909	99.00	1269	115300	869	50910	41560
4	Jul-23	161206	40301	201507	203882	101.18	1675	79845	450	79245	42666
5	Aug-23	128952	32238	161190	154778	96.02	2767	65837	833	62789	22553
6	Sep-23	154976	38744	193721	198243	102.33	1719	61292	632	84856	49744
	TOTAL	955637	238909	1194546	1195871	100.11	9382	531363	5323	402295	247508



M/S ADANI POWER LIMITED

Village - Raikheda, Block - Tilda, Raipur - 493225 (C.G.) Year – September 2023



"NAV AASTHA JAN VIKAS SEVA SAMITI"

8/5, "JASMATI BHAWAN", NEAR OLD KATTHA FACTORY, GODHANPUR, AMBIKAPUR – 497001 CONTACT – #99261-54460 #94255-80401

WEBSITE - <u>www.navaastha.in</u>

Email - najvss@gmail.com

www.navaastha.in

Page 1

INDEX

S.NO.	CONTENTS	PAGE NUMBER
1.	Who We Are?	3
2.	Central Pollution Control Board	4
3.	Introduction to Greenbelt Development	5 - 6
4.	Regulations for Greenbelt Development	7 - 8
5.	Provisions of Greenbelts for Industries	9
6.	Planning of Greenbelts	10 - 11
7.	Advantages of Greenbelts	12
8.	Plant's Layout	13
9.	Plantation Report	14 - 23
10.	Evaluation of Natural Forest	24 - 25
11.	Conclusion	26
12.	Grading	26
13.	On Site Photographs	27 - 33

WHO WE ARE?

NAV AASTHA JAN VIKAS SEVA SAMITI is a registered NGO under societies registration act. 1973 of Indian constitution, registered on 07th April 2005 at Raipur (C.G.). The working area of the organization is whole Chhattisgarh. Our main focus is towards the youth development as well as women and child empowerment of the state.



We have been working continuously in betterment of the people of Chhattisgarh (chhattisgarhiya) in educational, physical and many more sectors by the help of schemes of govt. The organization works under many schemes of the respectable govt. like – Green India Mission (GIM), Bio-diversity Program, Integrated Watershed Management Program (IWMP), SGSY, SHG forming, JFMC and many more. We are also engaged in Monitoring and Evaluation of plantations of government entities as well as private entities. We are also enlisted for the monitoring and evaluation of various entities working in Chhattisgarh by PCCF, Raipur under the ministry of Environment and Forest GoCG.

"New challenges new innovations....."

CENTRAL POLLUTION CONTROL BOARD

The **Central Pollution Control Board (CPCB)**, statutory organization, was constituted in September, 1974 under the Water (Prevention and Control of Pollution) Act, 1974. It also provides technical services to the Ministry of Environment and Forests of the provisions of the Environment (Protection) Act, 1986.



CPCB along with its counterparts **State Pollution Control Boards (SPCBs)** are responsible for implementation of legislations relating to prevention and control of environmental pollution.

The Central Pollution Control Board (CPCB) and the Ministry of Environment and Forests (MoEF) have guidelines for green belt development. The guidelines state that **33% of the total land area should be kept as greenbelt**. The greenbelt should be developed along the boundary by planting tall, evergreen trees.

The guidelines also state that:

- The species selected should be capable of growing fast, wind firm, and long lived.
- The **width** of the 3 tier green belt should vary from **15m to 100m** depending on the type of project.
- The **density** of the green belt should be in the range **1500 to 2500 plants per ha.**
- The green belt species should be **native species**.
- Certain species of plants can **absorb pollutants** while others can **thrive** in polluted atmosphere.

INTRODUCTION TO GREENBELT DEVELOPMENT

For India's industrial and other developmental operations, environmental protection has been prioritized. The Ministry of Environment & Forests (MoEF) has advocated for the inclusion of environmental considerations in the development of projects through a number of policy & measures. According to the terms of the Environment (Protection) Act of 1986, one such initiative is the notification on Environmental Impact Assessment (EIA) of developmental projects, which was first issued in 1994 and



then updated in 2006. Greenbelts are proactively discussed in the EIA Guidance Manual for building, construction, township, and area development projects.

The term "greenbelt" refers to a boundary established beyond of which industrial development is prohibited. Greenbelts are now present not only for the purpose of protecting sensitive areas to maintain ecological balance but are also found in urban areas so as to act as a sink for the harmful gases released by vehicles and industries operating in the city area. This idea has evolved through a long line of cases. The Central Pollution Control Board has created extensive Guidelines for Developing Greenbelts in this regard [Refer Probes/75/1999-2000].

The establishment of green belts is advantageous in many ways, contributing to biodiversity preservation, soil moisture retention, ground water recharging, and sustaining the region's pleasant microclimate. Additionally, the plants in a green belt can absorb environmental toxins and aid in efficient pollution control.

Green belts are designed open spaces that are protected against construction of new structures, factories, dams, etc. Safeguarded in the sense that only vegetation growth will be permitted on such designated locations, and no infrastructure development will be permitted there. The ecological health of any particular region depends on the presence of green belts in and around urban and industrial regions.

According to MoEF prerequisites, tall, evergreen trees must be planted all along the boundary to create a greenbelt. The overall green area, including the landscaping area, will make up $1/3^{\rm rd}$ (or around 33%) of the plant area. This will contain a lay-down space that will thereafter become a green area. Two rows of tall, evergreen plants must be planted at a rate of 600-1000 per Acre (1500-2500 per Hectare),

depending on the size, activity, and environmental effects of the industry; the amount of land available; and the agro-climatic conditions. Plants should be spaced apart from one another by around 10 meters for the road side. Trees having a lot of branches and a canopy, such as peepal, banyan, kadamb, neem, and Conocarpus lancefolius, should be grown as these kinds of avenue trees. Plantations must use gathered rainwater and treated effluent water.

A list of plants suitable for greenbelt and to the local agro climatic conditions is given in Table below:

S.No	Botanical Name	Family	Common Name	Habitat	Height (m)
1.	Acacia auriculiformis A.cunn	Mimoseae	Australian Wattle	Tree	16
2.	Acacia nilotica (Linn) Wild	Mimoseae	Indian gum	Tree	8
3.	Albizia lebbeck Benth	Mimoseae	Sirisha		15
4.	Anthocephalus chinensis (Lamk.)	Rubiaceae	Kadambama	Tree	20
5.	Azadirachta indica	Meliaceae	Neem	Tree	20
6.	Bambusa arundinacia (Retz)Roxb	Poaceae	Thorny Bamboo	Shrub	20
7.	Bambusa vulgaris Schrad	Poaceae	The Golden Bamboo	Shrub/ Tree	15
8.	Bauhinia purpurea Linn	Caesalpinaceae	Butterfly tree	Tree	7
9.	Bauhinia varigata Linn	Caesalpinaceae	Budhist bauhinia	Tree	5
10.	Cassia fistula Linn	Caesalpinaceae	Golden showers	Tree	12
11.	Citrus aurantium Linn	Rutaceae	Citrus tree	Tree	5
12.	Cocos nucifera Linn	Arecaceae	Coconut tree	Tree	15
13.	Delonix regia (Boijer) Rafin.	Caesalpinaceae	Flame tree	Tree	15
14.	Emblica officinalis Gaertn.	Euphorbiaceae	Gooseberry	Tree	5
15.	Eucalyptus citriodora Hook	Myrtaceae	Lemon scented gum	Tree	20
16.	Ficus benghalensis Linn	Moraceae	Banyan tree	Tree	20
17.	Ixora undulate	Rubiaceae	Ixora	Tree	6
18.	Madhuca longifolia (Koen)	Sapotaceae	The butter tree	Tree	15
19.	Mangifera indica Linn	Anacardiaceae	Mango tree	Tree	15
20.	Nerium indicum	Apocynaceae	Pink oleander	Shrub	5
21.	Peltophorum pterocarpum	Caesalpinaceae	Copper pod tree	Tree	20
22.	Polythia longifolia	Anonaceae	Ashoka tree	Tree	20
23.	Terminalia catappa	Combretaceae	The Indian almond	Tree	10

REGULATIONS FOR GREENBELT DEVELOPMENT

Environmental Guidelines for Industries, created by the MoEF, recommend corporations undertake environmental protection seriously and work to reduce the negative effects of their operations both locally and beyond. As a result, these regulations require project owners to keep certain distances between their companies and places like ecologically sensitive areas, coastal areas, flood plains of riverine systems, transportation and communication systems, and major settlements.

These rules also require that, when citing industry, economic and social factors be acknowledged and evaluated. The following are the main guidelines that all industries must adhere to when establishing manufacturing or processing facilities in specific locations. which are;

- 1. No forest land shall be converted into non-forest activity for the sustenance of the industry.
- 2. No prime agricultural land shall be converted into industrial site.
- 3. Within the acquired site the industry must locate itself at the lowest location to remain obscured from general sight.
- 4. Land acquired shall be sufficiently large to provide space for appropriate treatment of waste water still left for treatment after maximum possible reuse and recycle. Reclaimed (treated) wastewater shall be used to raise **green belt** and to create water body for aesthetics, recreation and if possible for aquaculture. **The green belt shall be 1/2 km wide around the battery limit of the industry. For industry having odour problem it shall be a kilometer wide.**
- 5. The green belt between two adjoining large scale industries shall be one kilometer.
- 6. Enough space should be provided for storage of solid wastes so that these could be available for possible reuse.
- 7. Lay out and form of the industry that may come up in the area must conform to the landscape of the area without affecting the scenic features of that place.
- 8. Associated township of the industry must be created at a space having physiographic barrier between the industry and the township.
- 9. Each industry is required to maintain three ambient air quality measuring stations within 120 degree angle between stations.

Environment Management Plan (EMP) prepared by **MoEF** mandates that community buildings and townships should build 1-1.5 kilometer of greenbelt. This is suggested to restrict air and noise pollution in the vicinity.

As per the stipulations of MoEF, green belt is to be provided all around the power station boundary by planting trees and the total green area including landscaping area will be $1/3^{rd}$ (About 33%) of the plant area. This will include Lay down area which will be later on converted into Green area.

In India, there is no exclusive green belt regulation/policy. However, under the purview of other regulations such as Environmental Guidelines for Industries, Environment Management Plan, National Forest Policy, Forest Conservation Act, etc; certain percentage of land designated for green belts is recommended for different categories of industrial projects. Expansion of agricultural, urban and industrial activities are causing additional burden on natural resources. Industrial development is causing severe health hazards due the exceeded level of pollution. Green belt not only restrict environmental pollution but it helps to maintain the ecological balance of the region.

PROVISION OF GREENBELT FOR INDUSTRIES

Adequate greenery in industrial establishment helps in creating better environment in many ways:

- 1. It provides a sylvan surrounding to improve the aesthetical conditions which, in turn, improve the working condition of the workers.
- 2. Tall trees attract birds to roost and also provide shelter to small creatures like squirrel, snacks etc. thus biodiversity is restored.
- 3. A properly designed green belt of adequate width alts as a filter of our pollutants for outside. Fugitive emissions are mainly controlled by the green belt.
- 4. Plantation of pollution indicating species at strategic locations can indicate the air pollution status of the area. These plant species are sensitive to air pollutants. Such species serves as "bio indicators".
- 5. Green belt acts as a noise barrier for outside.
- 6. Treated waste water of an industry is always recommended for maximum utilization with in the premises. If the waste water is used for irrigation of green belt and other plantation within, the objective is partially achieved.

PLANNING OF GREENBELT

Planting of green belt requires the following considerations:-

- 1. Choice of the species
- 2. Design of the belt
- 3. Width of belt

Choice of the plants species depends upon the nature of fugitive gaseous pollutants coming from the industries. Obviously those plants should be resistant to the pollutants. Besides, trees with large crown are preferred because they served as a good barriers for particulate and gaseous emissions. In between the resistant, species and within the industrial premises, some strategic locations as these species indicate the status of pollution.

The design of the greenbelt should be such that it should form an effective shield against pollutants to outside. A three tier plantation of small medium and large size plants can achieve the same. Typical 50 m width green belt may have 3 layers may consist of bushes (small tree). The inner layer may have large tree with good crown and under growth. The middle layer in between can have bushes and shrubs (small and medium size tree).

The width of the green belt should be carefully & judiciously decided; because of the cost of the land there is always a demand from the industry to a narrow belt. Ideally the width should be such to have maximum attenuation. The attenuation factor can be expressed as :

AF = Pollution level at a point a just outside without the greenbelt Pollution level at a with the green belt

The attenuation factor for a well-designed green belt attains a limiting value after a certain width and becomes more effective with the increasing height at trees. For the green belt, with Indian trees species (tropical forest species) longer width may not be necessary for maximum attenuation.

Generally for a large industry, a belt width of 150 – 200 mtrs may be adequate but these can be increased where pollution level is high. For a less polluting industry, a belt less than 150 mtr can also do.


The design and nature of green belts will vary according to the place and the type of industry. Some of the factors which influence the design of green belts are-

- ➤ Climatic factors such as wind velocity, temperature, rainfall, sunlight, humidity etc.
- ➤ Assimilation capacity of the ecosystem.
- ➤ Height and canopy of trees.
- > Topography.
- > Size of land available.
- > Distance from source.
- ➤ Soil and Water quality.
- > Nature and extend of pollutants.

ADVANTAGES OF GREENBELTS

- ➤ **Noise control-** A green belt reduces the intensity of sound. Function as a barrier. Trees can either deflect, refract or may absorb sound to reduce its intensity. The intensity reduction depends on the distance sound has to travel from source. Trees can also modify suitably the humidity and climate which affects sound intensity.
- ➤ Help in **soil erosion control**. Plant species help in improving soil quality and bind soil particles thereby preventing erosion. Green belts also help in containing water run offs.
- Climate Control
- ➤ **Air Pollution control-** Trees help in removing carbon dioxide and other pollutants from air and by release of oxygen into the air thereby improving air quality. A green belt development can also help in removing particulate matter from the air by trapping such particulate matter.
- ➤ **Water Pollution control-** Some species can remove some pollutants from water. Example- copper absorbed by *Chlorella vulgaris* and Scandium buy *Astragalas*, zinc by *Typhalatifolia*, chromium by *Salvinianudans*.

PLANT'S LAYOUT



PLANTATION REPORT

					Limited, Raikhed to 31.08.2023	da		
Sr. No.	Green Zone	Location	Area in (Hect.)	Tree (No.)	Tree Spp.	Shrubs (Sq. Mt.)	Green Carpet (Sq.Mt.)	Palm (No.)
1	90/1	Main gate, Hostel premises, Chemistry, Fire, Stores, SY, CHP premises.	2.88	1800	Dalbergia sisoo (Sisum)	0	0	0
			1.920	1200	Azadiracta indica (Neem)	0	0	0
			2.240	1400	Peltophorum	0	0	0
			0.480	300	Delonix regia	0	0	0
			0.192	120	Tamarindus indica	0	0	0
			0.108	120	Phyllanthus emblica	0	0	0
			0.027	30	Eagal marmelose	0	0	0
			0.083	52	Ficus religiosa	0	0	0
			0.077	48	Ficus bengalensis	0	0	0
			2.688	1680	Pongamia pinnata	0	0	0
			2.400	1500	Cassia siamia	0	0	0
			0.499	312	Callistemon (Bottle Brush)	0	0	0
			0.736	460	Mangifera indica	0	0	0
			0.960	600	Cassia fistula	0	0	0
			0.154	96	Ashoka pendula	0	0	0
			0.17	0	Palm	0	0	106
			0.16	0	Shrubs	1600	0	0
			0.12	0	Lawn	0	1200	0
			0.15	0	Pots	1500	0	0
		2020-2021	16.04	9718		3100.00	1200.00	106.00
2	90/2	Hostel Premises	0.150	60	Ficus religiosa	0	0	0
			0.150	60	Ficus bengalensis	0	0	0
			4.500	1800	Azadiracta indica (Neem)	0	0	0
			4.500	1800	Cassia fistula	0	0	0
			1.920	1200	Delonix regia	0	0	0
			1.280	800	Mimusoaps illengii	0	0	0
			0.064	40	Ashoka pendula	0	0	0

	Name of Unit - Adani Power Limited, Raikheda Green Zone Details Upto 31.08.2023											
Sr. No.	Green Zone	Location	Area in (Hect.)	Tree (No.)	Tree Spp.	Shrubs (Sq. Mt.)	Green Carpet (Sq.Mt.)	Palm (No.)				
			0.000	0	Plam	0	0	0				
			0.000	0	Lawn	0	0	0				
			0.000	0	Shrubs	0	0	0				
			0.030	0	Pots	300	0	0				
			12.594	5760		300	0	0				
3	90/3	Fire building to Technical	0.544	0	Lawn	0	5441	0				
		building.	0.002	0	Cycus Palm	0	0	16				
			0.001	0	Fox Tail Palm	0	0	12				
			0.001	0	Royal Palm	0	0	8				
			0.001	0	Phoenix Palm	0	0	12				
			0.001	0	Coconut Palm	0	0	12				
			0.002	0	Plueria Red	0	0	20				
			0.128	0	Shrubs	1280	0	0				
			0.007	0	Hedges	70	0	0				
			0.687	0		1350	5441	80				
4	90/4	Nursery Development (Capacity: 144000 Number Saplings incl. all species)	0.250	100	Mangifera indica	0	0	0				
			0.150	60	Sapota	0	0	0				
			0.150	60	Psidium guavajava	0	0	0				
			0.150	60	Lemon	0	0	0				
			0.170	68	Azadiracta indica (Neem)	0	0	0				
			0.075	30	Pongamia gabra	0	0	0				
			0.075	30	Delonix regia	0	0	0				
			0.075	30	Cassia fistula		0	0				
			0.189	210	Cono carpus	0	0	0				
			0.150	60	Mimusoaps illengii	0	0	0				
			0.063	210	Ashoka pendula	0	0	0				
			0.030	12	Eagal marmelose	0	0	0				
			0.030	12	Ficus religiosa	0	0	0				
			0.030	12	Ficus bengalensis	0	0	0				
			0.006	0	Seasonal Flower Beds	60	0	0				

1					Limited, Raikhe to 31.08.2023	da		
Sr. No.	Green Zone	Location	Area in (Hect.)	Tree (No.)	Tree Spp.	Shrubs (Sq. Mt.)	Green Carpet (Sq.Mt.)	Palm (No.)
			0.030	0	Seasonal Pots	300	0	0
			0.030	0	Ornamental Pots	300	0	0
			0.120	0	Ornamental Shrubs	1200	0	0
			1.773	954		1860	0	0
		2021-2022	15.05	6714.00		3510.00	5441.00	80.00
5	90/5	Plantation at Nursery and	0.17	12	Ficus religiosa	0	0	0
		CHP surrounding area.	0.17	12	Ficus bengalensis	0	0	0
			0.10	41	Conocarpus	0	0	0
		Plantation at Guest House	0.08	50	Mimusoaps illengii	0	0	0
		Premises.	0.08	50	Pongamia pinnata	0	0	0
			0.08	50	Azadirachta indica	0	0	0
		Stacker - I South	0.02	80	Conocarpus	0	0	0
		Nursery Surrounding	0.04	24	Anthocephalus cadamba	0	0	0
			0.04	24	Cassia fistula	0	0	0
			0.04	24	Mimusoaps illengii	0	0	0
			0.04	24	Delonix regia	0	0	0
		Phillips yard premises	0.01	6	Ficus bengalensis	0	0	0
		CSR area	0.01	8	Mimusoaps illengii	0	0	0
		Phillips Workshop back side	0.14	360	Tectona grandis	0	0	0
		Brick Plant approach and surrounding	0.07	186	Tectona grandis	0	0	0
		Guest House Premises	0.05	120	Tectona grandis	0	0	0
		Guest House Premises	0.01	34	Tectona grandis	0	0	0
		Guest House Premises periphery	0.04	100	Tectona grandis	0	0	0
		Scrap yard to NDCT internal road side.	0.09	213	Tectona grandis	0	0	0
		Scrap yard to NDCT internal road side.	0.20	500	Tectona grandis	0	0	0
		Helipad & Scrap yard between area	0.78	1940	Tectona grandis	0	0	0
		CHP: WTP & Phillps office between area	0.58	1460	Tectona grandis	0	0	0

					to 31.08.2023			
Sr. No.	Green Zone	Location	Area in (Hect.)	Tree (No.)	Tree Spp.	Shrubs (Sq. Mt.)	Green Carpet (Sq.Mt.)	Palm (No.)
			2.84	5318		0	0	0
6	90/6	CWPH & SYCR Between area.	0.10	0	Lawn Carpet	0	1000	0
		area.	0.00	0	Phoenix Palm	0	0	5
			0.00	0	Cycus palm	0	0	10
			0.00	0	Furcaria	2	0	0
			0.0240	60	Putranjeeva	0	0	0
			0.0064	16	Casuarina	0	0	0
			0.0128	32	Delonix regia	0	0	0
			0.03	86	Mahogany	0	0	0
			0.10	62	Bauhinia blackiana	0	0	0
			0.10	62	Cassia fistula	0	0	0
			0.21	132	Conocarpus	0	0	0
			0.01	0	Hedge Plantation	132	0	0
			0.00	0	Group Plantation	48	0	0
			0.00	0	Road side FRP Parrot Green colour pots.	46	0	0
			0.61	450		228	1000	15
7	90/7	Main Security Gate Entrance / Friendship	0.012	0	Lawn Carpet	0	120	0
		park.	0.001	0	Hedge Plantation	12	0	0
			0.001	0	Group Plantation	12	0	0
			0.048	0	Lawn Carpet	0	484	0
			0.0628	0		24	604	0
8	90/8	All internal approach roads of plant premises. (Murum Roads available in Natural Jungle)	2.9472	7368	Teak	0	0	0
9	90/9	Precison Workshop surrounding.	0.1440	90	Bauhinia blackiana, Ficus bengalensis, Swietenia macrophylla, Azadirachta indica, Pongamia pinnata, Delonix regia Mixed plants Each 15 No.	0	0	0
10	90/10	AWRS	0.0888	222	Mahogany	0	0	0
			0.0712	178	Conocarpus	0	0	0

					Limited, Raikhed to 31.08.2023	da		
Sr. No.	Green Zone	Location	Area in (Hect.)	Tree (No.)	Tree Spp.	Shrubs (Sq. Mt.)	Green Carpet (Sq.Mt.)	Palm (No.)
			0.6204	22	Bauhinia blackiana	0	0	0
			0.7332	26	Cassia fistula	0	0	0
			1.4100	50	Casuarina	0	0	0
			0.0022	0	Group Plantation	22	0	0
			0.0042	0	Palm (Bottle Palm)	0	0	42
			0.0012	0	Hedges	12	0	0
			0.0098	0	Lawn	0	98	0
			2.9410	498		34	98	42
11	90/11	Safety Park	0.4124	1031	Mixed Plantation (Mahogany, Conicarpus, Ficus Black, Cassia fistula, Delonix regia, Bauhinia blackiana)	0	0	0
			0.0096	0	Group Plantation	96	0	0
			0.0120	0	Palm	0	0	120
			0.0036	0	Hedges	36	0	0
			0.1463	0	Lawn (Instant 663 + Dibbling 800)	0	Carpet (Sq.Mt.) 0 0 0 0 0 0 98 98 0 0 0 0 0 0 0 0 0 0 0 0 0	0
			0.5839	1031		132	1463	120
12	90/12	Security main Gate to CSR premises, Safety park back	0.0864	54	Mahogany	0	0	0
		side and Hostel premises.	0.0032	2	Bauhinia blackiana	0	0	0
			0.0032	2	Cassia fistula	0	0	0
			0.0544	34	Delonix regia	0	0	0
			0.0272	17	Ficus black	0	0	0
			0.0544	34	Avelandea	0	0	0
			0.0592	37	Sizizium cumini	0	0	0
			0.0151	0	Group Plantation	151	0	0
			0.0056	0	Palm (Bottle Palm)	0	0	14
			0.0022	0	Erika palm	0	0	11
			0.0087	0	Hedges	87	0	0
			0.6499	0	Lawn	0	6499	0
			0.9695	180		238	6499	25
13	90/13	Helipad Ground	0.0028	7	Casuarina	0	0	0

1					Limited, Raikhe to 31.08.2023	da		
Sr. No.	Green Zone	Location	Area in (Hect.)	Tree (No.)	Tree Spp.	Shrubs (Sq. Mt.)	Green Carpet (Sq.Mt.)	Palm (No.)
			0.0896	896	Conocarpus	0	0	0
			0.0340	0	Bottle Palm	0	0	34
			0.0340	34	Bogunvellia	0	0	0
			0.6000	0	Washingtonia ff	0	0	300
			0.0000	0	Hedge	79	0	0
			0.0000	0	Lawn	0	9623	0
			0.7604	937		79	9623	334
		2022-2023	11.7987	15872		711	18683	536
14	90/14	WTP	0.2704	169	Plumeria & Pulchurima	0	0	0
			0.0272	17	Casuarina	0	0	0
			0.0192	12	Putranjeeva	0	0	0
			0.1376	0	Washingtonia ff	0	0	86
			0.0320	40	Bogunvellia	0	0	0
			0.0200	50	Mahogany	0	0	0
			0.0160	0	Group plantation. (Ornamental Spp.)	160	0	0
			0.0107	0	Hedge	107	0	0
			0.5430	0	Lawn	0	5430	0
П			1.0761	288		267	5430	86
15	90/15	NDCT Central and North.	0.3840	0	Washingtonia ff	0	0	240
			0.0156	0	Hedge	156	0	0
			1.3913	0	Lawn	0	13913	0
			1.7909	0		156	13913	240
16	90/16	NDCT Central and South.	0.0072	0	Cycus palm / Phoenix Palm.	0	0	18
			0.1920	480	Mixec plants(Bauhinia, A. indica, Mahogany, Putranjeeva, Bakul, Delonix, Cassia fistula)	0	0	0
			1.2061	0	Lawn	0	12061	0
			0.0480	30	Washingtonia ff	0	0	30
			0.0186	0	Hedge	186	0	0

					Limited, Raikhed to 31.08.2023			
Sr. No.	Green Zone	Location	Area in (Hect.)	Tree (No.)	Tree Spp.	Shrubs (Sq. Mt.)	Green Carpet (Sq.Mt.)	Palm (No.)
			0.0098	0	Ornamental Group plantation.	98	0	0
			1.4817	510		284	12061	48
17	90/17	Guesthouse area	0.004	40	conocarpus	0.00	0.00	0.00
			0.009	93	Delonix regia (mini)	0.00	0.00	0.00
			0.002	16	Bauhinia blakeana	0.00	0.00	0.00
			0.001	6	Mahogany	0.00	0.00	0.00
			0.002	15	Ashoka pendula	0.00	0.00	0.00
			0.017	170		0.00	0.00	0.00
18	90/18	Zone A and others	0.47	4740.00	Teak wood	0.00	0.00	0.00
			0.13	1280.00	Mohogany	0.00	0.00	0.00
			0.05	460.00	Arjuna	0.00	0.00	0.00
			0.65	6480.00				
19	90/19	Zone A, B and Old project office side, loko	0.077	773	conocarpus	0.00	0.00	0.00
		side	0.004	35	Gulmahor	0.00	0.00	0.00
			0.007	72	Baunia	0.00	0.00	0.00
			0.004	35	Amaltas	0.00	0.00	0.00
			0.106	1060	Anjan	0.00	0.00	0.00
			0.004	39	Bouganvalia	0.00	0.00	0.00
			0.004	44	Ashoka	0.00	0.00	0.00
			0.144	1440	Teak	0.00	0.00	0.00
			0.010	98	Jamun	0.00	0.00	0.00
			0.001	9	Casurina	0.00	0.00	0.00
			0.005	53	Kadam	0.00	0.00	0.00
			0.031	309	Karanj	0.00	0.00	0.00
			0.397	3967				
20	90/20	ZoneA, Zone B and Zone	0.014	139	Ashoka	0.00	0.00	0.00
		С	0.002	20	Bottle Brush	0.00	0.00	0.00
			0.002	23	Royal Palm	0.00	0.00	0.00
			0.004	42	Casuarina	0.00	0.00	0.00
			0.004	40	Fox Tail Palm	0.00	0.00	0.00

					Limited, Raikhe	da		
Sr. No.	Green Zone	Location	Area in (Hect.)	Tree (No.)	Tree Spp.	Shrubs (Sq. Mt.)	Green Carpet (Sq.Mt.)	Palm (No.)
			0.054	540	Conocarpus	0.00	0.00	0.00
			0.005	53	Kadam	0.00	0.00	0.00
			0.022	216	Bahunia blackinia	0.00	0.00	0.00
			0.017	167	Putranjeeva	0.00	0.00	0.00
			0.013	126	Anjan	0.00	0.00	0.00
			0.008	80	Mohogany	0.00	0.00	0.00
			0.002	18	Bouganvalia	0.00	0.00	0.00
			0.146	1464				
21	90/21	ZoneA, Zone B and Zone C	0.003	25	Ashoka			
		C	0.000	4	Royal Palm			
			0.004	37	Fox Tail Palm			
			0.000	3	Fish tail palm			
			0.010	99	Fox Tail Palm			
			0.001	6	Black ficus			
			0.015	150	Arjuna			
			0.015	150	Karanj			
			0.047	474				
		2023-24 till Sep 2023	5.60	13353		707.00	31404.00	374.00
	Total (20	00- till 30.09.2023)	48.50	45657		8028.00	56728.00	1096.0

	Details of Plantation (Adani Powe	r Ltd., Raij	pur)	
Sr. No.	Description of Area	Hectare	Area in Acre	Total no. of Plants/Saplings
Natu	ıral Forest & Plantation done during Project State (ti	ill FY: 2017	7)	
1	Garden outside main gate	1.00	2.47	2500
2	Near Main Gate	0.10	0.25	250
3	Left side of Road to Hostel Indravati	0.40	0.99	1000
4	Right side of Road to Hostel Indravati	10.00	24.71	25000
5	South side of SEW Batching plant area	4.00	9.88	10000
6	Near Gammon Batching plant area	1.50	3.71	3750
7	Left side of the main road near Rain water Harvesting pond	30.00	74.13	75000
8	Near Simplex Batching plant area	1.00	2.47	2500
9	Near Ion Exchange Batching plant area	6.00	14.83	15000
10	Opposite Gammon store yard	1.50	3.71	3750
11	Area opposite first Aid centre and near Truck Tippler	1.50	3.71	3750
12	Near GMR old office area	1.50	3.71	3750
13	Along the plant boundary wall near STP	4.00	9.88	10000
14	South side of Doosan equipment laydown area RWHP	1.50	3.71	3750
15	Near Lioyd warehouse	0.20	0.49	500
16	Near Loco shed	1.50	3.71	3750
17	At Road shoulder	3.00	7.41	7500
18	CSR Office area	1.00	2.47	2500
	Total	69.70	172.23	174250
19	Natural Forest	42.00	103.74	52968
	Total till FY 2017	111.70	275.97	227218
	Plantation period: Jan. 2020- Sep 2023	19.63	48.50	45657
	Total Green Belt	131.33	324.47	272875

-		Name of	Unit - Adan	i Power Limited, Raikheda	
Sr. No.	Location	Area (in Hect.)	Tree (Nos.)	Tree Species	Remarks
		0.02	170	Conocarpus	
		0.01	100	Karanj	
		0.00	30	Jamun	
1.	Vauerangi	0.00	30	Amla	Plantation in RIPA area
1.	Kausrangi	0.00	25	Kadam	Flantation in KifA area
		0.00	35	Gulmohar	
		0.00	35	Jack fruit	
		0.01	80	Neem	
	Total		505		
		0.02	190	Anjan	
2.	Mura	0.02	150	Karanj	Plantation in Mura
		0.01	70	Neem	
	Total		410		
		0.01	112	Cassia grandis	
		0.01	130	Spathodia compunalata	
		0.01	142	Bahunia blackinia	
3.	Naya Raipur	0.03	310	Bouganvilia	Plantation in Naya Raipur
		0.04	419	Nerium dwarf	
		0.02	245	Thewatia nerifolia	
		0.03	324	Pulchurima	
	Total		1682		
-	Grand Total		2597		

EVALUATION ON NATURAL FOREST

Forest vegetations are the most diverse in the vegetation structure and composition which directly or indirectly responsible for the existence of other ecosystem. All forest regions are being affected by several means and thus scientific and ecological monitoring is obligatory for conseration of the forest. Thus proper ecological monitoring of plants provide the elementary status of the vegetation. The present evaluation is thus aimed to reveal the ecological status of the plants naturally present at **Adani Power Limited**, **Raikheda** campus premises spread across an area of around **100 Hectares**.

Field Investigation and Data Collection: The composition of plant community of the Forest in the campus was investigated by using following methodology:

A total of **16 quadrats** (randomly) were selected which were on the corner as well as centre of the forest area having quadrate size of **20m** x **20** m(**400m²**). We further systematically placed **five 5m×5m shrub quadrates** (one at the centre and the other four atthe corners) to investigate shrubs, and **five 1m×1m herbquadrates** were fixed to the centre of each shrub quadrate to investigate herbs in each plots, including **80 shrub quadrates** and **80 herb quadrates** from natural forest sites. Plant species found within each sampling plot were photographed and identified by their vernacular and scientific names.

Density: Density is the study of the number of plant species in the quadrate per unit area. By quadrate method, samplings are made at random at several places and the number of plant of every species was summed up for all the quadrates divided by the total number of quadrates. It is represented by the formula:

Density = No. of individual of the plant species

Total number of plots in which the species is present

	7	Tree Spec	ies in Natural Forest
	Name of	Unit - Ada	ni Power Limited, Raikheda
Location	Area	Tree	Tree Species
		(Nos.)	
			Teak (Tectona grandis)
			Sal (Shorea robusta)
			Shisham (Dalbergia sissoo)
			Harra (Terminalia chebula)
			Baheda (Terminalia bellirica)
			Mahua (<i>Madhuca indica</i>)
			Amla (<i>Phyllanthus emblica</i>)
Campus of			Semul (Bombax ceiba)
Adani Power			Kusum (Schleichera oleosa)
Limited,	42	52968	Chandan (Santalum album)
Raikheda,	Hectares	32700	Tendu (<i>Diospyros melanoxylon</i>)
Tilda, Raipur			Palas (Butea monosperma)
Thaa, Raipai			Amaltas (<i>Cassia fistula</i>)
			Bel (Aegle marmelos)
			Khair (Senegalia catechu)
			Dhawra (Anogeissus latifolia)
			Saja (Terminalia elliptica)
			Bija (Pterocarpus marsupium)
			Bamboo (Bambusa vulgaris)
			Others

Remarks:

1. Quantitative Interpretation:

Trees calculated as per the density formula to be approx. 1261.14 plants per hectare.

2. Qualitative Interpretation:

Precipitation, Soil, Topography and Climatic condition signifies the forest to be a **Dry Decideuos Forest.**

CONCLUSION

The Survival percentile of plantation done by "M/S Adani Power Limited, Village - Raikheda, Block - Tilda, Raipur - 493225 (Chhattisgarh) upto August 2023 is about 96% which is Excellent for the company. The current action plan (CAP) targets of planting 30000 saplings in current assessment year of 2023-24 from which almost 70% of the target is achieved by the time of this evaluation. The overall growth of plantation was satisfactory as the company actively manages the greenbelt development very well.

The official staff of the company were co-operative, enthusiastic and helpful towards the work. We convey our best regards to the environmental branch of the company for successful greenbelt development following the norms of MoEFCC, Govt of India and Govt of Chhattisgarh.

GRADING (ON SCALE OF 1 to 10)

GRADING	Excellent	Very Good	Good	Poor
	(8-10)	(5-8)	(3-5)	(<3)
	9.6			

ON SITE PHOTOGRAPHS





























==END OF REPORT==





Monthly Program Review – Raipur

Site Name: APL, Raikheda

Month/Year: April/2023

Highlights of the month-

April 2023

Education:-

- 1) Navodaya Coaching Centre:- New session Started with 111 student's beneficiaries at 12 JNV centers.
- 1. Parents Meeting 12 nos.
- 2. Home Visit- 111 nos.
- 3. Conducted the Model test Exam for preparation of JNV entrance exam 2022-23.
- 4. Conduct screening test for new batch 2023-24, 208 children appeared exam 111 children were selected.
- 2) Monthly Activity/ Event Awareness program on Fire Safety Day 14th April.
- 3) Nooni Laari- 105 Girls from community villages are availing the free transportation benefit for commuting College, Tilda from Village.
- 4) Fire Safety Day awareness program at Schools Raikheda & Murra with support from APL Fire & Safety Team.

Community Health:-

- 1) MMHCU Primary Health Care Services is operating in 16 villages with free of cost medical facility to villagers by team of experienced Doctor, Nurse & Pharmacist of MMHCU. Total Beneficiaries Consultation-2530 Nos. (April. 23).
- 2) Gynecology camps conducted for Lactating mothers, Pregnant women's and Adolescent girls with the support of Tilda Jan Jagran Swasthya avm paryawaran Sewa Samiti. Total 123 Village Women and Girls are benefited from this camp.
- 3) **Fire Safety Day** awareness program at Community Health Center, Tilda with support from APL Fire & Safety Team.

Education

Community Health

30301 | Foundation

Highlights of the month-

April 2023

Sustainable Livelihood

> SLD Beneficiaries-

- CSR Production Centre- (Rs. 33813/- Earned by Community Women)
 Women garment Stitched
 – 9384 Nos. Sewed & buy back to vendor.
- 3. Livestock Development Program (Kamdhenu Vikas Yojna) :-
- Cattle owner meeting 01 no.
- · Fodder cultivation Support (Napier, Maize & Sorghum)- 6 farmer.
- Al Sorted Semen -07,
- · Al Conventional Semen- 26
- Total Animal Benefited 33.



Education April 2023

Navodaya Coaching Centre:- This session 111 student's beneficiaries at 12 JNV centers.

- 1. Parents Meeting 12 nos.
- 2. Home Visit- 111 nos.
- 3. Conducted the Model test Exam for preparation of JNV entrance exam 2022-23.
- Conduct screening test for new batch 2023-24. In which 208 children took the exam, and 111 children were selected



Parents Meeting & Prize distribution by parents



Model Test Exam



Education April 2023

Monthly Activity/ Event – Awareness program on Fire Safety Day 14th April. Under this, quiz competition and prize distribution were also done.

No. Of Beneficiaries - 115 School Students, 73 Women & College girls.







Final Entrance Exam (29th April 2023)

The JNV entrance exam held on 29th April 2023, in which **120** students from our center appeared.

adani Foundation

न्य : रायपुर एनर्जन तिमिटेड, रायखे

dudi II | Foundation





Community Health

April, 2023

- 1. Mobile Medical Health Care Unit (MMHCU)
- 2. GYNEAC Health Camps
- 3. Health Awareness Program

- MMHCU Primary Health Care Services is operating in 16 villages with free of cost medical facility to villagers by team of experienced Doctor, Nurse & Pharmacist of MMHCU. Total Beneficiaries Consultation- 2530 Nos. (April. 23).
- Gynecology camps conducted for Lactating mothers, Pregnant women's and Adolescent girls with the support of Tilda Jan Jagran Swasthya avm paryawaran Sewa Samiti. Total 123 Village Women and Girls are benefited from this camp.
- Fire Safety Day awareness program at Community Health Center, Tilda.



Gynecology Health Camp
at

Village Raikheda,

Gaitra, Chicholi, Gourkheda, Bhatapara





Mobile Medical Health

Care Unit at 16

Villages & Schools





Community Health

April'23

Suposhan

 Program initiated at Raikheda, Bhatapara, Gitra, Chicholi & Gaurkheda villages in the view of proper Care & Nutrition to Pregnant, Lactating & Adolescent Girls. This month celebrated National Safe Motherhood Day with Rally, FGD & Family counselling and One success Story.

Recipe	e Demo	Village	e Event		group ssion		nily selling		Child Anth	ro
11	72	4	67	45	364	116		391	SAM - 5	MAM -34









Case Study -Health

April'23


Prithvi Singh Chauhan, Village Khamahariya, Age 65 Years

Sh. Prithvi Singh is suffering from high diabetes since 15 years. The consequence of high sugar has infected & resulted him with terminal illness paralysis. There is no one available to take care of him & his wife as both are old aged & their sons have negligence attitude towards them. Earlier he comes to MHCU operational by Adani Foundation. But now he can't walk & reach out to health van for proper medication.

Adani Foundation Raikheda health services of "Swasthya Apke Dwar Program" has manifold benefits for these patients. Medical health team consist of doctor, nurse & pharmacist provide free medical consultation, tests & medication by reaching out at his house. These regular visits at his home & proper free medical support has led himself to thank Adani Foundation medical team. Door service since last three years has developed a bondage of trust & belief that they never had earlier with anybody else.

They say - "हमर बहूत बहूत अशीष फाउंडेशन बर " अइसने गरीब मन के सेवा करत रहओ





Sustainable Livelihood Development

April, 2023

CSR Garment & Production Centre

(SAHELI MAHILA SWA-SAHAYTA SAMUH)

- 1. CSR Production Centre- (Rs. 33813/- Earned by Community Women Beneficiaries)
- 2. Women garment 9384 Nos. Sewed & buy back to vendor.





Animal Husbandry (Kamdhenu Vikas Program)

- Livestock Development Program (Kamdhenu Vikas Yojna) :- Cattle owner meeting 1
- Fodder cultivation (Napier, Maize & Sorghum)- 6 farmer
- Kamdhenu vikas Karyakram in association with BAIF team. , AI Sorted Semen -07, AI Conventional Semen 26 Total Animal Benefited 33.



Fodder Plot Demonstration &
Artificial Insemination









Sustainable Livelihood Development- Kamdhenu Program

	Kamdhenu Program AF- BAIF													
	(April-23)													
S.N.	Particulars	April 23	May 23	June 23	Jul 23	Aug 23	Sep 23	Oct 23	Nov 23	Dec 23	Jan 24	Feb 24	March 24	Total
	Establishment of New CDCs Tarashiv, APL, Raipur													
Α	Livestock Development													
1	Al of Sorted Semen	7												7
2	AI of Conventional Semen	26												26
В	Fodder Development													
1	Seasonal fodder demonstration / Perennial fodder demo	6												6
2	Wall Painting													
3	Dairy Training													
4	Silage preparation													
5	Health Camps													
6	Cattle owner meeting	1												1
	TOTAL													

Press Release-April'23

अदाणी पॉवर ने मनाया अग्नि सुरक्षा सप्ताह

रायपुर/रायगढ

भरागी पीवर स्थिमटेड दात असने रुपयर और गणाड जिले में फिरान प्रापंते में औरन मत्था समझ मनाग

प्रति जगरूनता के उदेश्य में शुरू के उठेके बताए गए ।

किये गर इस अभिवान का सम्पन्न 21 अप्रैल को किया गया। अस्ति के टीम ने रापगढ़ जिले के सुरुध सम्राह के दौरान राजार एनेजेंन जिक्टपती हाम ट्रफरा में कियन निमिटेड, सवसोदा राजा राजगढ़ सेव्ही के संबंध में महिलाओं को पनर्शी जनरेशन लिबिट्टेस, खेटे गैध फिलेंडर का उपयोग करते मध्य पांडर के संपंत्रों में अणि रामन सिलेंडर के पड़ाय, बाल्य और विभाग द्वारा प्लाट में बाम कर रहे. रेगुलेटर की समय समय पर जांच श्रीमको और कर्मचारियों को कर सावधानी बातने की सरहार दी जारासक करने हेतु विभिन्न गई। वहीं ग्रन्थार किले के विस्था प्रतिपेतिताओं कैसे निष्मेश लेखन, सरप्रीत के समस्त्रीयक स्वास्थ्य केंद्र पेष्टर, प्रश्तेतरी और भित्रकला में अञ्चली फाउंडेशन के साथ एपदि का आगोजन किया गया। मिलकर अपि जमन उपकरणों का साथ हो प्रलेक दिन अग्निहासन टीम - उपयोग करने का प्रतिक्रण अस्पताल के सदस्तों ने विभिन्न विभागों और के कर्मवारियों को दिया गया।

गया। शुक्रवार 14 अप्रैल को अग्नि कार्प एजेंसियों के कमियों को सरक्ष दिवस के अवसर पर आर से. विभिन्न प्रकार के ऑपनशबन योगे संबंधीत दुर्घटनाओं से बचाव के की जनकारी देते हा उनके इस्तेवाल

इस दौरान अपि स्तश्चा विभाग

Samved Shikhar Raipur and Raigarh page number 08

अदाणी पाँवर ने मनाया अग्नि सुरक्षा सप्ताह



अवने पांच स्थिति वर्ग अपने राजपुर और राजराइ जिले वे किल करने वे अपि सक्त गणधेद तथा स्वतंत्र एनमी

सारक करने हेत् विचित्र लेखन, पोस्टर, प्रानंतरी और

के निकटवर्ती बाम रासदा में में प्रतियोगिता में विश्वाधी संबंधे में अपन हमन विभाग कियन सेपटों के संबंध में प्रतिभाषियों को पुस्तक किया इस प्लांट में काम कर रहें महिलाओं को गैम मिलेंडर का गया।

पद्म, बरन्त और रेप्सेटर की मानवानी बराउने की मालात दी कार्यक्रम में रोन्हें जारही में 250 विभाग के टीम ने शवाद जिले. दिन्यासमापन मार्थकम के अंत

Kirandoot page number 02

अदाणी पॉवर ने अपने संयंत्रों में मनाया अभिन सुरक्षा सप्ताह

nin februs po ent in 16th terraners in 18th se 6 year that you are affirmed. on hanny 31 larket of flow many with large



African Strick result is figher

300 thin with spike being in 201 S-broog Field in Principal time propWitness from At more in advance. All the facility as people with your Suffer in room, more ofte herbre of White steels for bold are benind dealy at large 45 to 1 and leave find to

Terric Ayotte 31 Septifica Deline

French after more recently no 40. W. depth. widten: A. spr.: ploofest at your few on

Krantikari Sanket Raigarh page number 02





Monthly Program Review- Raipur

Site Name: Adani Power Limited, Raipur

Month/Year: May/2023

Education

Education:-

- Navodaya Coaching Centre:- New session Started with 111 student's beneficiaries at 12 JNV centers.
- 1. Parents Meeting 12 nos.
- 2. Home Visit-119 nos.
- 3. Conducted the Monthly test Exam.
- Monthly Activity/ Event Summer camp was organized in Navodaya coaching centers. Around 248 students participated in various activities and Mother's Day program 14th May. (8 Days Phase One)
- Nooni Laari- 105 Girls from community villages are availing the free transportation benefit for commuting College, Tilda from Village.

Community Health

Community Health:-

- 1) MMHCU Primary Health Care Services is operational in 16 villages with free of cost medical facility to villagers by team of experienced & qualified Doctor, Nurse & Pharmacist. Monthly beneficiaries-stands 2706 Operational Days 27 Nos. (May. 23).
- 2) Gyneac Health Camps:- Gynecology camps conducted for Lactating mothers, Pregnant women's and Adolescent girls with the support of Tilda Jan Jagran Swasthya avm paryawaran Sewa Samiti. Total 107 Village Women and Girls are benefited from this camp.
- 3) SuPoshan Program:- Ongoing



> Sustainable Livelihood Development:-

- CSR Garment Production Centre- (Rs. 50138/- Earned by Community Women)
 Women garment Stitched

 13,668 Nos. Garments stitched & buy back to vendor.
- 2. Fire Safety Day awareness program at Rural Industrial Park Tarashiv Village with support from APL Fire & Safety Team.

Sustainable Livelihood

- Official Visits to GPC:- State Planning Commission official (Chhattisgarh) & Chief Security Head (APL Raipur)
- 4. Garment Production Center:- Inauguration in RIPA Village Tarashiv by Sh. Jaydeb Nanda (COO Adani Power Limited, Thermal Business)
- 3. Kamdhenu:- Livestock Development Program (BAIF):-
- Cattle owner meeting 03 no.
- Al Sorted Semen -02,
- Al Conventional Semen- 25
- Total Animal Benefited 27.



Community
Infrastructure
Development

Community Infrastructure Development-

Ongoing Civil Jobs:-

- · Raikheda- Pond Deepening
- Khapri- Pond Deepening
- · Chicholi- Pond Deepening Completed
- Tulsi- Pond Deepening
- Tarashiv- Pond Deepening, SHG Shop construction work Ongoing




Education May 2023



Navodaya Coaching Centre:- This session 115 student's beneficiaries at 12 JNV centers.

- 1. Parents Meeting 12 nos.
- 2. Home Visit- 119 nos.
- Mother's Day celebration (14th May)
- Summer Camp (6th May to 13th May)

Parents Meeting & Prize distribution by parents



Home visits by faculty



Education May 2023

Monthly Activity/ Summer Camp – Initiated from the day 6th May 2020, The Summer camp was organized in Navodaya Coaching centers for children to learn new skills in a safe and nurturing environment. Around 248 students participated in different activities The camp duration was 8 days for the 1st phase. Starting on 6th May 23 to 13th May' 23. Second phase of summer cam will be organized from 12 June'23 to 15th June'23...

OBJECTIVES:

- To engage the kids in activities that they find both enjoyable and meaningful.
- To give them an opportunity to learn and develop skills like Art & Craft, Dance, Music etc.
- To provide an even platform for all kids to explore and express their creativity, in any form.
- To educate and create awareness among them about various issues like Environment, Nutrition, etc.









Education May 2023

Monthly Activity/ Mother's Day - 14th May 2023

A special assembly & cultural/games programme on Mother's day was organized by Navodaya Team to celebrate **Mother's** day on 14th May 2023. The main idea was to highlight the importance of mother in the life of a child and to make our mothers feel special.









- 1. Mobile Medical Health Care Unit (MMHCU)
- 1. GYNEAC Health Camps

- MMHCU Primary Health Care Services is operating in 16 villages with free of cost medical facility to villagers by team of experienced Doctor, Nurse & Pharmacist of MMHCU. Total Beneficiaries- 2706 Operational Days 27 Nos. (May. 23).
- Gynecology camps conducted for Lactating mothers, Pregnant women's and Adolescent girls with the support of Tilda Jan Jagran Swasthya avm paryawaran Sewa Samiti. Total 107 Village Women and Girls are benefited from this camp.





Mobile Medical
Health Care Unit
at 16 Villages &
Schools



Gynecology Health Camp

at

Village Raikheda,

Gaitra, Chicholi, Gourkheda, Bhatapara







Community Health

Village

FGD

Family

May, 2023

Suposhan

Recipe

adani Foundation

Program initiated at Raikheda, Bhatapara, Gitra, Chicholi & Gaurkheda villages in the view of proper Care & Nutrition to Pregnant, Lactating & Adolescent Girls. This month celebrated National Safe Motherhood Day with Rally, FGD & Family counselling and One success Story.

Child Anthro

De	mo	L۷	ent			Couns	selling					I MA	A WHITE	A MEGRICIAN	aca l	#
12	49	10	348	57	517	132	349	39 1	SAM - 5	MAM - 34		ada	ां सपोष	S.Conn		E .
			1	*	2	at !	2 4	22		1. 3.		alto.	कार्यक्रम अदानी कार्यक्रम व व्याः काषुर एवळेन विविधेत	, क्ष्मान्त्रम् (स. न.)		
滅	The same					1	位				M					
		N						1	Su	Poshan		P.	यथीग अर	देसत		
			3								7 6		मातृत्व ।	दवस		A
															A STATE OF THE STA	

Suposhan-International Celebrate Mother's Day 14th May'23

Theme:-

Acknowledge the idea of Motherhood

Adani foundation Raipur Celebrated International Mother's Day (14th May 2023) in different villages under Suposhan program. Total of 126 villagers participated in this program along with our Suposhan Sanginis and Anganwadi worker. Activities done like FGD and village event with special focus on importance of 1000 days and oath taking with male group by honoring the contributions of mothers for their families and communities.











Suposhan:- Meeting Govt. Health Department Officials



Dr. Mithlesh Choudhari (CMHO Raipur)



Mrs. Nisha Mishra, DPO ICDS



Suposhan- Celebrate Menstrual Hygiene Day 28th May 2023

Site Raipur -

Adani foundation celebrating Menstrual Hygiene Day in different villages under Suposhan program. Total approx. 222 nos. villagers participated at the event along with our Suposhan Sanginis and Anganwadi worker. The program was graced by the Prescence of honorable chief guest ICDS Block President Smt. Sarja Thakur Ram Verma. During the program different activities were performed like Awareness Rally, Drawing competition, Wall writing, FGD and Family counselling. Sanitary pads (250 nos.) distributed among the Adolescents village girls present at program.















CSR Garment & Production Centre (SAHELI MAHILA SWA-SAHAYTA SAMUH)

- 1. CSR Production Centre- (Rs. 50138/- Earned by Community Women Beneficiaries)
- 2. Women Garment 13668 Nos. Sewed & buy back to vendor.

3. Garment Production center Inauguration by Sh. Jaydeb Nanda Sir (COO Adani Power

Limited, Thermal)

CSR Garment Production Centre Inauguration- RIPA, Village Tarashiv

Adani Foundation Raipur organized an inaugural function of Garment Production Center at RIPA Building village Tarashiv. The function was graced by the honorable presence of Sh. Jaydeb Nanda (COO, APL) & Sh. Rambhav Gattu (SH-APL Raipur) & Sh. Manish Verma (Sarpanch Tarashiv) GPA has the capacity to accommodate & operate 60 sewing machines by community women. The center is tied up with local vendor with buy back. GPA has the capacity of producing 90,000 cloths in a month facilitation sustainable income for







Sustainable Livelihood Development

May -2023

AF-RIPA Garment & Production Centre

(SAHELI MAHILA SWA-SAHAYTA SAMUH)

Formal Visits of Garment Production Center By:-

- Sh. Ashish (Executive-State Planning Commission, Chhattisgarh)
- Fire Safety Training by Fire Deptt. APL Raipur.
- APL chief Security Head Visit at GPC & interaction with Beneficials.













Sustainable Livelihood Development

May -2023

Animal Husbandry (Kamdhenu Vikas Program)

- Livestock Development Program (Kamdhenu Vikas Yojna) :- Cattle owner meeting 3
- Fodder cultivation (Napier, Maize & Sorghum)- 6 farmer
- Kamdhenu vikas Karyakram in association with BAIF team. , AI Sorted Semen -02, AI Conventional Semen 25 Total Animal Benefited 27.



Fodder Plot
Demonstration
&
Artificial
Insemination









May-2023

Sustainable Livelihood Development-Kamdhenu Program

Kamdhenu Program AF- BAIF															
	(May-23)														
S.N.	Particulars	April 23	May 23	June 23	Jul 23	Aug 23	Sep 23	Oct 23	Nov 23	Dec 23	Jan 24	Feb 24	March 24	Total	
	Establishment of New CDCs Tarashiv, APL, Raipur														
Α	A Livestock Development														
1	Al of Sorted Semen	7	2											9	
2	Al of Conventional Semen	26	25											51	
В	Fodder Development														
1	Seasonal fodder demonstration / Perennial fodder demo	6												6	
2	Wall Painting														
3	Dairy Training														
4	Silage preparation														
5	Health Camps														
6	Cattle owner meeting		03											04	
	TOTAL														



Pond Deepening & De-silting

- Pond Deepening & SHG Shop work in Progress
- 1. Naya Talab Khapri (Gaitara), 2. Bandha Talab- Tulsi
- 3. Bandha Talab Raikheda , 4. Purana Talab-Chicholi, 5) Basti Talab Tarashiv, 5. SHG Shop Tarashiv



अदाणी फाउंडेशन ने किया ताराशिव में वस्त्र निर्माण केंद्र का उद्घाटन

सामाजिक सहभागिता के तहत आसपास के ग्रामों में विकास के लिए प्रतिबद्ध: जयदेब नंदा

स्वदेश संवाददाता, रायपुर

महिलाओं को आर्थिक रूप से सशक्त बनाने तथा क्षेत्र में महिला उत्थान हेतु सामर्थ्यशाली विकास को बढ़ावा देने के उद्देश्य से अदाणी फाउंडेशन द्वारा रायपुर जिले के ग्राम पंचायत ताराशिव में वस्त्र निर्माण केंद्र (गारमेंट प्रोडक्शन सेण्टर) की शुरुआत की गई है। यहाँ कुल 50 महिलाओं द्वारा पेटीकोट, नाइटी, कपड़े के बैग इत्यादि का निर्माण कर रेडीमेड कपड़े के बाजार में बेचा जाएगा। इस केंद्र में फाउंडेशन ने उच्च गुणवत्ता के वस्त्रों की सिलाई के लिए 16 इन्डस्ट्रीयल सिलाई मशीनें स्थापित की है।

उद्घाटन समारोह में सभा को संबोधित करते हुए जयदेब नंदा ने कहा कि," अदाणी फाउंडेशन और अदाणी पॉवर लिमिटेड,



रायखेड़ा अपने निगमित सामाजिक सहभागिता के तहत आसपास के ग्रामों में विकास के लिए प्रतिबद्ध है। मैं आप सभी महिलाओं को इस केंद्र की उपलब्धि के लिए हार्दिक बधाई देता हूँ। अदाणी फाउंडेशन भविष्य में भी इस तरह की सहयोग करता रहेगा।"

छत्तीसगढ़ सरकार द्वारा महिलाओं को सशक्त बनाने महात्मा गाँधी रूरल इंडर्सट्रेयल पार्क (आरआईपीए) परियोजना की स्थापना प्रदेश के हर तहसील में की जा रही है। अदाणी पॉवर लिमिटेड लिमिटेड रायखेड़ा के पास के ग्राम ताराशिव में महात्मा गाँधी रूरल इंडस्ट्रियल पार्क (आरआईपीए) परियोजना के अंतर्गत मंगलवार, मई 16.

2023 को आयोजित एक उद्घाटन कार्यक्रम में वस्त्र निर्माण केंद्र का उद्घाटन मुख्यअतिथि अदाणी पॉवर लिमिटेड के चीफ ऑपरेटिंग ऑफिसर श्री जयदेब नंदा तथा कार्यक्रम की अध्यक्षता कर रहे अदाणी पावर लिमिटेड, रायखेड़ा के स्टेशन प्रमुख श्री गृहू रामभवने किया। इस अवसरविशिष्ट अतिथि के तौर पर सरपंच ताराशिव मनीष वर्मा, व्यापारी संघ, खरोरा के सदस्य पुरषोत्तम लाल देवांगन उपस्थित थे।

Swadesh Raipur page number 02



अदाणी फाउंडेशन ने किया ताराशिव में वस्त्र निर्माण केंद्र का उद्घाटन



रायपुर (असं)।
महिलाओं को आर्थिक
रूप से सशक्त बनाने
तथा क्षेत्र में महिला
उत्थान हेतु सामर्थ्यशाली
विकास को बढावा देने

के उद्देश्य से अदाणी फाउंडेशन द्वारा रायपुर जिले के ग्राम पंचायत ताराशिव में वस्त्र निर्माण केंद्र (गारमेंट प्रोडक्शन सेण्टर) की शुरुआत की गई है। यहाँ कुल 50 महिलाओं द्वारा पेटीकोट, नाइटी, कपड़े के बँग इत्यादि का निर्माण कर रेडीमेड कपड़े के बाजार में बेचा जाएगा। इस केंद्र में फाउंडेशन ने उच्च गुणवत्ता के वस्त्रों की सिलाई के लिए 16 इन्डस्ट्रीयल सिलाई मशीनें स्थापित की है। अदाणी पाँवर लिमिटेड लिमिटेड रायखेड़ा के पास के ग्राम ताराशिव में महात्मा गाँधी रूरल इंडस्ट्रियल पार्क परियोजना के अंतर्गत मंगलवार, मई 16, 2023 को आयोजित एक उद्घाटन कार्यक्रम में वस्त्र निर्माण केंद्र का उद्घाटन मुख्यअतिथि अदाणी पाँवर लिमिटेड के चीफ ऑपरेटिंग ऑफिसर श्री जयदेब नंदा तथा कार्यक्रम की अध्यक्षता कर रहे अदाणी पावर लिमिटेड, रायखेड़ा के स्टेशन प्रमुख श्री गट्टू रामभव ने किया।

Amrit Sandesh Raipur page number 10

May'23 Press Release-

मासिक धर्म स्वच्छता को लेकर महिलाओं को किया जागरूक

रायपर(अमन पथ)। खरोरा तहसील क्षेत्र के ग्रामों रायखेड़ा, गैतरा, चिचोली, गौरखेड़ा, भाटापारा में अदाणी



फाउंडेशन द्वारा विश्व मासिक धर्म स्वच्छता दिवस के उपलक्ष में जागरूकता कार्यक्रम का आयोजन किया गया। कार्यक्रम में 200 से अधिक महिलाओं तथा युवतियों ने भाग लिया। इस कार्यक्रम का मुख्य उद्देश्य शिशवती, गर्भवती व प्रौढ महिलाओं तथा किशोरी बालिकाओं को माहवारी के दौरान स्वच्छता न रखने से होने वाली कई तरह की गंभीर समस्याओं से जागरूक करना है। कार्यक्रम की शुरूआत पांचों ग्रामों में महिलाओं द्वारा जागरूकता

रैली निकाल कर की गयी। कार्यक्रम में अध्यक्ष महिला बाल विकास श्रीमती सरजा ठाकर राम वर्मा, आंगनवाडी कार्यकर्त्ता मंदाकनी तिवारी, ग्रामीण महिलाएं, किशोरी बालिकाएं एवं अदाणी फाँउएडेशन के कर्मचारीगण शामिल हुई। कार्यक्रम के अंत में सभी को तीन महीने के लिए. सैनिटेरी पैड्स का मुप्त वितरण किया गया।

माहवारी स्वच्छता पर निकाली रैली और किया जागरूकता

तिल्दा- नेवरा। ग्राम रावखेडा सहित पाँच गांव में अञ्चली फाउंडेशन द्वारा विश्व मारितक धर्म स्वच्छता दिवस के अवसर पर जागरकता कार्यक्रम का आयोजन किया गया। पर्राउदेशन द्वारा चलाए जा रहे विलमार सुपोपण कार्यक्रम के अन्तर्गत एपीएल के पास के ग्रामी रायखोड़ा, गैतरा, चिचेली, गौरखेडा, भाटापारा सहित कुल पांच गाँवो में आयोजित किया गया। जिसमें कुल 222 महिलाओं तथा ववतियों ने भाग लिया। इस कार्यक्रम का मुख्य उद्देश्य शिशुबती, गर्भवती व प्रीद महिलाओं तथा किशोरी वालिकाओं को महत्वारी के दौरान स्वच्छता न रखने में होने वाली कई तरह को गंभीर समस्याओं से जानरूक करना है।

रैली निकाल कर किया जागरूक



को मधी। इनके परवार नुपेषण कार्यकारं जो द्वारा उपस्थित सहित्यं जो तव दवतियों को साव-देशन में मध्याने (परियहरू) को लेकर कई गण्ड को अस्ति है अस्ति प्रण उन्होंने बानव की हर (पड़की एक

जब के बाद इस दिवति से अद्भारते हैं। हार अपीक्षे पॉरिएक्टम होते हैं, लेकिन इसरे ऐसे ਗੁਹਰੇ ਦੀ ਦਰਿਆ ਦੀ ਕਰਤੇ ਨੂੰ ਕੈਨੇ ਹੋ ਦੀਏ ਕਰਤ ਰਸ਼ਸ ਨੂੰ। ਅਤੇ ਸੀ ਨਾਰਦਿਕ ਪੈਤ खरीयने में शर्मार्त हैं और हुए बारें में खुनवार बात करने से कारतते हैं। वहीं आगर रकाले में भी पीरिकारत का हामीज में होने कार्त बक्रमक को लेकर आहरतकार कैलाने को बात करों जाती हो, लेकिन रुवाई वे है कि तथ की लड़किये अपनी में या बहुन ਕੇ ਵੀ ਫ਼ੁਲ ਵੜ੍ਹੇ ਦੇ ਵੀਆਂ ਦੇ ਤਨਹੈ ਹੈ। ਕੁਦੀ ਕਰਦਾ ਹੈ, ਕਿ ਸਟਿਵਾਰ ਕੰਦਿਕਤਰ और ਤਰਕੇ ਕਤੇ ਹਰਕਾਰ ਦਾ ਰਿਦਸ਼ਟ ਲੇਖੀ ਨੂੰ ਤਿਹਨੀ ਵਾੜੇ ਬਣ ਹਕਾਰ ਪਟ ਖ਼ੁਸ਼ਤਰ ਕਈ ਦੁਣਚਾਰੇ ਹੈ महिलाओं में बाह्यपन का उनका बाद जान है। इस बीतन एक में उपकेश होने वाले cold record children countries founded blacked and compared the characteristic countries and contributions रुख्य वर्ता, परिवार परामानं हरवादि कराई गावै। कार्वक्रम में अध्यक्ष महिला बाल विकास स्थान वाक्रम राम वर्ग, औरसवादी वार्यवर्ग सक्वामी विकार, समीत महिलाए, किलोरों ब्रातिकाए एवं अवगो को उन्हेंजन के कर्मकरों लामित हुए।

माहवारी स्वच्छता पर निकाली रैली और किया जागरूकता

तिल्दा- नेवरा। ग्राम रायखेडा सहित पाँच गांव में अदाणी फाउंडेशन द्वारा विश्व मासिक धर्म स्वच्छता दिवस के अवसर पर जागरूकता कार्यक्रम का आयोजन किया गया। फाउंडेशन द्वारा चलाए जा रहे विलमार सुपोषण कार्यक्रम के अन्तर्गत एपीएल के पास के ग्रामी चिचोली रायखंडा. गौरखेडा, भाटापारा सहित कुल पांच गाँवो में आयोजित किया गया जिसमें कुल 222 महिलाओं तथा युवतियों ने भाग लिया। इस कार्यक्रम का मुख्य उद्देश्य शिशुवती, गर्भवती व प्रीढ महिलाओं तथा किशोरी बालिकाओं को माहवारी के दौरान स्वच्छता न रखने से होने वाली कई तरह की गंभीर समस्याओं से जागरूक करना है।

रैली निकाल कर किया जागरूक

कार्यक्रम की शरुआत पांचों वामों में महिलाओं द्वारा जागरूकता रैली निकाल कर



की गयी। इसके पश्चात सुपोषण कार्यकर्ताओं द्वारा उपस्थित महिलाओं तथा युवतियों को गांव-देहात में माहवारी (पीरियंडस) को लेकर कई तरह को भ्रांतियों से अवगत कराया। उन्होंने बताया की हर लड़की एक

उस के बाद इस स्थिति से गुजरती है। हर महीने पीरियड्स होते हैं, लेकिन इन्हें ऐसे छपाने की कोशिश की जाती है जैसे ये कोई गलत काम हो। आज भी लड़कियां पैड खरीदने में शर्माती हैं,और इस बारे में खुलकर बात करने से कतराती हैं। वहीं अगर स्कलों में भी पीरियड्स या हामींस में होने वाले बदलाव को लेकर जागरुकता फैलाने की बात कही जाती हो, लेकिन सत्त्वाई ये है कि गांव की लड़कियां अपनी मां या बहन से भी इस बारे में बोलने से डरती हैं। यही वजह है, कि महिलाएं पीरियड्स और उससे ज़डे संक्रमण का शिकार होती हैं जिससे कई बार समय पर इलाज नहीं करवाने से मेहिलाओं में बाइएपन का खतरा बद जाता है। इस दौरान घर में उपयोग होने वाले जुती कपड़े से पैड बनाने का प्रदर्शन, किशोरी बालिकाओं के लिए पोस्टर प्रतियोगिता. समृह चर्चा, परिवार परामशं इत्यादि कराई गर्यो। कार्यक्रम में अध्यक्ष महिला बाल विकास सरजा ठाकुर राम वर्मा, आँगनवाड़ी कार्यकर्ता मंदाकनी तिवारी, वामीण महिलाएं. किशोरी बालिकाएं एवं अदाणी फाँउण्डेशन के कर्मचारी शामिल हुए।

Haribhoomi Raipur page number 12





Monthly Program Review- Raipur

Site Name: Adani Power Limited, Raipur

Month/Year: June/2023

Highlights of the month-

June 2023

Navodaya Coaching Centre: 111 student's beneficiaries at 12 JNV centers.

- 1. Parents Meeting 12 nos.
- 2. Home Visit- 119 nos.
- 3. 7 students have been success in JNV entrance exam 2022-23.
- 4. Conducted the Monthly test Exam.

Monthly Activity/ Event -

- 1. The 2nd phase of summer camp in Navodaya Coaching center, Gaurkheda started from 8th June and culminated on 15th April 2023.
- 2. On the occasion of Environment Day, painting competition and quiz was organized. Along with this, 500 fruit trees were planted by the children in Gothan of village Chicholi
- 3. On the occasion of National Book Reading Day, June 19, an awareness program was organized in village Gaurkheda. 176 children & women participated in it.
- 4. On behalf of International Yoga Day of 21st June, at 6 am, we have organized a Yoga session for community (school, college students/ parents/ schoolteachers) participants.
- 5. On the occasion of Electrical safety week, we have conduct awareness program for college going girls and women at APL Cafeteria.

Nooni Laari- NFA under process under approval

Swami Atmananda School Kharora NFA under process for approval.



Education

Highlights of the month-

June 2023

Community Health

Community Health:-

- 1) MMHCU Primary Health Care Services is operational in 16 villages with free of cost medical facility to villagers by team of experienced & qualified Doctor, Nurse & Pharmacist. Monthly beneficiaries- stands 2761 (June' 23).
- 2) Gyneac Health Camps:- Gynecology camps conducted for Lactating mothers, Pregnant women's and Adolescent girls with the support of Tilda Jan Jagran Swasthya avm paryawaran Sewa Samiti. Total 114 Village Women and Girls are benefited from this camp.
- **3) SuPoshan Program**:- Yoga Day 21st June Celebration.
- 3) Environment Day Celebration by Suposhan Sanganis,



Highlights of the month-

June' 2023

- > Sustainable Livelihood Development:-
- CSR Garment Production Centre- (Rs. 55801/- Earned by Community Women)
 Women garment Stitched

 15826 Nos. Garments stitched & buy back to vendor.
- 2. Official Visits to GPC RIPA:- Chief Executive Officer District Panchayat (Mr. Avinash Mishra- IAS)
 Raipur & Jan pad CEO (Mr. Vivek Goswami)Tilda .

Sustainable Livelihood

- 3. NRLM District Head & Team visit at Garment Production Center (RIPA).
- 4. SHG Women's of Ultra Tech Hirmi Exposure visited Garment Production Center (RIPA).
- 5. Koshrangi RIPA Women sewing entrepreneur's visit at GPC- RIPA, Tarashiv.
- 6. Kamdhenu:- Livestock Development Program (BAIF):-
- Cattle owner meeting O2 no.
- Al Sorted Semen -05,
- Al Conventional Semen- 23, Total Animal Benefited 28 Nos..



Community Infrastructure Development-

Community
Infrastructure
Development

Ongoing Civil Jobs:-

- · Raikheda- Pond Deepening Completed
- Khapri- Pond Deepening Completed
- Chicholi- Pond Deepening Completed
- Tulsi- Pond Deepening Completed
- Tarashiv- Pond Deepening Completed & SHG Shop construction work Ongoing
- Community Hall Bhatapara & Koshrangi under BOQ formation & PR Creation



Navodaya Coaching Centre:- This session 128 student's beneficiaries at 12 JNV centers.

- Parents Meeting 12 nos.
- 2. Home Visit 116 nos.
- 3. 7 students have been success in JNV entrance exam 2022-23.
- 4. World Environment Day (June 5, 2023)
- 5. National Reading Day (June 19, 2023)
- 6. International Yoga Day (June 21, 2023)



Parents
Meeting &
Prize
distribution
by parents





 $Stars\ of\ Navodaya \c Coaching\ Program$

Monthly Activity/ Summer Camp: The 2nd phase of summer camp in Navodaya Coaching center, Gaurkheda started from 8th June and culminated on 15th April 2023.

Our summer camp included various activities like basic learnings, Creative fun camp and sports camp. Fun filled activities for the anxious children during the holidays gave them an opportunity to learn new skills -dance ,art and craft ,theatre ,yoga ,music ,explore in science and excel in sports .

The camp aimed at keeping the students engaged and provided them an even platform to explore and express their creativity in any form as per their interest. They not only made memories while having fun, but they were able to overcome their fears ,try new thing ,pushed their boundaries and realized self sufficiency .They were able to make new friends amidst lot of fun and learnt team spirit and be more confident.





National Reading Day - June 19, 2023

On the occasion of National Book Reading Day, June 19, an awareness program was organized in village Gaurkheda. 176 children & women participated in it.







World Environment Day - June 5, 2023

On the occasion of Environment Day, painting competition and quiz was organized. Along with this, 500 fruit trees were planted by the children in Gothan of village Chincholi. In which 245 students participated.







International Yoga Day - June 21, 2023

On behalf of International Yoga Day of 21st June, at 6 am, we have organized a session for Yoga community participants Education under the Vertical by AF at RIPA Building, Gram-Tarasiv. In which the students of the school and their parents, college students, teachers, sarpanch-tarasiv attended and Dr. Vishnarayan Arya, ABEO, Tilda were present as yoga instructors on the occasion.





Electrical Safety Awareness Program - June 29, 2023

On the occasion of National Electrical Safety Week, organized an awareness program for college going girls and women on 29th June.

In which 87 adolescent girls and women were informed about accidents caused by electricity and precautions related to its prevention.





Community Health

June,2023

- 1. Mobile Medical Health Care Unit (MMHCU)
- 1. GYNEAC Health Camps
- MMHCU Primary Health Care Services is operating in 16 villages with free of cost medical facility to villagers by team of experienced Doctor, Nurse & Pharmacist of MMHCU. Total Beneficiaries- 2761 Operational Days 24 Nos. (June. 23).
- Gynecology camp conducted for Lactating mothers, Pregnant, RPA women's, and Adolescent girls with the support of Tilda Jan Jagran Swasthya avm paryawaran Sewa Samiti. Total 114 Village Women and Girls are benefited from this camp.







Gynecology Health Camp:

Village Raikheda,

Gaitra, Chicholi, Gourkheda, Bhatapara



Community Health-

June 2023

Suposhan

Program initiated at Raikheda, Bhatapara, Gitra, Chicholi & Gaurkheda villages in the view of proper Care & Nutrition to Pregnant, Lactating, RPA womens & Adolescent Girls. This month celebrated National World Environment Day & world Yoga Day with Rally, FGD, Yoga Sessions, Family counselling and One success Story.

Recipe Demo		Village Event		Focus groundiscussion	_	Family counsel	ling	Child Anthro					
11	49	6	367	51	439	138	375	107	SAM - 5	MAM -11			







Success Story

Name - Teejeram Nirmalkar / Father Ram Bharose Nirmalkar Village - Chicholi Age - 63 years

Teejeram Nirmalkar is getting service from Mobile Health Care Unit since last four years, Teejeram ji has high blood pressure and sugar disease. Through Adani Foundation's Swasthya Aapke Dwar Sewa, he receives treatment at their doorsteps in the village itself, and Adani Foundation MHCU provides free of cost primary health care services like medical consultation by experienced MBBS Doctor, nursing care, paramedical free medicines & tests Both husband and wife thank Adani Foundation from the bottom of their hearts and say that the foundation's vehicle helps us a lot. Who has become a support in life by treating us continuously for four years. Tejeram Nirmalkarji says that old and dependent people like us do not have to wander anywhere for examination and treatment. Hospitals are 15 and 20 km away from village . Adani Foundation is doing a very commendable work by providing more medicines, may this service continue.





Celebrate World Environment Day 5th June 2023

Site Raipur – Adani foundation celebrates World Environment Day in different villages under Suposhan program. Total 106 villagers participated in this program along with our Suposhan sanginis and Anganwadi worker. During this program different activities were performed like awareness Rally, Drawing competition Wall , FGD and Family counselling . 80 Packets of different type of vegetable seeds were distributed to Lactating and Pregnant women's .





Sustainable Livelihood Development

June, 2023

CSR Garment & Production Centre

(SAHELI MAHILA SWA-SAHAYTA SAMUH)

- 1. CSR Production Centre- (Rs. 55801/- Earned by Community Women Beneficiaries)
- 2. Women Garment 15826 Nos. Sewed & buy back to vendor.
- 3. Official Visits to AF GPC:- Chief Executive Officer District Panchayat (Mr. Abinash Mishra) Raipur, Jan pad CEO (Mr. Vivek Goswami) Tilda, NRLM District Head Raipur, Koshrangi RIPA, Ultratech Hirmi Women SHG members,



OFFICIAL VISITS
At

Adani Foundation's

Garment Production Center

(RIPA)





Sustainable Livelihood Development

June -2023

Animal Husbandry (Kamdhenu Vikas Program)

- Livestock Development Program (Kamdhenu Vikas Yojna) :- Cattle owner meeting 2
- Kamdhenu vikas Karyakram in association with BAIF team. , AI Sorted Semen -05, AI Conventional Semen 23 Total Animal Benefited 28.



Cattle Owner Meeting Fodder

&

Artificial Insemination





Sustainable Livelihood Development-

June-2023

Kamdhenu Program

Kamdhenu Program AF- BAIF															
	(June-23)														
S.N.	.N. Particulars		May 23	June 23	Jul 23	Aug 23	Sep 23	Oct 23	Nov 23	Dec 23	Jan 24	Feb 24	March 24	Total	
	Establishment of New CDCs Tarashiv, APL, Raipur														
Α	Livestock Development														
1	Al of Sorted Semen	7	2	5										14	
2	Al of Conventional Semen	26	25	23										74	
В	Fodder Development														
1	Seasonal fodder demonstration / Perennial fodder demo	6												6	
2	Wall Painting														
3	Dairy Training														
4	Silage preparation														
5	Health Camps														
6	Cattle owner meeting		3	2										06	
	TOTAL														



Community Infrastructure-

June'23

Pond Deepening & De-silting

- Pond Deepening Completed & SHG Shop work in Progress
 - 1. Naya Talab Khapri (Gaitara), 2. Bandha Talab- Tulsi
- 3. Bandha Talab Raikheda , 4. Purana Talab-Chicholi, 5) Basti Talab Tarashiv, 5. SHG Shop Tarashiv















Press Release June'23

अदाणी फाउंडेशन के नवोदय कोचिंग से सात बच्चों का जवाहर नवोदय विद्यालय रायपुर के लिए चयन

feeds only field is feed विकासकोड में अदानी फाउंडेशन बाग अंधारिक अवादा वर्धात्य क्षेत्रिक से सात प्रकर्त का चयन

रिशक्षा सभा करते की सफलत से उर्दे करते सार्गर अpetrus 2022-23 € लिए जवाहर है यह दिन स्वित है होई हार थार व्यार १ नर्वादय निवासिक माना राजपुर में

हता है। प्रथम ३। जन को चेरिन में रापक्षेत्र को ज्योति कर्व दिल first spot sofers satisfact scheme-th विकास स्थापन को सकते - विकास से farms wel from worder and-सोनवार, देपिका सेन पिता तरमण संत्र क्र कार्रास्त्र, जन्म सङ्ग्रिक क्ष्मविकार मार् क्रू वर्ताट और गाँका क्यों विका करेंद्र क्यों क वर्ष पान रिवर निर्मात पान-मह गाँव में चपनित हुए। अञ्चली पॉका तिपिटेड रायपुर के सामाजिक spingsoff six ware samed workloans

schfiele skiell san alternes figner हो दसकों से किया जा मा भा रिक्तों की बार्च पार्च की प्राप्त राजाबीका. र्पता, सम्प्री, रिपमेली, तराशिक

नीरबंधा, फोन्सी मोगवात, और मत के सरस्य में बेस्सन्ति सहित माहित माहित प्राप्तें तक विश्वतरित किया गया है। जिनमें चीरपीजना प्रशासित होत्र के

100 में अधिक जारत मेंद और

solde frefe use evely it

शोपता बच्चों को केन्द्रीय जवारा का लिक्न अवली फारीकर कर नवीदय विद्यालय में प्रवेश हेतू संबर्धता कोचिन केंद्र के मान्यम परेशा की रीमारे कराये जाते हैं। से पर संपन हो सना। इसके लिए बन्धी को सफलना से नहीं वे कहर आधारी हैं। सभी प्राप चर्चा के मान दिन इंप्रेंग हैं वहीं there are below in the second वातीर कर अधानी फाउंडेसन, रापखेड़ा को त्योडि वर्ण को fearalf afterweed its more free अप्रकार और स्क्रेस्ट विकास्य में को क्या से लई। यह संस्था पर्यात होने से उनके पात पित भी आर्थन सूत्रा है। ज्योति से पिक से दिन वर्ग ने बाह्या की उनकी







नवळ बत्ते हर wer fix, from Structor selves it adv areinit पीका अपनी जिल्लेक्सीची को

If your is you if you sell and वस्त्री विश्वा रहा है। अवाची substricted and financial size of facts पंचापत यहा को सर्वाप क्षेत्रके नुशन बार्र ने कहा कि आधारी कर्राज्योजन द्वारा पूरा साथ में बोर्टिका कारत संपालिक को जा गाँ और क्लों का नहीदय में चयन होता मतलब तरके पविषय को गुर्वशत सार्गात के सार्थ्य की मार्गेष कर्या अपना है के उपनाले की उपकी पहल वे अपनित परवों के माना दिना को है। जिसके जिस में आधार लाख व तकान तिवाकों के मानांन के क्यों दो और की लोगोजन की रोम करती हैं। हाम बचायेड़ा के सार्थन प्रति आचा व्यक्त किया।

referènce à feun arrivell al-माराज काले तर कारण की अब वयर क्योदय प्रवेश फीवर में जे जबर है। और पर बच्चों को एक लावना की शिक्षा नवीत्त्व विद्यालय में भिल रही है। साम हो उनके मारा विश्व को अर्थानंक साथ नहीं करना पड़ रहा है। इसका अंच असली पराहित्य की जान है।

अवन्ते पर दिवस के मीरवाका तंत्र ने फलफ की नकेवप क्षेत्रिंग री अंब तक 42 बच्चे जनतर चर्चारम जा रहे कार्य सरहारोव हैं। शाम कर रहे हैं। अक्टरो पीवा लियिटेड द्या अपने परियोजन प्रश्नवित दानों में प्रधानक दिश्त व स्थाने क्या के रिका कई कार्यक्रम संपर्धका करता है। वहाँ विशव विकासकार रिकार्यप्रकारी औ बरवारीसाल अधिकारीयों ने भी नवोदय कोथिन

Seven children from Adani Foundation secure admission in JNV Raipur

1071 S. 22 Sept. Page 1

MATERIAL PROPERTY AND ADDRESS OF THE PARTY. Minimize & Countries Trighted of House Promptical, 12-142-Was O'T GAT I SHIRANA WHITE PERSON or Resident administration or spiral Inhibition to Manager Named and Colombia (1977) for Bayon Solvier australia fran

week of the when workening

When the same of the property

ment works and 14 high \$1. and told many marketing, who Part Views, Standard of Fed. Addison being Buildings. or hands remain home. and out beginning from the same



CO., and Communication of Princes. Tetakin Swyr Silvin, Baran-THE HEYORN COMPANIES NAME TO SERVE Brighman, Confirm Property Annual or of Property Common and hard, for our of figure.

Advert Winners Executed has been opening funders. Lincolnia Comment in John restablishing tillaged combiness Or life the special library in Superfor the past was received than DATASET THE SECTION OF STREET souther it recepts, and below Chickely, Service Constitution.



Spiritary Philips Management Street, and amonds praint companies as he THE RESIDENCE OF STREET of statement room the property delicated the South Appropriate restau Souther (States)

The Ottomer of Money visit, Arm. And brought the mithree persons as sell to public in the college adjusted, your Revolution : Vistorium here filled but principle with military and Ampablicans. Stock a feetings of their blomas.



Consumption of the state of the provides proprietty real designed in Admin would W. Chook he wash ing tentor special to class belondance, the because to pute out they are returned problem to its impacts of oil the joint punctioner. represent that imputers their free mediators, they have purely to passesses of the position.

March fed bit, the term of Ironali plan pendents compressed the cutoos of the proceed practice and STREET, STREET TRUE WALLES

Photos No. Cal security St. of Printegratypic/state states. Since of large and the tellection of Children to Protection service securing from he and This is a grow understance by Adjust, for which I are growth? Associal force Responsibilities to the Stationization purchases, she present the vibrationing preprime of Adels Final/archifrom being Car. 11 (billion).

and their are part becoming CANCELL STORY OF THE STORY Schools Street on Fernandolica benefit majoria la The Shoot of Chillies Like

An exchange per bandway principles believed to the force of the country my know Percentage for the School Person Listelland results Expely at most program for soft any between the the affected offspec many a archery freehalt, Bressell freehalt and the second officials have no department after regressed purposes to do majories of Perchasing a method and another than the second of the secon

जरूरतमद और होनहार बब्बों को केन्द्रीय जवाहर नवीदव में प्रवेश के लिए वैशारी कराई जाती है. सात छात्रों का जवाहर नवोदय स्कूल with an amount of the state of a William on an erand discools drawing at the part will be of early and find by the second बच्ची की क्राउटना से क्षार करते. के बहुत दिन हरित हैं की कर क and a set in and property of the set of the mercy of streamer II comes of PROPERTY OF CONTRACT AND ALL AND ADDRESS OF CONTRACT AND ADDRESS OF CONTRACT AND ADDRESS OF CONTRACT ADDRESS OF CONTRACT ADDRESS OF CONTRACT ADDRESS OF CONTRACT ADDRE artis field with more pieces and 0000

Seven children from NCP secure admission in JNV

 NCP belonging to Adami Foundation Tilda, Jun 27: Adami

Foundation, operating under the Tible development block in Raiour dis trirt, has selected seven children through the Navodaya Coaching program (NCP) for admission to Jawahar Narodaya Vidyalaya (JNV) for the scadomic year 2022-23 in Saipur. The results of the Navodaya Entrance Examination, amounted on Wednesday June 21, re-vealed the selection of Jyoti Varma, D/o Dwij Varma, from Raikhoda, Aakanksha Sonwani, D/o Rajulai Sonwani, from Chicholi, Jigyasa Varma, D/o Jagdish Varma from Sonanaru, Doeplika Sen, D/o Laxman Sen from



D/o Krishnakishor Sahu from Chhataud, Garima Varma, D/o Rupendra Varmo, and Horsh Pal. S/o Nirmal Pal from

Mura village.
Adami Power Limited has been operating Navodaya Ceaching Conters (NCP) in four neighboring villages under its social responshilities in Rainter for the past one decades. This ini-tintive has expanded to a total of 12 villages, including Rnikheda, Gaitara,





Khapri, Tarashiv. Chloboli Gaurkheda, Konari. Chhataud. Khamharia, Bhatapara,





Seppiaru. and Mura These courling centers provide exam preparation for over 100 deserving and



calented children from the Navodaya Jewahar. Vichoslayora

The success of these children has brought joy to their parents, as well as pride to the village sarpanches. Jyoti-Varma's success and so-iection in Navodaya Vidyalaya have filled her parents with immense happiness Jycei's father, Ilwij Varma, mentioned that their financial sissa-

tion was very weak, and they never thought it would be possible so eduwould be possible to obta-cate their daughter in a good school. However, through the coaching cen-ter operated by Adam's Foundation, this became possible, and they are ex-terned yearseful for it. The sarpariches of all the gram panchayats ex-pressed their happiness and congratulated Adani Foundation, seathers, and the parents of the children. Mr. Manish Varma, she sarpanch of Tursshiv gram panchayar, congra-ulated the parents of the selected children and ex-pressed gratitude to the foundation's tourn, saying. "Development is only possible through education, and Adam Power is fulfill-ing its responsibilities commendably in the field of education.

Tarashiv, Tanya Sahu,

स्कूली बच्चों ने 500 से अधिक फलदार पौधे रोपकर सुरक्षा की भी जिम्मेदारी ली

मारकर मुख्य करोता

विक्रम पर्याच्याम दिवस पर जिले में लिमिटेड(एनेक्टर), रामखेडा द्वारा पर्याचारा संस्था व स्वरायात के रिया जारशकता कार्यक्रम का आगान 5 में 10 जून के बीच किया गगा। पर्यक्त के पास के प्राप गण्योत्ता, विक्योती, वैतर, तथा पीरकेंद्रा के शासकीय सकुती तथा प्राम पंचायत भवन में अध्यक्ती फाउंडेशन के सहयोग से पांच दिनों सक विकास प्रकार को परिविधिको विकासिक को गई।

इसमें प्रामी के प्राथमिक, माध्यमिक वर्ष उपलब्ध मध्यमिक रक्तां के बच्चों के बीच जगहकता करकेल के प्रकृप ही विकासना प्रतियोगिता म क्रमोरारी का आखेजन किया गया। हराने बाद प्राथित शहर पान. प्रस्तेदा तथा प्रम पंचायत विपत्रेती के मोदान में 500 फलदार पीठों का रोपण बन्नों के द्वारा किया गया राजा



क्षारेगा पर्याच्या सन्तह के दौरान पीचे रोपते महत्ती बन्धे।

इनके देशभात को विस्मेदधी भी कर बच्ची को प्रस्कार विशरण करते इन्हें बन्ने इस ली मई है। इस विकास प्रतिवेशित में भए सेकर अद्भव बरहाइतियां बन्हां और प्रमारोह में ग्राम पंचापत चित्रवेली के सरांच प्रतिता राम साह ने पीपरोपण

हर बड़ा कि इस तर के जगरकता कार्यक्रम में 500 अधिक बच्चों ने कार्यक्रमों व प्रतिपंतिशाओं से बच्चे फैंगरेन्य महित प्रानोतरी तथा के विकार व मोकरे, एमहाने की क्षमा में व्यक्ति होती है।

इस दोवन एपीएल के पर्यक्रम फर्शना के इति अपने विकारों को कियान के प्रमान अधित श्रीपात्सक. व्यक्त किया। प्रतिवेशित में उत्पर्ध्य तथा सह अधिकारी योग्स कमर प्रकार के लिए बच्चों को परस्कत भी। के रक्ष्य ही अराजी फाउंदेशन के किया गया। कार्यक्रम के समापन प्रमुख दीएक सिंह, प्रोची प्रजायति, क्षिलेखाः महमल्ला एवं श्रीम उन्हेंस्थर थे।

अदाणी समूह ने छत्तीसगढ़ में आयोजित किया सामूहिक योग के कार्यक्रम

समवेत शिखर न्यूज

राधपुर। नौवें अंतर्राष्ट्रीय योग दिवस के अवसर पर अदापी समह द्वारा छलीसगढ में स्थित अपने सभी कार्यालयों, संयंत्रों तथा पास के गावीं में सामहिक योग शिविर का आयोजन किया गया।

योग दिवस पर जारी वसपैव



कटुंबकम की थीम पर प्रदेश की कार्यालय में भी आज खेग शिविर तार्याशय के शासकीय स्कूलों में राजधानी एथपुर में स्थित अदाणी समूह आयोजित किया गया। योग प्रशिधक आयोजित योग अध्यास और के स्टेट ऑफ्स सहित, अदाणी पॉवर औ दीवेश कुमार द्वारा उपस्थित जगरूकता शिविर में कुल 150 लिगिटेड, रायपर और रायगड, अदाणी ऑधकारियों को योग का अध्यास ग्रामीगों तथा बच्चों के साथ-साथ नेचरल रिसोर्सेंज, सरगुजा तथा कराया गया। वहीं रावपुर जिले में ही सूर्यावण कार्यक्रम की 100 से बिलासपुर, दुर्ग और बलोदा बाजार स्थित अदाणी पाँचर लिपिटेड के अधिक महिलाओं ने भाग लिया। भटापरा जिले में स्थित अदाणी सीमेन्ट सीएसआर तहत भी असपास के शिविर में योग प्रशिक्षक के रूप में के कार्यालयों में योग के शिविर लगाए स्कलों में अदानी फडदेशन द्वारा शामिल हुए सहायक विकासखंड गए। जिसमें कंपनी के लगभग 300 सामग्रीक येन शिविर आयोजित किए शिक्षा अधिकारी तिल्दा औ. स्टाफनका अधिकारियों ने भाग लिया। गए। अदागी फडडेशन द्वारा जिले के ज्यासनारायण आर्य ने योग का अदार्गी समृद्र के रायपुर स्थित तिल्दा तहसील के ग्राम रायखेडा तथा अध्यक्ष कराया।





Monthly Program Review- Raipur

Site Name: Adani Power Limited, Raipur

Month/Year: July/2023

July 2023

Navodaya Coaching Centre: 111 student's beneficiaries at 12 JNV centers.

- 1. Parents Meeting 12 nos.
- 2. Home Visit- 119 nos.
- 3. 7 students have been success in JNV entrance exam 2022-23.
- 4. Conducted the Monthly test Exam.

Education

Monthly Activity/ Event -

1. Volleyball Tournament Closing & Certificates Distribution, Khamahariya

Nooni Laari- NFA under process under approval

Swami Atmananda School Kharora NFA approved & total amount of contribution Rs.

1.70 Cr to be shared in three installments.ie; 40%- 30%-30%.



July 2023

Community Health

Community Health:-

- 1) MMHCU Primary Health Care Services is operational in 16 villages with free of cost medical facility to villagers by team of experienced & qualified Doctor, Nurse & Pharmacist. Monthly beneficiaries- stands 3555 (July' 23).
- 2) Gyneac Health Camps:- Gynecology camps conducted for Lactating mothers, Pregnant women's and Adolescent girls with the support of Tilda Jan Jagran Swasthya avm paryawaran Sewa Samiti. Total 130 Village Women and Girls are benefited from this camp.
- 3) SuPoshan Program:- On Going activities.



- Sustainable Livelihood Development:-
- CSR Garment Production Centre- (Rs. 52775/- Earned by Community Women)
 Women garment Stitched
 – 14436 Nos. Garments stitched & buy back to vendor.
- 3. Founder & President Astitva Foundation Chhattisgarh (Mrs. Anupam Diwan)
- 4. Mr. Brijesh Singh Head O&M Adani Power Thermal Business visited RIPA.
- 5. Station head & AF Regional Head visit at RIPA Stall at Raipur.
- 6. Samajik Suraksha Labh Abhiyan Camp at Tarashiv.
- 7. Kamdhenu:- Livestock Development Program (BAIF):-
- Cattle owner meeting 03 no.
- Al Sorted Semen -05,
- Al Conventional Semen- 23, Total Animal Benefited 28 Nos..
- Dairy farmer Survey



Sustainable

Livelihood

Community Infrastructure Development-

Community
Infrastructure
Development

Ongoing Civil Jobs:-

- · Raikheda- Pond Deepening Completed
- Khapri- Pond Deepening Completed
- Chicholi- Pond Deepening Completed
- Tulsi- Pond Deepening Completed
- Tarashiv- Pond Deepening Completed & SHG Shop construction work Ongoing
- Community Hall Bhatapara & Koshrangi under BOQ formation & PR Creation
- Banjari Mandir Mura BOQ formation & PR Creation



Education July'23





Volley ball Tournament, Khamahariya



Navodaya Coaching Center



- Mobile Medical Health Care Unit (MMHCU)
- I. GYNEAC Health Camps
- MMHCU Primary Health Care Services is operating in 16 villages with free of cost medical facility to villagers by team of experienced Doctor, Nurse & Pharmacist of MMHCU. Total Beneficiaries- 3555 Nos. (July' 23).
- Gynecology camp conducted for Lactating mothers, Pregnant, RPA women's, and Adolescent girls with the support of Tilda Jan Jagran Swasthya avm paryawaran Sewa Samiti. Total 130 Village Women and Girls are benefited from this camp.







Mobile Medical Health Care Unit at 16
Villages

Extended Door Step Health Care
Services for aged patients



Monthly Gynecology Health Camp

at

Village Raikheda,

Gaitra, Chicholi, Gourkheda, Bhatapara

Community Health

July'23

SuPoshan

Program initiated at Raikheda, Bhatapara, Gitra, Chicholi & Gaurkheda villages in the view of proper Care & Nutrition to Pregnant, Lactating, RPA womens & Adolescent Girls. This month Total FGD, 54, Family counselling 149, Cooking Demonstrations 13.

Recipe Demo		Village Event		Focus gi discussi	•	Family couns		Anthro			
13	75	-	-	57	477	149	443	359	SAM - 11	MAM -37	











Success Story of 'Sewa'

Panch Ram Dhruv, 61 years, Khamahariya, Tilda

Panchram's finger got burnt a month ago while cooking on electric heater. He undergone treatment at CHC Tilda, but the treatment proved to fail & no benefit from this ailment was observed. After 15 days, the finger started melting, looking the severity of the cause Pancharam visited Adani Foundation operated Mobile Health Care Unit. The experienced medical team examined his sugar level & found that he has high sugar, then the treatment of both sugar as well as the burn wound was started which helped him a lot in getting relief gradually.

They are very happy to say that, "I thank, my hand would be fine now, & this miracle happened with the free treatment & medication by Adani Foundation.

I thank Adani Foundation and the team of "Health care services at your doorstep". Adani Foundation continued this service work for the poor and helpless. The team of Mobile Health Care Unit is also very happy with this service achievement.







After

Before



Slide 62

DD0 Before

Deepali Das, 2023-08-07T05:30:18.263

Organized Poshan shivir

Organized 2 Poshan Shivir 1 To 7 August at Raikheda

- Poshan shivir for Severe Acute Malnutrition (SAM)
- Moderate Acute malnutrition(MAM):- 22 Children participated along with their mothers at Anganwadi center, Sanginis demonstrated different nutritious recipes with beneficials









Meeting with District officers



District Collector Mr. N N Bhure



District Program Manager
Mrs. Nisha Mishra



CEO, Jila Panchayat, Raipur Mr. Abhinash Mishra



July 2023

CSR Garment & Production Centre (SAHELI MAHILA SAMUH)

1. CSR Production Centre- (Rs. 52775/- Earned by Community Women Beneficiaries) Women Garment – 14436 Nos. Sewed & buy back from vendor.

- 2. Official Visits to AF-GPC RIPA:-
- Sh. Brijesh Singh (Head O&M Adani Power Thermal Business, Ahmedabad).
- Sh. Raju Sharma (Sabhapati Krishi avm Udyanki Vibhag, Jila Panchayat Raipur).
- Sh. Shailesh Nitin Trivedi (President Pathya Pustak Nigam Chhattisgarh).
- Mrs. Anupam Diwan (Founder & President Astitva Foundation Chhattisgarh).
- 3. Station head & AF Regional Head Visit at RIPA Stall at Raipur. Samajik Suraksha Labh Abhiyan Camp at Tarashiv.

VISITS At
Adani Foundation's
Garment Production
Center
(RIPA)













July -2023

Animal Husbandry (Kamdhenu Vikas Program)

- Livestock Development Program (Kamdhenu Vikas Yojna) :- Cattle owner meeting 3
- Kamdhenu vikas Karyakram in association with BAIF team. , AI Sorted Semen -05, AI Conventional Semen 23 Total Animal Benefited 28.









Cattle Owner Meeting, Fodder
&
Artificial Insemination



July -2023

	Kamdhenu Program AF- BAIF													
	(July-23)													
S.N.	Particulars	April 23	May 23	June 23	Jul 2	Aug 3 23	Sep 23	Oct 23	Nov 23	Dec 23	Jan 24	Feb 24	March 24	Total
	Establishment of New CDCs Tarashiv, APL, Raipur													
Α	Livestock Development													
1	Al of Sorted Semen	7	2	5	5									19
2	Al of Conventional Semen	26	25	23	23									97
В	Fodder Development													
1	Seasonal fodder demonstration / Perennial fodder demo	6												6
2	Wall Painting													
3	Dairy Training													
4	Silage preparation													
5	Health Camps													
6	Cattle owner meeting	1	3	2	3									09



Community Infrastructure Development

July -2023

SHG Shop ,Community Hall & Banjari Temple

- Pond Deepening Completed & SHG Shop work in Progress
- 1. Naya Talab Khapri (Gaitara), 2. Bandha Talab- Tulsi
- 3. Bandha Talab Raikheda, 4. Purana Talab-Chicholi, 5) Basti Talab Tarashiv, 5. SHG Shop Tarashiv
- 4. Banjari Temple Mura construction .BOQ & PR created .5 Bhatapara community hall PO forwarded to TCD.

SHG SHOP, Tarashiv







Monthly Program Review- Raipur

Site Name: Adani Power Limited, Raipur

Month/Year: August/2023

August 2023

- Navodaya Coaching Centre: 111 student's beneficiaries at 12 JNV centers.
- 1. Parents Meeting 12 nos.
- 2. Home Visit- 119 nos.
- 3. Conducted the Monthly test Exam.
- <u>Swami Atmananda School</u>:- Rs. 0.68 Cr deposited to District Collector CSR Fund as 1st Installment. Balance amount of Rs. 1.02 Cr will be released in 2 equal installments of Rs. 0.51 Cr each as site physical work progress.
- <u>Bala Painting</u>:- On going at 5nos. Government Primary Schools of Gaitra, Gourkheda, Tarashiv, Raikheda, Bhatapara.

E-Learning: E-Learning systems installed at Govt. Primary Schools, Gaitra & Gourkheda for

quality & value added education infrastructure. Monthly Activity/ Event –

- 1. Volleyball Coaching, Khamahariya- National Sports Day celebration with Volleyball tournament at village Khamahariya organized with volleyball players.
- 2. Raksha Bandhan festival celebrated with Policeman at Kharora Police Station.
- 3. On the Occasion of **World Tribal Day**, Fancy dress competition and cultural activity was organized.
- 4. On the occasion of Adani Foundation Day, cultural program was organized at RIPA center.
- 5. On the occasion of **Independence Day**, **15**th **August**, cultural program was presented by CSR Team & Community girls at Adani Power Limited's plant campus.





August 2023

Community Health

Community Health:-

- 1) MMHCU Primary Health Care Services is operational in 16 villages with free of cost medical facility to villagers by team of experienced & qualified Doctor, Nurse & Pharmacist. Monthly beneficiaries- stands 3067 nos.
- 2) Gyneac Health Camps:- Gynecology camps conducted for Lactating mothers, Pregnant women's and Adolescent girls with the support of Tilda Jan Jagran Swasthya avm paryawaran Sewa Samiti. Total 90 Village Women and adolescent Girls benefited from this camp.
- 3) Awareness Camp :- Awareness Camp on prevailing seasonal viral fever & disease was organized at Government School Tarashiv. More than 150 students were benefitted & acquired knowledge to save themselves by adopting precautionary measures against seasonal diesese.
- 4) SuPoshan Program:- Breast Feeding week Celebration 1st Aug- 7th Aug'23.



August' 2023

> Sustainable Livelihood Development:-

- CSR Garment Production Centre- (Rs. 64766/- Earned by Community Women)
 Women & Gents garment Stitched 16,078 Nos. Garments stitched & buy back to vendor.
- 2. Visit at Garment Production Center (RIPA) Tarashiv
- Mr. Chandrashekhar Gowda (COO AF)
- Mr. Jayanta Mohanty (RH AF)
- Jija Menon (Head HR-AF)
- Dr. Prasanna Sharma (Amity University, Dean Social Welfare Department)
- Monthly meeting organized with PRIs, Vendor & RIPA Women,
- 3. Kamdhenu Program:- Livestock Development Program (BAIF)
- Cattle owner meeting 02 no.
- Al Sorted Semen -04,
- Al Conventional Semen- 26, Total Al- 30 Nos..
- Dairy farmer Training -01
- KCC form filled for 5 dairy farmers.



Sustainable

Livelihood

Ongoing Civil Jobs:-

Tarashiv- SHG Shop construction work – Ongoing

Community Hall – Bhatapara & Koshrangi under PO formation & PR Creation

Community Infrastructure Development-

Banjari Mandir Mura – BOQ formation & PR Creation

Raikheda- Transformer application for villagers submitted at CECB, Kharora.

Survey Completed.

Community Infrastructure Development



Education

August'23

अवाणी फाउंडेशन



Navodaya Coaching Center, Tarashiv



E-Learning System Installation at Schools

Raksha Bandhan Celebration at





adani | Foundation

National Sports Day Celebration-Volleyball Tournament, Khamahariya

Education

August 2023

Monthly Activity/ World Tribal Day: On the Occasion of World Tribal Day, Fancy dress, Drawing competition and cultural activity was organized.

The International Day of the World's Indigenous Peoples is observed on 9 August each year to promote and protect rights of the world's the indigenous peoples. The event recognizes the achievements and contributions that the tribal communities, our Navodaya's kids act like a real Tribal People to Honor them in their Own Day. It was great to watch those innocent kids the Danced & Act in Celebration.







Education August 2023

Monthly Activity/ Adani Foundation Day - August 11, 2023 & Independence Day Celebration-15th August

On the occassion of Adani Foundation Day, this day is celebrated like a festival by organizing Sanskrit programs by Navodaya Kendra students and college going girls.

On 15th August 2023, we celebrated 77th independence day at our school students and college girls. This year, the culture of different states was presented through dance by the college girls and the message of unity and integrity was given.





Community Health

August'23

- Mobile Medical Health Care Unit (MMHCU)
- 1. GYNEAC Health Camps
- MMHCU Primary Health Care Services is operating in 16 villages with free of cost medical facility to villagers by team of experienced Doctor, Nurse & Pharmacist of MMHCU. Total Beneficiaries- 3555 Nos. (July' 23).
- Gynecology camp conducted for Lactating mothers, Pregnant, RPA Women's, and Adolescent girls with the support of Tilda Jan Jagran Swasthya avm paryawaran Sewa Samiti. Total 90 Village Women and Girls are benefited from this camp.







Extended Door Step Health Care Services for aged patients



Monthly Gynecology Health Camp

at

Village Raikheda,

Gaitra, Chicholi, Gourkheda, Bhatapara



Community Health

August'23

SuPoshan

- Breast Feeding Week organized at villages, 591 lactating, pregnant & RPA women benefitted. Total O3 SAM children referral to NRC, Tilda.
- Awareness Camp at School:- Awareness Camp based on seasonal viral fever & cough, cold at Government High School, Tarashiv

Recipe Demo		Village Event			ocus group discussion	Fami	ly counselling	Child Anthro				
No.	Participants	No.	Participants	No.	Participants	No.	Participants	No.	Participants	Participants		
12	84	6	213	59	475	134	418	89	SAM - 08	MAM -29		



August 2023

CSR Garment & Production Centre

(SAHELI MAHILA SAMUH)

- 1. CSR Garment Production Centre- (Rs. 64,766/- Earned by Community Women) Women & Gents garment Stitched—16,078 Nos. Garments stitched & buy back to vendor.
- 2. Visit at Garment Production Center (RIPA) Tarashiv
- Mr. Chandrashekhar Gowda (COO AF)
- Mr. Jayanta Mohanty (RH AF)
- Jija Menon (Head HR-AF)
- Dr. Prasanna Sharma (Amity University, Dean Social Welfare Department)
 Monthly meeting organized with PRIs, Vendor & RIPA Women.

adani Foundation

79

Aug -2023

Animal Husbandry (Kamdhenu Vikas Program)

- Livestock Development Program (Kamdhenu Vikas Yojna) :- Cattle owner meeting 02
- Kamdhenu vikas Karyakram in association with BAIF team., AI Sorted Semen -04, AI Conventional Semen 26 Total AI -30 Nos. KCC form filled for 5 dairy farmers. Dairy farmer Training -01

Cattle Owner Meeting & Dairy Training











Aug -2023

	Kamdhenu Program AF- BAIF													
	(July-23)													
S.N.	Particulars	April 23	May 23	June 23	Jul 23	Aug 23	Sep 23	Oct 23	Nov 23	Dec 23	Jan 24	Feb 24	March 24	Total
	Establishment of New CDCs Tarashiv, APL, Raipur													
Α	Livestock Development													
1	Al of Sorted Semen	7	3	5	5	4								24
2	Al of Conventional Semen	26	24	23	23	26								122
В	Fodder Development													
1	Seasonal fodder demonstration / Perennial fodder demo	6												6
2	Wall Painting													
3	Dairy Training					1								1
4	Silage preparation													
5	Health Camps													
6	Cattle owner meeting	1	3	2	3	2								11

Community Infrastructure Development

Aug -2023

SHG Shop ,Community Hall & Banjari Temple

- Pond Deepening Branding on going & SHG Shop work in Progress
- Banjari Temple Mura construction .BOQ & PR created .
- · Bhatapara community hall PR forwarded to TCD.
- Koshrangi Community Hall BOQ yet to receive from CIVIL.



SHG SHOP, Tarashiv







विश्व स्तनपान सप्ताह, खेल दिवस और रक्षाबंधन का त्योहार मनाया गया



अगस्त माह में अदाणी फाउंडेशन के कार्यक्रमों ने बदाया क्षेत्र में उत्साह

तिरन्दा-नेवरा, 1 सितम्बर (हाईवे चैनल)। रायपुर जिले के तिल्दा ब्लॉक में स्थित अदाणी पॉवर लिमिटेड (एपीएल) के सामाजिक सरोकारों के तहत अदाणी फाउंडेशन द्वारा अगस्त महीने में कई कार्यक्रमों का आयोजन किया गया। एपीएल के आसपास के ग्रामों रायखेडा, चिचोली, गैतरा, भाटापारा, गौरखेडा, ताराशिव, इत्यादि गांव में अदाणी फाउंडेशन द्वारा गुणवत्ता यक्त शिक्षा, स्वास्थ्य, व आजीविका उन्नयन के कई कार्यक्रमों का संचालन किया जाता है। जिसके तहत अगस्त के शुरुआत में ही शिशुओं के सुपोषण हेत् विश्व स्वास्थ्य संगठन द्वारा मनाए जाने वाले के विश्व स्तनपान सप्ताह का आयोजन अदाणी फाउंडेशन द्वारा किया गया। जिसमें 1 से 7

अगस्त तक अलग अलग ग्रामों की कल 160 शिश्वती व गर्भवती महिलाओं को नवजात शिशुओं को स्तनपान कराने के फायदों एवं सुपोषण से संबंधित जानकारी दी गई। अगस्त महीने के अंतिम दिनों में भाई बहन के पावन त्योहार रक्षाबंधन के उपलक्ष्य में अदाणी फाउंडेशन द्वारा सामाजिक सुरक्षा के सूत्रधार व रक्षक क्षेत्र के पलिसकर्मियों के संग राखी का त्योहार मनाया। इस अवसर पर फाउंडेशन द्वारा संचालित नवोदय विद्यालय कोचिंग सेण्टर, तराशिव के बच्चों द्वारा पुलिस थाना प्रमुख खरोरा के श्री कृष्णा कमार देशम्ख एवं अन्य पुलिसकर्मियो को राखी बांध कर उन्हें उनके कार्य के प्रति गौरवान्वित किया। बच्चों में बड़ा ही उत्साह की भावना को देखते हुए थाना प्रमुख कृष्णा कुमार देशमुख ने अदाणी फाउंडेशन एवं उपस्थित सभी बच्चों के प्रति धन्यवाद एवं कृतज्ञता प्रकट की।

अगस्त माह में अदाणी फाउंडेशन के कार्यक्रमों ने बढ़ाया क्षेत्र में उत्साह

मनाया गया विश्व स्तनपान सप्ताह से लेकर खेल दिवस और रक्षाबंधन का पावन त्योहार

समवेत शिखर न्यूज

रायपुर। रायपुर जिले के तिल्दा ब्लॉक में स्थित अदाणी पॉवर लिमिटेड (एपीएल) के सामाजिक सरोकारों के तहत अदाणी फाउंडेशन द्वारा अगस्त महीने में कई कार्यक्रमों का आयोजन किया गया। एपीएल के आसपास के ग्रामों रायखेडा, चिचोली, गैतरा, भाटापारा, गौरखेडा, ताराशिव, इत्यादि गांव में अदाणी फउंडेशन द्वारा गुणवत्ता यक्त शिक्षा, स्वास्थ्य, व आजीविका उन्नयन के कई कार्यऋमों का संचालन किया जाता है। जिसके तहत अगस्त के शुरुआत में ही शिशुओं के सुपोषण हेत् विश्व स्वास्थ्य संगठन द्वारा मनाए जाने वाले के विश्व स्तनपान सप्ताह का आयोजन अदाणी फउंडेशन द्वारा किया गया। जिसमें 1 से 7 अगस्त तक अलग अलग ग्रामों की कल 160 शिशुवती व गर्भवती महिलाओं को नवजात शिशओं को स्तनपान कराने के पत्रवदों एवं सुपोषण से संबंधित जानकारी दी गई। वहीं महिलाओं तथा यवतियों के स्वास्थ्य को ध्यान में रखते हुए नियमित तौर पर महीने के अतिम सप्ताह में निःशुल्क महिला स्वास्थ्य व चिकित्सा शिविर भी आयोजित कराता है।



इसी के तहत गत मंगलवार को निःशुल्क महिला चिकित्सा शिविर का आयोजन किया गया। जिसमें पास के ग्राम पंचायत रायखेड़ा, गैतर, चिचोली, गौरखेड़ा एवं भाटापारा गांव की कुल 90 महिलाओं को चिकित्सकीय परामर्श के साथ साथ दवाइयां भी प्रदान की गई। इसी दिन राष्ट्रीय खेल दिवस के अवसर पर अदाणी फाउंडेशन द्वारा पास के ग्राम पंचायत खम्हरिया में वॉलीवॉल स्पोट्सं चैंपियनशिप आयोजित कर खेल दिवस मनाया गया। इस कार्यक्रम में विभिन्न आयु वर्ग खिलाड़ियों ने बढ़ चढ़ कर भाग लिया एवं खेल दिवस को बड़े ही हर्योद्धास के साथ मनाया। गौर करने की बात है कि अदाणी पाउंडेशन द्वारा ग्राम खम्हरिया में वॉलीवॉल कोचिंग में विशेष सहयोग प्रदान कर गांव के खिलाड़ियों को प्रोत्साहित किया जा रहा है। इससे प्रत्येक वर्ष इस गांव के बच्चों का चयन राज्य एवं राष्ट्रीय टीम में होता आ रहा है।



September 2023

- Navodaya Coaching Centre:- 128 student's beneficiaries at 12 JNV centers.
- Parents Meeting 12 nos.
- Home Visit- 103 nos.
- Conducted the Monthly test Exam. 2 in each center.
- Swami Atmananda school:- Donated Cheque of Rs. 1.70 CR. to honorable district Collector Raipur Dr. Sharveshwar Narendra Bhure for construction of Swami Atmananda school building, Kharora.
- Computer Education Center- Computer center developed at RIPA Building for local students under PPP mode, MOU under process.
- E-Learning Setup Installation of 5 nos. E-learning systems at Govt. Primary schools, Raikheda, Gaitra, Gourkheda, Tarashiv, Mura
- Bala Painting- Gaitara, Gaurkheda Primary School is done, and Work is going on.
- Noni Laari- PO under process. The groundwork like registration is going on and the girls who have registered have started free coaching classes for a minimum of 5 children on behalf of the bus service.
- Monthly Activity/ Event –
- On the Occasion of Krishna Janmashtami, Fancy dress competition and cultural activity was organized.
- On the occasion of Hindi Day, drawing competition, quiz competition, slogan writing was organized.





September 2023

Community Health

- MHCU:- Mobile medical Health Care Unit operational at 16 villages to provide free primary medical facilities for project villages. Medical team comprise of experienced MBBS Doctor, Nurse & Pharmacist are dedicatedly providing services.
- **Gyneac Health Camps:** Gynecology camps conducted for Lactating mothers, Pregnant , RPA women and Adolescent girls with the support of our NGO partner Tilda Jan Jagran.. Total 75 Village Women and Girls are benefited.
- Health Awareness Camps:- Organized Health Awareness Camps at Government Primary Schools, sensitizing on seasonal health dieses & illness.
- · Suposhan:- Monthly ongoing Suposhan activity.

- > CSR Garment Production Centre- (Rs. 53732/- Earned by Community Women)
- Women garment Stitched
 – 15352 Nos. Garments stitched & buy back to vendor.
- ➤ Visit at Garment Production Center (RIPA) Tarashiv
- Collector & DM Raipur Dr. Sarveshwar Narendra Bhure ,I.A.S.
- Mr. Abinash Mishra, IAS Chief Executive Officer, Jila Panchayat Raipur.
- Mr. Vivek Goswami, Chief Executive Officer Jan pad Panchayat Tilda.
- Mrs. Chhaya Verma, Member Of Parliament (Rajya Sabha)
- Mr. Rambhav Gattu, Station Head (APL Raipur)
- Kamdhenu Program:- Livestock Development Program (BAIF)
- Cattle owner meeting 02 no.
- Al Conventional Semen- O1 Total Al– O1 Nos..
- O1 Jersey, O1 Red Sindhi, O1 Sahiwal, Total Calf O3
- Tailoring center inauguration in Raikheda Village.
- Business Plan Development & Reporting Training.

Sustainable Livelihood

Community Infrastructure Development-

Ongoing Civil Jobs:-

- Tarashiv- SHG Shop construction work Ongoing
- Community Hall Bhatapara & Koshrangi under PO formation & PR Creation
- Banjari Mandir Mura construction work –Ongoing
- Raikheda- Transformer application for villagers submitted at CECB, Kharora.
 Survey Completed.
- > Tarashiv RIPA Campus Leveling and gardening work in done by APL Raipur.

Community
Infrastructure
Development

Community Health

Sep'2023

- Mobile Medical Health Care Unit (MMHCU)
- 2. GYNEAC Health Camps
- 3. Awareness Camps

- MMHCU Primary Health Care Services is operating in 16 villages with free of cost medical facility to villagers by team of experienced Doctor, Nurse & Pharmacist of MMHCU. Total Beneficiaries- 2852 Nos.. (September. 23).
- **Gynecology camps** conducted for Lactating mothers, Pregnant, RPA women and Adolescent girls with the support of our NGO partner Tilda Jan Jagran.. Total 75 Village Women and Girls were benefited.
- Awareness Camps :- Medical team organized 3 nos. awareness health camps at Government Primary School.

Health Awareness Camp In

Villages & Schools

Gynecology Health Camp

At Raikheda, Gaitra, Chicholi, Gourkheda,

Mobile Medical Health Care Unit at 16
Villages & Schools







Community Health

Sep, 2023

Suposhan

Program initiated at Raikheda, Bhatapara, Gitra, Chicholi & Gaurkheda villages in the view of proper Care & Nutrition to Pregnant, Lactating, RPA womens & Adolescent Girls. This month Total FGD, 69, Family counselling 128, Cooking Demonstrations 23.

Recipe Demo		Village Event		Focus group discussion		Family counsellin g		Child Anthro		
23	192	12	417	69	546	128	390	310	SAM - 11	MAM 40










Education Sep'2023

- Support to Swami Atmanand School Donated Cheque of Rs. 1.70 CR. To honorable district Collector Raipur for construction of Swami Atmanand school building, Kharora.
- Navodaya Team felicitated by District collector Navodaya team was honored by District Collector Dr.
 Sarveshwar Narendra Nath Bhure for the excellent results of Navodaya coaching center operated under
 the education program.





E-Learning Setup - September 30, 2023

E-learning setup (Smart classrooms) are important because they offer an immersive and interactive learning experience that fosters student engagement and improves academic performance. Keeping this fact in mind, Adani Foundation Raipur has installed e-learning setup in 5 primary schools of Raipur site. Children and students are very excited. Undoubtedly, we will see the positive impact of this initiative.





Education Sep'2023

BALA Painting- The BALA painting stimulates the curiosity among children to learn and remember easily. and create positive & fresh environment. As it is said that "Small step taken today is bigger than big plans for tomorrow" according to our plan, In this year we will develop BALA painting in 5 schools. till now 2 schools have done and work is going on.





Navodaya Coaching Centre:- This session 128 student's beneficiaries at 12 JNV centers.

- 1. Parents Meeting 12 nos.
- Monthly Test Exam- 2 time in each center.
- 3. Home Visit 103 nos.
- 4. Janmashtami Celebration(Sep. 7, 2023)
- 5. Hindi Day (Sep. 14, 2023)
- 6. Quiz compactions



Sep' 2023





Stars of Navodaya Coaching Program

Education Sep'2023

Activities of Navodaya coaching Center - September 2023

- Monthly Test Exam
- Home visit by faculty of Navodaya center
- Monthly Parents meeting







Monthly Activity/ World Tribal Day: On the Occasion of Janmashtami, Fancy dress, Drawing competition and cultural activity was organized.

Fancy Dress Competition is a popular activity, especially for the toddlers. The students eagerly look forward as it allows them to live their fantasies by dressing up in costumes and acting like their favorite characters. They can test out new ideas and behaviors in a comfortable environment. Fancy dress competition blends learning with fun experience for students. This competition introduces the student to the stage, and it is the first step to become confident. It is about creative costumes, and the way students carry themselves on stage.

On Thursday, 7th September 2023, the Adani Foundation, Navodaya Centre organized the Fancy Dress competition for the students. The main objective of this competition was to develop cognitive skills and confidence in the students. The competition provides a great learning experience for the students and gave them a platform to explore their talent.

Students came forward displaying their vibrant costumes based on the themes. Students were all charming and it was a feast, watching them dressed up in different characters or creatures and walk. The effort taken by the parents of the participants is highly commendable.





Monthly Activity- Hindi Day - September 14, 2023

Hindi Diwas is celebrated every year on 14th September. To mark this occasion, This Month, we celebrated Hindi Diwas (Day) in our Navodaya Center. The Program / Celebration included songs, poem and speeches only in Hindi and on Hindi.

गर्व हमें है हिन्दी पर, शान हमारी हिन्दी है

कहते-सुनते हिन्दी हम, पहचान हमारी हिन्दी है।

Navodaya coaching centers, celebrated Hindi Diwas with great zeal and enthusiasm for the Navodaya students of classes V. A speech presentation highlighting the importance of the day was shared with students. The speech was symbolic of the day's celebration.

Grade V students, expressed the importance of Hindi and the way it is accepted as an official language in their speeches. It was an enriching virtual celebration of the Hindi Diwas that inspired our students to take pride in Hindi Language.

Students of Navodaya center participated in various activities namely- Story Narration, Poster and Slogan Writing .Children also designed thought- provoking and beautiful posters.





Noni Laari- Transportation facility for collage going girls.

The lack of transportation options and non of the public transit service in the near by villages may negatively affect residents' quality of life by limiting the opportunities for education. Keeping this huge problem in mind, Adani Foundation has ensured to provide free bus service for college going girls. Moreover, it has been decided to provide free tuition to at least 5 primary class children by the college girls availing this free bus facility. The bus facility has not started yet but college girls have started taking free tuition classes.





Sustainable Livelihood Development

September-2023

CSR Garment & Production Centre (SAHELI MAHILA SAMUH)

- 1. CSR Garment Production Centre- (Rs. 53732/- Earned by Community Women) Women garment Stitched 15352 Nos. Garments stitched & buy back to vendor.
- 2. Visit at Garment Production Center (RIPA) Tarashiv 4. Tailoring center inauguration in Raikheda village 5. Visit at Garment Production Center (RIPA) Tarashiv

Mrs. Chhaya Verma, Member Of Parliyament (Rajaya Sabha). Collector & DM Raipur Dr. Sarveshwar Narendra Bhure, I.A.S. Mr. Abhinash Mishra, IAS Chief Executive Officer Dist. Panchayat Raipur.

Mr. Vivek Goswami, Chief Executive Officer Jan pad Panchayat Tilda. Mr. Rambhav Gattu, Station Head (APL Raipur) 6 Business plan development & Reporting Training



Sustainable Livelihood Development

September' 2023

Animal Husbandry
(Kamdhenu Vikas
Program)

- Livestock Development Program (Kamdhenu Vikas Yojna) :- Cattle owner meeting 02
- Kamdhenu vikas Karyakram in association with BAIF team. , AI Sorted Semen -0, AI Conventional Semen 01 Total AI -01 Nos . Calf 01 Red Sindhi,01 Sahiwal ,01 Jersey, Total Calf -03













Cattle Owner Meeting & Dairy Training

Cattle owner Meeting & Calf on CSR Programs

Sustainable Livelihood Development

Sept -2023

	Kamdhenu Program AF- BAIF													
	(Sep-23)													
S.N.	Particulars	April 23	May 23	June 23	Jul 23	Aug 23	Sep 23	Oct 23	Nov 23	Dec 23	Jan 24	Feb 24	March 24	Total
	Establishment of New CDCs Tarashiv, APL, Raipur													
Α	Livestock Development													
1	Al of Sorted Semen	7	3	5	5	4								24
2	AI of Conventional Semen	26	24	23	23	26	01							123
В	Fodder Development													
1	Seasonal fodder demonstration / Perennial fodder demo	6												6
2	Wall Painting													
3	Dairy Training					1								1
4	Silage preparation													
5	Health Camps													
6	Cattle owner meeting	1	3	2	3	2	2							13
7	Calf						03							03

Community Infrastructure Development

Sep-2023

SHG Shop ,Community Hall & Banjari Temple

- SHG Shop work in Progress
- Banjari Temple Mura construction work ongoing.
- Bhatapara community hall PR forwarded to TCD.
- Koshrangi Community Hall PR forwarded to TCD. Tarashiv RIPA Campus Leveling and gardening work in done by APL Raipur.







SHG SHOP & RIPA Campus Tarashiv

Press Release/ Media Release

अदाणी फाउंडेशन ने किया रायखेड़ा में सिलाई प्रशिक्षण एवं वस्त्र उत्पादन केंद्र का उद्घाटन

रायपुर। अदाणी फाउंडेशन द्वारा जिले के तिल्दा विकासखंड के ग्राम रायखंड़ा में सिलाई प्रशिक्षण एवं वस्त्र उत्पादन केंद्र की शुरूआत की गयी है। अदाणी फाउंडेशन द्वारा इस वस्त्र उत्पादन केंद्र में 50 सिलाई मशीन लगायी गई है जिसमें गांव की महिलाएं प्रतिदिन केंद्र में



सिलाई कर अपने गांव में ही रोजगार से जुड़ कर कमाई कर परिवार का पालन पोषण कर सकेंगी। अदाणी पॉवर लिमिटेड, रायपुर के सामाजिक सरोकारों के अंतर्गत ग्राम पंचायत परिसर,रायखेड़ा में शुरू किए गए इस केंद्र का उद्घाटन मंगलवार को कार्यक्रम की मुख्य अतिथि श्रीमती सुमन

देवव्रत नायक - अध्यक्ष जनपद पंचायत, तिल्दा द्वारा किया गया। इस अवसर पर पूर्व अध्यक्ष जनपद पंचायत तिल्दा श्री देवव्रत नायक, ठाकुर राम वर्मा - अध्यक्ष मनवा कुर्मी समाज, तिल्दा, संतोष कुर्रे -प्रतिनिधि सरपंच, ग्राम पंचायत, रायखेड़ा, श्री रामभव गट्टू - स्टेशन हेड, अदाणी पावर लिमिटेड सहित पंचगण, अदाणी फाउंडेशन के सदस्य एवं लाभार्थी महिलायें उपस्थित थीं।

अडानी ने आत्मानंद स्कूल को दिए 1.70 करोड़

'छत्तीसगढ़ 'संवाददाता

रायपुर, 14 सितंबर। कलेक्टर डॉ. सर्वेश्वर नरेन्द्र भुरे को अडानी ठाउंडेशन द्वारा सीएसआर के तहत व्यामी आत्मानंद इंग्लिश मीडियम कूल खरोरा के भवन निर्माण के लए एक करोड़ 70 लाख रूपये राश का चेक प्रदान किया गया। साथ ही कलेक्टर डॉ भुरे ने अडानी फाउंडेशन द्वारा नवोदय स्कूल में प्रवेश के लिए संचालित किया गया जा रहे कोचिंग संस्थाओं के शिक्षकों को इक्वीस सौ रूपये की नगद राशि और उपहार देकर सम्मानित किया।

अडानी पावर लिमिटेड के वरिष्ठ उपाध्यक्ष रामभव गट्स ने बताया कि इस कोचिंग संस्थान से 8 बच्चे चयनित हुए हैं और अबतक यहां से



62 बच्चों का चयन नवोदय स्कूल में हो चुका है। यह शिक्षक स्थानीय गांव से हैं। जिन्हे मानदेय भी दिया जाता है। अडानी फाउंडेशन द्वारा रायखेड़ा में 100 सिलाई मशीन भी दी गई है जिसे की ग्रामीण महिलाओ को स्वरोजगार उपलब्ध हो सके।

कलेक्टर डॉ भुरे ने शिक्षकों को शुभकामनाएं दी। इस अवसर पर जिला पंचायत के मुख्य कार्यपालन अधिकारी अविनाश मिश्रा, अदानी पावर स्टेशन प्रमुख श्रीकांत वैद्य, मानव संसाधन प्रमुख भूपेन्द्र सिंह बैस, कॉर्पोरेट मामलों के प्रमुख पृथ्वीराज लहरी, सीएसआर प्रमुख दीपक सिंह, श्रीमती प्रीति प्रजापति तथा अन्य प्रतिनिधि उपस्थित थे।

Press Release/ Media Release

विकास के कई कार्यक्रमों का संचालन किया जाता है

अदाणी फाउंडेशन ने किया रायखेड़ा में सिलाई प्रशिक्षण एवं वस्त्र उत्पादन केंद्र का उद्घाटन

रायपुर। अदाणी फाउंडेशन द्वारा जिले के तिल्दा विकासखंड के ग्राम रायखंडा में सिलाई प्रशिक्षण एवं वस्त्र उत्पादन केंद्र की शुरुआत को गयो है। अदाणी फाउंडेशन द्वारा इस वस्त्र उत्पादन केंद्र में 50 मिलाई मशीन लगायी गई है जिसमें गांव की महिलाएं प्रतिदिन केंद्र में सिलाई कर अपने गांव में ही रोजगार से जह कर कमाई कर परिवार का पालन पोषण कर सकेंगी। अदाणी पाँवर लिमिटेड राथपुर के सामाजिक सरोकारों के अंतर्गत ग्राम पंचायत परिसर रायखेडा में शरू किए गए इस केंद्र का उद्घाटन मंगलवार को कार्यक्रम को मुख्य अतिथि श्रीमती समन देववृत नायक - अध्यक्ष जनपद पंचायत, तिल्दा द्वारा किया गया। इस अवसर पर पूर्व अध्यक्ष जनपद पंचायत तिल्दा देवव्रत नायक, उपकृर राम धर्मा -अध्यक्ष मनवा कर्मी समाज, तिल्दा, संतोष



क्रें - प्रतिनिधि सरपंच, ग्राम पंचायत, रायखेड़, श्री रामभव गद्दु - स्टेशन हेड, अदाणी पावर लिमिटेड महित पंचाण, अदाणी फाउंडेशन के मदस्य एवं लाभार्थी महिलार्थे उपस्थित थीं। कार्यक्रम में अपने वक्तव्य पर टाकुर राम वर्मा ने गांव को महिलाओं को आजीविका के क्रायन हेतु शुरू किए वा रहे सिलाई केंद्र में ज्यादा से ज्यादा समय और कड़ी मेहनत कर अपनी जीवन शैली को उत्कष्ट बनाने की बात स्टेशन हेड श्री रामभव गड्ड ने उपस्थित महिला लाभार्थीयों को सम्बोधित करते हुए अदाणी समह की सामाजिक सहभागिता के तहत आजीविका उप्रयन के लिए अपनी प्रतिबद्धता को बताते हुए उन्हें केंद्र से अधिक से अधिक आय अर्जित कर समाज और जिले में भी सर्वोच्च म्थान प्राप्त करने के लिए प्रेरित किया। अंत में सरपंच प्रतिनिधि संतोष कर्रे ने अदाणी पावर लिमिटेड, का धन्यवाद करते हुए आभार व्यक्त किया। अदाणी फाउंडेशन द्वारा अदाणी पाँवर लिमिटेड, रावपुर के आसपास के ग्रामी रायखेडा, चिचीली, गैतरा, भाटापारा, गौरखेडा, ताराशिव, इत्यादि गांव में आजीविका उत्रयन सहित गुणवत्ता यक्त शिक्षा, स्वास्थ्य एवं अधीमरचना विकास के कई कार्यक्रमों का संचालन किया जाता है।

कहा। वहीं अदाणी पाँवर लिमिटेड के

अदाणी फाउंडेशन ने किया रायखेड़ा में सिलाई प्रशिक्षण केंद्र का उद्घाटन



लोकस्वर मीडिवा नेटवर्क

lokswar.ir

स्वपुर।अदाणाँ फाउंडेशन द्वारा जिले के तिल्दा विकासखंड के ग्राम रायखंड़ा में सिलाई प्रशिक्षण एवं वस्त्र उत्पादन केंद्र की शुरुआत की गई है। अदाणी फाउंडेशन द्वारा इस वस्त्र उत्पादन केंद्र में 50 सिलाई मशीन लगायी गई है जिसमें गांव की महिलाएं प्रतिदिन केंद्र में सिलाई कर अपने गांव में ही रोजगार से जुड़ कर कमाई कर परिवार का पालन पोषण कर सकेंगी। अदाणी पाँवर लिमिटेड, रायपर के सामाजिक सरोकारों के अंतर्गत ग्राम पंचायत परिसर, रायखेड़ा में शुरू किए गए इस केंद्र का उद्घाटन मंगलवार को कार्यक्रम की मुख्य अतिथि श्रीमती सुमन देवव्रत नायक -अध्यक्ष जनपद पंचायत, तिल्दा द्वारा किया गया। इस अवसर पर पूर्व अध्यक्ष जनपद पंचायत तिल्दा देवव्रत नायक, मनवा कुर्मी समाज अध्यक्ष के ठाकुर राम वर्मा, तिल्दा, सरपंच प्रतिनिधि संतोष कुरे, ग्राम पंचायत, रायखेड़ा, रामभव गट्टू, अदाणी पावर लिमिटेड सहित पंचगण, अदाणी फाउंडेशन के सदस्य एवं लाभार्थी महिलाएं उपस्थित थी।

Government of India Department of Atomic Energy Board of Radiation & Isotope Technology

Certificate Tracking ID / CTID : 2305467
Date of Issue / DOI : 05-Apr-2023

Certificate Serial No. / CSN : ULR-TC666523000003478F





RADIOACTIVITY TEST CERTIFICATE

Ref: BRIT/RAL/DOM/1222-1229/MISC/929-936/22-23

To:

M/S. RAIPUR ENERGEN LIMITED, VILLAGE RAIKHEDA BLOCK - TILDA DISTRICT RAIPUR 493225 CHATTISGARH INDIA

This is regarding the samples of "COAL, FLY ASH, BOTTOM ASH AND POND ASH" sent for radioactivity analysis vide your letter REF NO. REL/ENV/22-23/231 dt. 13.02.2023 which as per above letter is drawn from consignment with the following markings, as shown in italics:

SAMPLE DESCRIPTION : COAL, FLY ASH, BOTTOM ASH AND POND ASH

Sr. No	SAMPLE NO	TYPE OF SAMPLE	PLACE	DATE OF SAMPLE	WEIGHT (IN KG)	
1	SAMPLE #1	COAL SAMPLE	REL	13.02.2023	01	
2	SAMPLE #2	FLY ASH SAMPLE	REL	13.02.2023	01	
3	SAMPLE #3	BOTTOM ASH SAMPLE	REL	13.02.2023	01	
4	SAMPLE #4	POND ASH SAMPLE	REL	13.02.2023	01	

DATE OF RECEIPT OF SAMPLE: 23.02.2023 DATE OF COMPLETION OF TEST: 24.03.2023

The Samples provided were analysed for U-238 and Th-232 radioactivity content by HPGe gamma spectrometry and the values obtained are as follows:

Sr. No	TYPE OF SAMPLE	U-238 (Bq/Kg)	Th-232 (Bq/Kg)	
1	COAL SAMPLE	31.3 ± 1.3	50.8 ± 5.3	
2	FLY ASH SAMPLE	72.1 ± 2.5	95.2 ± 9.2	
3	BOTTOM ASH SAMPLE	54 ± 2.1	91.9 ± 9.4	
4	POND ASH	56.9 ± 1.9	86.2 ± 8.7	

Opinion: The measurement values are below the clearance level for radionuclides of natural origin in bulk solid materials, as per AERB directive 01/2010 (table-3) dated 26/11/2010

<u>Note</u>: (i) The report pertains to the given sample only. (ii) The sample will be retained in this laboratory for a period of 3 months from certificate date and thereafter it will be disposed off. (iii) This report shall not be reproduced except in full, without written approval of the laboratory. (iv) The sampling is not done by this laboratory.

Checked by: SHEEBA S.W. Assistant **Authorized Signatory:** AJAY NANA THAMKE OIC, RAL

1/1

The authenticity of this certificate is verifiable. Please scan the QR code using a QR scanning application on any mobile devices. Upon redirection you must enter the necessary information in landing page https://eportal.britatom.gov.in. We will then revert you back with a digital copy of the certificate in your verified e-mail ID. In accordance to IT Act 2000 (21 of 2000), this document is generated electronically through a validated s/w and need no physical/ digital signature(s).







Ref. No: APL/ENV/23-24/275

Date: 13.09.2023

To

The Member Secretary,

Chhattisgarh Environmental Conservation Board

Paryavas Bhavan, North Block, Sector 19, Atal Nagar, Nawa Raipur, Dist.- Raipur, Chhattisgarh (492002)

Sub: Submission of Environmental Statement Report (Form-V) for 1370 MW (2×685 MW) Coal based Thermal Power Plant at Village-Raikheda, Block – Tilda, District-Raipur, Chhattisgarh.

- Ref: 1) Consent to Operate Letter No. 8645/TS/CECB/2022 Nava Raipur Atal Nagar, dated 17/02/2022 for our 2×685 MW Coal based thermal power plant at Village: Raikheda, Block: Tilda, Dist.: Raipur, Chhattisgarh.
 - CECB letter No.: 624/Tech/HO/CECB/2023, Nava Raipur Atal Nagar, dated 28/04/2023 confirming the amalgamation of REL, with APL Raipur,

Dear Sir.

With reference to above subject, kindly find enclosed herewith Environment Statement Report (FORM- V) for the financial year 2022-23 duly filed as per format of Environment Statement prescribed by the Board for the period of April' 2022 to March' 2023.

Submitted for kind information and record please.

Thanking You,

Yours's faithfully,

For, Adani Power Limited (APL)

Gattu Rambhav Station Head

Encl.: As cited above

CC: Regional Officer, CECB. Kabir Nagar, Raipur (C.G.).

Raipur Energen Limited (Amalgamated with Adani Power Limited)

Adani Corporate House, Shantigram, Near Vaishno Devi Circle, S. G. Highway, Khodiyar, Ahmedabad-382421, Gujarat, India CIN: U40108GJ2008PLC116835 Ashery Conservation of the state of the stat

Tel +91 79 2656 7555 Fax +91 79 2555 7177 info@adani.com www.adanipower.com

Registered Office: Adani Corporate House, Shantigram, Near Vaishno Devi Circle, S. 6. Highway, Khodiyar, Ahmedabad-382421

ANNUAL ENVIRONMENT STATEMENT REPORT

(For FY 2022 - 23)

1370 (2×685) MW RAIPUR THERMAL POWER PLANT

At

VILLAGE RAIKHEDA, GAITARA & CHICHOLI,

BLOCK TILDA, DISTRICT RAIPUR

CHHATTISGARH

Submitted to:

CHHATTISGARH ENVIRONMENT CONSERVATION BOARD, RAIPUR, CHHATTISGARH

Submitted by:



Power

Environment Management Department

Adani Power Limited, Raipur

Village Raikheda, Gaitara & Chicholi, Block Tilda, District Raipur Chhattisgarh

(See Rule 14)

ENVIRONMENTAL STATEMENT FOR THE FINANCIAL YEAR ENDING 31st MARCH 2023

PART - A

(i) and owner/occupier of the industry operation or process.

address of : Mr. Rambhav Gattu. Adani Power Ltd., Raipur Village: Raikheda, Block: Tilda Distt.: Raipur, Chhattisgarh

PIN: 493225

Industry categories

: Large scale industry

Production capacity

1370 (2x685) MW

(iv) Year of establishment

2014

Date of last environmental : 14.09.2022

statement submitted

PART - B

WATER AND RAW MATERIAL CONSUMPTION

Water Consumption (m3 / Day)

Process :

931.14

m³/day (Wate consumption in DM water generation)

Cooling :

41272.59

m3/day (CT Makeup water consumption)

Domestic:

104.59

m3/day (Potable water Consumption)

Sr. Name of No. product		Water consumption per unit of product output for plant operation				
	Electricity	During the current financial Year 2021-22	During the current financial Year 2022-23			
1	alegerioney.	2.175 m ³ /MWh	2.268 m ³ /MWh			

Raw Material Consumption

	TV S SOUR ENTRY		Consumption of raw material per unit of output				
SI. No.	Name of raw material	Name of product	During the current financial Year 2021-22	During the current financial Year 2022-23			
1	Coal	Electricity	0.70 MT/MWh	0.72 MT/MWh			

PART - C

POLLUTION DISCHARGED TO ENVIRONMENT/ UNIT OF OUTPUT

(Parameter as specified in the consent issued)

Sr. No.	Pollutants	Quantity of pollutants discharged (Ton/day)	Concentrations of pollutants in discharges (mg/Nm3)	Percentage of variation from prescribed standards with reason
a.	Water	0.00	0.00	Plant is designed for zero discharge
T	Air: PM	3.70	37.87	Within the standards of CECB/CPCB
b.	SO2	101.82	1030.19	Communicated with MoEF & CC regarding time of alignment with CEA phasing plan for achievement of new emission standards.
	NOx	23.51	236.24	Within the standards of CECB/CPCB

Monitoring reports of Ambient Air Quality, Ground water quality, Surface water quality, Noise level etc. are being submitted regularly to MoEFCC, CPCB and CECB.

PART - D

HAZARDOUS WASTES

AS SPECIFIED UNDER HAZARDOUS WASTES (MANAGEMENT, HANDLING AND TRANS BOUNDARY MOVEMENT) RULES, 2016

	Total quantity (KL)				
Hazardous wastes	During the current financial year 2021-22	During the current financial year 2022-23			
a) From process	11.340 KL used oil	16.380 KL used oil			
b) From pollution control facility	0.00	0.00			

PART - E

SOLID WASTES (ASH)

		Total Quantity in MT				
Sr. No.	Solid Wastes	During the current financial year 2021-22	During the current financial year 2022-23			
(a)	From Process (Ash)	2040886	2026348			
(b)	From pollution control facility	0.00	0.00			
	(1) Quantity recycled or re- utilized within the unit	0.00	0.00			
(c)	(2) Sold	0.00	0.00			
	(3) Disposed	2001279	2027557			

PART- F

PLEASE SPECIFY THE CHARACTERIZATIONS (IN TERMS OF COMPOSITION OF QUANTUM) OF HAZARDOUS AS WELL AS SOLID WASTE AND INDICATE DISPOSAL PRACTICE ADOPTED FOR BOTH THESE CATEGORIES OF WASTES.

Hazardous waste: Used oil which is generated from power plant process is being collected in MS

drum from source & disposed of through GPCB Authorized recyclers.

Solid waste: Fly ash is generated as solid waste from the plant process & we are putting

every effort as illustrated below for 100% utilization of Ash:

 We have made agreements with various cement manufacturers in Dist.: Raipur, Balodabazar, Bhilai-Chhattisgarh for utilization of fly ash. Presently, we are providing fly ash to:

- M/S Shree Cement,

- M/s Ultratech Cement units (Hirmi, Rawan & Balkunth),
- M/s J. K. Lakshmi Cement,
- M/s Ambuja Cements and
- M/s Aditya Cement plant etc.
- APL, Raipur is operating its own Flyash brick manufacture unit having capacity: 15000 bricks/day inside plant premises.

We are having agreements with various other Bricks & Blocks manufacturers units in Dist.: Raipur, Chhattisgarh for utilization of Flyash:

- M/s Ecorex Buildtech Private Limited,
- M/s Shaswat Fly Bricks,
- M/s Central Cement Brick Works, Khorara.

We are also in discussion with other local red bricks manufactures for use of Bottom Ash in production of red bricks as replacement of Sand.

- We are providing fly ash to various Road Construction Projects like:
 - M/s UMSL Odisa Road Projects.
 - M/s. Bilaspur Pathrapali Road Project,
 - M/s. R. K. Roadways &
 - M/s Punjab Roadways

We are also in discussion with various other Road Projects 8 other construction activities to maximize ash utilization.

 We have made an agreement 8 signed MOUs with M/s. Shree cement Limited for providing Pond Ash approx. 2.0 Lac MT/month.

We made agreements with various GPCB authorized Fly Ash transporters for lifting Bottom ash and filling for abandoned Mine Pits/stone quarries exist in nearby vicinity:

- M/S Mahamaya Stone Pvt Ltd.
- M/s Anmadi Transports.
- M/S Bhatiya Fly Ash Bricks.
- M/s. Sharma Construction, and
- M/s Rajlaxmi Traders

Organic waste (Food Waste):

Approx. 12.345 Tone of Organic Waste (food waste) generated form plant canteens and guest houses is decomposed in Organic Waste Composting System to produce green manure, which is used in horticultural activities for development of green belt inside and in peripheral area along the plant boundary.

PART - G

IMPACT OF THE POLLUTION ABATEMENT MEASURES TAKEN ON CONSERVATION OF NATURAL RESOURCES AND ON THE COST OF PRODUCTION

- (1) High Pressure dust suppression system is installed at 03 wagon tipplers of Coal Handling Plant to control fugitive dust emission.
- (2) Dry Fog Dust control system installed in Conveyor belt receiving points and Transfer points at Coal Handling Plant area to control air born particles during movement of coal.
- (3) A new Coal Settling Pond of approx. 20000 Cubic Meter capacity is under construction near Wagon Tippler complex of Coal Handling Plant for collection and reutilization of cola runoff water generated during wagon tippler operation.
- (4) A new 15 KLD Modular Sewage Treatment Plant (STP) has been installed for treating sewage generated from under construction Guesthouse cum bachelor's hostel inside the premises. The treated water will be used in gardening and new greenbelt development activities.
- (5) Establishment of 06 Nos Construction of Piezometric Wells in plant premises for the monitoring of ground water quality around Ash Dyke area.
- (6) Extensive tree plantation has already been done, in compliance of EC 8 consent order greenbelt development/plantation, which will mitigate 8 optimize the ambient temperature as well Air emission of surrounding area. Copy of Green Belt Development status is attached as Annexure – I for information please.
- (7) We have constructed the rainwater harvesting ponds in our plant premises to recharge ground water. in the form of conservation of monsoon run off, reuse, and recycle of water is in place. Rainwater harvesting pond photographs are attached as Annexure – II for information please.
- (8) Procurement of flue gas analyzer for strengthening of existing gaseous emission monitoring system.
- (9) We have been using fly ash brick for all the construction activities in our plant.

PART - H

ADDITIONAL MEASURES / INVESTMENT PROPOSALS FOR ENVIRONMENTAL PROTECTION INCLUDING ABATEMENT OF POLLUTION, PREVENTION OF POLLUTION

- (1) APL, Raipur has obtained Single-use Plastics free Certification as verified by the Confederation of Indian Industry, under the provisions of the Plastics-use Protocol: Verification and Certification (1.0), having validity upto 07 June 2024. Copy of SUP Free Certificate is attached as Annexure – III for information please.
- (2) Separate fund allocated for implementation of Environmental Protection measures. The funds earmarked on environmental protection are not diverted for any other purpose and year-wise expenditure report submitted to CECB/MoEFCC. Copy of expenditure incurred towards implementation of environment protection measure at APL in the FY: 2022-23 are summarized and attached as Annexure – IV for information please.

- (3) Implementation of effective Workplace Management System and Good House-Keeping practices at Plant site.
- (4) A hydrological survey has been conducted for the water table study & report has been submitted to CECB.
- (5) Received CEE Environment Excellence Award 2023 in 2 Categories
 - Best Environment Excellence Unit- IPP Coal above 500 MW "Private Genco's"
 - Excellence in Fly ash Utilization of the Year (Special Category Award)

Expenditure incurred towards the implementation of Environmental Protection - 2022-23

Sr. No.	Expense Details	(Rs. in Lakhs)
1.	High Pressure dust suppression system is installed at 03 wagon tipplers of Coal Handling Plant to control fugitive dust emission	57.30
2.	Dry Fog Dust control system installed in Conveyor belt receiving points and Transfer points at Coal Handling Plant area to control air born particles during movement of coal.	46.00
3.	A new Coal Settling Pond of approx. 20000 Cubic Meter capacity is under construction near Wagon Tippler complex of Coal Handling Plant for collection and reutilization of cola runoff water generated during wagon tippler operation	100.30
4.	Dust Suppression System installation at Ash Silo unloading area	10.03
5,	Installation of 15 KLD Modular Sewage Treatment Plant (STP) for treating sewage generated from under construction Guesthouse cum bachelor's hostel.	32.27
6.	Establishment of O6 Nos Construction of Piezometric Wells in plant premises for the monitoring of ground water quality around Ash Dyke area.	7.70
	Procurement of flue gas analyzer and Electronic Water Level Indicator for strengthening of Environmental Monitoring System	6.11
	Total Capital Expenditure (Rs. in Lakhs)	259.71
Dae	uring Expenditure (Waste disposal, emissions treatment, and remediation costs):	
Rec		
1.	Expense on Ash handling and dust suppression system at Ash Handling Plant:	351.55
:	Replacement of 1000 Mtr. Fly ash and 650 Mtr. slurry line Installation of clinker grinder mechanical seal (32 Nos.) Hiring of AMC of expert service for maintenance of Geho Pump for ash conveying system	33113
2.	Installation of new Coal Slurry Pump at existing Coal settling pond for smooth operation at Coal Handling Plant	9.90
3.	Expense on Ash Utilization/disposal system:	
	disposal in allocated abandon mine void and other low laying areas inside plant premises.	184.86
4.	Cost incurred on hiring Comprehensive Maintenance Services of OEM agency for repairing 8 maintenance of 04 Nos. of CAAQMS and 02 Nos. Of CEMS systems and acquisition and transfer of real time monitoring data to CPCB portal as per compliance requirements.	
5.	Cost incurred on hiring services for environmental monitoring by CECB/MoEFCC authorized Environmental Monitoring agency as per compliance requirement.	
6.	Cost incurred on Operation & Maintenance of Organic waste Composter System	
7.	Cost incurred on development and maintenance of green belt area (Horticultural Activities) inside and around plant premises	
8.	S SEEL and at Water Treatment Plant	1.70
200		4505.00
	Total Recurring Expenditure (Rs. In lakhs)	1695.02